

# Nationwide Overview of Electoral Races

## Demographic Filters

Median Income

35,611

109,976

Median Age

28.00

51.90

Population

0

314,647

Trump's Vote Share

20%

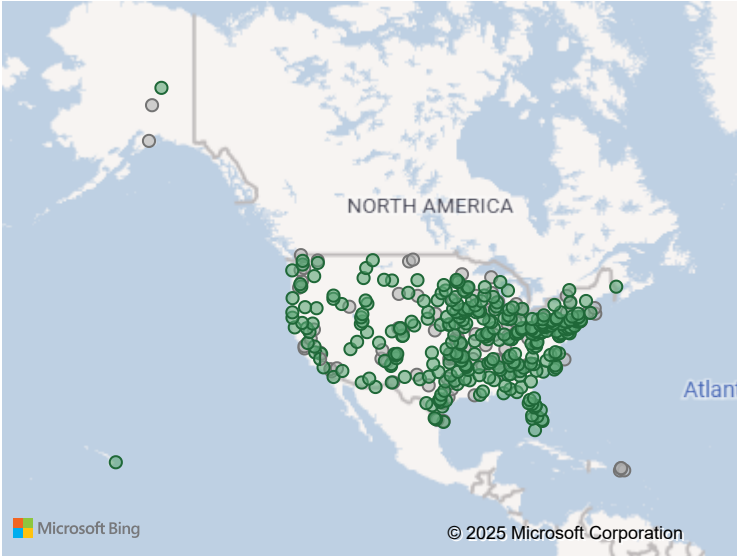
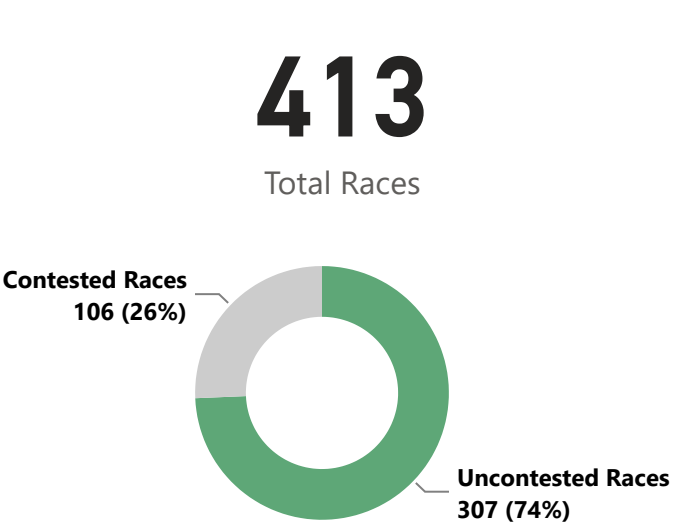
69%

Harris' Vote Share

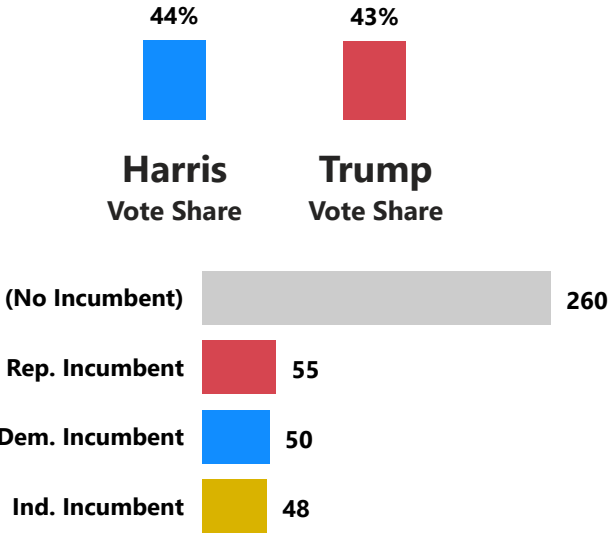
20%

69%

## Races by Contest Status



## Races by Partisan Lean



## Information on Individual Races

Office	City	State	Race Status	Contested Last Cycle?	Incumbent Party	Harris' Vote Share	Trump's Vote Share	Population
Mayor	Ann Arbor	MI	Contested Race	True	Rep. Incumbent	50%	50%	314,647
City Council	Poughkeepsie	NY	Uncontested Race	True	(No Incumbent)	45%	55%	307,738
Mayor	Jurupa Valley	CA	Contested Race	True	Ind. Incumbent	46%	54%	106,244
Comptroller	Tracy	CA	Uncontested Race	False	Dem. Incumbent	37%	20%	95,358
District Attorney	Revere	MA	Contested Race	True	Ind. Incumbent	23%	33%	59,933
Comptroller	Wheaton	MD	Uncontested Race	True	(No Incumbent)	62%	24%	52,172
District Attorney	Wentzville	MO	Uncontested Race	True	(No Incumbent)	45%	27%	45,734
Mayor	Edmonds	WA	Uncontested Race	True	Rep. Incumbent	21%	49%	42,783
Comptroller	Duncanville	TX	Contested Race	True	Ind. Incumbent	63%	23%	39,879
Mayor	Security-Widefield	CO	Uncontested Race	True	(No Incumbent)	24%	22%	38,659
District Attornev	Parkland	FL	Uncontested Race	False	Dem. Incumbent	25%	52%	35,799