

# blinkit

India's Last Minute App

## FILTER PANEL

OUTLET LOCATION

All

OUTLET SIZE

All

OUTLET TYPE

All



\$1.20M

Total Sales



\$141.0

AVG SALES



8523

NO OF ITEMS



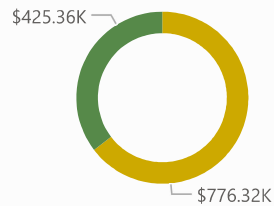
3.92

AVG RATING



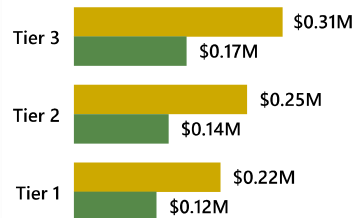
### FAT CONTENT

Item ... Low Fat Regular

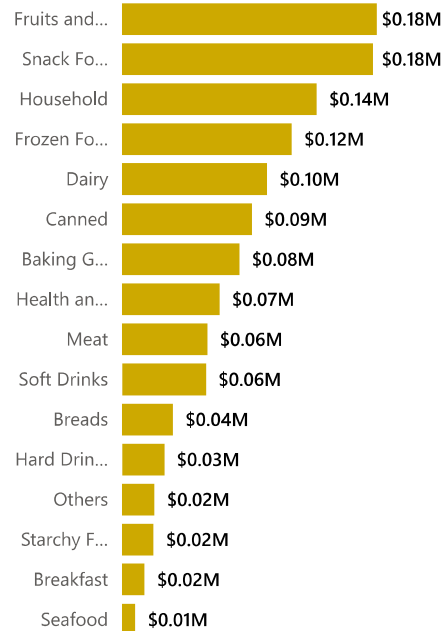


### FAT B OUTLET

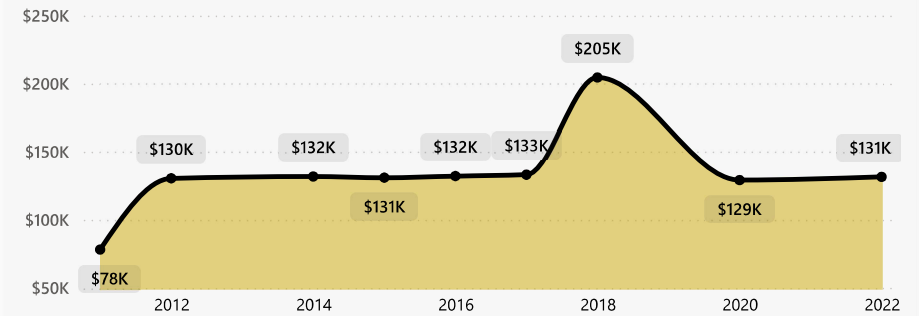
Low Fat Regular



### ITEM TYPE

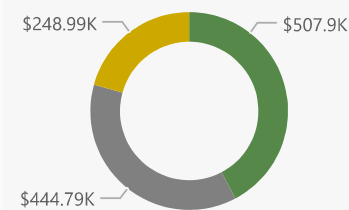


### OUTLET ESTABLISHMENT

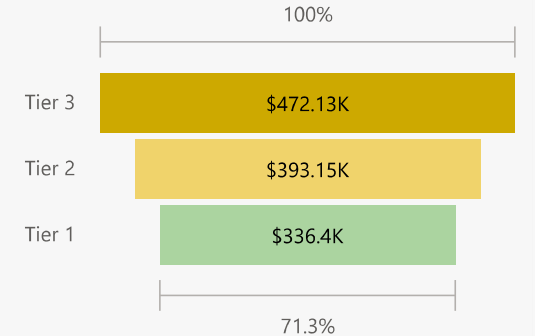


### OUTLET SIZE

Medium Small High



### OUTLET LOCATION



### OUTLET DETAILS

Outlet Type	Total Sales	Number of Items	Avg sales	Avg rating	Item Visibility
Grocery Store	\$151.94K	1083	\$140.3	3.93	0.10
Supermarket Type1	\$787.55K	5577	\$141.2	3.92	0.06
Supermarket Type2	\$131.48K	928	\$141.7	3.93	0.06
Supermarket Type3	\$130.71K	935	\$139.8	3.91	0.06