

Rice Type Classification Using CNN

1.Introduction

Different rice varieties have unique requirements for water, soil, and nutrients, making it crucial for farmers and agricultural scientists to accurately identify the rice type to optimize production. However, the process of identifying rice varieties can be complex and expensive, often requiring expert knowledge that may not be readily accessible to all farmers.

To address this challenge, we present a Convolutional Neural Network (CNN) based model designed to classify rice types from images. Our “Rice Type Classifier” leverages advanced machine learning techniques, specifically Transfer Learning with MobileNetv4, to develop a user-friendly application that allows users to upload an image of a rice grain and receive an instant classification of the rice type.

This model, capable of identifying up to *five* different rice varieties, aims to provide a cost-effective and accessible tool for farmers, agricultural scientists, home gardeners, and anyone involved in rice cultivation. By using Transfer Learning, we harness the power of pre-trained CNN models to achieve high accuracy in rice classification with relatively small datasets. The application is built enabling seamless integration of the AI model into a web interface where users can interact with the system easily.

This project bridges the gap between advanced machine learning techniques and practical agricultural needs, offering an efficient and accessible solution for rice type classification that can enhance farming practices and support sustainable agriculture.

1.1. Project Overview

The "Rice Type Classification Using CNN" project aims to create an AI tool that identifies 5 different types of rice grains from images. Using Convolutional Neural Networks (CNNs) and MobileNetv4 for transfer learning, the project involves collecting and processing rice images, training a classification model, and developing a web application to deliver predictions. This tool will assist farmers and researchers in optimizing rice cultivation practices by providing accurate and accessible rice type identification. This model is designed to assist farmers by providing a cost-effective and efficient method to classify rice types without requiring the services of an agricultural expert.

By using Transfer Learning, we harness the power of pre-trained CNN models to achieve high accuracy in rice classification with relatively small datasets. The application is built using Flask, a popular Python web framework, enabling seamless integration of the AI model into a web interface where users can interact with the system easily. The model is integrated into a web application using the Flask framework, allowing users to upload images and receive predictions about the rice type. This solution not only aids in agricultural management but also enhances the accessibility of advanced AI technology for practical, everyday use in farming.

1.2 Project Objective

The objective of your project is to develop an AI-powered tool that enables users to accurately identify rice varieties by analysing images of rice grains. We aim at providing a user-friendly, and cost-effective tool for rice type classification, benefiting farmers, agricultural scientists, home farmers, and gardeners alike. The key objectives include :

Enable Accurate Identification: Utilizing MobileNetv4 with transfer learning ensures high accuracy in classifying up to five different types of rice grains. This leverages pre-trained models to enhance performance on the specific task of rice type classification

User-Friendly Interface: The web application built using Flask provides an intuitive and easy-to-navigate interface. Users can easily upload images of rice grains and receive predictions with a single click.

Provide Cost-Effective Solution: By eliminating the need for expensive agricultural experts, this solution offers a cost-effective alternative for farmers and agricultural scientists. The tool provides expert-level classification at no additional cost.

Integration with Modern Technologies: The project leverages modern AI and web development technologies, including CNNs, transfer learning, Flask, TensorFlow, and Keras, ensuring a robust and scalable solution.

2. Project Initialization and Planning phase:

2.1 Define Problem Statement

Accurate identification and classification of rice types are essential for effective crop management and reliable agricultural research. The current methods for rice classification are manual, time-consuming, and prone to errors due to the subtle visual differences between rice varieties. The lack of affordable advanced tools and expert knowledge further exacerbates these difficulties, leading to inefficiencies in farming practices and compromised research quality. This problem creates significant barriers for both farmers, who struggle to optimize their crop yield, and researchers, who face challenges in obtaining precise and reliable data for their studies.

Define Problem Statement Report: [Click Here](#)

2.2 Project proposal (Proposed solution)

To address the challenge of accurately identifying and classifying different rice types, we propose developing an AI-based solution using Convolutional Neural Networks (CNNs) with transfer learning. Our approach involves building a CNN model utilizing MobileNetv4, a state-

of-the-art transfer learning method, to classify up to five distinct rice types. The project will include collecting and pre-processing a diverse dataset of rice grain images, applying data augmentation to improve model robustness, and training the MobileNetv4-based model. The model will be rigorously tested to ensure high accuracy and reliability in classification.

The solution will be integrated into a user-friendly Flask web application, allowing farmers, agricultural scientists, home gardeners, and others to upload images of rice grains and receive instant predictions. This AI-powered tool will provide a cost-effective and accessible alternative to expert consultations, reducing costs and improving decision-making for users. By incorporating modern AI technologies like TensorFlow, Keras, and Flask, the solution promises real-time predictions, scalability for future expansion, and thorough documentation to support easy adoption while ensuring data security and privacy.

Project Proposal Report: [Click Here](#)

2.3 Initial Project planning

- Data Collection and Preprocessing (08/07/2024 - 10/07/2024): Gather and preprocess rice images.
- Model Development (10/07/2024 - 12/07/2024): Train and optimize the MobileNetV4 model.
- Web Application Development (12/07/2024 - 14/07/2024): Develop and integrate the model into a web interface.
- Project Reporting (08/07/2024 - 14/07/2024): Filling template and report generating.

Initial Project Planning Report: [Click Here](#).

3. Data Collection and Preprocessing Phase

The preprocessing steps aim to enhance data quality, improve model generalization, and ensure efficient performance across various computer vision tasks.

3.1 Data Collection Plan and Raw Data Sources Identified

We utilize datasets that focus on rice type classification, prioritizing those that include images of different rice varieties. We seek out comprehensive datasets that offer diverse examples of rice types to ensure robust model training and accurate classification. The primary data source identified for this project is Kaggle.

The raw dataset, sourced from Kaggle, consists of images categorized into five classes of rice: Arborio, Basmati, Ipsala, Jasmine, and Karacadag.

Raw Data Sources Report: [Click Here](#)

3.2 Data Quality Report

The Kaggle dataset exhibits no significant data quality issues, as it is well-classified and organized. The severity of any potential issues is considered low, ensuring reliable data for model training.

Data Quality Report: [Click Here](#)

3.3 Data Exploration and Preprocessing

To preprocess these images, they are resized to a target dimension of (224, 224) and normalized by scaling pixel values between 0 and 1. Data augmentation techniques include rescaling, shearing (with a range of 0.2), width and height shifts (both with a range of 0.2), rotations within 20 degrees, zoom adjustments with a range of 0.2, and random horizontal flipping. Additionally, noise is reduced using Non-Local Means Denoising, with a filter strength of 10 for colour components and a template window size of 7.

Data Preprocessing Template: [Click Here](#)

4. Model Development Phase

4.1 Model Selection Report

Model selection plays very important and crucial role as it influences various factors such as Performance, complexity, usability, thus making it mandatory to consider right model to deploy the task in hand with greater efficiency. Keeping this in consideration we selected the model as **MobileNetV4** over VGG16 and ResNet50 for the following reasons:

- **Optimized Efficiency:** Designed for mobile and embedded devices, requiring fewer computational resources and less memory.
- **Architectural Enhancements:** Includes squeeze-and-excitation blocks for dynamic channel-wise feature recalibration, improving accuracy and efficiency.
- **Lightweight and Fast:** Provides faster inference times, making it suitable for real-time processing applications.
- **Balanced Trade-off:** Offers robust performance with a balanced trade-off between accuracy and computational complexity, avoiding the high computational costs of VGG16 and ResNet50.

These factors make **MobileNet V4** the ideal choice for this Rice Type Classifier.

Model Selection Report: [Click Here](#)

4.2 Initial Model Training Code, Model Validation and Evaluation Report Model

Model Training: The initial model training uses a pre-trained MobileNetV4 model as a feature extractor with a dense layer for classification. The model is compiled with the Adam optimizer and sparse categorical cross-entropy loss, utilizing data augmentation to enhance generalization.

Model Validation: During training, performance is monitored on a validation set (X_{val} , y_{val}) to track generalization, with validation accuracy recorded in the history object.

Model Evaluation: Post-training, the model is evaluated on a test set (X_{test} , y_{test}).

The evaluation metrics include:

Accuracy: Overall percentage of correct predictions.

Classification Report: Provides precision, recall, and F1-score for each rice category.

Confusion Matrix: Visualizes the model's predictions against the true labels.

Evaluation results highlight the model's strengths and weaknesses, aiding in identifying areas for improvement. Thus, improvements will include hyperparameter tuning, k-fold cross-validation for robust performance estimates and exploring alternative CNN architectures or further fine-tuning the MobileNetV2 model.

Initial Model Training Code, Model Validation and Evaluation Report: [Click Here](#)

5. Optimization and Tuning Phase

5.1 Tuning Documentation

Hyperparameter Tuning: we use default hyperparameters for the optimizer and data augmentation. Exploring different hyperparameter values could potentially lead to improved performance.

K-Fold Cross-Validation: we have included a `test_params_kfold` function, suggesting the intention to perform k-fold cross-validation. Implementing this technique would provide a more robust estimate of the model's generalization performance.

CNN Model Exploration: The code also includes a `test_params_cnn` function for experimenting with a custom CNN model. Evaluating this model alongside the MobileNetV2 approach could reveal further insights into the optimal architecture for this task.

5.2 Final Model Selection Justification

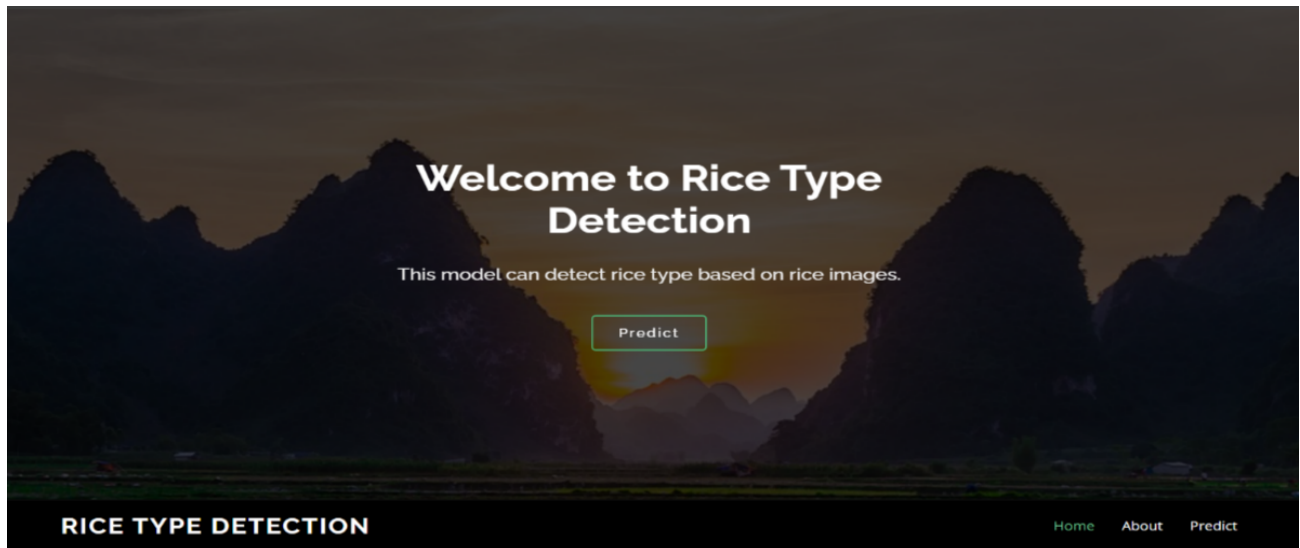
The MobileNetV2 model was chosen due to its remarkable efficiency and lightweight architecture, making it highly suitable for deployment in environments with limited computational resources. MobileNetV2 achieves a fine balance between accuracy and performance, delivering robust predictions without sacrificing speed. Its use of depth-wise separable convolutions significantly reduces the number of parameters and computational load, ensuring fast inference times while maintaining high accuracy. This makes MobileNetV2 an ideal choice for applications where real-time processing and low latency are critical, perfectly aligning with the project's requirements.

Model Optimization and Tuning Phase Template: [Click Here](#)

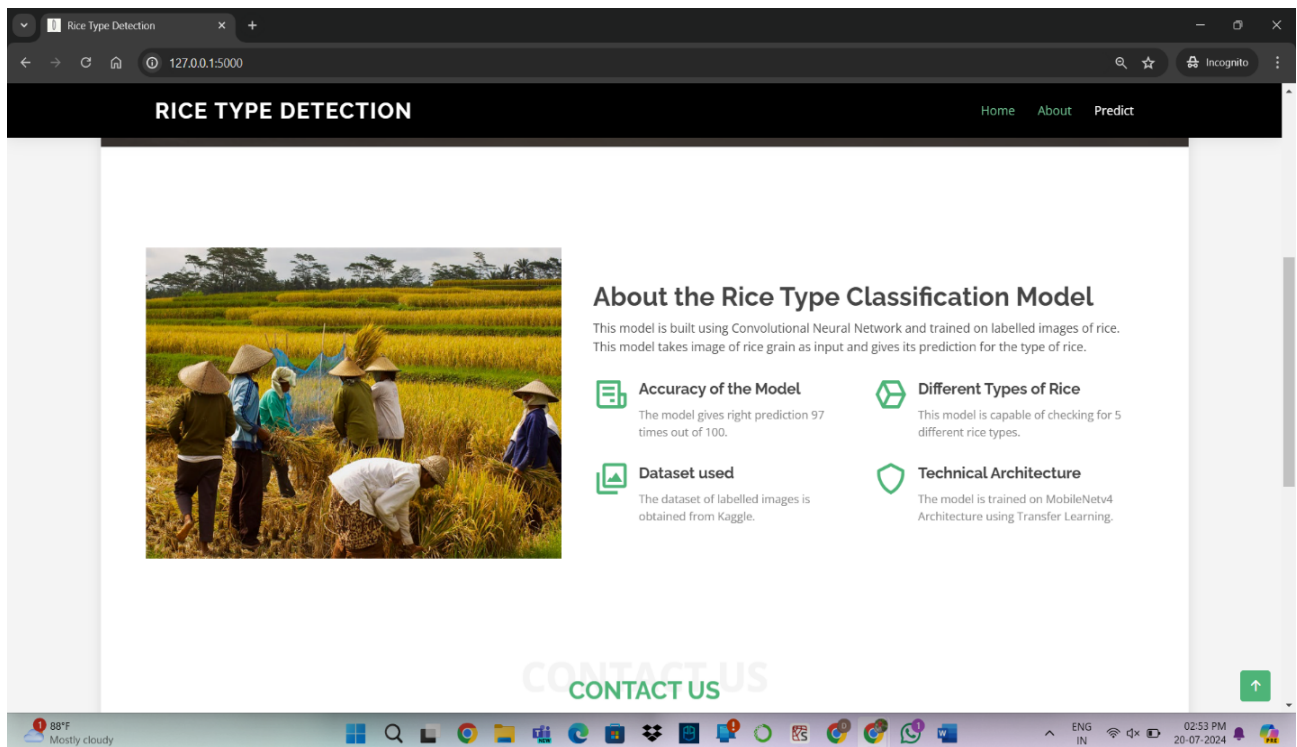
6. Results

6.1 Output Screenshots

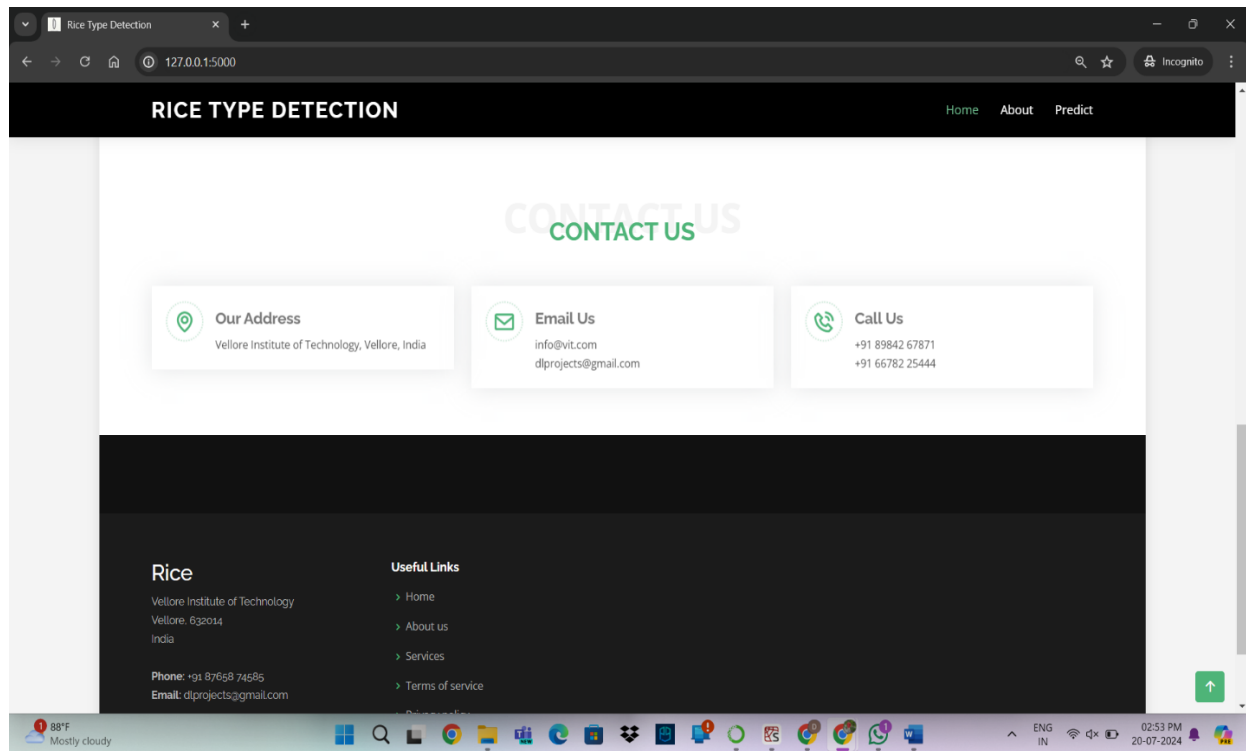
a. home page



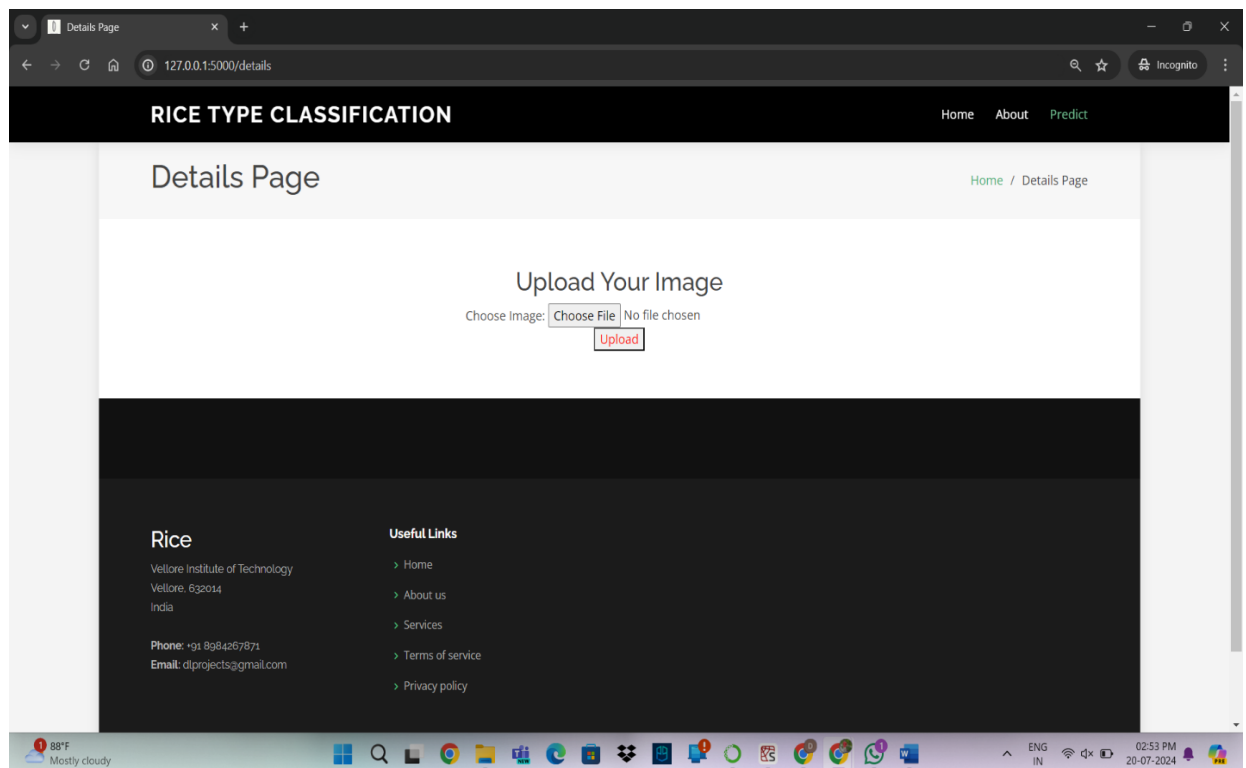
b. About us



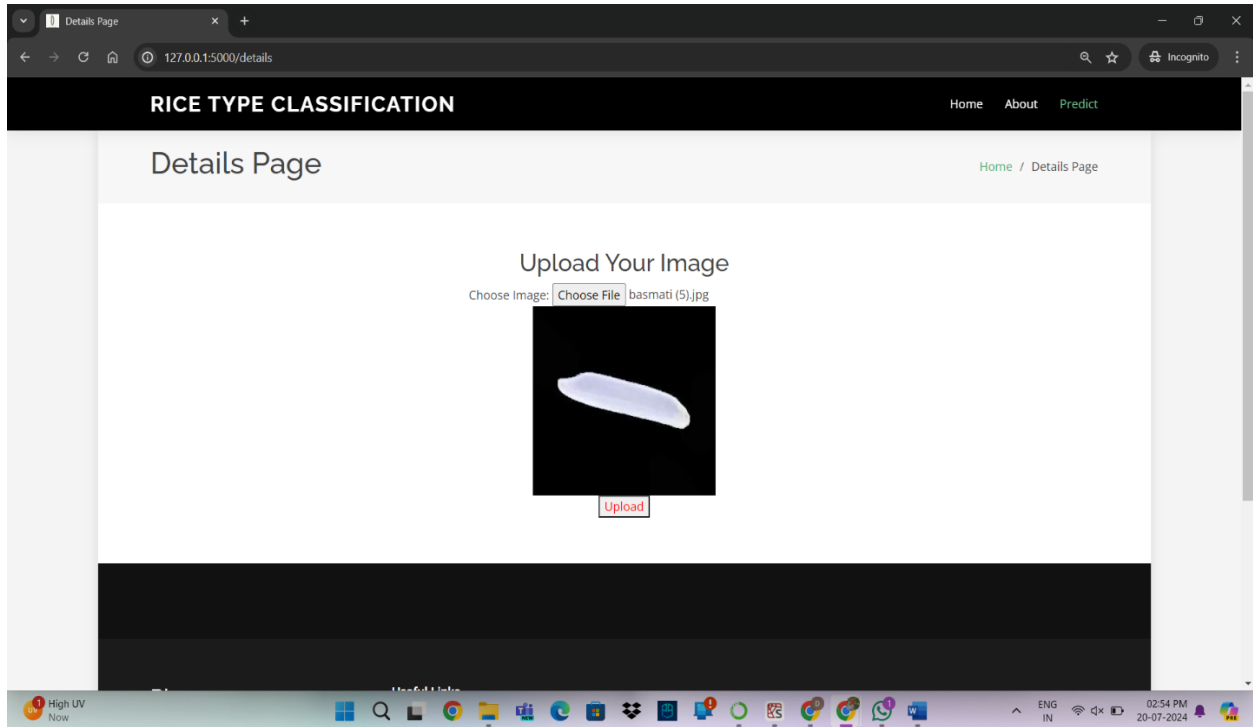
c. Contact us



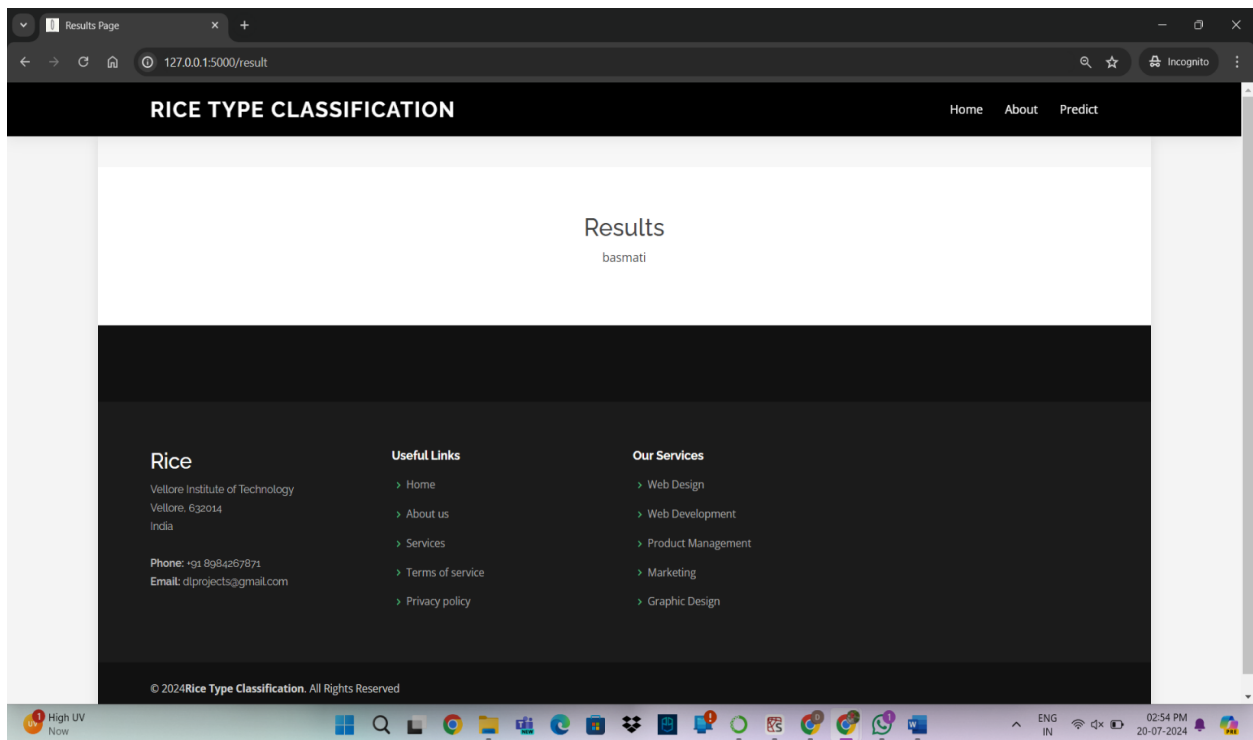
d. Classifier



e. Image upload



f. Result



7. Advantages & Disadvantages

Advantages:

- 1. High Accuracy:** Leveraging a pre-trained MobileNetV4 model enhances the accuracy of classification due to the model's ability to generalize from a large dataset.
- 2. Efficiency:** The use of transfer learning significantly reduces the training time and computational resources required compared to training a model from scratch.
- 3. Data Augmentation:** Techniques like rotation, shift, and zoom improve the model's robustness by simulating various real-world scenarios, thus reducing overfitting.
- 4. Automation:** Automating the classification of rice types can save time and labor in industries where manual classification is currently employed.
- 5. Scalability:** The model can be easily adapted to classify other types of grains or objects with minimal adjustments to the dataset and preprocessing steps.

Disadvantages:

- 1. Dependence on Quality of Data:** The model's performance heavily relies on the quality and diversity of the training dataset. Poor-quality images or an imbalanced dataset can lead to suboptimal results.
- 2. Computational Resources:** Training deep learning models, even with transfer learning, requires significant computational power, especially for large datasets.
- 3. Black Box Nature:** Deep learning models are often criticized for being black boxes, making it difficult to interpret the decision-making process of the model.
- 4. Preprocessing Overhead:** Extensive preprocessing steps such as denoising, edge detection, and color space conversion add to the complexity and time required before actual model training.
- 5. Generalization Issues:** While data augmentation helps, the model may still struggle with generalizing to entirely new types of images that were not represented in the training data.

8. Conclusion:

The Rice Type Classification project successfully demonstrates the application of deep learning techniques to automate and enhance the accuracy of rice grain classification. By utilizing a pre-trained MobileNetV2 model and incorporating comprehensive image preprocessing methods, the project achieves robust performance in identifying different rice types from images. While the approach offers significant advantages in terms of accuracy, efficiency, and scalability, it also faces challenges related to data quality, computational demands, and the inherent complexity of deep learning models. Overall, this project highlights the potential of deep learning to transform traditional agricultural practices and improve operational efficiency in the industry.

9. Future Scope:

- 1. Real-Time Classification:** Developing a real-time classification system that can be integrated into rice processing plants for on-the-fly sorting and quality control.
- 2. Enhanced Preprocessing:** Exploring advanced preprocessing techniques such as Generative Adversarial Networks (GANs) for data augmentation and improving image quality.
- 3. Explainable AI:** Implementing explainable AI methods to make the model's decision-making process more transparent and interpretable, which can build trust and aid in fine-tuning the model.
- 4. Integration with IoT:** Combining the model with Internet of Things (IoT) devices for continuous monitoring and classification of rice grains in storage facilities to ensure quality control and early detection of contamination.
- 5. Hybrid Models:** Experimenting with hybrid models that combine classical machine learning techniques with deep learning to leverage the strengths of both approaches for improved accuracy and efficiency.
- 6. Global Collaboration:** Engaging in global research collaborations to share data, techniques, and findings, which can accelerate the development of more advanced and universally applicable models.

10. Appendix

10.1. Source Code : [Click Here](#)

10.2. GitHub: [Click Here](#)

10.3. Project Demo Link: [Click Here](#)