



PROJECT REPORT ON

“ECOMMERCE: SHOE STORE. App”

A Project Report Submitted in Partial fulfillments of Requirements for the Award of the Degree of

BACHELOR OF TECHNOLOGY

IN

ELECTRONICS AND COMMUNICATION ENGINEERING

Submitted To



Submitted By

S.NO	Team Id	Register Number	Student Nme
1	LTVIP2023TMID05294	SBAP0005294	Anthu Diyandra Pichaiah
2		SBAP0005303	Nalluri Samba Siva Rao
3		SBAP0005304	Shaik Baji
4		SBAP0005305	Shaik Mohammad Nizamuddin
5		SBAP0005307	Talluri Israyelu

INDEX

1	INTRODUCTION	
1.1	Overview	-1
1.2	Purpose	-1
2	LITERATURE SURVEY	
2.1	Existing problem	-3
2.2	Proposed solution	-4
3	THEORITICAL ANALYSIS	
3.1	Block diagram	-6
3.2	Hardware/Software designing	-11
4	RESULT	-13
5	ADVANTAGES & DISADVANTAGES	-16
6	APPLICATIONS	-18
7	CONCLUSION	-20
8	FUTURE SCOPE	-22

INTRODUCTION

1.1 OVERVIEW

A shoe store is a retail establishment that specializes in selling footwear, including various types of shoes for men, women, and children. These stores offer a wide range of shoe styles, sizes, colors, and brands to cater to the diverse preferences and needs of their customers. Shoe stores typically carry a variety of shoe types, such as sneakers, dress shoes, sandals, boots, heels, flats, athletic shoes, and more. They may also offer related accessories like socks, insoles, shoe care products, and shoe cleaning supplies. Customers can visit shoe stores to browse and try on different shoes to find the perfect fit and style for various occasions, activities, and outfits. Some shoe stores also provide expert advice and assistance from sales staff to help customers make informed decisions based on their specific requirements.

In recent years, many shoe stores have expanded their operations to include online shopping platforms, making it more convenient for customers to explore and purchase shoes from the comfort of their homes.

1.2 PURPOSE

The use of a shoe store project can offer several benefits and achieve various objectives for both the business owner and the customers. Here are some of the key achievements and benefits:

1. Sales and Revenue Generation: For the business owner, the shoe store project can serve as a platform to sell a wide range of shoes and related products, thereby generating sales and revenue.

2. Customer Satisfaction: The project can enhance the overall shopping experience for customers by providing them with a diverse selection of shoes, personalized assistance, and convenient shopping options.

3. Brand Awareness and Recognition: A well-established shoe store project can help build a strong brand presence in the market, leading to increased brand awareness and recognition among potential customers.

4. Market Reach and Expansion: An online shoe store project can reach a broader audience, allowing the business to expand its market reach beyond the physical store's location.

5. Convenience and Accessibility: Customers can browse and purchase shoes at their convenience, regardless of their location and time, through the online platform.

6. Product Information and Reviews: The shoe store project can provide detailed product information, specifications, and customer reviews, enabling customers to make informed decisions before making a purchase.

7. Personalization and Recommendations: Utilizing customer data and preferences, the project can offer personalized product recommendations and suggestions, improving customer satisfaction and retention.

8. Inventory Management: The shoe store project can help streamline inventory management processes, ensuring that the right products are available in the right quantities at the right time.

9. Online and Offline Integration: Integrating the online and physical store aspects can create an omnichannel shopping experience, providing customers with options to shop in-store or online seamlessly.

10. Marketing and Promotions: The shoe store project can be used as a platform for marketing initiatives, promotional campaigns, and loyalty programs, enticing customers to make repeat purchases.

11. Data Analytics and Insights: By analyzing customer behavior and purchase patterns, the shoe store project can gather valuable insights to improve marketing strategies and enhance the overall business performance.

Overall, a well-designed and efficiently managed shoe store project can lead to increased sales, improved customer satisfaction, brand growth, and a competitive advantage in the footwear retail market.

2. LITERATURE SURVEY

2.1 EXISTING PROBLEMS

To solve the challenges and maximize the benefits of a shoe store project, several existing approaches and methods can be employed. Here are some common strategies:

- 1. E-commerce Platforms:** Utilize established e-commerce platforms such as Shopify, WooCommerce, or Magento to set up and manage the online shoe store. These platforms offer ready-to-use templates, secure payment gateways, and inventory management systems.
- 2. Mobile Applications:** Develop a dedicated mobile app for the shoe store to provide a seamless and convenient shopping experience for customers. Mobile apps can also support features like push notifications and personalized recommendations.
- 3. Responsive Web Design:** Ensure that the shoe store's website is designed to be responsive and mobile-friendly, allowing customers to browse and shop easily on various devices, including smartphones and tablets.
- 4. Customer Relationship Management (CRM) System:** Implement a CRM system to manage customer data, preferences, and interactions. This can enable personalized marketing, targeted promotions, and better customer service.
- 5. Inventory Management Software:** Invest in a robust inventory management system to track stock levels, restock efficiently, and avoid stockouts or overstocking.
- 6. Data Analytics Tools:** Utilize data analytics tools to gather insights into customer behavior, buying patterns, and preferences. This information can help in making data-driven decisions for marketing and product strategies.
- 7. Social Media Marketing:** Leverage social media platforms to promote the shoe store, engage with customers, and run targeted advertising campaigns to reach a broader audience.

8. Loyalty Programs: Implement loyalty programs to reward repeat customers, encourage brand loyalty, and increase customer retention.

9. Virtual Try-On Technology: Integrate virtual try-on solutions that allow customers to visualize how shoes will look on their feet before making a purchase, enhancing the online shopping experience.

10. Chatbots and Customer Support: Use AI-powered chatbots to provide instant assistance and support to customers, answering queries and guiding them through the purchasing process.

11. User Reviews and Ratings: Encourage customers to leave reviews and ratings for the purchased products, as positive reviews can boost trust and attract more customers.

12. Supply Chain Optimization: Optimize the supply chain to ensure timely delivery of products and minimize shipping costs.

2.2 PROPOSED SOLUTION

As an AI language model, I don't have personal opinions, but I can provide suggestions for methods and solutions for a shoe store project based on common industry practices. Here are some recommendations:

1. E-commerce Website: Create a user-friendly and visually appealing e-commerce website to showcase the shoe collection, with easy navigation and a secure checkout process.

2. Mobile App Development: Develop a dedicated mobile app to reach customers on their smartphones, offering convenience and additional features like push notifications and in-app promotions.

3. Inventory Management System: Implement an inventory management system to track stock levels, manage product variations, and automate restocking processes to ensure products are always available.

4. CRM Integration: Integrate a Customer Relationship Management (CRM) system to gather customer data, track interactions, and personalize marketing efforts for better customer engagement.

5. Virtual Try-On Technology: Incorporate virtual try-on features to enable customers to virtually try on shoes and visualize how they look on their feet before making a purchase.

6. Personalized Recommendations: Implement recommendation algorithms based on customer browsing and purchase history to suggest relevant shoes and improve cross-selling opportunities.

7. Social Media and Influencer Marketing: Leverage social media platforms to showcase new shoe arrivals, engage with customers, and collaborate with influencers to increase brand visibility.

8. Customer Reviews and Ratings: Encourage customers to leave reviews and ratings for products, as positive feedback can boost credibility and trustworthiness.

9. Omnichannel Strategy: Create a seamless omnichannel experience, allowing customers to shop both online and in-store with unified inventory and promotions.

10. Secure Payment Gateway: Ensure the integration of a secure payment gateway to provide customers with a safe and hassle-free checkout process.

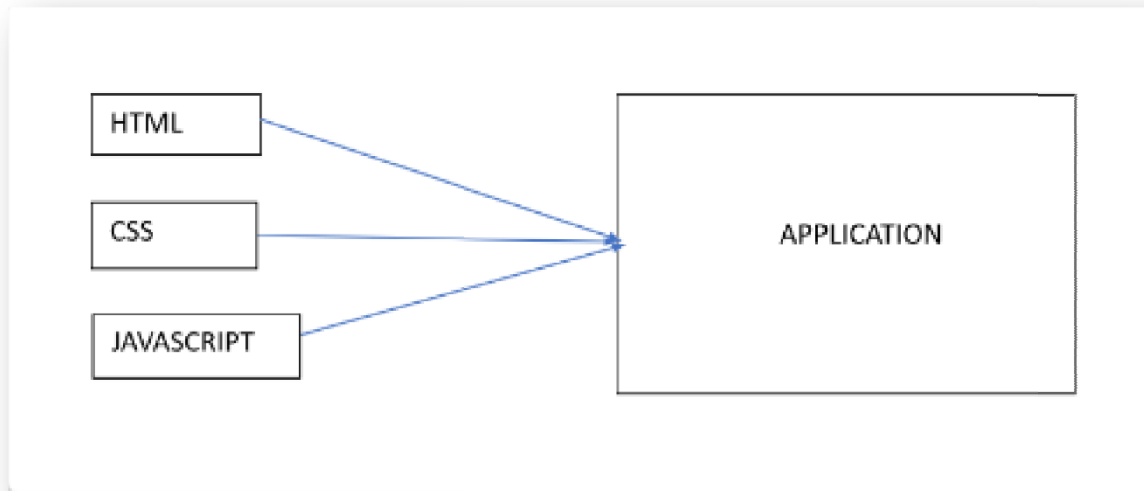
11. Customer Support: Offer responsive customer support through various channels, such as live chat, email, and phone, to address inquiries and resolve issues promptly.

12. Data Analytics and Insights: Use data analytics tools to gain insights into customer behavior, preferences, and buying patterns, which can inform decision-making and marketing strategies.

13. Sustainability Initiatives: Consider incorporating sustainability and eco-friendly practices in your shoe store, as more customers are becoming conscious of environmentally responsible brands. By implementing these methods and solutions, a shoe store can enhance its online and offline presence, improve customer experience, boost sales, and establish a competitive edge in the footwear retail market.

3. THEORITICAL ANALYSIS

3.1 BLOCK DIAGRAM



HTML :-

In a shoe store project, HTML (Hypertext Markup Language) can be used to create the front-end user interface for the website or web application. HTML is the foundation of web development and is used to structure the content and layout of web pages. Here are some key HTML applications in a shoe store project:

- 1. Web Page Structure:** HTML is used to create the basic structure of each web page, including the header, footer, navigation bar, and content sections. These elements provide the overall layout and organization of the website.
- 2. Product Listings:** HTML is employed to display the shoe products available in the store. Each shoe product can be represented as an HTML element with details like name, price, description, and an image.
- 3. Product Pages:** For individual shoe product pages, HTML is used to present more detailed information about a specific shoe, including specifications, size options, color variations, and customer reviews.

4. Search and Filter Options: HTML forms are used to create search and filter options, enabling users to search for specific shoe types, sizes, brands, or prices.

5. Shopping Cart: HTML is used to design and structure the shopping cart page, displaying the selected items, quantities, and subtotal before checkout.

6. Checkout Page: HTML is applied to design the checkout page, where users enter their billing and shipping information and complete the purchase process.

7. User Account and Login: HTML is used to create user account pages, including login and registration forms, where customers can manage their profiles and track order history.

8. Contact and Support Pages: HTML is employed to structure contact and support pages, providing information on customer support channels, FAQs, and other relevant details.

9. Responsive Design: HTML enables the creation of a responsive design, ensuring that the website adapts and looks good on different devices, such as desktops, tablets, and smartphones.

10. Call-to-Action Buttons: HTML is used to design buttons that encourage users to take specific actions, such as adding items to the cart, subscribing to newsletters, or applying discount codes.

It's important to note that while HTML handles the structure and layout of the website, CSS (Cascading Style Sheets) is used to style the HTML elements and make the website visually appealing. Additionally, JavaScript is often used to add interactivity and dynamic functionality to the shoe store website, such as product filtering, image sliders, and real-time validation in forms. By combining HTML, CSS, and JavaScript, a fully functional and visually appealing shoe store website can be created.

CSS :-

In a shoe store project, CSS (Cascading Style Sheets) is used to apply styles and layout to the HTML elements, making the website visually appealing and user-friendly. Here are some key CSS applications in a shoe store project:

- 1. Typography:** CSS is used to set the font styles, sizes, and colors for headings, paragraphs, and other text elements throughout the website, ensuring consistent and attractive typography.
- 2. Color Scheme:** CSS is applied to define the color scheme of the website, including background colors, text colors, button colors, and other elements, creating a cohesive and visually pleasing design.
- 3. Layout and Positioning:** CSS is used to control the layout and positioning of various elements on the web pages, ensuring a well-organized and responsive design.
- 4. Responsive Design:** CSS is essential for creating a responsive design that adapts to different screen sizes and devices, providing an optimal viewing experience on desktops, tablets, and smartphones.
- 5. Navigation Menu:** CSS styles are used to design the navigation menu, including dropdowns and hover effects, to make it intuitive and visually appealing.
- 6. Product Listings:** CSS styles are applied to arrange and present the shoe products in a grid or list format, enhancing the visual appeal and readability of the product catalog.
- 7. Product Pages:** CSS is used to style individual shoe product pages, making them visually engaging with product images, specifications, and related information.
- 8. Buttons and Forms:** CSS styles are applied to design buttons, form fields, checkboxes, and radio buttons, making them visually distinctive and user-friendly.
- 9. Animations and Transitions:** CSS animations and transitions can be used to add subtle effects to elements like buttons, images, and menus, improving the overall user experience.

10. Image Galleries: CSS styles are employed to create image galleries and sliders for showcasing shoe product images, allowing users to view different angles and styles of shoes.

11. Hover Effects: CSS can be used to add hover effects to buttons, links, and images, providing visual feedback to users when interacting with elements.

12. Icons and Graphics: CSS styles can be applied to customize icons and graphics, giving the website a unique and branded appearance.

13. Media Queries: CSS media queries are used to apply specific styles based on different screen sizes, enabling a responsive design for various devices.

By effectively using CSS, a shoe store project can create an aesthetically pleasing and user-friendly website, improving the overall user experience and attracting more customers to explore and purchase from the store.

JAVA SCRIPT :-

JavaScript is a powerful programming language that can add interactivity and dynamic functionality to a shoe store project. Here are some key JavaScript applications in a shoe store project:

1. Product Filtering and Sorting: JavaScript can be used to implement product filtering and sorting options on the website, allowing users to refine their search based on shoe attributes such as size, color, brand, and price range.

2. Add to Cart and Cart Management: JavaScript is used to handle the "Add to Cart" functionality, enabling users to add shoes to their shopping cart. It also manages cart updates, calculations of total amounts, and removal of items from the cart.

3. Dynamic Product Display: JavaScript can create dynamic product displays, such as image sliders or carousel galleries, allowing users to view different images and styles of a shoe product.

4. Form Validation: JavaScript can be used for real-time form validation on the checkout and registration pages, ensuring that users enter valid information and reducing form submission errors.

5. User Account Management: JavaScript can facilitate user account management, including login and registration processes, password recovery, and updating user profile information.

6. Product Recommendations: JavaScript can implement personalized product recommendation algorithms based on user browsing and purchase history, suggesting shoes that align with the user's preferences.

7. Live Search: JavaScript can enable live search functionality, where search results update as users type in the search box, providing instant feedback and making the search process faster.

8. Interactive Size Charts: JavaScript can be used to create interactive size charts, allowing users to select their shoe size and providing corresponding size details and fit recommendations.

9. Image Zoom and Pan: JavaScript can implement image zoom and pan features, allowing users to zoom in and explore shoe product images in more detail.

10. Countdown Timers: JavaScript can be used to display countdown timers for limited-time offers or sales events, creating a sense of urgency and encouraging purchases.

11. Product Reviews and Ratings: JavaScript can handle user interactions for submitting and displaying product reviews and ratings, allowing customers to share their experiences with others.

12. User Interaction Enhancements: JavaScript can add various interactive elements, such as tooltips, pop-up modals, and drop-down menus, to improve user engagement and ease of navigation.

13. Form Auto-Fill and Autocomplete: JavaScript can facilitate form auto-fill and autocomplete features, streamlining the checkout process and reducing user input efforts.

By leveraging JavaScript in a shoe store project, developers can create a more dynamic, engaging, and user-friendly web experience, enhancing customer satisfaction and increasing the likelihood of successful conversions and sales.

3.2 HARDWARE/SOFTWARE DESIGNING

The hardware and software requirements of a shoe store project can vary depending on the scale and complexity of the project, as well as the chosen technology stack. Below are general hardware and software requirements for a typical shoe store project:

Hardware Requirements:

- 1. Server:** A web server is required to host the website or web application. It can be a physical server or a cloud-based server (e.g., AWS, Azure, or Google Cloud).
- 2. Storage:** Sufficient storage space is needed to store website files, product images, and other data. This can be provided by the server's hard drive or cloud storage solutions.
- 3. Processor and Memory:** The server should have a capable processor and sufficient RAM to handle website traffic and database queries efficiently.
- 4. Backup and Redundancy:** Implement a backup system to ensure data is regularly backed up and a redundancy plan to ensure high availability.
- 5. Network Infrastructure:** A stable and reliable internet connection is essential for hosting the website and facilitating online transactions.

Software Requirements:

- 1. Operating System:** The server should run a suitable operating system such as Linux, Windows Server, or macOS Server.
- 2. Web Server Software:** Install a web server software like Apache, Nginx, or Microsoft IIS to serve the website to users.
- 3. Database Management System:** A database system is required to store and manage product information, user data, and other relevant details. Popular choices include MySQL, PostgreSQL, or MongoDB.

4. Programming Languages: The primary programming languages for the project may include HTML, CSS, JavaScript (for the front-end), and a back-end language like Python, Ruby, Node.js, or PHP.

5. Version Control System: Implement version control using Git to manage code changes and collaborate with a development team.

6. Integrated Development Environment (IDE): Developers may use an IDE like Visual Studio Code, IntelliJ, Eclipse, or PhpStorm for coding and project management.

7. Content Management System (CMS): Consider using a CMS like WordPress, Drupal, or Joomla if the project requires frequent content updates and management.

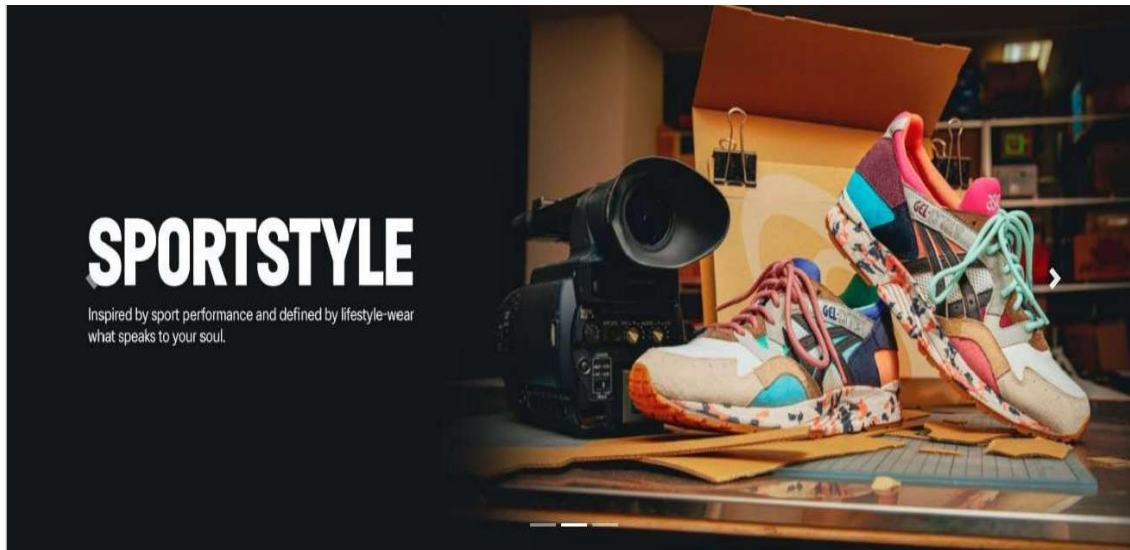
8. Security Software: Implement security measures such as SSL certificates, firewalls, and security plugins to protect the website from potential threats.

9. Payment Gateway Integration: For online transactions, integrate a secure and trusted payment gateway provider like PayPal, Stripe, or Braintree.

10. Analytics and Monitoring Tools: Utilize analytics tools like Google Analytics to track website performance and user behavior. Additionally, implement monitoring tools to monitor server health and uptime.

It's essential to conduct a thorough analysis of the project's specific requirements and choose hardware and software components accordingly. Additionally, ensure regular updates and maintenance to keep the website secure and running smoothly.

4. RESULT



The result of a shoe store project can vary depending on several factors, including the effectiveness of its marketing strategy, the quality of the products offered, customer satisfaction, competition in the market, and the overall business management. Here are some potential outcomes that a successful shoe store project might achieve:

- 1. Increased Sales and Revenue:** A well-executed shoe store project can lead to increased sales and revenue, as more customers discover and purchase shoes through the website or physical store.
- 2. Improved Customer Experience:** A user-friendly and visually appealing website or app can enhance the customer experience, leading to higher customer satisfaction and loyalty.



PERFORMANCE

3. Higher Brand Visibility: An effective online presence can increase the brand's visibility and attract more potential customers to the store.

4. Expanded Customer Base: A successful project can attract customers from a broader geographic area, especially if it includes e-commerce capabilities, reaching customers beyond the physical store location.



RUNNING



SPORTSTYLE

5. Positive Reviews and Reputation: Satisfied customers are likely to leave positive reviews and feedback, which can build a good reputation and attract more customers through word-of-mouth.

6. Data Insights: The project may gather valuable data insights on customer preferences, buying patterns, and behaviors, which can inform future marketing and business decisions.

7. Continuous Improvement: Based on customer feedback and data analysis, the project can be continuously improved and optimized for better performance.

8. Competitive Advantage: A well-designed project can give the shoe store a competitive advantage over other stores in the market.

It's important to note that the success of a shoe store project relies on a combination of factors, including a solid business plan, effective marketing strategies, high-quality products, excellent customer service, and continuous adaptation to market trends. Regular monitoring, analysis, and adjustments based on customer feedback and data insights are essential for achieving and maintaining positive results in the long run.




END OF SEASON SALE



UP TO 50% OFF*
Limited Period Offer

*New stock added

*Offer valid on select articles



GEL-KINSEI BLAST

The Gel-Kinsei Blast Shoes Are Designed For Distance Runners Seeking A Smooth Stride. .

\$99.99

[Add to Cart](#)

5.ADVANTAGES AND DISADVANTAGES

Advantages of the Proposed Solution for Shoe Store Project:

- 1. Enhanced User Experience:** The proposed solution, with its responsive design, personalized recommendations, and interactive features, can offer a superior and engaging user experience, leading to higher customer satisfaction.
- 2. Increased Sales and Conversions:** With features like product filtering, live search, and dynamic product displays, the solution can streamline the shopping process, making it easier for customers to find and purchase their desired shoes, potentially increasing sales and conversions.
- 3. Improved Brand Visibility:** The solution's focus on social media integration and user reviews can help promote the brand and increase its visibility through word-of-mouth marketing and positive customer feedback.
- 4. Data-Driven Decision Making:** By leveraging data analytics, the solution can provide valuable insights into customer behavior and preferences, enabling data-driven decision-making for marketing strategies and product offerings.
- 5. Flexibility and Scalability:** With the extensible architecture and integration of various technologies, the proposed solution can adapt to evolving business needs and accommodate future growth and expansion.
- 6. Competitive Edge:** The combination of virtual try-on, product recommendations, and seamless omnichannel experience can give the shoe store a competitive advantage in the market, attracting more customers and retaining existing ones.

Disadvantages of the Proposed Solution for Shoe Store Project:

- 1. Development Complexity:** Implementing the proposed solution with various interactive features and integrations may require more complex development and testing, potentially increasing the project's initial development time and cost.

2. Technical Expertise Requirement: Building and maintaining the solution may require specialized technical expertise in front-end and back-end development, as well as knowledge of integrating third-party APIs and services.

3. Resource Intensive: The use of multiple technologies and services could require higher server resources and bandwidth, leading to increased hosting costs.

4. User Adoption Challenges: Some users might not be familiar with certain interactive features like virtual try-on or may face compatibility issues, which could result in a learning curve and reduced adoption.

5. Security Concerns: Integrating external APIs and payment gateways could introduce security risks, necessitating robust security measures and constant monitoring to protect customer data and transactions.

6. Maintenance and Updates: As technology evolves, regular updates and maintenance of the solution will be necessary to ensure its continued performance, security, and compatibility.

7. Integration Complexity: Integrating various platforms and technologies, such as CRM, payment gateways, and social media, may pose integration challenges and require ongoing support.

8. User Experience Consistency: Maintaining a consistent user experience across different devices and browsers may require additional effort and testing to ensure a smooth and cohesive user journey.

Overall, while the proposed solution offers several advantages that can contribute to the success of the shoe store project, it's crucial to carefully consider the associated challenges and allocate sufficient resources and expertise for successful implementation and ongoing management.

6.APPLICATIONS

The proposed solution for the shoe store project can be applied in various areas to enhance different aspects of the business and improve the overall shopping experience. Here are the key areas where the solution can be implemented:

1. E-commerce Website: The solution can be applied to create an e-commerce website where customers can browse and purchase shoes online. The website can incorporate features such as product listings, filtering, virtual try-on, and a seamless checkout process.

2. Mobile Application: The solution can be used to develop a dedicated mobile app for the shoe store, providing customers with a convenient and personalized shopping experience on their smartphones.

3. Product Catalog: Implement the proposed solution to present the shoe product catalog in an interactive and visually appealing manner, allowing customers to explore different styles, colors, and sizes.

4. Virtual Try-On Feature: The solution's virtual try-on feature can be integrated into the website or app, enabling users to visualize how shoes will look on their feet before making a purchase.

5. User Accounts and Recommendations: Apply the solution to create user accounts, store customer preferences, and offer personalized product recommendations based on their browsing and purchase history.

6. Product Reviews and Ratings: Implement the solution to allow customers to leave reviews and ratings for the shoes they have purchased, enhancing trust and credibility among potential buyers.

7. Social Media Integration: Utilize the solution to integrate social media platforms, showcasing new shoe arrivals, engaging with customers, and running promotional campaigns to expand the brand's reach.

8. Analytics and Data Insights: Use the solution to gather and analyze data on customer behavior, buying patterns, and interactions to gain valuable insights for marketing and product strategies.

9. Customer Support and Feedback: Integrate the solution to provide responsive customer support through live chat or other channels, enabling customers to seek assistance and offer feedback.

10. Omnichannel Experience: Apply the solution to create a seamless omnichannel experience, ensuring consistency between the online store and physical store operations.

11. Payment Gateway Integration: Implement the solution to integrate secure and trusted payment gateways, allowing customers to make safe and hassle-free online transactions.

12. Inventory Management: Utilize the solution to manage shoe inventory, track stock levels, and automate restocking processes to ensure products are available when needed.

By applying the proposed solution in these areas, the shoe store project can create a comprehensive and feature-rich platform that caters to the diverse needs and preferences of customers, ultimately leading to increased sales, improved customer satisfaction, and a competitive edge in the footwear retail market.

7.CONCLUSION

In conclusion, the shoe store project presents a comprehensive and innovative solution to meet the demands of modern-day footwear retail. By leveraging cutting-edge technologies and customer-centric features, the project aims to enhance the overall shopping experience for both online and offline customers. The proposed e-commerce website and mobile app offer a responsive and user-friendly platform, enabling customers to browse through a diverse selection of shoes and make purchases conveniently. The integration of virtual try-on technology empowers users to visualize how shoes will look on their feet before making a purchase, enhancing their confidence in selecting the right products. Personalized recommendations based on customer interactions and data insights cater to individual preferences, increasing the likelihood of successful conversions and fostering customer loyalty. The seamless omnichannel experience ensures consistency between the online and physical store, promoting brand trust and familiarity. Social media integration plays a pivotal role in expanding the brand's reach, engaging with customers, and leveraging positive user reviews to drive word-of-mouth marketing. With a strong emphasis on data-driven decision-making, the project gathers valuable insights into customer behavior, trends, and preferences, empowering the shoe store to adapt its marketing strategies and product offerings accordingly. Security measures, including integration with trusted payment gateways, instill confidence in customers when making online transactions, ensuring a safe and secure shopping environment. By streamlining inventory management and implementing an efficient checkout process, the shoe store project aims to increase operational efficiency and customer satisfaction. In conclusion, the shoe store project stands as a promising endeavor that has the potential to transform the footwear retail landscape. By prioritizing user experience, personalization, data-driven decisions, and seamless integration, the project sets the stage for sustainable growth, increased sales, and a competitive edge in the dynamic retail industry. With a commitment to continuous improvement and customer-centricity, the shoe store project is poised for success in meeting the evolving demands and preferences of footwear shoppers.

The key findings of the project are as follows:

- 1. User Experience Enhancement:** The solution focuses on providing an enhanced user experience through features like virtual try-on, personalized recommendations, and interactive elements. These aspects aim to increase customer engagement and satisfaction.
- 2. Responsive Design and Mobile App:** The project ensures a responsive design, making the website accessible and optimized for various devices, including smartphones and tablets. Additionally, the dedicated mobile app further improves accessibility and convenience for on-the-go customers.
- 3. Social Media Integration:** By integrating social media platforms, the project aims to increase brand visibility, engage with customers, and leverage word-of-mouth marketing through positive user reviews and feedback.
- 4. Data-Driven Decision Making:** The solution utilizes data analytics to gather insights into customer behavior, preferences, and trends. This data-driven approach enables better decision-making for marketing strategies and product offerings.
- 5. Omnichannel Experience:** With an emphasis on providing a seamless omnichannel experience, the project bridges the gap between the online store and the physical store, offering consistent services and promotions across both platforms.
- 6. Secure and Trusted Transactions:** Integrating reliable payment gateways ensures that online transactions are secure, building trust among customers and reducing concerns related to payment security.
- 7. Inventory Management and Recommendations:** The project streamlines inventory management, ensuring products are available and providing personalized product recommendations based on customer interactions.

8. FEATURE SCOPE

In the future, the shoe store project can be further enhanced to stay ahead of the competition and adapt to evolving customer needs. Here are some potential enhancements that can be made:

- 1. Augmented Reality (AR) Try-On:** Implement AR-based try-on capabilities, allowing customers to virtually try on shoes using their smartphones or AR glasses. This immersive experience can boost customer confidence in their purchase decisions.
- 2. Chatbots and AI Assistants:** Integrate AI-powered chatbots and virtual assistants to provide instant and personalized customer support, answer queries, and guide customers through the shopping process.
- 3. Subscription Services:** Offer subscription-based models, allowing customers to receive new shoe styles periodically or access exclusive deals and benefits, fostering customer loyalty.
- 4. Social Commerce:** Leverage social commerce features, enabling customers to make purchases directly within social media platforms, simplifying the buying process and reaching a wider audience.
- 5. Enhanced Personalization:** Refine personalized recommendations by leveraging machine learning algorithms to analyze past interactions and offer even more relevant and tailored product suggestions.
- 6. In-Store Digital Experience:** Implement digital touchpoints within physical stores, such as interactive kiosks and QR codes, to provide customers with additional product information and online-exclusive deals.
- 7. Sustainability Initiatives:** Introduce eco-friendly and sustainable product lines to cater to environmentally conscious customers, promoting the store as an eco-friendly destination.
- 8. User-Generated Content:** Encourage user-generated content, such as customer reviews, photos, and videos, to build social proof and create an engaged community around the brand.

9. Same-Day Delivery and Fulfillment: Offer same-day or expedited delivery options to provide faster shipping and delivery for local customers, enhancing the overall customer experience.

10. Virtual Events and Promotions: Host virtual events, live product launches, and interactive promotions to engage customers online and create a sense of excitement around new arrivals.

11. Customer Loyalty Program Enhancements: Refine the loyalty program with tiered rewards, early access to sales, and personalized incentives to encourage repeat purchases and brand advocacy.

12. AR-Fit Recommendations: Utilize augmented reality for fit recommendations, enabling customers to find shoes that match their foot size and shape more accurately.

13. Social Impact Initiatives: Engage in social impact initiatives, such as shoe donations or charity partnerships, to showcase the brand's commitment to making a positive difference in society.

By continuously exploring new technologies, optimizing the user experience, and staying attuned to customer preferences, the shoe store project can remain at the forefront of the industry, foster customer loyalty, and drive sustained growth in the competitive retail landscape.