

Credit Card Transaction Report

Revenue

55M

Total Tran.

45M

Total Intrest

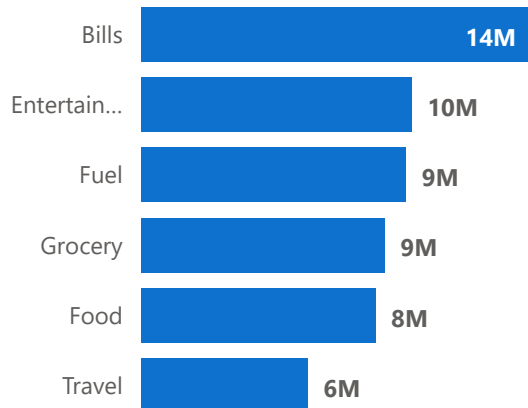
8M

Transaction

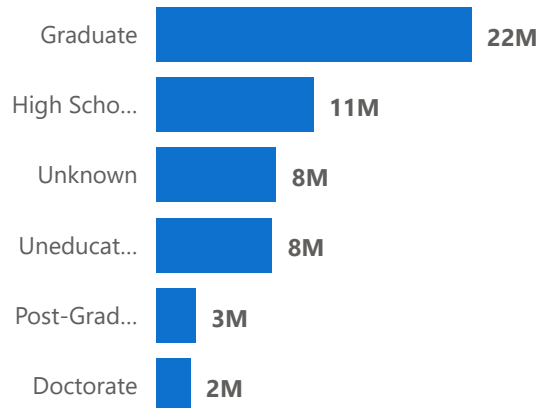
1M

Card_Category	Sum of Revenue	Sum of Total_Trans_Ct	Sum of Interest_Earned
Blue	4,61,39,397.74	581338	64,95,887.74
Gold	24,54,072.16	18224	3,73,784.16
Platinum	11,35,608.05	7490	1,61,629.05
Silver	55,86,332.28	48599	8,12,081.28
Total	5,53,15,410.23	655651	78,43,382.23


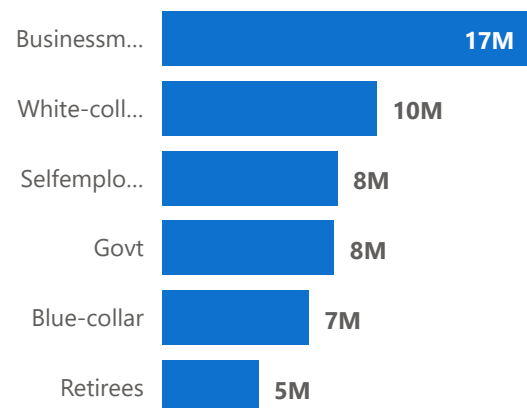
Revenue by Exp. type



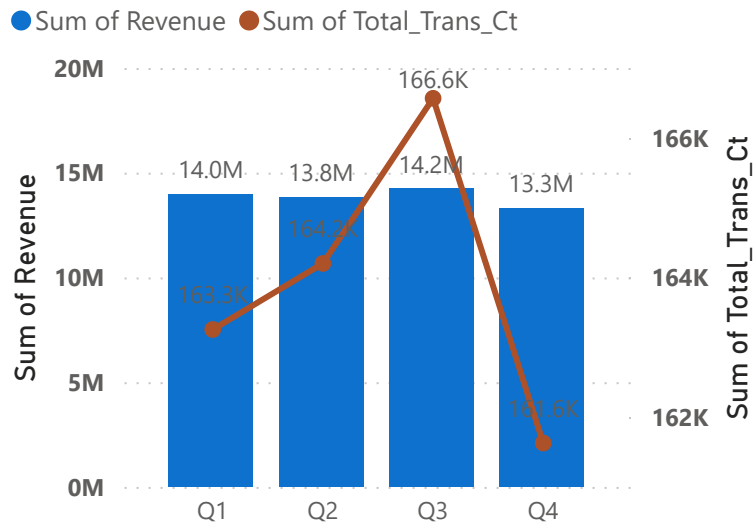
Revenue by Education Level



Revenue by CustomerJob



QTR revenue and total Transaction count



Week_Start_Date

All

F

M

Silver

Gold

Blue

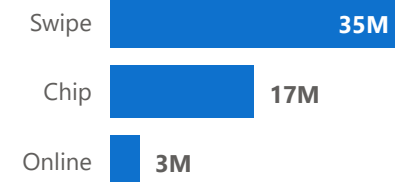
Platinum

Med

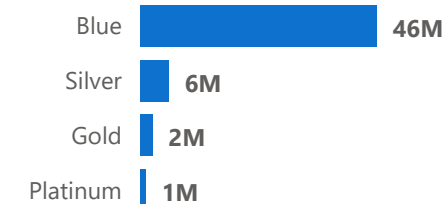
Low

High

Revenue by Card Use



Revenue by Card type



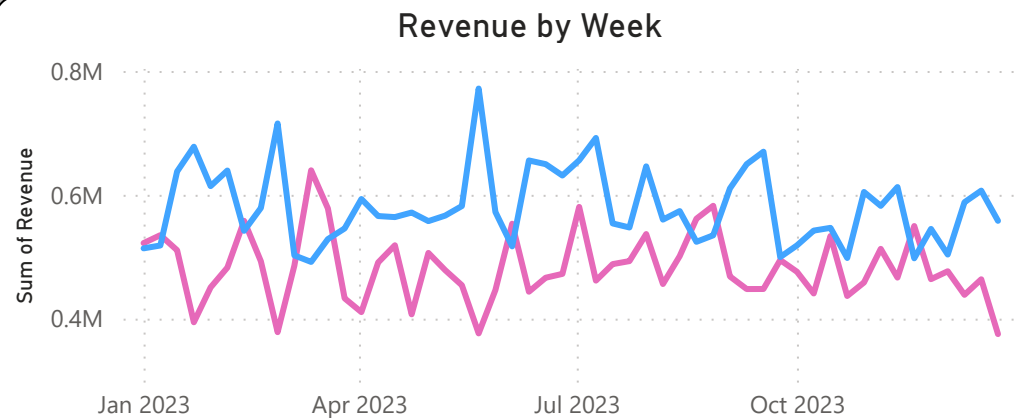
Credit Card Customer Report

Revenue
55M

Income
576M

Total Intrest
8M

CSS
3.19



Q4

Q3

Q2

Q1

Week_Start_Date

All

Swipe

Online

Chip


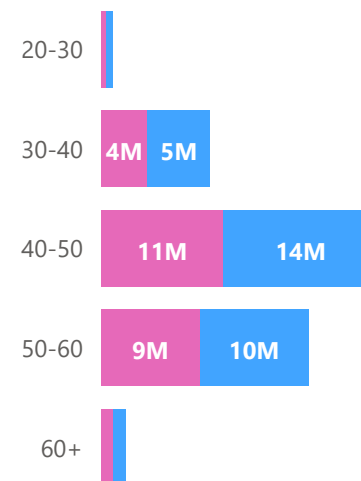
Silver

Blue

Gold

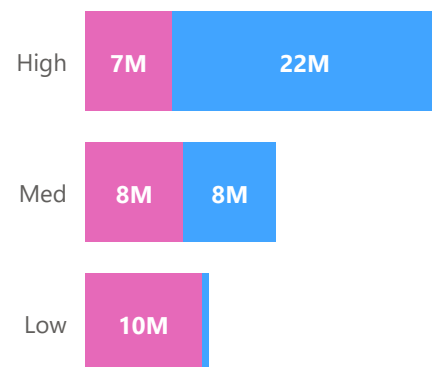
Platinum

Revenue by Age Group

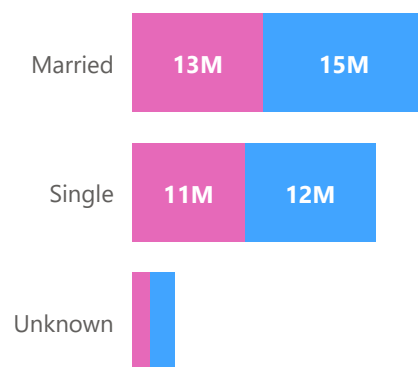


Customer_Job	Sum of Revenue	Sum of Income	Sum of Interest_Earn
Blue-collar	69,04,278.57	72262158	9,52,800
Businessman	1,73,87,832.31	186959919	25,39,390
Govt	81,11,701.37	88773989	11,60,016
Retirees	45,35,184.24	48675030	6,30,359
Total	5,53,15,410.23	575914439	78,43,382

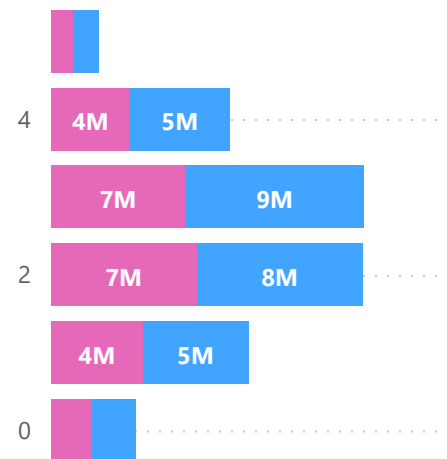
Revenue by Income Group



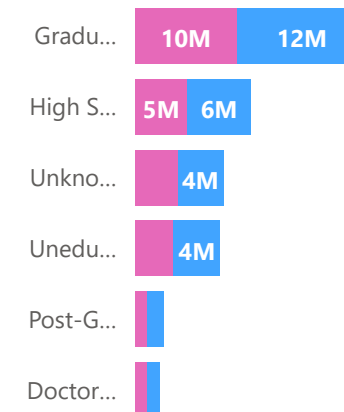
Revenue by Marital Satus



Revenue by Dependent count



Revenue by Education Level



Top 5 States

