

New Castle 1-1

Statistics

	TOTAL	ELECTIO N DAY	MAIL VOTE	PROVISI ONAL
Registered Voters - Total	475			
Registered Voters - DEMOCRATIC	281			
Registered Voters - REPUBLICAN	117			
Registered Voters - NONPARTISAN	77			
Ballots Cast - Total	97	70	27	0
Ballots Cast - DEMOCRATIC	62	40	22	0
Ballots Cast - REPUBLICAN	35	30	5	0
Ballots Cast - NONPARTISAN	0	0	0	0
Ballots Cast - Blank	0	0	0	0
Voter Turnout - Total	20.42%			
Voter Turnout - DEMOCRATIC	22.06%			
Voter Turnout - REPUBLICAN	29.91%			
Voter Turnout - NONPARTISAN	0.00%			

DEM UNITED STATES SENATOR

Vote For 1

	TOTAL	VOTE %		ELECTIO N DAY	MAIL VOTE	PROVISI ONAL
ALEX KHALIL	2	3.45%	<div><div></div></div>	2	0	0
CONOR LAMB	18	31.03%	<div><div></div></div>	12	6	0
MALCOLM KENYATTA	5	8.62%	<div><div></div></div>	5	0	0
JOHN FETTERMAN	33	56.90%	<div><div></div></div>	17	16	0
Write-In Totals	0	0.00%	<div><div></div></div>	0	0	0
Total Votes Cast	58	100.00%	<div><div></div></div>	36	22	0
Overvotes	0			0	0	0
Undervotes	4			4	0	0

DEM GOVERNOR

Vote For 1

	TOTAL	VOTE %		ELECTIO N DAY	MAIL VOTE	PROVISI ONAL
JOSH SHAPIRO	54	100.00%	<div><div></div></div>	33	21	0
Write-In Totals	0	0.00%	<div><div></div></div>	0	0	0
Total Votes Cast	54	100.00%	<div><div></div></div>	33	21	0
Overvotes	0			0	0	0
Undervotes	8			7	1	0

DEM LIEUTENANT GOVERNOR

Vote For 1

	TOTAL	VOTE %		ELECTIO N DAY	MAIL VOTE	PROVISI ONAL
AUSTIN DAVIS	35	64.81%	<div><div></div></div>	21	14	0
RAY SOSA	8	14.81%	<div><div></div></div>	4	4	0
BRIAN SIMS	9	16.67%	<div><div></div></div>	6	3	0
Write-In Totals	2	3.70%	<div><div></div></div>	2	0	0
Total Votes Cast	54	100.00%	<div><div></div></div>	33	21	0
Overvotes	0			0	0	0
Undervotes	8			7	1	0

New Castle 1-1

DEM REPRESENTATIVE IN CONGRESS 16TH DISTRICT

Vote For 1

	TOTAL	VOTE %		ELECTIO N DAY	MAIL VOTE	PROVISI ONAL
DAN PASTORE	8	13.56%	<div><div></div></div>	5	3	0
RICK TELESZ	51	86.44%	<div><div></div></div>	32	19	0
Write-In Totals	0	0.00%	<div><div></div></div>	0	0	0
Total Votes Cast	59	100.00%	<div><div></div></div>	37	22	0
Overvotes	0			0	0	0
Undervotes	3			3	0	0

DEM SENATOR IN THE GENERAL ASSEMBLY 50TH DISTRICT

Vote For 1

	TOTAL	VOTE %		ELECTIO N DAY	MAIL VOTE	PROVISI ONAL
RIANNA CZECH	46	100.00%	<div><div></div></div>	27	19	0
Write-In Totals	0	0.00%	<div><div></div></div>	0	0	0
Total Votes Cast	46	100.00%	<div><div></div></div>	27	19	0
Overvotes	0			0	0	0
Undervotes	16			13	3	0

DEM REPRESENTATIVE IN THE GENERAL ASSEMBLY 9TH DISTRICT

Vote For 1

	TOTAL	VOTE %		ELECTIO N DAY	MAIL VOTE	PROVISI ONAL
CHRIS SAINATO	56	98.25%	<div><div></div></div>	35	21	0
Write-In Totals	1	1.75%	<div><div></div></div>	0	1	0
Total Votes Cast	57	100.00%	<div><div></div></div>	35	22	0
Overvotes	0			0	0	0
Undervotes	5			5	0	0

DEM MEMBER OF DEMOCRATIC STATE COMMITTEE

Vote For 2

	TOTAL	VOTE %		ELECTIO N DAY	MAIL VOTE	PROVISI ONAL
MIRA LOU THOMPSON	52	98.11%	<div><div></div></div>	33	19	0
Write-In Totals	1	1.89%	<div><div></div></div>	0	1	0
Total Votes Cast	53	100.00%	<div><div></div></div>	33	20	0
Overvotes	0			0	0	0
Undervotes	71			47	24	0

DEM MEMBER OF DEMOCRATIC COUNTY COMMITTEE - MALE New Castle 1-1

Vote For 1

	TOTAL	VOTE %		ELECTIO N DAY	MAIL VOTE	PROVISI ONAL
Write-In Totals	3	100.00%	<div><div></div></div>	2	1	0
Total Votes Cast	3	100.00%	<div><div></div></div>	2	1	0
Overvotes	0			0	0	0
Undervotes	59			38	21	0

New Castle 1-1

DEM MEMBER OF DEMOCRATIC COUNTY COMMITTEE - FEMALE New Castle 1-1

Vote For 1

	TOTAL	VOTE %		ELECTIO N DAY	MAIL VOTE	PROVISI ONAL
Write-In Totals	3	100.00%	<div><div></div></div>	2	1	0
Total Votes Cast	3	100.00%	<div><div></div></div>	2	1	0
Overvotes	0			0	0	0
Undervotes	59			38	21	0

REP UNITED STATES SENATOR

Vote For 1

	TOTAL	VOTE %		ELECTIO N DAY	MAIL VOTE	PROVISI ONAL
KATHY BARNETTE	2	6.06%	<div><div></div></div>	2	0	0
MEHMET OZ	17	51.52%	<div><div></div></div>	15	2	0
GEORGE BOCHETTO	0	0.00%	<div><div></div></div>	0	0	0
JEFF BARTOS	0	0.00%	<div><div></div></div>	0	0	0
DAVE MCCORMICK	13	39.39%	<div><div></div></div>	10	3	0
SEAN GALE	0	0.00%	<div><div></div></div>	0	0	0
CARLA SANDS	1	3.03%	<div><div></div></div>	1	0	0
Write-In Totals	0	0.00%	<div><div></div></div>	0	0	0
Total Votes Cast	33	100.00%	<div><div></div></div>	28	5	0
Overvotes	0			0	0	0
Undervotes	2			2	0	0

REP GOVERNOR

Vote For 1

	TOTAL	VOTE %		ELECTIO N DAY	MAIL VOTE	PROVISI ONAL
LOU BARLETTA	5	15.62%	<div><div></div></div>	4	1	0
DOUGLAS V MASTRIANO	11	34.38%	<div><div></div></div>	10	1	0
NCHE ZAMA	0	0.00%	<div><div></div></div>	0	0	0
DAVE WHITE	4	12.50%	<div><div></div></div>	3	1	0
MELISSA HART	3	9.38%	<div><div></div></div>	3	0	0
BILL MCSWAIN	7	21.88%	<div><div></div></div>	5	2	0
CHARLIE GEROW	0	0.00%	<div><div></div></div>	0	0	0
JOE GALE	1	3.12%	<div><div></div></div>	1	0	0
JAKE CORMAN	1	3.12%	<div><div></div></div>	1	0	0
Write-In Totals	0	0.00%	<div><div></div></div>	0	0	0
Total Votes Cast	32	100.00%	<div><div></div></div>	27	5	0
Overvotes	0			0	0	0
Undervotes	3			3	0	0

New Castle 1-1

REP LIEUTENANT GOVERNOR

Vote For 1

	TOTAL	VOTE %	ELECTIO N DAY	MAIL VOTE	PROVISI ONAL
CLARICE SCHILLINGER	2	5.88% <div><div></div></div>	1	1	0
JAMES EARL JONES	0	0.00% <div><div></div></div>	0	0	0
RICK SACCONI	2	5.88% <div><div></div></div>	2	0	0
JOHN BROWN	1	2.94% <div><div></div></div>	1	0	0
CHRIS FRYE	23	67.65% <div><div></div></div>	19	4	0
JEFF COLEMAN	0	0.00% <div><div></div></div>	0	0	0
RUSS DIAMOND	0	0.00% <div><div></div></div>	0	0	0
CARRIE LEWIS DELROSSO	6	17.65% <div><div></div></div>	6	0	0
TEDDY DANIELS	0	0.00% <div><div></div></div>	0	0	0
Write-In Totals	0	0.00% <div><div></div></div>	0	0	0
Total Votes Cast	34	100.00% <div><div></div></div>	29	5	0
Overvotes	0		0	0	0
Undervotes	1		1	0	0

REP REPRESENTATIVE IN CONGRESS 16TH DISTRICT

Vote For 1

	TOTAL	VOTE %	ELECTIO N DAY	MAIL VOTE	PROVISI ONAL
MIKE KELLY	31	100.00% <div><div></div></div>	26	5	0
Write-In Totals	0	0.00% <div><div></div></div>	0	0	0
Total Votes Cast	31	100.00% <div><div></div></div>	26	5	0
Overvotes	0		0	0	0
Undervotes	4		4	0	0

REP SENATOR IN THE GENERAL ASSEMBLY 50TH DISTRICT

Vote For 1

	TOTAL	VOTE %	ELECTIO N DAY	MAIL VOTE	PROVISI ONAL
MICHELE BROOKS	30	100.00% <div><div></div></div>	25	5	0
Write-In Totals	0	0.00% <div><div></div></div>	0	0	0
Total Votes Cast	30	100.00% <div><div></div></div>	25	5	0
Overvotes	0		0	0	0
Undervotes	5		5	0	0

REP REPRESENTATIVE IN THE GENERAL ASSEMBLY 9TH DISTRICT

Vote For 1

	TOTAL	VOTE %	ELECTIO N DAY	MAIL VOTE	PROVISI ONAL
DARRYL AUDIA	6	18.75% <div><div></div></div>	5	1	0
NICK KERIN	16	50.00% <div><div></div></div>	14	2	0
MARLA GALLO BROWN	10	31.25% <div><div></div></div>	8	2	0
Write-In Totals	0	0.00% <div><div></div></div>	0	0	0
Total Votes Cast	32	100.00% <div><div></div></div>	27	5	0
Overvotes	0		0	0	0
Undervotes	3		3	0	0

New Castle 1-1

REP MEMBER OF REPUBLICAN STATE COMMITTEE

Vote For 2

	TOTAL	VOTE %		ELECTIO N DAY	MAIL VOTE	PROVISI ONAL
SHERRY J PATTON	14	25.45%	<div><div></div></div>	11	3	0
JEANIE STEELE	13	23.64%	<div><div></div></div>	11	2	0
DALE TURNER	28	50.91%	<div><div></div></div>	23	5	0
Write-In Totals	0	0.00%	<div><div></div></div>	0	0	0
Total Votes Cast	55	100.00%	<div><div></div></div>	45	10	0
Overvotes	0			0	0	0
Undervotes	15			15	0	0

New Castle1-2

Statistics

	TOTAL	ELECTIO N DAY	MAIL VOTE	PROVISI ONAL
Registered Voters - Total	509			
Registered Voters - DEMOCRATIC	284			
Registered Voters - REPUBLICAN	169			
Registered Voters - NONPARTISAN	56			
Ballots Cast - Total	159	113	46	0
Ballots Cast - DEMOCRATIC	108	67	41	0
Ballots Cast - REPUBLICAN	51	46	5	0
Ballots Cast - NONPARTISAN	0	0	0	0
Ballots Cast - Blank	0	0	0	0
Voter Turnout - Total	31.24%			
Voter Turnout - DEMOCRATIC	38.03%			
Voter Turnout - REPUBLICAN	30.18%			
Voter Turnout - NONPARTISAN	0.00%			

DEM UNITED STATES SENATOR

Vote For 1

	TOTAL	VOTE %		ELECTIO N DAY	MAIL VOTE	PROVISI ONAL
ALEX KHALIL	3	2.86%	<div><div></div></div>	3	0	0
CONOR LAMB	41	39.05%	<div><div></div></div>	24	17	0
MALCOLM KENYATTA	2	1.90%	<div><div></div></div>	2	0	0
JOHN FETTERMAN	59	56.19%	<div><div></div></div>	37	22	0
Write-In Totals	0	0.00%	<div><div></div></div>	0	0	0
Total Votes Cast	105	100.00%	<div><div></div></div>	66	39	0
Overvotes	0			0	0	0
Undervotes	3			1	2	0

DEM GOVERNOR

Vote For 1

	TOTAL	VOTE %		ELECTIO N DAY	MAIL VOTE	PROVISI ONAL
JOSH SHAPIRO	101	99.02%	<div><div></div></div>	63	38	0
Write-In Totals	1	0.98%	<div><div></div></div>	1	0	0
Total Votes Cast	102	100.00%	<div><div></div></div>	64	38	0
Overvotes	0			0	0	0
Undervotes	6			3	3	0

DEM LIEUTENANT GOVERNOR

Vote For 1

	TOTAL	VOTE %		ELECTIO N DAY	MAIL VOTE	PROVISI ONAL
AUSTIN DAVIS	78	79.59%	<div><div></div></div>	43	35	0
RAY SOSA	8	8.16%	<div><div></div></div>	7	1	0
BRIAN SIMS	10	10.20%	<div><div></div></div>	7	3	0
Write-In Totals	2	2.04%	<div><div></div></div>	2	0	0
Total Votes Cast	98	100.00%	<div><div></div></div>	59	39	0
Overvotes	0			0	0	0
Undervotes	10			8	2	0

New Castle1-2

DEM REPRESENTATIVE IN CONGRESS 16TH DISTRICT

Vote For 1

	TOTAL	VOTE %		ELECTIO N DAY	MAIL VOTE	PROVISI ONAL
DAN PASTORE	17	16.35%	<div><div></div></div>	14	3	0
RICK TELESZ	87	83.65%	<div><div></div></div>	49	38	0
Write-In Totals	0	0.00%	<div><div></div></div>	0	0	0
Total Votes Cast	104	100.00%	<div><div></div></div>	63	41	0
Overvotes	0			0	0	0
Undervotes	4			4	0	0

DEM SENATOR IN THE GENERAL ASSEMBLY 50TH DISTRICT

Vote For 1

	TOTAL	VOTE %		ELECTIO N DAY	MAIL VOTE	PROVISI ONAL
RIANNA CZECH	87	98.86%	<div><div></div></div>	53	34	0
Write-In Totals	1	1.14%	<div><div></div></div>	1	0	0
Total Votes Cast	88	100.00%	<div><div></div></div>	54	34	0
Overvotes	0			0	0	0
Undervotes	20			13	7	0

DEM REPRESENTATIVE IN THE GENERAL ASSEMBLY 9TH DISTRICT

Vote For 1

	TOTAL	VOTE %		ELECTIO N DAY	MAIL VOTE	PROVISI ONAL
CHRIS SAINATO	99	97.06%	<div><div></div></div>	63	36	0
Write-In Totals	3	2.94%	<div><div></div></div>	3	0	0
Total Votes Cast	102	100.00%	<div><div></div></div>	66	36	0
Overvotes	0			0	0	0
Undervotes	6			1	5	0

DEM MEMBER OF DEMOCRATIC STATE COMMITTEE

Vote For 2

	TOTAL	VOTE %		ELECTIO N DAY	MAIL VOTE	PROVISI ONAL
MIRA LOU THOMPSON	95	96.94%	<div><div></div></div>	59	36	0
Write-In Totals	3	3.06%	<div><div></div></div>	1	2	0
Total Votes Cast	98	100.00%	<div><div></div></div>	60	38	0
Overvotes	0			0	0	0
Undervotes	118			74	44	0

DEM MEMBER OF DEMOCRATIC COUNTY COMMITTEE - MALE New Castle1-2

Vote For 1

	TOTAL	VOTE %		ELECTIO N DAY	MAIL VOTE	PROVISI ONAL
Write-In Totals	6	100.00%	<div><div></div></div>	5	1	0
Total Votes Cast	6	100.00%	<div><div></div></div>	5	1	0
Overvotes	0			0	0	0
Undervotes	102			62	40	0

New Castle1-2

DEM MEMBER OF DEMOCRATIC COUNTY COMMITTEE - FEMALE New Castle1-2

Vote For 1

	TOTAL	VOTE %	ELECTIO N DAY	MAIL VOTE	PROVISI ONAL
Write-In Totals	4	100.00% <div><div></div></div>	3	1	0
Total Votes Cast	4	100.00% <div><div></div></div>	3	1	0
Overvotes	0		0	0	0
Undervotes	104		64	40	0

REP UNITED STATES SENATOR

Vote For 1

	TOTAL	VOTE %	ELECTIO N DAY	MAIL VOTE	PROVISI ONAL
KATHY BARNETTE	9	18.00% <div><div></div></div>	8	1	0
MEHMET OZ	16	32.00% <div><div></div></div>	16	0	0
GEORGE BOCHETTO	0	0.00% <div><div></div></div>	0	0	0
JEFF BARTOS	2	4.00% <div><div></div></div>	0	2	0
DAVE MCCORMICK	19	38.00% <div><div></div></div>	18	1	0
SEAN GALE	1	2.00% <div><div></div></div>	1	0	0
CARLA SANDS	3	6.00% <div><div></div></div>	2	1	0
Write-In Totals	0	0.00% <div><div></div></div>	0	0	0
Total Votes Cast	50	100.00% <div><div></div></div>	45	5	0
Overvotes	0		0	0	0
Undervotes	1		1	0	0

REP GOVERNOR

Vote For 1

	TOTAL	VOTE %	ELECTIO N DAY	MAIL VOTE	PROVISI ONAL
LOU BARLETTA	2	3.92% <div><div></div></div>	2	0	0
DOUGLAS V MASTRIANO	28	54.90% <div><div></div></div>	27	1	0
NCHE ZAMA	2	3.92% <div><div></div></div>	2	0	0
DAVE WHITE	5	9.80% <div><div></div></div>	3	2	0
MELISSA HART	5	9.80% <div><div></div></div>	5	0	0
BILL MCSWAIN	9	17.65% <div><div></div></div>	7	2	0
CHARLIE GEROW	0	0.00% <div><div></div></div>	0	0	0
JOE GALE	0	0.00% <div><div></div></div>	0	0	0
JAKE CORMAN	0	0.00% <div><div></div></div>	0	0	0
Write-In Totals	0	0.00% <div><div></div></div>	0	0	0
Total Votes Cast	51	100.00% <div><div></div></div>	46	5	0
Overvotes	0		0	0	0
Undervotes	0		0	0	0

New Castle1-2

REP LIEUTENANT GOVERNOR

Vote For 1

	TOTAL	VOTE %		ELECTIO N DAY	MAIL VOTE	PROVISI ONAL
CLARICE SCHILLINGER	0	0.00%	<div></div>	0	0	0
JAMES EARL JONES	2	4.00%	<div></div>	2	0	0
RICK SACCONI	4	8.00%	<div></div>	3	1	0
JOHN BROWN	2	4.00%	<div></div>	2	0	0
CHRIS FRYE	29	58.00%	<div></div>	25	4	0
JEFF COLEMAN	1	2.00%	<div></div>	1	0	0
RUSS DIAMOND	1	2.00%	<div></div>	1	0	0
CARRIE LEWIS DELROSSO	8	16.00%	<div></div>	8	0	0
TEDDY DANIELS	3	6.00%	<div></div>	3	0	0
Write-In Totals	0	0.00%	<div></div>	0	0	0
Total Votes Cast	50	100.00%	<div></div>	45	5	0
Overvotes	0			0	0	0
Undervotes	1			1	0	0

REP REPRESENTATIVE IN CONGRESS 16TH DISTRICT

Vote For 1

	TOTAL	VOTE %		ELECTIO N DAY	MAIL VOTE	PROVISI ONAL
MIKE KELLY	46	97.87%	<div></div>	41	5	0
Write-In Totals	1	2.13%	<div></div>	1	0	0
Total Votes Cast	47	100.00%	<div></div>	42	5	0
Overvotes	0			0	0	0
Undervotes	4			4	0	0

REP SENATOR IN THE GENERAL ASSEMBLY 50TH DISTRICT

Vote For 1

	TOTAL	VOTE %		ELECTIO N DAY	MAIL VOTE	PROVISI ONAL
MICHELE BROOKS	45	100.00%	<div></div>	41	4	0
Write-In Totals	0	0.00%	<div></div>	0	0	0
Total Votes Cast	45	100.00%	<div></div>	41	4	0
Overvotes	0			0	0	0
Undervotes	6			5	1	0

REP REPRESENTATIVE IN THE GENERAL ASSEMBLY 9TH DISTRICT

Vote For 1

	TOTAL	VOTE %		ELECTIO N DAY	MAIL VOTE	PROVISI ONAL
DARRYL AUDIA	9	18.00%	<div></div>	9	0	0
NICK KERIN	23	46.00%	<div></div>	20	3	0
MARLA GALLO BROWN	17	34.00%	<div></div>	15	2	0
Write-In Totals	1	2.00%	<div></div>	1	0	0
Total Votes Cast	50	100.00%	<div></div>	45	5	0
Overvotes	0			0	0	0
Undervotes	1			1	0	0

New Castle1-2

REP MEMBER OF REPUBLICAN STATE COMMITTEE

Vote For 2

	TOTAL	VOTE %		ELECTIO N DAY	MAIL VOTE	PROVISI ONAL
SHERRY J PATTON	24	32.00%	<div><div></div></div>	21	3	0
JEANIE STEELE	10	13.33%	<div><div></div></div>	9	1	0
DALE TURNER	41	54.67%	<div><div></div></div>	37	4	0
Write-In Totals	0	0.00%	<div><div></div></div>	0	0	0
Total Votes Cast	75	100.00%	<div><div></div></div>	67	8	0
Overvotes	0			0	0	0
Undervotes	27			25	2	0







New Castle 2-1

Statistics

	TOTAL	ELECTIO N DAY	MAIL VOTE	PROVISI ONAL
Registered Voters - Total	846			
Registered Voters - DEMOCRATIC	515			
Registered Voters - REPUBLICAN	205			
Registered Voters - NONPARTISAN	126			
Ballots Cast - Total	154	115	39	0
Ballots Cast - DEMOCRATIC	94	63	31	0
Ballots Cast - REPUBLICAN	60	52	8	0
Ballots Cast - NONPARTISAN	0	0	0	0
Ballots Cast - Blank	0	0	0	0
Voter Turnout - Total	18.20%			
Voter Turnout - DEMOCRATIC	18.25%			
Voter Turnout - REPUBLICAN	29.27%			
Voter Turnout - NONPARTISAN	0.00%			




DEM UNITED STATES SENATOR

Vote For 1

	TOTAL	VOTE %	ELECTIO N DAY	MAIL VOTE	PROVISI ONAL
ALEX KHALIL	2	2.25% 	1	1	0
CONOR LAMB	36	40.45% 	24	12	0
MALCOLM KENYATTA	5	5.62% 	4	1	0
JOHN FETTERMAN	44	49.44% 	30	14	0
Write-In Totals	2	2.25% 	1	1	0
Total Votes Cast	89	100.00% 	60	29	0
Overvotes	1		0	1	0
Undervotes	4		3	1	0






DEM GOVERNOR

Vote For 1

	TOTAL	VOTE %	ELECTIO N DAY	MAIL VOTE	PROVISI ONAL
JOSH SHAPIRO	82	95.35% 	54	28	0
Write-In Totals	4	4.65% 	2	2	0
Total Votes Cast	86	100.00% 	56	30	0
Overvotes	0		0	0	0
Undervotes	8		7	1	0

DEM LIEUTENANT GOVERNOR

Vote For 1

	TOTAL	VOTE %	ELECTIO N DAY	MAIL VOTE	PROVISI ONAL
AUSTIN DAVIS	50	58.82% 	31	19	0
RAY SOSA	5	5.88% 	3	2	0
BRIAN SIMS	26	30.59% 	18	8	0
Write-In Totals	4	4.71% 	3	1	0
Total Votes Cast	85	100.00% 	55	30	0
Overvotes	0		0	0	0
Undervotes	9		8	1	0

New Castle 2-1

DEM REPRESENTATIVE IN CONGRESS 16TH DISTRICT

Vote For 1

	TOTAL	VOTE %		ELECTIO N DAY	MAIL VOTE	PROVISI ONAL
DAN PASTORE	16	18.18%	<div><div></div></div>	10	6	0
RICK TELESZ	71	80.68%	<div><div></div></div>	47	24	0
Write-In Totals	1	1.14%	<div><div></div></div>	0	1	0
Total Votes Cast	88	100.00%	<div><div></div></div>	57	31	0
Overvotes	0			0	0	0
Undervotes	6			6	0	0

DEM SENATOR IN THE GENERAL ASSEMBLY 50TH DISTRICT

Vote For 1

	TOTAL	VOTE %		ELECTIO N DAY	MAIL VOTE	PROVISI ONAL
RIANNA CZECH	67	94.37%	<div><div></div></div>	42	25	0
Write-In Totals	4	5.63%	<div><div></div></div>	3	1	0
Total Votes Cast	71	100.00%	<div><div></div></div>	45	26	0
Overvotes	0			0	0	0
Undervotes	23			18	5	0

DEM REPRESENTATIVE IN THE GENERAL ASSEMBLY 9TH DISTRICT

Vote For 1

	TOTAL	VOTE %		ELECTIO N DAY	MAIL VOTE	PROVISI ONAL
CHRIS SAINATO	82	94.25%	<div><div></div></div>	53	29	0
Write-In Totals	5	5.75%	<div><div></div></div>	4	1	0
Total Votes Cast	87	100.00%	<div><div></div></div>	57	30	0
Overvotes	0			0	0	0
Undervotes	7			6	1	0

DEM MEMBER OF DEMOCRATIC STATE COMMITTEE

Vote For 2

	TOTAL	VOTE %		ELECTIO N DAY	MAIL VOTE	PROVISI ONAL
MIRA LOU THOMPSON	83	94.32%	<div><div></div></div>	55	28	0
Write-In Totals	5	5.68%	<div><div></div></div>	3	2	0
Total Votes Cast	88	100.00%	<div><div></div></div>	58	30	0
Overvotes	0			0	0	0
Undervotes	100			68	32	0

DEM MEMBER OF DEMOCRATIC COUNTY COMMITTEE - MALE New Castle 2-1

Vote For 1

	TOTAL	VOTE %		ELECTIO N DAY	MAIL VOTE	PROVISI ONAL
ANDREW W HENLEY	76	97.44%	<div><div></div></div>	48	28	0
Write-In Totals	2	2.56%	<div><div></div></div>	2	0	0
Total Votes Cast	78	100.00%	<div><div></div></div>	50	28	0
Overvotes	0			0	0	0
Undervotes	16			13	3	0

New Castle 2-1

DEM MEMBER OF DEMOCRATIC COUNTY COMMITTEE - FEMALE New Castle 2-1

Vote For 1

	TOTAL	VOTE %	ELECTIO N DAY	MAIL VOTE	PROVISI ONAL
Write-In Totals	11	100.00% <div><div></div></div>	6	5	0
Total Votes Cast	11	100.00% <div><div></div></div>	6	5	0
Overvotes	0		0	0	0
Undervotes	83		57	26	0

REP UNITED STATES SENATOR

Vote For 1

	TOTAL	VOTE %	ELECTIO N DAY	MAIL VOTE	PROVISI ONAL
KATHY BARNETTE	13	22.41% <div><div></div></div>	12	1	0
MEHMET OZ	22	37.93% <div><div></div></div>	20	2	0
GEORGE BOCHETTO	0	0.00% <div><div></div></div>	0	0	0
JEFF BARTOS	1	1.72% <div><div></div></div>	1	0	0
DAVE MCCORMICK	14	24.14% <div><div></div></div>	11	3	0
SEAN GALE	1	1.72% <div><div></div></div>	1	0	0
CARLA SANDS	6	10.34% <div><div></div></div>	5	1	0
Write-In Totals	1	1.72% <div><div></div></div>	1	0	0
Total Votes Cast	58	100.00% <div><div></div></div>	51	7	0
Overvotes	0		0	0	0
Undervotes	2		1	1	0

REP GOVERNOR

Vote For 1

	TOTAL	VOTE %	ELECTIO N DAY	MAIL VOTE	PROVISI ONAL
LOU BARLETTA	3	5.26% <div><div></div></div>	2	1	0
DOUGLAS V MASTRIANO	28	49.12% <div><div></div></div>	27	1	0
NCHE ZAMA	0	0.00% <div><div></div></div>	0	0	0
DAVE WHITE	5	8.77% <div><div></div></div>	2	3	0
MELISSA HART	8	14.04% <div><div></div></div>	7	1	0
BILL MCSWAIN	11	19.30% <div><div></div></div>	10	1	0
CHARLIE GEROW	0	0.00% <div><div></div></div>	0	0	0
JOE GALE	1	1.75% <div><div></div></div>	1	0	0
JAKE CORMAN	0	0.00% <div><div></div></div>	0	0	0
Write-In Totals	1	1.75% <div><div></div></div>	1	0	0
Total Votes Cast	57	100.00% <div><div></div></div>	50	7	0
Overvotes	0		0	0	0
Undervotes	3		2	1	0

New Castle 2-1

REP LIEUTENANT GOVERNOR

Vote For 1

	TOTAL	VOTE %		ELECTIO N DAY	MAIL VOTE	PROVISI ONAL
CLARICE SCHILLINGER	0	0.00%	<div></div>	0	0	0
JAMES EARL JONES	2	3.45%	<div></div>	1	1	0
RICK SACCONI	3	5.17%	<div></div>	3	0	0
JOHN BROWN	0	0.00%	<div></div>	0	0	0
CHRIS FRYE	42	72.41%	<div></div>	38	4	0
JEFF COLEMAN	2	3.45%	<div></div>	0	2	0
RUSS DIAMOND	0	0.00%	<div></div>	0	0	0
CARRIE LEWIS DELROSSO	6	10.34%	<div></div>	6	0	0
TEDDY DANIELS	2	3.45%	<div></div>	2	0	0
Write-In Totals	1	1.72%	<div></div>	1	0	0
Total Votes Cast	58	100.00%	<div></div>	51	7	0
Overvotes	0			0	0	0
Undervotes	2			1	1	0

REP REPRESENTATIVE IN CONGRESS 16TH DISTRICT

Vote For 1

	TOTAL	VOTE %		ELECTIO N DAY	MAIL VOTE	PROVISI ONAL
MIKE KELLY	52	98.11%	<div></div>	46	6	0
Write-In Totals	1	1.89%	<div></div>	1	0	0
Total Votes Cast	53	100.00%	<div></div>	47	6	0
Overvotes	0			0	0	0
Undervotes	7			5	2	0

REP SENATOR IN THE GENERAL ASSEMBLY 50TH DISTRICT

Vote For 1

	TOTAL	VOTE %		ELECTIO N DAY	MAIL VOTE	PROVISI ONAL
MICHELE BROOKS	49	98.00%	<div></div>	42	7	0
Write-In Totals	1	2.00%	<div></div>	1	0	0
Total Votes Cast	50	100.00%	<div></div>	43	7	0
Overvotes	0			0	0	0
Undervotes	10			9	1	0

REP REPRESENTATIVE IN THE GENERAL ASSEMBLY 9TH DISTRICT

Vote For 1

	TOTAL	VOTE %		ELECTIO N DAY	MAIL VOTE	PROVISI ONAL
DARRYL AUDIA	10	17.24%	<div></div>	9	1	0
NICK KERIN	26	44.83%	<div></div>	22	4	0
MARLA GALLO BROWN	22	37.93%	<div></div>	20	2	0
Write-In Totals	0	0.00%	<div></div>	0	0	0
Total Votes Cast	58	100.00%	<div></div>	51	7	0
Overvotes	0			0	0	0
Undervotes	2			1	1	0

New Castle 2-1

REP MEMBER OF REPUBLICAN STATE COMMITTEE

Vote For 2

	TOTAL	VOTE %		ELECTIO N DAY	MAIL VOTE	PROVISI ONAL
SHERRY J PATTON	15	16.67%	<div><div></div></div>	13	2	0
JEANIE STEELE	27	30.00%	<div><div></div></div>	24	3	0
DALE TURNER	47	52.22%	<div><div></div></div>	40	7	0
Write-In Totals	1	1.11%	<div><div></div></div>	1	0	0
Total Votes Cast	90	100.00%	<div><div></div></div>	78	12	0
Overvotes	0			0	0	0
Undervotes	30			26	4	0

New Castle 2-2

Statistics

	TOTAL	ELECTIO N DAY	MAIL VOTE	PROVISI ONAL
Registered Voters - Total	778			
Registered Voters - DEMOCRATIC	380			
Registered Voters - REPUBLICAN	263			
Registered Voters - NONPARTISAN	135			
Ballots Cast - Total	219	163	56	0
Ballots Cast - DEMOCRATIC	111	63	48	0
Ballots Cast - REPUBLICAN	108	100	8	0
Ballots Cast - NONPARTISAN	0	0	0	0
Ballots Cast - Blank	0	0	0	0
Voter Turnout - Total	28.15%			
Voter Turnout - DEMOCRATIC	29.21%			
Voter Turnout - REPUBLICAN	41.06%			
Voter Turnout - NONPARTISAN	0.00%			

DEM UNITED STATES SENATOR

Vote For 1

	TOTAL	VOTE %		ELECTIO N DAY	MAIL VOTE	PROVISI ONAL
ALEX KHALIL	1	0.92%	<div><div></div></div>	1	0	0
CONOR LAMB	38	34.86%	<div><div></div></div>	19	19	0
MALCOLM KENYATTA	2	1.83%	<div><div></div></div>	2	0	0
JOHN FETTERMAN	67	61.47%	<div><div></div></div>	38	29	0
Write-In Totals	1	0.92%	<div><div></div></div>	1	0	0
Total Votes Cast	109	100.00%	<div><div></div></div>	61	48	0
Overvotes	0			0	0	0
Undervotes	2			2	0	0

DEM GOVERNOR

Vote For 1

	TOTAL	VOTE %		ELECTIO N DAY	MAIL VOTE	PROVISI ONAL
JOSH SHAPIRO	107	99.07%	<div><div></div></div>	60	47	0
Write-In Totals	1	0.93%	<div><div></div></div>	1	0	0
Total Votes Cast	108	100.00%	<div><div></div></div>	61	47	0
Overvotes	0			0	0	0
Undervotes	3			2	1	0

DEM LIEUTENANT GOVERNOR

Vote For 1

	TOTAL	VOTE %		ELECTIO N DAY	MAIL VOTE	PROVISI ONAL
AUSTIN DAVIS	77	73.33%	<div><div></div></div>	41	36	0
RAY SOSA	11	10.48%	<div><div></div></div>	7	4	0
BRIAN SIMS	15	14.29%	<div><div></div></div>	10	5	0
Write-In Totals	2	1.90%	<div><div></div></div>	2	0	0
Total Votes Cast	105	100.00%	<div><div></div></div>	60	45	0
Overvotes	0			0	0	0
Undervotes	6			3	3	0

New Castle 2-2

DEM REPRESENTATIVE IN CONGRESS 16TH DISTRICT

Vote For 1

	TOTAL	VOTE %		ELECTIO N DAY	MAIL VOTE	PROVISI ONAL
DAN PASTORE	22	20.37%	<div><div></div></div>	9	13	0
RICK TELESZ	86	79.63%	<div><div></div></div>	53	33	0
Write-In Totals	0	0.00%	<div><div></div></div>	0	0	0
Total Votes Cast	108	100.00%	<div><div></div></div>	62	46	0
Overvotes	0			0	0	0
Undervotes	3			1	2	0

DEM SENATOR IN THE GENERAL ASSEMBLY 50TH DISTRICT

Vote For 1

	TOTAL	VOTE %		ELECTIO N DAY	MAIL VOTE	PROVISI ONAL
RIANNA CZECH	96	100.00%	<div><div></div></div>	54	42	0
Write-In Totals	0	0.00%	<div><div></div></div>	0	0	0
Total Votes Cast	96	100.00%	<div><div></div></div>	54	42	0
Overvotes	0			0	0	0
Undervotes	15			9	6	0

DEM REPRESENTATIVE IN THE GENERAL ASSEMBLY 9TH DISTRICT

Vote For 1

	TOTAL	VOTE %		ELECTIO N DAY	MAIL VOTE	PROVISI ONAL
CHRIS SAINATO	103	95.37%	<div><div></div></div>	60	43	0
Write-In Totals	5	4.63%	<div><div></div></div>	2	3	0
Total Votes Cast	108	100.00%	<div><div></div></div>	62	46	0
Overvotes	1			1	0	0
Undervotes	2			0	2	0

DEM MEMBER OF DEMOCRATIC STATE COMMITTEE

Vote For 2

	TOTAL	VOTE %		ELECTIO N DAY	MAIL VOTE	PROVISI ONAL
MIRA LOU THOMPSON	105	96.33%	<div><div></div></div>	59	46	0
Write-In Totals	4	3.67%	<div><div></div></div>	2	2	0
Total Votes Cast	109	100.00%	<div><div></div></div>	61	48	0
Overvotes	0			0	0	0
Undervotes	113			65	48	0

DEM MEMBER OF DEMOCRATIC COUNTY COMMITTEE - MALE New Castle 2-2

Vote For 1

	TOTAL	VOTE %		ELECTIO N DAY	MAIL VOTE	PROVISI ONAL
Write-In Totals	11	100.00%	<div><div></div></div>	5	6	0
Total Votes Cast	11	100.00%	<div><div></div></div>	5	6	0
Overvotes	0			0	0	0
Undervotes	100			58	42	0

New Castle 2-2

DEM MEMBER OF DEMOCRATIC COUNTY COMMITTEE - FEMALE New Castle 2-2

Vote For 1

	TOTAL	VOTE %		ELECTIO N DAY	MAIL VOTE	PROVISI ONAL
MARIANNE HOOKER	97	97.98%	<div><div></div></div>	55	42	0
Write-In Totals	2	2.02%	<div><div></div></div>	2	0	0
Total Votes Cast	99	100.00%	<div><div></div></div>	57	42	0
Overvotes	0			0	0	0
Undervotes	12			6	6	0

REP UNITED STATES SENATOR

Vote For 1

	TOTAL	VOTE %		ELECTIO N DAY	MAIL VOTE	PROVISI ONAL
KATHY BARNETTE	26	24.07%	<div><div></div></div>	26	0	0
MEHMET OZ	33	30.56%	<div><div></div></div>	30	3	0
GEORGE BOCHETTO	0	0.00%	<div><div></div></div>	0	0	0
JEFF BARTOS	3	2.78%	<div><div></div></div>	3	0	0
DAVE MCCORMICK	37	34.26%	<div><div></div></div>	33	4	0
SEAN GALE	2	1.85%	<div><div></div></div>	2	0	0
CARLA SANDS	6	5.56%	<div><div></div></div>	5	1	0
Write-In Totals	1	0.93%	<div><div></div></div>	1	0	0
Total Votes Cast	108	100.00%	<div><div></div></div>	100	8	0
Overvotes	0			0	0	0
Undervotes	0			0	0	0

REP GOVERNOR

Vote For 1

	TOTAL	VOTE %		ELECTIO N DAY	MAIL VOTE	PROVISI ONAL
LOU BARLETTA	19	17.92%	<div><div></div></div>	19	0	0
DOUGLAS V MASTRIANO	41	38.68%	<div><div></div></div>	40	1	0
NCHE ZAMA	0	0.00%	<div><div></div></div>	0	0	0
DAVE WHITE	6	5.66%	<div><div></div></div>	3	3	0
MELISSA HART	18	16.98%	<div><div></div></div>	16	2	0
BILL MCSWAIN	21	19.81%	<div><div></div></div>	19	2	0
CHARLIE GEROW	0	0.00%	<div><div></div></div>	0	0	0
JOE GALE	0	0.00%	<div><div></div></div>	0	0	0
JAKE CORMAN	1	0.94%	<div><div></div></div>	1	0	0
Write-In Totals	0	0.00%	<div><div></div></div>	0	0	0
Total Votes Cast	106	100.00%	<div><div></div></div>	98	8	0
Overvotes	0			0	0	0
Undervotes	2			2	0	0

New Castle 2-2

REP LIEUTENANT GOVERNOR

Vote For 1

	TOTAL	VOTE %	ELECTIO N DAY	MAIL VOTE	PROVISI ONAL
CLARICE SCHILLINGER	4	3.85% <div><div></div></div>	4	0	0
JAMES EARL JONES	4	3.85% <div><div></div></div>	4	0	0
RICK SACCONI	9	8.65% <div><div></div></div>	7	2	0
JOHN BROWN	0	0.00% <div><div></div></div>	0	0	0
CHRIS FRYE	66	63.46% <div><div></div></div>	63	3	0
JEFF COLEMAN	1	0.96% <div><div></div></div>	1	0	0
RUSS DIAMOND	0	0.00% <div><div></div></div>	0	0	0
CARRIE LEWIS DELROSSO	15	14.42% <div><div></div></div>	13	2	0
TEDDY DANIELS	5	4.81% <div><div></div></div>	5	0	0
Write-In Totals	0	0.00% <div><div></div></div>	0	0	0
Total Votes Cast	104	100.00% <div><div></div></div>	97	7	0
Overvotes	0		0	0	0
Undervotes	4		3	1	0

REP REPRESENTATIVE IN CONGRESS 16TH DISTRICT

Vote For 1

	TOTAL	VOTE %	ELECTIO N DAY	MAIL VOTE	PROVISI ONAL
MIKE KELLY	94	98.95% <div><div></div></div>	87	7	0
Write-In Totals	1	1.05% <div><div></div></div>	1	0	0
Total Votes Cast	95	100.00% <div><div></div></div>	88	7	0
Overvotes	0		0	0	0
Undervotes	13		12	1	0

REP SENATOR IN THE GENERAL ASSEMBLY 50TH DISTRICT

Vote For 1

	TOTAL	VOTE %	ELECTIO N DAY	MAIL VOTE	PROVISI ONAL
MICHELE BROOKS	94	100.00% <div><div></div></div>	87	7	0
Write-In Totals	0	0.00% <div><div></div></div>	0	0	0
Total Votes Cast	94	100.00% <div><div></div></div>	87	7	0
Overvotes	0		0	0	0
Undervotes	14		13	1	0

REP REPRESENTATIVE IN THE GENERAL ASSEMBLY 9TH DISTRICT

Vote For 1

	TOTAL	VOTE %	ELECTIO N DAY	MAIL VOTE	PROVISI ONAL
DARRYL AUDIA	28	26.92% <div><div></div></div>	27	1	0
NICK KERIN	41	39.42% <div><div></div></div>	37	4	0
MARLA GALLO BROWN	34	32.69% <div><div></div></div>	31	3	0
Write-In Totals	1	0.96% <div><div></div></div>	1	0	0
Total Votes Cast	104	100.00% <div><div></div></div>	96	8	0
Overvotes	0		0	0	0
Undervotes	4		4	0	0

New Castle 2-2

REP MEMBER OF REPUBLICAN STATE COMMITTEE

Vote For 2

	TOTAL	VOTE %		ELECTIO N DAY	MAIL VOTE	PROVISI ONAL
SHERRY J PATTON	44	25.88%	<div><div></div></div>	41	3	0
JEANIE STEELE	42	24.71%	<div><div></div></div>	39	3	0
DALE TURNER	84	49.41%	<div><div></div></div>	78	6	0
Write-In Totals	0	0.00%	<div><div></div></div>	0	0	0
Total Votes Cast	170	100.00%	<div><div></div></div>	158	12	0
Overvotes	0			0	0	0
Undervotes	46			42	4	0

New Castle 2-3

Statistics

	TOTAL	ELECTIO N DAY	MAIL VOTE	PROVISI ONAL
Registered Voters - Total	709			
Registered Voters - DEMOCRATIC	344			
Registered Voters - REPUBLICAN	261			
Registered Voters - NONPARTISAN	104			
Ballots Cast - Total	244	178	66	0
Ballots Cast - DEMOCRATIC	125	73	52	0
Ballots Cast - REPUBLICAN	119	105	14	0
Ballots Cast - NONPARTISAN	0	0	0	0
Ballots Cast - Blank	1	1	0	0
Voter Turnout - Total	34.41%			
Voter Turnout - DEMOCRATIC	36.34%			
Voter Turnout - REPUBLICAN	45.59%			
Voter Turnout - NONPARTISAN	0.00%			

DEM UNITED STATES SENATOR

Vote For 1

	TOTAL	VOTE %		ELECTIO N DAY	MAIL VOTE	PROVISI ONAL
ALEX KHALIL	3	2.42%	<div><div></div></div>	2	1	0
CONOR LAMB	49	39.52%	<div><div></div></div>	24	25	0
MALCOLM KENYATTA	2	1.61%	<div><div></div></div>	1	1	0
JOHN FETTERMAN	69	55.65%	<div><div></div></div>	45	24	0
Write-In Totals	1	0.81%	<div><div></div></div>	1	0	0
Total Votes Cast	124	100.00%	<div><div></div></div>	73	51	0
Overvotes	0			0	0	0
Undervotes	1			0	1	0

DEM GOVERNOR

Vote For 1

	TOTAL	VOTE %		ELECTIO N DAY	MAIL VOTE	PROVISI ONAL
JOSH SHAPIRO	116	99.15%	<div><div></div></div>	69	47	0
Write-In Totals	1	0.85%	<div><div></div></div>	1	0	0
Total Votes Cast	117	100.00%	<div><div></div></div>	70	47	0
Overvotes	0			0	0	0
Undervotes	8			3	5	0

DEM LIEUTENANT GOVERNOR

Vote For 1

	TOTAL	VOTE %		ELECTIO N DAY	MAIL VOTE	PROVISI ONAL
AUSTIN DAVIS	86	75.44%	<div><div></div></div>	47	39	0
RAY SOSA	12	10.53%	<div><div></div></div>	6	6	0
BRIAN SIMS	14	12.28%	<div><div></div></div>	10	4	0
Write-In Totals	2	1.75%	<div><div></div></div>	2	0	0
Total Votes Cast	114	100.00%	<div><div></div></div>	65	49	0
Overvotes	0			0	0	0
Undervotes	11			8	3	0

New Castle 2-3

DEM REPRESENTATIVE IN CONGRESS 16TH DISTRICT

Vote For 1

	TOTAL	VOTE %		ELECTIO N DAY	MAIL VOTE	PROVISI ONAL
DAN PASTORE	11	9.24%	<div></div>	7	4	0
RICK TELESZ	108	90.76%	<div></div>	61	47	0
Write-In Totals	0	0.00%	<div></div>	0	0	0
Total Votes Cast	119	100.00%	<div></div>	68	51	0
Overvotes	0			0	0	0
Undervotes	6			5	1	0

DEM SENATOR IN THE GENERAL ASSEMBLY 50TH DISTRICT

Vote For 1

	TOTAL	VOTE %		ELECTIO N DAY	MAIL VOTE	PROVISI ONAL
RIANNA CZECH	95	96.94%	<div></div>	58	37	0
Write-In Totals	3	3.06%	<div></div>	1	2	0
Total Votes Cast	98	100.00%	<div></div>	59	39	0
Overvotes	0			0	0	0
Undervotes	27			14	13	0

DEM REPRESENTATIVE IN THE GENERAL ASSEMBLY 9TH DISTRICT

Vote For 1

	TOTAL	VOTE %		ELECTIO N DAY	MAIL VOTE	PROVISI ONAL
CHRIS SAINATO	113	99.12%	<div></div>	66	47	0
Write-In Totals	1	0.88%	<div></div>	1	0	0
Total Votes Cast	114	100.00%	<div></div>	67	47	0
Overvotes	0			0	0	0
Undervotes	11			6	5	0

DEM MEMBER OF DEMOCRATIC STATE COMMITTEE

Vote For 2

	TOTAL	VOTE %		ELECTIO N DAY	MAIL VOTE	PROVISI ONAL
MIRA LOU THOMPSON	103	97.17%	<div></div>	60	43	0
Write-In Totals	3	2.83%	<div></div>	2	1	0
Total Votes Cast	106	100.00%	<div></div>	62	44	0
Overvotes	0			0	0	0
Undervotes	144			84	60	0

DEM MEMBER OF DEMOCRATIC COUNTY COMMITTEE - MALE New Castle 2-3

Vote For 1

	TOTAL	VOTE %		ELECTIO N DAY	MAIL VOTE	PROVISI ONAL
Write-In Totals	15	100.00%	<div></div>	6	9	0
Total Votes Cast	15	100.00%	<div></div>	6	9	0
Overvotes	0			0	0	0
Undervotes	110			67	43	0

New Castle 2-3

DEM MEMBER OF DEMOCRATIC COUNTY COMMITTEE - FEMALE New Castle 2-3

Vote For 1

	TOTAL	VOTE %		ELECTIO N DAY	MAIL VOTE	PROVISI ONAL
Write-In Totals	12	100.00%	<div><div></div></div>	6	6	0
Total Votes Cast	12	100.00%	<div><div></div></div>	6	6	0
Overvotes	0			0	0	0
Undervotes	113			67	46	0

REP UNITED STATES SENATOR

Vote For 1

	TOTAL	VOTE %		ELECTIO N DAY	MAIL VOTE	PROVISI ONAL
KATHY BARNETTE	23	20.18%	<div><div></div></div>	22	1	0
MEHMET OZ	36	31.58%	<div><div></div></div>	32	4	0
GEORGE BOCHETTO	0	0.00%	<div><div></div></div>	0	0	0
JEFF BARTOS	6	5.26%	<div><div></div></div>	6	0	0
DAVE MCCORMICK	33	28.95%	<div><div></div></div>	30	3	0
SEAN GALE	3	2.63%	<div><div></div></div>	1	2	0
CARLA SANDS	11	9.65%	<div><div></div></div>	9	2	0
Write-In Totals	2	1.75%	<div><div></div></div>	1	1	0
Total Votes Cast	114	100.00%	<div><div></div></div>	101	13	0
Overvotes	0			0	0	0
Undervotes	5			4	1	0

REP GOVERNOR

Vote For 1

	TOTAL	VOTE %		ELECTIO N DAY	MAIL VOTE	PROVISI ONAL
LOU BARLETTA	20	17.54%	<div><div></div></div>	18	2	0
DOUGLAS V MASTRIANO	49	42.98%	<div><div></div></div>	48	1	0
NCHE ZAMA	2	1.75%	<div><div></div></div>	2	0	0
DAVE WHITE	6	5.26%	<div><div></div></div>	5	1	0
MELISSA HART	20	17.54%	<div><div></div></div>	15	5	0
BILL MCSWAIN	13	11.40%	<div><div></div></div>	11	2	0
CHARLIE GEROW	0	0.00%	<div><div></div></div>	0	0	0
JOE GALE	1	0.88%	<div><div></div></div>	1	0	0
JAKE CORMAN	2	1.75%	<div><div></div></div>	1	1	0
Write-In Totals	1	0.88%	<div><div></div></div>	0	1	0
Total Votes Cast	114	100.00%	<div><div></div></div>	101	13	0
Overvotes	0			0	0	0
Undervotes	5			4	1	0

New Castle 2-3

REP LIEUTENANT GOVERNOR

Vote For 1

	TOTAL	VOTE %		ELECTIO N DAY	MAIL VOTE	PROVISI ONAL
CLARICE SCHILLINGER	0	0.00%	<div></div>	0	0	0
JAMES EARL JONES	3	2.59%	<div></div>	3	0	0
RICK SACCONI	15	12.93%	<div></div>	14	1	0
JOHN BROWN	1	0.86%	<div></div>	1	0	0
CHRIS FRYE	68	58.62%	<div></div>	62	6	0
JEFF COLEMAN	2	1.72%	<div></div>	1	1	0
RUSS DIAMOND	1	0.86%	<div></div>	1	0	0
CARRIE LEWIS DELROSSO	18	15.52%	<div></div>	16	2	0
TEDDY DANIELS	7	6.03%	<div></div>	4	3	0
Write-In Totals	1	0.86%	<div></div>	0	1	0
Total Votes Cast	116	100.00%	<div></div>	102	14	0
Overvotes	0			0	0	0
Undervotes	3			3	0	0

REP REPRESENTATIVE IN CONGRESS 16TH DISTRICT

Vote For 1

	TOTAL	VOTE %		ELECTIO N DAY	MAIL VOTE	PROVISI ONAL
MIKE KELLY	103	98.10%	<div></div>	94	9	0
Write-In Totals	2	1.90%	<div></div>	1	1	0
Total Votes Cast	105	100.00%	<div></div>	95	10	0
Overvotes	0			0	0	0
Undervotes	14			10	4	0

REP SENATOR IN THE GENERAL ASSEMBLY 50TH DISTRICT

Vote For 1

	TOTAL	VOTE %		ELECTIO N DAY	MAIL VOTE	PROVISI ONAL
MICHELE BROOKS	98	100.00%	<div></div>	87	11	0
Write-In Totals	0	0.00%	<div></div>	0	0	0
Total Votes Cast	98	100.00%	<div></div>	87	11	0
Overvotes	0			0	0	0
Undervotes	21			18	3	0

REP REPRESENTATIVE IN THE GENERAL ASSEMBLY 9TH DISTRICT

Vote For 1

	TOTAL	VOTE %		ELECTIO N DAY	MAIL VOTE	PROVISI ONAL
DARRYL AUDIA	28	24.35%	<div></div>	25	3	0
NICK KERIN	42	36.52%	<div></div>	36	6	0
MARLA GALLO BROWN	43	37.39%	<div></div>	40	3	0
Write-In Totals	2	1.74%	<div></div>	1	1	0
Total Votes Cast	115	100.00%	<div></div>	102	13	0
Overvotes	1			1	0	0
Undervotes	3			2	1	0

New Castle 2-3

REP MEMBER OF REPUBLICAN STATE COMMITTEE

Vote For 2

	TOTAL	VOTE %		ELECTIO N DAY	MAIL VOTE	PROVISI ONAL
SHERRY J PATTON	33	18.64%	<div><div></div></div>	30	3	0
JEANIE STEELE	56	31.64%	<div><div></div></div>	49	7	0
DALE TURNER	85	48.02%	<div><div></div></div>	73	12	0
Write-In Totals	3	1.69%	<div><div></div></div>	1	2	0
Total Votes Cast	177	100.00%	<div><div></div></div>	153	24	0
Overvotes	0			0	0	0
Undervotes	61			57	4	0

New Castle 2-4

Statistics

	TOTAL	ELECTIO N DAY	MAIL VOTE	PROVISI ONAL
Registered Voters - Total	775			
Registered Voters - DEMOCRATIC	391			
Registered Voters - REPUBLICAN	284			
Registered Voters - NONPARTISAN	100			
Ballots Cast - Total	235	169	66	0
Ballots Cast - DEMOCRATIC	119	70	49	0
Ballots Cast - REPUBLICAN	116	99	17	0
Ballots Cast - NONPARTISAN	0	0	0	0
Ballots Cast - Blank	0	0	0	0
Voter Turnout - Total	30.32%			
Voter Turnout - DEMOCRATIC	30.43%			
Voter Turnout - REPUBLICAN	40.85%			
Voter Turnout - NONPARTISAN	0.00%			

DEM UNITED STATES SENATOR

Vote For 1

	TOTAL	VOTE %		ELECTIO N DAY	MAIL VOTE	PROVISI ONAL
ALEX KHALIL	2	1.72%	<div><div></div></div>	1	1	0
CONOR LAMB	29	25.00%	<div><div></div></div>	19	10	0
MALCOLM KENYATTA	2	1.72%	<div><div></div></div>	1	1	0
JOHN FETTERMAN	82	70.69%	<div><div></div></div>	45	37	0
Write-In Totals	1	0.86%	<div><div></div></div>	1	0	0
Total Votes Cast	116	100.00%	<div><div></div></div>	67	49	0
Overvotes	1			1	0	0
Undervotes	2			2	0	0

DEM GOVERNOR

Vote For 1

	TOTAL	VOTE %		ELECTIO N DAY	MAIL VOTE	PROVISI ONAL
JOSH SHAPIRO	113	99.12%	<div><div></div></div>	64	49	0
Write-In Totals	1	0.88%	<div><div></div></div>	1	0	0
Total Votes Cast	114	100.00%	<div><div></div></div>	65	49	0
Overvotes	0			0	0	0
Undervotes	5			5	0	0

DEM LIEUTENANT GOVERNOR

Vote For 1

	TOTAL	VOTE %		ELECTIO N DAY	MAIL VOTE	PROVISI ONAL
AUSTIN DAVIS	80	75.47%	<div><div></div></div>	44	36	0
RAY SOSA	13	12.26%	<div><div></div></div>	10	3	0
BRIAN SIMS	10	9.43%	<div><div></div></div>	6	4	0
Write-In Totals	3	2.83%	<div><div></div></div>	2	1	0
Total Votes Cast	106	100.00%	<div><div></div></div>	62	44	0
Overvotes	0			0	0	0
Undervotes	13			8	5	0

New Castle 2-4

DEM REPRESENTATIVE IN CONGRESS 16TH DISTRICT

Vote For 1

	TOTAL	VOTE %		ELECTIO N DAY	MAIL VOTE	PROVISI ONAL
DAN PASTORE	21	19.09%	<div><div></div></div>	17	4	0
RICK TELESZ	87	79.09%	<div><div></div></div>	45	42	0
Write-In Totals	2	1.82%	<div><div></div></div>	2	0	0
Total Votes Cast	110	100.00%	<div><div></div></div>	64	46	0
Overvotes	0			0	0	0
Undervotes	9			6	3	0

DEM SENATOR IN THE GENERAL ASSEMBLY 50TH DISTRICT

Vote For 1

	TOTAL	VOTE %		ELECTIO N DAY	MAIL VOTE	PROVISI ONAL
RIANNA CZECH	91	98.91%	<div><div></div></div>	50	41	0
Write-In Totals	1	1.09%	<div><div></div></div>	1	0	0
Total Votes Cast	92	100.00%	<div><div></div></div>	51	41	0
Overvotes	0			0	0	0
Undervotes	27			19	8	0

DEM REPRESENTATIVE IN THE GENERAL ASSEMBLY 9TH DISTRICT

Vote For 1

	TOTAL	VOTE %		ELECTIO N DAY	MAIL VOTE	PROVISI ONAL
CHRIS SAINATO	112	99.12%	<div><div></div></div>	67	45	0
Write-In Totals	1	0.88%	<div><div></div></div>	1	0	0
Total Votes Cast	113	100.00%	<div><div></div></div>	68	45	0
Overvotes	0			0	0	0
Undervotes	6			2	4	0

DEM MEMBER OF DEMOCRATIC STATE COMMITTEE

Vote For 2

	TOTAL	VOTE %		ELECTIO N DAY	MAIL VOTE	PROVISI ONAL
MIRA LOU THOMPSON	99	97.06%	<div><div></div></div>	56	43	0
Write-In Totals	3	2.94%	<div><div></div></div>	2	1	0
Total Votes Cast	102	100.00%	<div><div></div></div>	58	44	0
Overvotes	0			0	0	0
Undervotes	136			82	54	0

DEM MEMBER OF DEMOCRATIC COUNTY COMMITTEE - MALE New Castle 2-4

Vote For 1

	TOTAL	VOTE %		ELECTIO N DAY	MAIL VOTE	PROVISI ONAL
Write-In Totals	5	100.00%	<div><div></div></div>	5	0	0
Total Votes Cast	5	100.00%	<div><div></div></div>	5	0	0
Overvotes	0			0	0	0
Undervotes	114			65	49	0

New Castle 2-4

DEM MEMBER OF DEMOCRATIC COUNTY COMMITTEE - FEMALE New Castle 2-4

Vote For 1

	TOTAL	VOTE %	ELECTIO N DAY	MAIL VOTE	PROVISI ONAL
Write-In Totals	6	100.00%	4	2	0
Total Votes Cast	6	100.00%	4	2	0
Overvotes	0		0	0	0
Undervotes	113		66	47	0

REP UNITED STATES SENATOR

Vote For 1

	TOTAL	VOTE %	ELECTIO N DAY	MAIL VOTE	PROVISI ONAL
KATHY BARNETTE	23	20.54%	22	1	0
MEHMET OZ	42	37.50%	38	4	0
GEORGE BOCHETTO	0	0.00%	0	0	0
JEFF BARTOS	4	3.57%	3	1	0
DAVE MCCORMICK	34	30.36%	29	5	0
SEAN GALE	0	0.00%	0	0	0
CARLA SANDS	8	7.14%	6	2	0
Write-In Totals	1	0.89%	0	1	0
Total Votes Cast	112	100.00%	98	14	0
Overvotes	0		0	0	0
Undervotes	4		1	3	0

REP GOVERNOR

Vote For 1

	TOTAL	VOTE %	ELECTIO N DAY	MAIL VOTE	PROVISI ONAL
LOU BARLETTA	10	9.01%	8	2	0
DOUGLAS V MASTRIANO	48	43.24%	46	2	0
NCHE ZAMA	1	0.90%	1	0	0
DAVE WHITE	14	12.61%	7	7	0
MELISSA HART	8	7.21%	6	2	0
BILL MCSWAIN	28	25.23%	27	1	0
CHARLIE GEROW	0	0.00%	0	0	0
JOE GALE	0	0.00%	0	0	0
JAKE CORMAN	1	0.90%	1	0	0
Write-In Totals	1	0.90%	0	1	0
Total Votes Cast	111	100.00%	96	15	0
Overvotes	1		1	0	0
Undervotes	4		2	2	0

New Castle 2-4

REP LIEUTENANT GOVERNOR

Vote For 1

	TOTAL	VOTE %		ELECTIO N DAY	MAIL VOTE	PROVISI ONAL
CLARICE SCHILLINGER	1	0.93%	<div><div></div></div>	1	0	0
JAMES EARL JONES	5	4.67%	<div><div></div></div>	5	0	0
RICK SACCONI	9	8.41%	<div><div></div></div>	7	2	0
JOHN BROWN	0	0.00%	<div><div></div></div>	0	0	0
CHRIS FRYE	62	57.94%	<div><div></div></div>	52	10	0
JEFF COLEMAN	2	1.87%	<div><div></div></div>	2	0	0
RUSS DIAMOND	4	3.74%	<div><div></div></div>	3	1	0
CARRIE LEWIS DELROSSO	17	15.89%	<div><div></div></div>	17	0	0
TEDDY DANIELS	7	6.54%	<div><div></div></div>	7	0	0
Write-In Totals	0	0.00%	<div><div></div></div>	0	0	0
Total Votes Cast	107	100.00%	<div><div></div></div>	94	13	0
Overvotes	1			0	1	0
Undervotes	8			5	3	0

REP REPRESENTATIVE IN CONGRESS 16TH DISTRICT

Vote For 1

	TOTAL	VOTE %		ELECTIO N DAY	MAIL VOTE	PROVISI ONAL
MIKE KELLY	102	99.03%	<div><div></div></div>	90	12	0
Write-In Totals	1	0.97%	<div><div></div></div>	1	0	0
Total Votes Cast	103	100.00%	<div><div></div></div>	91	12	0
Overvotes	0			0	0	0
Undervotes	13			8	5	0

REP SENATOR IN THE GENERAL ASSEMBLY 50TH DISTRICT

Vote For 1

	TOTAL	VOTE %		ELECTIO N DAY	MAIL VOTE	PROVISI ONAL
MICHELE BROOKS	102	98.08%	<div><div></div></div>	89	13	0
Write-In Totals	2	1.92%	<div><div></div></div>	2	0	0
Total Votes Cast	104	100.00%	<div><div></div></div>	91	13	0
Overvotes	0			0	0	0
Undervotes	12			8	4	0

REP REPRESENTATIVE IN THE GENERAL ASSEMBLY 9TH DISTRICT

Vote For 1

	TOTAL	VOTE %		ELECTIO N DAY	MAIL VOTE	PROVISI ONAL
DARRYL AUDIA	18	15.65%	<div><div></div></div>	15	3	0
NICK KERIN	45	39.13%	<div><div></div></div>	38	7	0
MARLA GALLO BROWN	50	43.48%	<div><div></div></div>	43	7	0
Write-In Totals	2	1.74%	<div><div></div></div>	2	0	0
Total Votes Cast	115	100.00%	<div><div></div></div>	98	17	0
Overvotes	0			0	0	0
Undervotes	1			1	0	0

New Castle 2-4

REP MEMBER OF REPUBLICAN STATE COMMITTEE

Vote For 2

	TOTAL	VOTE %		ELECTIO N DAY	MAIL VOTE	PROVISI ONAL
SHERRY J PATTON	47	25.41%	<div><div></div></div>	38	9	0
JEANIE STEELE	39	21.08%	<div><div></div></div>	36	3	0
DALE TURNER	96	51.89%	<div><div></div></div>	83	13	0
Write-In Totals	3	1.62%	<div><div></div></div>	2	1	0
Total Votes Cast	185	100.00%	<div><div></div></div>	159	26	0
Overvotes	0			0	0	0
Undervotes	47			39	8	0

New Castle 2-5

Statistics

	TOTAL	ELECTIO N DAY	MAIL VOTE	PROVISI ONAL
Registered Voters - Total	1,046			
Registered Voters - DEMOCRATIC	491			
Registered Voters - REPUBLICAN	418			
Registered Voters - NONPARTISAN	137			
Ballots Cast - Total	361	267	94	0
Ballots Cast - DEMOCRATIC	205	129	76	0
Ballots Cast - REPUBLICAN	156	138	18	0
Ballots Cast - NONPARTISAN	0	0	0	0
Ballots Cast - Blank	0	0	0	0
Voter Turnout - Total	34.51%			
Voter Turnout - DEMOCRATIC	41.75%			
Voter Turnout - REPUBLICAN	37.32%			
Voter Turnout - NONPARTISAN	0.00%			

DEM UNITED STATES SENATOR

Vote For 1

	TOTAL	VOTE %		ELECTIO N DAY	MAIL VOTE	PROVISI ONAL
ALEX KHALIL	7	3.45%	<div><div></div></div>	5	2	0
CONOR LAMB	75	36.95%	<div><div></div></div>	50	25	0
MALCOLM KENYATTA	11	5.42%	<div><div></div></div>	9	2	0
JOHN FETTERMAN	107	52.71%	<div><div></div></div>	61	46	0
Write-In Totals	3	1.48%	<div><div></div></div>	3	0	0
Total Votes Cast	203	100.00%	<div><div></div></div>	128	75	0
Overvotes	0			0	0	0
Undervotes	2			1	1	0

DEM GOVERNOR

Vote For 1

	TOTAL	VOTE %		ELECTIO N DAY	MAIL VOTE	PROVISI ONAL
JOSH SHAPIRO	192	98.97%	<div><div></div></div>	118	74	0
Write-In Totals	2	1.03%	<div><div></div></div>	2	0	0
Total Votes Cast	194	100.00%	<div><div></div></div>	120	74	0
Overvotes	0			0	0	0
Undervotes	11			9	2	0

DEM LIEUTENANT GOVERNOR

Vote For 1

	TOTAL	VOTE %		ELECTIO N DAY	MAIL VOTE	PROVISI ONAL
AUSTIN DAVIS	157	79.29%	<div><div></div></div>	91	66	0
RAY SOSA	14	7.07%	<div><div></div></div>	11	3	0
BRIAN SIMS	23	11.62%	<div><div></div></div>	17	6	0
Write-In Totals	4	2.02%	<div><div></div></div>	4	0	0
Total Votes Cast	198	100.00%	<div><div></div></div>	123	75	0
Overvotes	0			0	0	0
Undervotes	7			6	1	0

New Castle 2-5

DEM REPRESENTATIVE IN CONGRESS 16TH DISTRICT

Vote For 1

	TOTAL	VOTE %		ELECTIO N DAY	MAIL VOTE	PROVISI ONAL
DAN PASTORE	33	16.42%	<div><div></div></div>	21	12	0
RICK TELESZ	167	83.08%	<div><div></div></div>	104	63	0
Write-In Totals	1	0.50%	<div><div></div></div>	1	0	0
Total Votes Cast	201	100.00%	<div><div></div></div>	126	75	0
Overvotes	1			1	0	0
Undervotes	3			2	1	0

DEM SENATOR IN THE GENERAL ASSEMBLY 50TH DISTRICT

Vote For 1

	TOTAL	VOTE %		ELECTIO N DAY	MAIL VOTE	PROVISI ONAL
RIANNA CZECH	172	99.42%	<div><div></div></div>	106	66	0
Write-In Totals	1	0.58%	<div><div></div></div>	1	0	0
Total Votes Cast	173	100.00%	<div><div></div></div>	107	66	0
Overvotes	0			0	0	0
Undervotes	32			22	10	0

DEM REPRESENTATIVE IN THE GENERAL ASSEMBLY 9TH DISTRICT

Vote For 1

	TOTAL	VOTE %		ELECTIO N DAY	MAIL VOTE	PROVISI ONAL
CHRIS SAINATO	183	96.32%	<div><div></div></div>	113	70	0
Write-In Totals	7	3.68%	<div><div></div></div>	5	2	0
Total Votes Cast	190	100.00%	<div><div></div></div>	118	72	0
Overvotes	0			0	0	0
Undervotes	15			11	4	0

DEM MEMBER OF DEMOCRATIC STATE COMMITTEE

Vote For 2

	TOTAL	VOTE %		ELECTIO N DAY	MAIL VOTE	PROVISI ONAL
MIRA LOU THOMPSON	183	95.31%	<div><div></div></div>	115	68	0
Write-In Totals	9	4.69%	<div><div></div></div>	8	1	0
Total Votes Cast	192	100.00%	<div><div></div></div>	123	69	0
Overvotes	0			0	0	0
Undervotes	218			135	83	0

DEM MEMBER OF DEMOCRATIC COUNTY COMMITTEE - MALE New Castle 2-5

Vote For 1

	TOTAL	VOTE %		ELECTIO N DAY	MAIL VOTE	PROVISI ONAL
TOM SMITH	184	97.35%	<div><div></div></div>	116	68	0
Write-In Totals	5	2.65%	<div><div></div></div>	3	2	0
Total Votes Cast	189	100.00%	<div><div></div></div>	119	70	0
Overvotes	0			0	0	0
Undervotes	16			10	6	0

New Castle 2-5

DEM MEMBER OF DEMOCRATIC COUNTY COMMITTEE - FEMALE New Castle 2-5

Vote For 1

	TOTAL	VOTE %		ELECTIO N DAY	MAIL VOTE	PROVISI ONAL
Write-In Totals	20	100.00%	<div><div></div></div>	14	6	0
Total Votes Cast	20	100.00%	<div><div></div></div>	14	6	0
Overvotes	0			0	0	0
Undervotes	185			115	70	0

REP UNITED STATES SENATOR

Vote For 1

	TOTAL	VOTE %		ELECTIO N DAY	MAIL VOTE	PROVISI ONAL
KATHY BARNETTE	35	23.03%	<div><div></div></div>	32	3	0
MEHMET OZ	44	28.95%	<div><div></div></div>	38	6	0
GEORGE BOCHETTO	1	0.66%	<div><div></div></div>	1	0	0
JEFF BARTOS	6	3.95%	<div><div></div></div>	6	0	0
DAVE MCCORMICK	51	33.55%	<div><div></div></div>	44	7	0
SEAN GALE	2	1.32%	<div><div></div></div>	2	0	0
CARLA SANDS	11	7.24%	<div><div></div></div>	11	0	0
Write-In Totals	2	1.32%	<div><div></div></div>	2	0	0
Total Votes Cast	152	100.00%	<div><div></div></div>	136	16	0
Overvotes	0			0	0	0
Undervotes	4			2	2	0

REP GOVERNOR

Vote For 1

	TOTAL	VOTE %		ELECTIO N DAY	MAIL VOTE	PROVISI ONAL
LOU BARLETTA	15	9.68%	<div><div></div></div>	15	0	0
DOUGLAS V MASTRIANO	64	41.29%	<div><div></div></div>	64	0	0
NCHE ZAMA	2	1.29%	<div><div></div></div>	2	0	0
DAVE WHITE	8	5.16%	<div><div></div></div>	5	3	0
MELISSA HART	28	18.06%	<div><div></div></div>	24	4	0
BILL MCSWAIN	33	21.29%	<div><div></div></div>	22	11	0
CHARLIE GEROW	0	0.00%	<div><div></div></div>	0	0	0
JOE GALE	0	0.00%	<div><div></div></div>	0	0	0
JAKE CORMAN	2	1.29%	<div><div></div></div>	2	0	0
Write-In Totals	3	1.94%	<div><div></div></div>	3	0	0
Total Votes Cast	155	100.00%	<div><div></div></div>	137	18	0
Overvotes	0			0	0	0
Undervotes	1			1	0	0

New Castle 2-5

REP LIEUTENANT GOVERNOR

Vote For 1

	TOTAL	VOTE %		ELECTIO N DAY	MAIL VOTE	PROVISI ONAL
CLARICE SCHILLINGER	0	0.00%	<div></div>	0	0	0
JAMES EARL JONES	4	2.65%	<div></div>	3	1	0
RICK SACCONI	14	9.27%	<div></div>	12	2	0
JOHN BROWN	2	1.32%	<div></div>	2	0	0
CHRIS FRYE	76	50.33%	<div></div>	69	7	0
JEFF COLEMAN	3	1.99%	<div></div>	3	0	0
RUSS DIAMOND	5	3.31%	<div></div>	3	2	0
CARRIE LEWIS DELROSSO	38	25.17%	<div></div>	34	4	0
TEDDY DANIELS	9	5.96%	<div></div>	9	0	0
Write-In Totals	0	0.00%	<div></div>	0	0	0
Total Votes Cast	151	100.00%	<div></div>	135	16	0
Overvotes	0			0	0	0
Undervotes	5			3	2	0

REP REPRESENTATIVE IN CONGRESS 16TH DISTRICT

Vote For 1

	TOTAL	VOTE %		ELECTIO N DAY	MAIL VOTE	PROVISI ONAL
MIKE KELLY	140	99.29%	<div></div>	123	17	0
Write-In Totals	1	0.71%	<div></div>	1	0	0
Total Votes Cast	141	100.00%	<div></div>	124	17	0
Overvotes	0			0	0	0
Undervotes	15			14	1	0

REP SENATOR IN THE GENERAL ASSEMBLY 50TH DISTRICT

Vote For 1

	TOTAL	VOTE %		ELECTIO N DAY	MAIL VOTE	PROVISI ONAL
MICHELE BROOKS	140	99.29%	<div></div>	123	17	0
Write-In Totals	1	0.71%	<div></div>	1	0	0
Total Votes Cast	141	100.00%	<div></div>	124	17	0
Overvotes	0			0	0	0
Undervotes	15			14	1	0

REP REPRESENTATIVE IN THE GENERAL ASSEMBLY 9TH DISTRICT

Vote For 1

	TOTAL	VOTE %		ELECTIO N DAY	MAIL VOTE	PROVISI ONAL
DARRYL AUDIA	24	15.48%	<div></div>	21	3	0
NICK KERIN	73	47.10%	<div></div>	65	8	0
MARLA GALLO BROWN	58	37.42%	<div></div>	51	7	0
Write-In Totals	0	0.00%	<div></div>	0	0	0
Total Votes Cast	155	100.00%	<div></div>	137	18	0
Overvotes	0			0	0	0
Undervotes	1			1	0	0

New Castle 2-5

REP MEMBER OF REPUBLICAN STATE COMMITTEE

Vote For 2

	TOTAL	VOTE %		ELECTIO N DAY	MAIL VOTE	PROVISI ONAL
SHERRY J PATTON	58	23.20%	<div><div></div></div>	49	9	0
JEANIE STEELE	63	25.20%	<div><div></div></div>	56	7	0
DALE TURNER	128	51.20%	<div><div></div></div>	110	18	0
Write-In Totals	1	0.40%	<div><div></div></div>	1	0	0
Total Votes Cast	250	100.00%	<div><div></div></div>	216	34	0
Overvotes	0			0	0	0
Undervotes	62			60	2	0

New Castle 3-1

Statistics

	TOTAL	ELECTIO N DAY	MAIL VOTE	PROVISI ONAL
Registered Voters - Total	636			
Registered Voters - DEMOCRATIC	340			
Registered Voters - REPUBLICAN	205			
Registered Voters - NONPARTISAN	91			
Ballots Cast - Total	127	104	23	0
Ballots Cast - DEMOCRATIC	73	53	20	0
Ballots Cast - REPUBLICAN	54	51	3	0
Ballots Cast - NONPARTISAN	0	0	0	0
Ballots Cast - Blank	0	0	0	0
Voter Turnout - Total	19.97%			
Voter Turnout - DEMOCRATIC	21.47%			
Voter Turnout - REPUBLICAN	26.34%			
Voter Turnout - NONPARTISAN	0.00%			

DEM UNITED STATES SENATOR

Vote For 1

	TOTAL	VOTE %		ELECTIO N DAY	MAIL VOTE	PROVISI ONAL
ALEX KHALIL	1	1.41%	<div></div>	0	1	0
CONOR LAMB	39	54.93%	<div></div>	27	12	0
MALCOLM KENYATTA	3	4.23%	<div></div>	1	2	0
JOHN FETTERMAN	28	39.44%	<div></div>	23	5	0
Write-In Totals	0	0.00%	<div></div>	0	0	0
Total Votes Cast	71	100.00%	<div></div>	51	20	0
Overvotes	0			0	0	0
Undervotes	2			2	0	0

DEM GOVERNOR

Vote For 1

	TOTAL	VOTE %		ELECTIO N DAY	MAIL VOTE	PROVISI ONAL
JOSH SHAPIRO	67	98.53%	<div></div>	47	20	0
Write-In Totals	1	1.47%	<div></div>	1	0	0
Total Votes Cast	68	100.00%	<div></div>	48	20	0
Overvotes	0			0	0	0
Undervotes	5			5	0	0

DEM LIEUTENANT GOVERNOR

Vote For 1

	TOTAL	VOTE %		ELECTIO N DAY	MAIL VOTE	PROVISI ONAL
AUSTIN DAVIS	46	66.67%	<div></div>	32	14	0
RAY SOSA	3	4.35%	<div></div>	2	1	0
BRIAN SIMS	18	26.09%	<div></div>	13	5	0
Write-In Totals	2	2.90%	<div></div>	2	0	0
Total Votes Cast	69	100.00%	<div></div>	49	20	0
Overvotes	0			0	0	0
Undervotes	4			4	0	0

New Castle 3-1

DEM REPRESENTATIVE IN CONGRESS 16TH DISTRICT

Vote For 1

	TOTAL	VOTE %		ELECTIO N DAY	MAIL VOTE	PROVISI ONAL
DAN PASTORE	10	14.08%	<div><div></div></div>	7	3	0
RICK TELESZ	60	84.51%	<div><div></div></div>	44	16	0
Write-In Totals	1	1.41%	<div><div></div></div>	1	0	0
Total Votes Cast	71	100.00%	<div><div></div></div>	52	19	0
Overvotes	0			0	0	0
Undervotes	2			1	1	0

DEM SENATOR IN THE GENERAL ASSEMBLY 50TH DISTRICT

Vote For 1

	TOTAL	VOTE %		ELECTIO N DAY	MAIL VOTE	PROVISI ONAL
RIANNA CZECH	57	100.00%	<div><div></div></div>	38	19	0
Write-In Totals	0	0.00%	<div><div></div></div>	0	0	0
Total Votes Cast	57	100.00%	<div><div></div></div>	38	19	0
Overvotes	0			0	0	0
Undervotes	16			15	1	0

DEM REPRESENTATIVE IN THE GENERAL ASSEMBLY 9TH DISTRICT

Vote For 1

	TOTAL	VOTE %		ELECTIO N DAY	MAIL VOTE	PROVISI ONAL
CHRIS SAINATO	67	98.53%	<div><div></div></div>	48	19	0
Write-In Totals	1	1.47%	<div><div></div></div>	0	1	0
Total Votes Cast	68	100.00%	<div><div></div></div>	48	20	0
Overvotes	0			0	0	0
Undervotes	5			5	0	0

DEM MEMBER OF DEMOCRATIC STATE COMMITTEE

Vote For 2

	TOTAL	VOTE %		ELECTIO N DAY	MAIL VOTE	PROVISI ONAL
MIRA LOU THOMPSON	64	91.43%	<div><div></div></div>	45	19	0
Write-In Totals	6	8.57%	<div><div></div></div>	5	1	0
Total Votes Cast	70	100.00%	<div><div></div></div>	50	20	0
Overvotes	0			0	0	0
Undervotes	76			56	20	0

DEM MEMBER OF DEMOCRATIC COUNTY COMMITTEE - MALE New Castle 3-1

Vote For 1

	TOTAL	VOTE %		ELECTIO N DAY	MAIL VOTE	PROVISI ONAL
Write-In Totals	6	100.00%	<div><div></div></div>	5	1	0
Total Votes Cast	6	100.00%	<div><div></div></div>	5	1	0
Overvotes	0			0	0	0
Undervotes	67			48	19	0

New Castle 3-1

DEM MEMBER OF DEMOCRATIC COUNTY COMMITTEE - FEMALE New Castle 3-1

Vote For 1

	TOTAL	VOTE %	ELECTIO N DAY	MAIL VOTE	PROVISI ONAL
Write-In Totals	4	100.00% <div><div></div></div>	3	1	0
Total Votes Cast	4	100.00% <div><div></div></div>	3	1	0
Overvotes	0		0	0	0
Undervotes	69		50	19	0

REP UNITED STATES SENATOR

Vote For 1

	TOTAL	VOTE %	ELECTIO N DAY	MAIL VOTE	PROVISI ONAL
KATHY BARNETTE	11	20.37% <div><div></div></div>	10	1	0
MEHMET OZ	13	24.07% <div><div></div></div>	13	0	0
GEORGE BOCHETTO	0	0.00% <div><div></div></div>	0	0	0
JEFF BARTOS	3	5.56% <div><div></div></div>	1	2	0
DAVE MCCORMICK	23	42.59% <div><div></div></div>	23	0	0
SEAN GALE	1	1.85% <div><div></div></div>	1	0	0
CARLA SANDS	3	5.56% <div><div></div></div>	3	0	0
Write-In Totals	0	0.00% <div><div></div></div>	0	0	0
Total Votes Cast	54	100.00% <div><div></div></div>	51	3	0
Overvotes	0		0	0	0
Undervotes	0		0	0	0

REP GOVERNOR

Vote For 1

	TOTAL	VOTE %	ELECTIO N DAY	MAIL VOTE	PROVISI ONAL
LOU BARLETTA	5	9.26% <div><div></div></div>	3	2	0
DOUGLAS V MASTRIANO	21	38.89% <div><div></div></div>	21	0	0
NCHE ZAMA	0	0.00% <div><div></div></div>	0	0	0
DAVE WHITE	0	0.00% <div><div></div></div>	0	0	0
MELISSA HART	10	18.52% <div><div></div></div>	9	1	0
BILL MCSWAIN	17	31.48% <div><div></div></div>	17	0	0
CHARLIE GEROW	0	0.00% <div><div></div></div>	0	0	0
JOE GALE	0	0.00% <div><div></div></div>	0	0	0
JAKE CORMAN	1	1.85% <div><div></div></div>	1	0	0
Write-In Totals	0	0.00% <div><div></div></div>	0	0	0
Total Votes Cast	54	100.00% <div><div></div></div>	51	3	0
Overvotes	0		0	0	0
Undervotes	0		0	0	0

New Castle 3-1

REP LIEUTENANT GOVERNOR

Vote For 1

	TOTAL	VOTE %		ELECTIO N DAY	MAIL VOTE	PROVISI ONAL
CLARICE SCHILLINGER	2	3.85%	<div><div></div></div>	2	0	0
JAMES EARL JONES	1	1.92%	<div><div></div></div>	1	0	0
RICK SACCONI	7	13.46%	<div><div></div></div>	7	0	0
JOHN BROWN	1	1.92%	<div><div></div></div>	1	0	0
CHRIS FRYE	21	40.38%	<div><div></div></div>	21	0	0
JEFF COLEMAN	4	7.69%	<div><div></div></div>	2	2	0
RUSS DIAMOND	1	1.92%	<div><div></div></div>	1	0	0
CARRIE LEWIS DELROSSO	14	26.92%	<div><div></div></div>	14	0	0
TEDDY DANIELS	1	1.92%	<div><div></div></div>	1	0	0
Write-In Totals	0	0.00%	<div><div></div></div>	0	0	0
Total Votes Cast	52	100.00%	<div><div></div></div>	50	2	0
Overvotes	0			0	0	0
Undervotes	2			1	1	0

REP REPRESENTATIVE IN CONGRESS 16TH DISTRICT

Vote For 1

	TOTAL	VOTE %		ELECTIO N DAY	MAIL VOTE	PROVISI ONAL
MIKE KELLY	51	100.00%	<div><div></div></div>	49	2	0
Write-In Totals	0	0.00%	<div><div></div></div>	0	0	0
Total Votes Cast	51	100.00%	<div><div></div></div>	49	2	0
Overvotes	0			0	0	0
Undervotes	3			2	1	0

REP SENATOR IN THE GENERAL ASSEMBLY 50TH DISTRICT

Vote For 1

	TOTAL	VOTE %		ELECTIO N DAY	MAIL VOTE	PROVISI ONAL
MICHELE BROOKS	51	100.00%	<div><div></div></div>	49	2	0
Write-In Totals	0	0.00%	<div><div></div></div>	0	0	0
Total Votes Cast	51	100.00%	<div><div></div></div>	49	2	0
Overvotes	0			0	0	0
Undervotes	3			2	1	0

REP REPRESENTATIVE IN THE GENERAL ASSEMBLY 9TH DISTRICT

Vote For 1

	TOTAL	VOTE %		ELECTIO N DAY	MAIL VOTE	PROVISI ONAL
DARRYL AUDIA	13	24.53%	<div><div></div></div>	13	0	0
NICK KERIN	22	41.51%	<div><div></div></div>	19	3	0
MARLA GALLO BROWN	18	33.96%	<div><div></div></div>	18	0	0
Write-In Totals	0	0.00%	<div><div></div></div>	0	0	0
Total Votes Cast	53	100.00%	<div><div></div></div>	50	3	0
Overvotes	0			0	0	0
Undervotes	1			1	0	0

New Castle 3-1

REP MEMBER OF REPUBLICAN STATE COMMITTEE

Vote For 2

	TOTAL	VOTE %		ELECTIO N DAY	MAIL VOTE	PROVISI ONAL
SHERRY J PATTON	19	21.35%	<div><div></div></div>	19	0	0
JEANIE STEELE	25	28.09%	<div><div></div></div>	22	3	0
DALE TURNER	45	50.56%	<div><div></div></div>	42	3	0
Write-In Totals	0	0.00%	<div><div></div></div>	0	0	0
Total Votes Cast	89	100.00%	<div><div></div></div>	83	6	0
Overvotes	0			0	0	0
Undervotes	19			19	0	0

New Castle 3-2

Statistics

	TOTAL	ELECTIO N DAY	MAIL VOTE	PROVISI ONAL
Registered Voters - Total	713			
Registered Voters - DEMOCRATIC	397			
Registered Voters - REPUBLICAN	209			
Registered Voters - NONPARTISAN	107			
Ballots Cast - Total	181	125	56	0
Ballots Cast - DEMOCRATIC	120	73	47	0
Ballots Cast - REPUBLICAN	61	52	9	0
Ballots Cast - NONPARTISAN	0	0	0	0
Ballots Cast - Blank	0	0	0	0
Voter Turnout - Total	25.39%			
Voter Turnout - DEMOCRATIC	30.23%			
Voter Turnout - REPUBLICAN	29.19%			
Voter Turnout - NONPARTISAN	0.00%			

DEM UNITED STATES SENATOR

Vote For 1

	TOTAL	VOTE %	ELECTIO N DAY	MAIL VOTE	PROVISI ONAL
ALEX KHALIL	1	0.85% <div><div></div></div>	0	1	0
CONOR LAMB	51	43.59% <div><div></div></div>	30	21	0
MALCOLM KENYATTA	2	1.71% <div><div></div></div>	1	1	0
JOHN FETTERMAN	63	53.85% <div><div></div></div>	41	22	0
Write-In Totals	0	0.00% <div><div></div></div>	0	0	0
Total Votes Cast	117	100.00% <div><div></div></div>	72	45	0
Overvotes	0		0	0	0
Undervotes	3		1	2	0

DEM GOVERNOR

Vote For 1

	TOTAL	VOTE %	ELECTIO N DAY	MAIL VOTE	PROVISI ONAL
JOSH SHAPIRO	111	98.23% <div><div></div></div>	67	44	0
Write-In Totals	2	1.77% <div><div></div></div>	2	0	0
Total Votes Cast	113	100.00% <div><div></div></div>	69	44	0
Overvotes	0		0	0	0
Undervotes	7		4	3	0

DEM LIEUTENANT GOVERNOR

Vote For 1

	TOTAL	VOTE %	ELECTIO N DAY	MAIL VOTE	PROVISI ONAL
AUSTIN DAVIS	81	75.70% <div><div></div></div>	46	35	0
RAY SOSA	11	10.28% <div><div></div></div>	6	5	0
BRIAN SIMS	13	12.15% <div><div></div></div>	11	2	0
Write-In Totals	2	1.87% <div><div></div></div>	1	1	0
Total Votes Cast	107	100.00% <div><div></div></div>	64	43	0
Overvotes	0		0	0	0
Undervotes	13		9	4	0

New Castle 3-2

DEM REPRESENTATIVE IN CONGRESS 16TH DISTRICT

Vote For 1

	TOTAL	VOTE %		ELECTIO N DAY	MAIL VOTE	PROVISI ONAL
DAN PASTORE	13	12.04%	<div><div></div></div>	10	3	0
RICK TELESZ	95	87.96%	<div><div></div></div>	57	38	0
Write-In Totals	0	0.00%	<div><div></div></div>	0	0	0
Total Votes Cast	108	100.00%	<div><div></div></div>	67	41	0
Overvotes	0			0	0	0
Undervotes	12			6	6	0

DEM SENATOR IN THE GENERAL ASSEMBLY 50TH DISTRICT

Vote For 1

	TOTAL	VOTE %		ELECTIO N DAY	MAIL VOTE	PROVISI ONAL
RIANNA CZECH	92	100.00%	<div><div></div></div>	57	35	0
Write-In Totals	0	0.00%	<div><div></div></div>	0	0	0
Total Votes Cast	92	100.00%	<div><div></div></div>	57	35	0
Overvotes	0			0	0	0
Undervotes	28			16	12	0

DEM REPRESENTATIVE IN THE GENERAL ASSEMBLY 9TH DISTRICT

Vote For 1

	TOTAL	VOTE %		ELECTIO N DAY	MAIL VOTE	PROVISI ONAL
CHRIS SAINATO	114	96.61%	<div><div></div></div>	69	45	0
Write-In Totals	4	3.39%	<div><div></div></div>	2	2	0
Total Votes Cast	118	100.00%	<div><div></div></div>	71	47	0
Overvotes	0			0	0	0
Undervotes	2			2	0	0

DEM MEMBER OF DEMOCRATIC STATE COMMITTEE

Vote For 2

	TOTAL	VOTE %		ELECTIO N DAY	MAIL VOTE	PROVISI ONAL
MIRA LOU THOMPSON	102	96.23%	<div><div></div></div>	63	39	0
Write-In Totals	4	3.77%	<div><div></div></div>	3	1	0
Total Votes Cast	106	100.00%	<div><div></div></div>	66	40	0
Overvotes	0			0	0	0
Undervotes	134			80	54	0

DEM MEMBER OF DEMOCRATIC COUNTY COMMITTEE - MALE New Castle 3-2

Vote For 1

	TOTAL	VOTE %		ELECTIO N DAY	MAIL VOTE	PROVISI ONAL
Write-In Totals	11	100.00%	<div><div></div></div>	10	1	0
Total Votes Cast	11	100.00%	<div><div></div></div>	10	1	0
Overvotes	0			0	0	0
Undervotes	109			63	46	0

New Castle 3-2

DEM MEMBER OF DEMOCRATIC COUNTY COMMITTEE - FEMALE New Castle 3-2

Vote For 1

	TOTAL	VOTE %		ELECTIO N DAY	MAIL VOTE	PROVISI ONAL
PATRICIA A D'AMICO	102	99.03%	<div><div></div></div>	63	39	0
Write-In Totals	1	0.97%	<div><div></div></div>	0	1	0
Total Votes Cast	103	100.00%	<div><div></div></div>	63	40	0
Overvotes	0			0	0	0
Undervotes	17			10	7	0

REP UNITED STATES SENATOR

Vote For 1

	TOTAL	VOTE %		ELECTIO N DAY	MAIL VOTE	PROVISI ONAL
KATHY BARNETTE	7	11.48%	<div><div></div></div>	6	1	0
MEHMET OZ	25	40.98%	<div><div></div></div>	23	2	0
GEORGE BOCHETTO	1	1.64%	<div><div></div></div>	1	0	0
JEFF BARTOS	1	1.64%	<div><div></div></div>	1	0	0
DAVE MCCORMICK	22	36.07%	<div><div></div></div>	18	4	0
SEAN GALE	0	0.00%	<div><div></div></div>	0	0	0
CARLA SANDS	4	6.56%	<div><div></div></div>	3	1	0
Write-In Totals	1	1.64%	<div><div></div></div>	0	1	0
Total Votes Cast	61	100.00%	<div><div></div></div>	52	9	0
Overvotes	0			0	0	0
Undervotes	0			0	0	0

REP GOVERNOR

Vote For 1

	TOTAL	VOTE %		ELECTIO N DAY	MAIL VOTE	PROVISI ONAL
LOU BARLETTA	8	13.33%	<div><div></div></div>	6	2	0
DOUGLAS V MASTRIANO	32	53.33%	<div><div></div></div>	31	1	0
NCHE ZAMA	0	0.00%	<div><div></div></div>	0	0	0
DAVE WHITE	3	5.00%	<div><div></div></div>	3	0	0
MELISSA HART	3	5.00%	<div><div></div></div>	1	2	0
BILL MCSWAIN	8	13.33%	<div><div></div></div>	6	2	0
CHARLIE GEROW	1	1.67%	<div><div></div></div>	1	0	0
JOE GALE	0	0.00%	<div><div></div></div>	0	0	0
JAKE CORMAN	4	6.67%	<div><div></div></div>	3	1	0
Write-In Totals	1	1.67%	<div><div></div></div>	0	1	0
Total Votes Cast	60	100.00%	<div><div></div></div>	51	9	0
Overvotes	0			0	0	0
Undervotes	1			1	0	0

New Castle 3-2

REP LIEUTENANT GOVERNOR

Vote For 1

	TOTAL	VOTE %		ELECTIO N DAY	MAIL VOTE	PROVISI ONAL
CLARICE SCHILLINGER	0	0.00%	<div></div>	0	0	0
JAMES EARL JONES	3	5.17%	<div></div>	3	0	0
RICK SACCONI	5	8.62%	<div></div>	5	0	0
JOHN BROWN	0	0.00%	<div></div>	0	0	0
CHRIS FRYE	34	58.62%	<div></div>	28	6	0
JEFF COLEMAN	0	0.00%	<div></div>	0	0	0
RUSS DIAMOND	0	0.00%	<div></div>	0	0	0
CARRIE LEWIS DELROSSO	12	20.69%	<div></div>	10	2	0
TEDDY DANIELS	3	5.17%	<div></div>	3	0	0
Write-In Totals	1	1.72%	<div></div>	0	1	0
Total Votes Cast	58	100.00%	<div></div>	49	9	0
Overvotes	0			0	0	0
Undervotes	3			3	0	0

REP REPRESENTATIVE IN CONGRESS 16TH DISTRICT

Vote For 1

	TOTAL	VOTE %		ELECTIO N DAY	MAIL VOTE	PROVISI ONAL
MIKE KELLY	50	96.15%	<div></div>	44	6	0
Write-In Totals	2	3.85%	<div></div>	0	2	0
Total Votes Cast	52	100.00%	<div></div>	44	8	0
Overvotes	0			0	0	0
Undervotes	9			8	1	0

REP SENATOR IN THE GENERAL ASSEMBLY 50TH DISTRICT

Vote For 1

	TOTAL	VOTE %		ELECTIO N DAY	MAIL VOTE	PROVISI ONAL
MICHELE BROOKS	49	98.00%	<div></div>	43	6	0
Write-In Totals	1	2.00%	<div></div>	0	1	0
Total Votes Cast	50	100.00%	<div></div>	43	7	0
Overvotes	0			0	0	0
Undervotes	11			9	2	0

REP REPRESENTATIVE IN THE GENERAL ASSEMBLY 9TH DISTRICT

Vote For 1

	TOTAL	VOTE %		ELECTIO N DAY	MAIL VOTE	PROVISI ONAL
DARRYL AUDIA	24	42.11%	<div></div>	19	5	0
NICK KERIN	17	29.82%	<div></div>	17	0	0
MARLA GALLO BROWN	16	28.07%	<div></div>	12	4	0
Write-In Totals	0	0.00%	<div></div>	0	0	0
Total Votes Cast	57	100.00%	<div></div>	48	9	0
Overvotes	0			0	0	0
Undervotes	4			4	0	0

New Castle 3-2

REP MEMBER OF REPUBLICAN STATE COMMITTEE

Vote For 2

	TOTAL	VOTE %		ELECTIO N DAY	MAIL VOTE	PROVISI ONAL
SHERRY J PATTON	16	18.18%	<div><div></div></div>	15	1	0
JEANIE STEELE	26	29.55%	<div><div></div></div>	22	4	0
DALE TURNER	41	46.59%	<div><div></div></div>	33	8	0
Write-In Totals	5	5.68%	<div><div></div></div>	3	2	0
Total Votes Cast	88	100.00%	<div><div></div></div>	73	15	0
Overvotes	0			0	0	0
Undervotes	34			31	3	0

New Castle 4-1

Statistics

	TOTAL	ELECTIO N DAY	MAIL VOTE	PROVISI ONAL
Registered Voters - Total	737			
Registered Voters - DEMOCRATIC	432			
Registered Voters - REPUBLICAN	190			
Registered Voters - NONPARTISAN	115			
Ballots Cast - Total	154	95	59	0
Ballots Cast - DEMOCRATIC	105	51	54	0
Ballots Cast - REPUBLICAN	49	44	5	0
Ballots Cast - NONPARTISAN	0	0	0	0
Ballots Cast - Blank	0	0	0	0
Voter Turnout - Total	20.90%			
Voter Turnout - DEMOCRATIC	24.31%			
Voter Turnout - REPUBLICAN	25.79%			
Voter Turnout - NONPARTISAN	0.00%			

DEM UNITED STATES SENATOR

Vote For 1

	TOTAL	VOTE %		ELECTIO N DAY	MAIL VOTE	PROVISI ONAL
ALEX KHALIL	2	1.98%	<div><div></div></div>	1	1	0
CONOR LAMB	43	42.57%	<div><div></div></div>	14	29	0
MALCOLM KENYATTA	3	2.97%	<div><div></div></div>	3	0	0
JOHN FETTERMAN	53	52.48%	<div><div></div></div>	31	22	0
Write-In Totals	0	0.00%	<div><div></div></div>	0	0	0
Total Votes Cast	101	100.00%	<div><div></div></div>	49	52	0
Overvotes	0			0	0	0
Undervotes	4			2	2	0

DEM GOVERNOR

Vote For 1

	TOTAL	VOTE %		ELECTIO N DAY	MAIL VOTE	PROVISI ONAL
JOSH SHAPIRO	99	100.00%	<div><div></div></div>	49	50	0
Write-In Totals	0	0.00%	<div><div></div></div>	0	0	0
Total Votes Cast	99	100.00%	<div><div></div></div>	49	50	0
Overvotes	0			0	0	0
Undervotes	6			2	4	0

DEM LIEUTENANT GOVERNOR

Vote For 1

	TOTAL	VOTE %		ELECTIO N DAY	MAIL VOTE	PROVISI ONAL
AUSTIN DAVIS	72	70.59%	<div><div></div></div>	33	39	0
RAY SOSA	6	5.88%	<div><div></div></div>	4	2	0
BRIAN SIMS	22	21.57%	<div><div></div></div>	11	11	0
Write-In Totals	2	1.96%	<div><div></div></div>	1	1	0
Total Votes Cast	102	100.00%	<div><div></div></div>	49	53	0
Overvotes	0			0	0	0
Undervotes	3			2	1	0

New Castle 4-1

DEM REPRESENTATIVE IN CONGRESS 16TH DISTRICT

Vote For 1

	TOTAL	VOTE %		ELECTIO N DAY	MAIL VOTE	PROVISI ONAL
DAN PASTORE	19	18.45%	<div><div></div></div>	14	5	0
RICK TELESZ	84	81.55%	<div><div></div></div>	37	47	0
Write-In Totals	0	0.00%	<div><div></div></div>	0	0	0
Total Votes Cast	103	100.00%	<div><div></div></div>	51	52	0
Overvotes	0			0	0	0
Undervotes	2			0	2	0

DEM SENATOR IN THE GENERAL ASSEMBLY 50TH DISTRICT

Vote For 1

	TOTAL	VOTE %		ELECTIO N DAY	MAIL VOTE	PROVISI ONAL
RIANNA CZECH	82	100.00%	<div><div></div></div>	44	38	0
Write-In Totals	0	0.00%	<div><div></div></div>	0	0	0
Total Votes Cast	82	100.00%	<div><div></div></div>	44	38	0
Overvotes	0			0	0	0
Undervotes	23			7	16	0

DEM REPRESENTATIVE IN THE GENERAL ASSEMBLY 9TH DISTRICT

Vote For 1

	TOTAL	VOTE %		ELECTIO N DAY	MAIL VOTE	PROVISI ONAL
CHRIS SAINATO	98	100.00%	<div><div></div></div>	47	51	0
Write-In Totals	0	0.00%	<div><div></div></div>	0	0	0
Total Votes Cast	98	100.00%	<div><div></div></div>	47	51	0
Overvotes	0			0	0	0
Undervotes	7			4	3	0

DEM MEMBER OF DEMOCRATIC STATE COMMITTEE

Vote For 2

	TOTAL	VOTE %		ELECTIO N DAY	MAIL VOTE	PROVISI ONAL
MIRA LOU THOMPSON	97	100.00%	<div><div></div></div>	47	50	0
Write-In Totals	0	0.00%	<div><div></div></div>	0	0	0
Total Votes Cast	97	100.00%	<div><div></div></div>	47	50	0
Overvotes	0			0	0	0
Undervotes	113			55	58	0

DEM MEMBER OF DEMOCRATIC COUNTY COMMITTEE - MALE New Castle 4-1

Vote For 1

	TOTAL	VOTE %		ELECTIO N DAY	MAIL VOTE	PROVISI ONAL
Write-In Totals	5	100.00%	<div><div></div></div>	5	0	0
Total Votes Cast	5	100.00%	<div><div></div></div>	5	0	0
Overvotes	0			0	0	0
Undervotes	100			46	54	0

New Castle 4-1

DEM MEMBER OF DEMOCRATIC COUNTY COMMITTEE - FEMALE New Castle 4-1

Vote For 1

	TOTAL	VOTE %		ELECTIO N DAY	MAIL VOTE	PROVISI ONAL
Write-In Totals	4	100.00%	<div><div></div></div>	4	0	0
Total Votes Cast	4	100.00%	<div><div></div></div>	4	0	0
Overvotes	0			0	0	0
Undervotes	101			47	54	0

REP UNITED STATES SENATOR

Vote For 1

	TOTAL	VOTE %		ELECTIO N DAY	MAIL VOTE	PROVISI ONAL
KATHY BARNETTE	10	20.41%	<div><div></div></div>	9	1	0
MEHMET OZ	18	36.73%	<div><div></div></div>	17	1	0
GEORGE BOCHETTO	0	0.00%	<div><div></div></div>	0	0	0
JEFF BARTOS	1	2.04%	<div><div></div></div>	1	0	0
DAVE MCCORMICK	16	32.65%	<div><div></div></div>	14	2	0
SEAN GALE	0	0.00%	<div><div></div></div>	0	0	0
CARLA SANDS	4	8.16%	<div><div></div></div>	3	1	0
Write-In Totals	0	0.00%	<div><div></div></div>	0	0	0
Total Votes Cast	49	100.00%	<div><div></div></div>	44	5	0
Overvotes	0			0	0	0
Undervotes	0			0	0	0

REP GOVERNOR

Vote For 1

	TOTAL	VOTE %		ELECTIO N DAY	MAIL VOTE	PROVISI ONAL
LOU BARLETTA	1	2.04%	<div><div></div></div>	1	0	0
DOUGLAS V MASTRIANO	34	69.39%	<div><div></div></div>	34	0	0
NCHE ZAMA	0	0.00%	<div><div></div></div>	0	0	0
DAVE WHITE	2	4.08%	<div><div></div></div>	2	0	0
MELISSA HART	6	12.24%	<div><div></div></div>	4	2	0
BILL MCSWAIN	5	10.20%	<div><div></div></div>	2	3	0
CHARLIE GEROW	0	0.00%	<div><div></div></div>	0	0	0
JOE GALE	0	0.00%	<div><div></div></div>	0	0	0
JAKE CORMAN	1	2.04%	<div><div></div></div>	1	0	0
Write-In Totals	0	0.00%	<div><div></div></div>	0	0	0
Total Votes Cast	49	100.00%	<div><div></div></div>	44	5	0
Overvotes	0			0	0	0
Undervotes	0			0	0	0

New Castle 4-1

REP LIEUTENANT GOVERNOR

Vote For 1

	TOTAL	VOTE %	ELECTIO N DAY	MAIL VOTE	PROVISI ONAL
CLARICE SCHILLINGER	1	2.04% <div><div></div></div>	1	0	0
JAMES EARL JONES	2	4.08% <div><div></div></div>	2	0	0
RICK SACCONI	3	6.12% <div><div></div></div>	1	2	0
JOHN BROWN	0	0.00% <div><div></div></div>	0	0	0
CHRIS FRYE	23	46.94% <div><div></div></div>	20	3	0
JEFF COLEMAN	3	6.12% <div><div></div></div>	3	0	0
RUSS DIAMOND	1	2.04% <div><div></div></div>	1	0	0
CARRIE LEWIS DELROSSO	10	20.41% <div><div></div></div>	10	0	0
TEDDY DANIELS	5	10.20% <div><div></div></div>	5	0	0
Write-In Totals	1	2.04% <div><div></div></div>	1	0	0
Total Votes Cast	49	100.00% <div><div></div></div>	44	5	0
Overvotes	0		0	0	0
Undervotes	0		0	0	0

REP REPRESENTATIVE IN CONGRESS 16TH DISTRICT

Vote For 1

	TOTAL	VOTE %	ELECTIO N DAY	MAIL VOTE	PROVISI ONAL
MIKE KELLY	45	100.00% <div><div></div></div>	42	3	0
Write-In Totals	0	0.00% <div><div></div></div>	0	0	0
Total Votes Cast	45	100.00% <div><div></div></div>	42	3	0
Overvotes	0		0	0	0
Undervotes	4		2	2	0

REP SENATOR IN THE GENERAL ASSEMBLY 50TH DISTRICT

Vote For 1

	TOTAL	VOTE %	ELECTIO N DAY	MAIL VOTE	PROVISI ONAL
MICHELE BROOKS	45	100.00% <div><div></div></div>	41	4	0
Write-In Totals	0	0.00% <div><div></div></div>	0	0	0
Total Votes Cast	45	100.00% <div><div></div></div>	41	4	0
Overvotes	0		0	0	0
Undervotes	4		3	1	0

REP REPRESENTATIVE IN THE GENERAL ASSEMBLY 9TH DISTRICT

Vote For 1

	TOTAL	VOTE %	ELECTIO N DAY	MAIL VOTE	PROVISI ONAL
DARRYL AUDIA	8	17.78% <div><div></div></div>	7	1	0
NICK KERIN	21	46.67% <div><div></div></div>	20	1	0
MARLA GALLO BROWN	14	31.11% <div><div></div></div>	12	2	0
Write-In Totals	2	4.44% <div><div></div></div>	2	0	0
Total Votes Cast	45	100.00% <div><div></div></div>	41	4	0
Overvotes	0		0	0	0
Undervotes	4		3	1	0

New Castle 4-1

REP MEMBER OF REPUBLICAN STATE COMMITTEE

Vote For 2

	TOTAL	VOTE %		ELECTIO N DAY	MAIL VOTE	PROVISI ONAL
SHERRY J PATTON	21	26.25%	<div><div></div></div>	20	1	0
JEANIE STEELE	19	23.75%	<div><div></div></div>	17	2	0
DALE TURNER	39	48.75%	<div><div></div></div>	35	4	0
Write-In Totals	1	1.25%	<div><div></div></div>	1	0	0
Total Votes Cast	80	100.00%	<div><div></div></div>	73	7	0
Overvotes	0			0	0	0
Undervotes	18			15	3	0

New Castle 4-2

Statistics

	TOTAL	ELECTIO N DAY	MAIL VOTE	PROVISI ONAL
Registered Voters - Total	856			
Registered Voters - DEMOCRATIC	474			
Registered Voters - REPUBLICAN	263			
Registered Voters - NONPARTISAN	119			
Ballots Cast - Total	200	137	63	0
Ballots Cast - DEMOCRATIC	119	65	54	0
Ballots Cast - REPUBLICAN	81	72	9	0
Ballots Cast - NONPARTISAN	0	0	0	0
Ballots Cast - Blank	0	0	0	0
Voter Turnout - Total	23.36%			
Voter Turnout - DEMOCRATIC	25.11%			
Voter Turnout - REPUBLICAN	30.80%			
Voter Turnout - NONPARTISAN	0.00%			

DEM UNITED STATES SENATOR

Vote For 1

	TOTAL	VOTE %		ELECTIO N DAY	MAIL VOTE	PROVISI ONAL
ALEX KHALIL	2	1.82%	<div><div></div></div>	1	1	0
CONOR LAMB	43	39.09%	<div><div></div></div>	23	20	0
MALCOLM KENYATTA	2	1.82%	<div><div></div></div>	2	0	0
JOHN FETTERMAN	60	54.55%	<div><div></div></div>	35	25	0
Write-In Totals	3	2.73%	<div><div></div></div>	2	1	0
Total Votes Cast	110	100.00%	<div><div></div></div>	63	47	0
Overvotes	1			1	0	0
Undervotes	8			1	7	0

DEM GOVERNOR

Vote For 1

	TOTAL	VOTE %		ELECTIO N DAY	MAIL VOTE	PROVISI ONAL
JOSH SHAPIRO	105	97.22%	<div><div></div></div>	59	46	0
Write-In Totals	3	2.78%	<div><div></div></div>	2	1	0
Total Votes Cast	108	100.00%	<div><div></div></div>	61	47	0
Overvotes	0			0	0	0
Undervotes	11			4	7	0

DEM LIEUTENANT GOVERNOR

Vote For 1

	TOTAL	VOTE %		ELECTIO N DAY	MAIL VOTE	PROVISI ONAL
AUSTIN DAVIS	77	74.76%	<div><div></div></div>	42	35	0
RAY SOSA	5	4.85%	<div><div></div></div>	3	2	0
BRIAN SIMS	18	17.48%	<div><div></div></div>	9	9	0
Write-In Totals	3	2.91%	<div><div></div></div>	2	1	0
Total Votes Cast	103	100.00%	<div><div></div></div>	56	47	0
Overvotes	0			0	0	0
Undervotes	16			9	7	0

New Castle 4-2

DEM REPRESENTATIVE IN CONGRESS 16TH DISTRICT

Vote For 1

	TOTAL	VOTE %		ELECTIO N DAY	MAIL VOTE	PROVISI ONAL
DAN PASTORE	13	11.71%	<div><div></div></div>	3	10	0
RICK TELESZ	96	86.49%	<div><div></div></div>	57	39	0
Write-In Totals	2	1.80%	<div><div></div></div>	2	0	0
Total Votes Cast	111	100.00%	<div><div></div></div>	62	49	0
Overvotes	1			0	1	0
Undervotes	7			3	4	0

DEM SENATOR IN THE GENERAL ASSEMBLY 50TH DISTRICT

Vote For 1

	TOTAL	VOTE %		ELECTIO N DAY	MAIL VOTE	PROVISI ONAL
RIANNA CZECH	94	97.92%	<div><div></div></div>	50	44	0
Write-In Totals	2	2.08%	<div><div></div></div>	2	0	0
Total Votes Cast	96	100.00%	<div><div></div></div>	52	44	0
Overvotes	0			0	0	0
Undervotes	23			13	10	0

DEM REPRESENTATIVE IN THE GENERAL ASSEMBLY 9TH DISTRICT

Vote For 1

	TOTAL	VOTE %		ELECTIO N DAY	MAIL VOTE	PROVISI ONAL
CHRIS SAINATO	108	99.08%	<div><div></div></div>	57	51	0
Write-In Totals	1	0.92%	<div><div></div></div>	1	0	0
Total Votes Cast	109	100.00%	<div><div></div></div>	58	51	0
Overvotes	0			0	0	0
Undervotes	10			7	3	0

DEM MEMBER OF DEMOCRATIC STATE COMMITTEE

Vote For 2

	TOTAL	VOTE %		ELECTIO N DAY	MAIL VOTE	PROVISI ONAL
MIRA LOU THOMPSON	109	96.46%	<div><div></div></div>	58	51	0
Write-In Totals	4	3.54%	<div><div></div></div>	2	2	0
Total Votes Cast	113	100.00%	<div><div></div></div>	60	53	0
Overvotes	0			0	0	0
Undervotes	125			70	55	0

DEM MEMBER OF DEMOCRATIC COUNTY COMMITTEE - MALE New Castle 4-2

Vote For 1

	TOTAL	VOTE %		ELECTIO N DAY	MAIL VOTE	PROVISI ONAL
Write-In Totals	4	100.00%	<div><div></div></div>	2	2	0
Total Votes Cast	4	100.00%	<div><div></div></div>	2	2	0
Overvotes	0			0	0	0
Undervotes	115			63	52	0

New Castle 4-2

DEM MEMBER OF DEMOCRATIC COUNTY COMMITTEE - FEMALE New Castle 4-2

Vote For 1

	TOTAL	VOTE %	ELECTIO N DAY	MAIL VOTE	PROVISI ONAL
Write-In Totals	6	100.00% <div><div></div></div>	3	3	0
Total Votes Cast	6	100.00% <div><div></div></div>	3	3	0
Overvotes	0		0	0	0
Undervotes	113		62	51	0

REP UNITED STATES SENATOR

Vote For 1

	TOTAL	VOTE %	ELECTIO N DAY	MAIL VOTE	PROVISI ONAL
KATHY BARNETTE	12	15.19% <div><div></div></div>	12	0	0
MEHMET OZ	31	39.24% <div><div></div></div>	27	4	0
GEORGE BOCHETTO	0	0.00% <div><div></div></div>	0	0	0
JEFF BARTOS	3	3.80% <div><div></div></div>	2	1	0
DAVE MCCORMICK	25	31.65% <div><div></div></div>	22	3	0
SEAN GALE	2	2.53% <div><div></div></div>	2	0	0
CARLA SANDS	5	6.33% <div><div></div></div>	4	1	0
Write-In Totals	1	1.27% <div><div></div></div>	1	0	0
Total Votes Cast	79	100.00% <div><div></div></div>	70	9	0
Overvotes	0		0	0	0
Undervotes	2		2	0	0

REP GOVERNOR

Vote For 1

	TOTAL	VOTE %	ELECTIO N DAY	MAIL VOTE	PROVISI ONAL
LOU BARLETTA	4	5.00% <div><div></div></div>	3	1	0
DOUGLAS V MASTRIANO	34	42.50% <div><div></div></div>	33	1	0
NCHE ZAMA	0	0.00% <div><div></div></div>	0	0	0
DAVE WHITE	12	15.00% <div><div></div></div>	11	1	0
MELISSA HART	13	16.25% <div><div></div></div>	10	3	0
BILL MCSWAIN	12	15.00% <div><div></div></div>	9	3	0
CHARLIE GEROW	2	2.50% <div><div></div></div>	2	0	0
JOE GALE	1	1.25% <div><div></div></div>	1	0	0
JAKE CORMAN	2	2.50% <div><div></div></div>	2	0	0
Write-In Totals	0	0.00% <div><div></div></div>	0	0	0
Total Votes Cast	80	100.00% <div><div></div></div>	71	9	0
Overvotes	0		0	0	0
Undervotes	1		1	0	0

New Castle 4-2

REP LIEUTENANT GOVERNOR

Vote For 1

	TOTAL	VOTE %		ELECTIO N DAY	MAIL VOTE	PROVISI ONAL
CLARICE SCHILLINGER	1	1.28%	<div><div></div></div>	1	0	0
JAMES EARL JONES	3	3.85%	<div><div></div></div>	3	0	0
RICK SACCONI	5	6.41%	<div><div></div></div>	4	1	0
JOHN BROWN	4	5.13%	<div><div></div></div>	4	0	0
CHRIS FRYE	44	56.41%	<div><div></div></div>	37	7	0
JEFF COLEMAN	1	1.28%	<div><div></div></div>	1	0	0
RUSS DIAMOND	1	1.28%	<div><div></div></div>	0	1	0
CARRIE LEWIS DELROSSO	12	15.38%	<div><div></div></div>	12	0	0
TEDDY DANIELS	7	8.97%	<div><div></div></div>	7	0	0
Write-In Totals	0	0.00%	<div><div></div></div>	0	0	0
Total Votes Cast	78	100.00%	<div><div></div></div>	69	9	0
Overvotes	0			0	0	0
Undervotes	3			3	0	0

REP REPRESENTATIVE IN CONGRESS 16TH DISTRICT

Vote For 1

	TOTAL	VOTE %		ELECTIO N DAY	MAIL VOTE	PROVISI ONAL
MIKE KELLY	71	98.61%	<div><div></div></div>	63	8	0
Write-In Totals	1	1.39%	<div><div></div></div>	1	0	0
Total Votes Cast	72	100.00%	<div><div></div></div>	64	8	0
Overvotes	0			0	0	0
Undervotes	9			8	1	0

REP SENATOR IN THE GENERAL ASSEMBLY 50TH DISTRICT

Vote For 1

	TOTAL	VOTE %		ELECTIO N DAY	MAIL VOTE	PROVISI ONAL
MICHELE BROOKS	62	100.00%	<div><div></div></div>	53	9	0
Write-In Totals	0	0.00%	<div><div></div></div>	0	0	0
Total Votes Cast	62	100.00%	<div><div></div></div>	53	9	0
Overvotes	0			0	0	0
Undervotes	19			19	0	0

REP REPRESENTATIVE IN THE GENERAL ASSEMBLY 9TH DISTRICT

Vote For 1

	TOTAL	VOTE %		ELECTIO N DAY	MAIL VOTE	PROVISI ONAL
DARRYL AUDIA	26	33.77%	<div><div></div></div>	22	4	0
NICK KERIN	32	41.56%	<div><div></div></div>	29	3	0
MARLA GALLO BROWN	19	24.68%	<div><div></div></div>	17	2	0
Write-In Totals	0	0.00%	<div><div></div></div>	0	0	0
Total Votes Cast	77	100.00%	<div><div></div></div>	68	9	0
Overvotes	0			0	0	0
Undervotes	4			4	0	0

New Castle 4-2

REP MEMBER OF REPUBLICAN STATE COMMITTEE

Vote For 2

	TOTAL	VOTE %		ELECTIO N DAY	MAIL VOTE	PROVISI ONAL
SHERRY J PATTON	36	30.25%	<div><div></div></div>	35	1	0
JEANIE STEELE	29	24.37%	<div><div></div></div>	23	6	0
DALE TURNER	54	45.38%	<div><div></div></div>	47	7	0
Write-In Totals	0	0.00%	<div><div></div></div>	0	0	0
Total Votes Cast	119	100.00%	<div><div></div></div>	105	14	0
Overvotes	0			0	0	0
Undervotes	43			39	4	0

New Castle 4-3

Statistics

	TOTAL	ELECTIO N DAY	MAIL VOTE	PROVISI ONAL
Registered Voters - Total	910			
Registered Voters - DEMOCRATIC	492			
Registered Voters - REPUBLICAN	313			
Registered Voters - NONPARTISAN	105			
Ballots Cast - Total	246	178	68	0
Ballots Cast - DEMOCRATIC	144	85	59	0
Ballots Cast - REPUBLICAN	102	93	9	0
Ballots Cast - NONPARTISAN	0	0	0	0
Ballots Cast - Blank	0	0	0	0
Voter Turnout - Total	27.03%			
Voter Turnout - DEMOCRATIC	29.27%			
Voter Turnout - REPUBLICAN	32.59%			
Voter Turnout - NONPARTISAN	0.00%			

DEM UNITED STATES SENATOR

Vote For 1

	TOTAL	VOTE %	ELECTIO N DAY	MAIL VOTE	PROVISI ONAL
ALEX KHALIL	1	0.70% <div><div></div></div>	0	1	0
CONOR LAMB	58	40.85% <div><div></div></div>	30	28	0
MALCOLM KENYATTA	3	2.11% <div><div></div></div>	3	0	0
JOHN FETTERMAN	76	53.52% <div><div></div></div>	50	26	0
Write-In Totals	4	2.82% <div><div></div></div>	1	3	0
Total Votes Cast	142	100.00% <div><div></div></div>	84	58	0
Overvotes	1		0	1	0
Undervotes	1		1	0	0

DEM GOVERNOR

Vote For 1

	TOTAL	VOTE %	ELECTIO N DAY	MAIL VOTE	PROVISI ONAL
JOSH SHAPIRO	133	97.08% <div><div></div></div>	78	55	0
Write-In Totals	4	2.92% <div><div></div></div>	2	2	0
Total Votes Cast	137	100.00% <div><div></div></div>	80	57	0
Overvotes	0		0	0	0
Undervotes	7		5	2	0

DEM LIEUTENANT GOVERNOR

Vote For 1

	TOTAL	VOTE %	ELECTIO N DAY	MAIL VOTE	PROVISI ONAL
AUSTIN DAVIS	92	72.44% <div><div></div></div>	53	39	0
RAY SOSA	14	11.02% <div><div></div></div>	9	5	0
BRIAN SIMS	14	11.02% <div><div></div></div>	10	4	0
Write-In Totals	7	5.51% <div><div></div></div>	3	4	0
Total Votes Cast	127	100.00% <div><div></div></div>	75	52	0
Overvotes	0		0	0	0
Undervotes	17		10	7	0

New Castle 4-3

DEM REPRESENTATIVE IN CONGRESS 16TH DISTRICT

Vote For 1

	TOTAL	VOTE %		ELECTIO N DAY	MAIL VOTE	PROVISI ONAL
DAN PASTORE	13	9.42%	<div><div></div></div>	6	7	0
RICK TELESZ	123	89.13%	<div><div></div></div>	77	46	0
Write-In Totals	2	1.45%	<div><div></div></div>	1	1	0
Total Votes Cast	138	100.00%	<div><div></div></div>	84	54	0
Overvotes	0			0	0	0
Undervotes	6			1	5	0

DEM SENATOR IN THE GENERAL ASSEMBLY 50TH DISTRICT

Vote For 1

	TOTAL	VOTE %		ELECTIO N DAY	MAIL VOTE	PROVISI ONAL
RIANNA CZECH	113	99.12%	<div><div></div></div>	70	43	0
Write-In Totals	1	0.88%	<div><div></div></div>	0	1	0
Total Votes Cast	114	100.00%	<div><div></div></div>	70	44	0
Overvotes	0			0	0	0
Undervotes	30			15	15	0

DEM REPRESENTATIVE IN THE GENERAL ASSEMBLY 9TH DISTRICT

Vote For 1

	TOTAL	VOTE %		ELECTIO N DAY	MAIL VOTE	PROVISI ONAL
CHRIS SAINATO	136	97.14%	<div><div></div></div>	80	56	0
Write-In Totals	4	2.86%	<div><div></div></div>	3	1	0
Total Votes Cast	140	100.00%	<div><div></div></div>	83	57	0
Overvotes	0			0	0	0
Undervotes	4			2	2	0

DEM MEMBER OF DEMOCRATIC STATE COMMITTEE

Vote For 2

	TOTAL	VOTE %		ELECTIO N DAY	MAIL VOTE	PROVISI ONAL
MIRA LOU THOMPSON	127	94.07%	<div><div></div></div>	76	51	0
Write-In Totals	8	5.93%	<div><div></div></div>	4	4	0
Total Votes Cast	135	100.00%	<div><div></div></div>	80	55	0
Overvotes	0			0	0	0
Undervotes	153			90	63	0

DEM MEMBER OF DEMOCRATIC COUNTY COMMITTEE - MALE New Castle 4-3

Vote For 1

	TOTAL	VOTE %		ELECTIO N DAY	MAIL VOTE	PROVISI ONAL
Write-In Totals	11	100.00%	<div><div></div></div>	10	1	0
Total Votes Cast	11	100.00%	<div><div></div></div>	10	1	0
Overvotes	0			0	0	0
Undervotes	133			75	58	0

New Castle 4-3

DEM MEMBER OF DEMOCRATIC COUNTY COMMITTEE - FEMALE New Castle 4-3

Vote For 1

	TOTAL	VOTE %		ELECTIO N DAY	MAIL VOTE	PROVISI ONAL
Write-In Totals	10	100.00%	<div><div></div></div>	6	4	0
Total Votes Cast	10	100.00%	<div><div></div></div>	6	4	0
Overvotes	0			0	0	0
Undervotes	134			79	55	0

REP UNITED STATES SENATOR

Vote For 1

	TOTAL	VOTE %		ELECTIO N DAY	MAIL VOTE	PROVISI ONAL
KATHY BARNETTE	28	28.00%	<div><div></div></div>	26	2	0
MEHMET OZ	36	36.00%	<div><div></div></div>	34	2	0
GEORGE BOCHETTO	0	0.00%	<div><div></div></div>	0	0	0
JEFF BARTOS	2	2.00%	<div><div></div></div>	2	0	0
DAVE MCCORMICK	28	28.00%	<div><div></div></div>	26	2	0
SEAN GALE	1	1.00%	<div><div></div></div>	1	0	0
CARLA SANDS	0	0.00%	<div><div></div></div>	0	0	0
Write-In Totals	5	5.00%	<div><div></div></div>	3	2	0
Total Votes Cast	100	100.00%	<div><div></div></div>	92	8	0
Overvotes	0			0	0	0
Undervotes	2			1	1	0

REP GOVERNOR

Vote For 1

	TOTAL	VOTE %		ELECTIO N DAY	MAIL VOTE	PROVISI ONAL
LOU BARLETTA	12	12.24%	<div><div></div></div>	12	0	0
DOUGLAS V MASTRIANO	49	50.00%	<div><div></div></div>	48	1	0
NCHE ZAMA	0	0.00%	<div><div></div></div>	0	0	0
DAVE WHITE	8	8.16%	<div><div></div></div>	7	1	0
MELISSA HART	7	7.14%	<div><div></div></div>	6	1	0
BILL MCSWAIN	17	17.35%	<div><div></div></div>	15	2	0
CHARLIE GEROW	0	0.00%	<div><div></div></div>	0	0	0
JOE GALE	1	1.02%	<div><div></div></div>	1	0	0
JAKE CORMAN	1	1.02%	<div><div></div></div>	0	1	0
Write-In Totals	3	3.06%	<div><div></div></div>	1	2	0
Total Votes Cast	98	100.00%	<div><div></div></div>	90	8	0
Overvotes	0			0	0	0
Undervotes	4			3	1	0

New Castle 4-3

REP LIEUTENANT GOVERNOR

Vote For 1

	TOTAL	VOTE %	ELECTIO N DAY	MAIL VOTE	PROVISI ONAL
CLARICE SCHILLINGER	2	2.04% <div><div></div></div>	1	1	0
JAMES EARL JONES	5	5.10% <div><div></div></div>	5	0	0
RICK SACCONI	12	12.24% <div><div></div></div>	12	0	0
JOHN BROWN	1	1.02% <div><div></div></div>	1	0	0
CHRIS FRYE	54	55.10% <div><div></div></div>	47	7	0
JEFF COLEMAN	0	0.00% <div><div></div></div>	0	0	0
RUSS DIAMOND	0	0.00% <div><div></div></div>	0	0	0
CARRIE LEWIS DELROSSO	17	17.35% <div><div></div></div>	17	0	0
TEDDY DANIELS	6	6.12% <div><div></div></div>	6	0	0
Write-In Totals	1	1.02% <div><div></div></div>	0	1	0
Total Votes Cast	98	100.00% <div><div></div></div>	89	9	0
Overvotes	0		0	0	0
Undervotes	4		4	0	0

REP REPRESENTATIVE IN CONGRESS 16TH DISTRICT

Vote For 1

	TOTAL	VOTE %	ELECTIO N DAY	MAIL VOTE	PROVISI ONAL
MIKE KELLY	82	94.25% <div><div></div></div>	76	6	0
Write-In Totals	5	5.75% <div><div></div></div>	3	2	0
Total Votes Cast	87	100.00% <div><div></div></div>	79	8	0
Overvotes	0		0	0	0
Undervotes	15		14	1	0

REP SENATOR IN THE GENERAL ASSEMBLY 50TH DISTRICT

Vote For 1

	TOTAL	VOTE %	ELECTIO N DAY	MAIL VOTE	PROVISI ONAL
MICHELE BROOKS	80	96.39% <div><div></div></div>	72	8	0
Write-In Totals	3	3.61% <div><div></div></div>	3	0	0
Total Votes Cast	83	100.00% <div><div></div></div>	75	8	0
Overvotes	0		0	0	0
Undervotes	19		18	1	0

REP REPRESENTATIVE IN THE GENERAL ASSEMBLY 9TH DISTRICT

Vote For 1

	TOTAL	VOTE %	ELECTIO N DAY	MAIL VOTE	PROVISI ONAL
DARRYL AUDIA	29	29.00% <div><div></div></div>	27	2	0
NICK KERIN	40	40.00% <div><div></div></div>	38	2	0
MARLA GALLO BROWN	28	28.00% <div><div></div></div>	24	4	0
Write-In Totals	3	3.00% <div><div></div></div>	2	1	0
Total Votes Cast	100	100.00% <div><div></div></div>	91	9	0
Overvotes	0		0	0	0
Undervotes	2		2	0	0

New Castle 4-3

REP MEMBER OF REPUBLICAN STATE COMMITTEE

Vote For 2

	TOTAL	VOTE %		ELECTIO N DAY	MAIL VOTE	PROVISI ONAL
SHERRY J PATTON	33	21.57%	<div><div></div></div>	29	4	0
JEANIE STEELE	40	26.14%	<div><div></div></div>	36	4	0
DALE TURNER	79	51.63%	<div><div></div></div>	71	8	0
Write-In Totals	1	0.65%	<div><div></div></div>	1	0	0
Total Votes Cast	153	100.00%	<div><div></div></div>	137	16	0
Overvotes	0			0	0	0
Undervotes	51			49	2	0

New Castle 5-1

Statistics

	TOTAL	ELECTIO N DAY	MAIL VOTE	PROVISI ONAL
Registered Voters - Total	660			
Registered Voters - DEMOCRATIC	406			
Registered Voters - REPUBLICAN	149			
Registered Voters - NONPARTISAN	105			
Ballots Cast - Total	138	95	43	0
Ballots Cast - DEMOCRATIC	91	57	34	0
Ballots Cast - REPUBLICAN	47	38	9	0
Ballots Cast - NONPARTISAN	0	0	0	0
Ballots Cast - Blank	0	0	0	0
Voter Turnout - Total	20.91%			
Voter Turnout - DEMOCRATIC	22.41%			
Voter Turnout - REPUBLICAN	31.54%			
Voter Turnout - NONPARTISAN	0.00%			

DEM UNITED STATES SENATOR

Vote For 1

	TOTAL	VOTE %		ELECTIO N DAY	MAIL VOTE	PROVISI ONAL
ALEX KHALIL	0	0.00%	<div></div>	0	0	0
CONOR LAMB	44	48.35%	<div></div>	20	24	0
MALCOLM KENYATTA	2	2.20%	<div></div>	1	1	0
JOHN FETTERMAN	43	47.25%	<div></div>	34	9	0
Write-In Totals	2	2.20%	<div></div>	2	0	0
Total Votes Cast	91	100.00%	<div></div>	57	34	0
Overvotes	0			0	0	0
Undervotes	0			0	0	0

DEM GOVERNOR

Vote For 1

	TOTAL	VOTE %		ELECTIO N DAY	MAIL VOTE	PROVISI ONAL
JOSH SHAPIRO	84	96.55%	<div></div>	51	33	0
Write-In Totals	3	3.45%	<div></div>	3	0	0
Total Votes Cast	87	100.00%	<div></div>	54	33	0
Overvotes	0			0	0	0
Undervotes	4			3	1	0

DEM LIEUTENANT GOVERNOR

Vote For 1

	TOTAL	VOTE %		ELECTIO N DAY	MAIL VOTE	PROVISI ONAL
AUSTIN DAVIS	67	79.76%	<div></div>	39	28	0
RAY SOSA	4	4.76%	<div></div>	2	2	0
BRIAN SIMS	11	13.10%	<div></div>	9	2	0
Write-In Totals	2	2.38%	<div></div>	2	0	0
Total Votes Cast	84	100.00%	<div></div>	52	32	0
Overvotes	0			0	0	0
Undervotes	7			5	2	0

New Castle 5-1

DEM REPRESENTATIVE IN CONGRESS 16TH DISTRICT

Vote For 1

	TOTAL	VOTE %		ELECTIO N DAY	MAIL VOTE	PROVISI ONAL
DAN PASTORE	13	14.77%	<div><div></div></div>	9	4	0
RICK TELESZ	72	81.82%	<div><div></div></div>	44	28	0
Write-In Totals	3	3.41%	<div><div></div></div>	3	0	0
Total Votes Cast	88	100.00%	<div><div></div></div>	56	32	0
Overvotes	0			0	0	0
Undervotes	3			1	2	0

DEM SENATOR IN THE GENERAL ASSEMBLY 50TH DISTRICT

Vote For 1

	TOTAL	VOTE %		ELECTIO N DAY	MAIL VOTE	PROVISI ONAL
RIANNA CZECH	72	96.00%	<div><div></div></div>	41	31	0
Write-In Totals	3	4.00%	<div><div></div></div>	3	0	0
Total Votes Cast	75	100.00%	<div><div></div></div>	44	31	0
Overvotes	0			0	0	0
Undervotes	16			13	3	0

DEM REPRESENTATIVE IN THE GENERAL ASSEMBLY 9TH DISTRICT

Vote For 1

	TOTAL	VOTE %		ELECTIO N DAY	MAIL VOTE	PROVISI ONAL
CHRIS SAINATO	88	98.88%	<div><div></div></div>	54	34	0
Write-In Totals	1	1.12%	<div><div></div></div>	1	0	0
Total Votes Cast	89	100.00%	<div><div></div></div>	55	34	0
Overvotes	0			0	0	0
Undervotes	2			2	0	0

DEM MEMBER OF DEMOCRATIC STATE COMMITTEE

Vote For 2

	TOTAL	VOTE %		ELECTIO N DAY	MAIL VOTE	PROVISI ONAL
MIRA LOU THOMPSON	82	96.47%	<div><div></div></div>	50	32	0
Write-In Totals	3	3.53%	<div><div></div></div>	2	1	0
Total Votes Cast	85	100.00%	<div><div></div></div>	52	33	0
Overvotes	0			0	0	0
Undervotes	97			62	35	0

DEM MEMBER OF DEMOCRATIC COUNTY COMMITTEE - MALE New Castle 5-1

Vote For 1

	TOTAL	VOTE %		ELECTIO N DAY	MAIL VOTE	PROVISI ONAL
Write-In Totals	10	100.00%	<div><div></div></div>	9	1	0
Total Votes Cast	10	100.00%	<div><div></div></div>	9	1	0
Overvotes	0			0	0	0
Undervotes	81			48	33	0

New Castle 5-1

DEM MEMBER OF DEMOCRATIC COUNTY COMMITTEE - FEMALE New Castle 5-1

Vote For 1

	TOTAL	VOTE %		ELECTIO N DAY	MAIL VOTE	PROVISI ONAL
Write-In Totals	7	100.00%	<div><div></div></div>	5	2	0
Total Votes Cast	7	100.00%	<div><div></div></div>	5	2	0
Overvotes	0			0	0	0
Undervotes	84			52	32	0

REP UNITED STATES SENATOR

Vote For 1

	TOTAL	VOTE %		ELECTIO N DAY	MAIL VOTE	PROVISI ONAL
KATHY BARNETTE	7	14.89%	<div><div></div></div>	7	0	0
MEHMET OZ	25	53.19%	<div><div></div></div>	21	4	0
GEORGE BOCHETTO	0	0.00%	<div><div></div></div>	0	0	0
JEFF BARTOS	2	4.26%	<div><div></div></div>	2	0	0
DAVE MCCORMICK	9	19.15%	<div><div></div></div>	6	3	0
SEAN GALE	0	0.00%	<div><div></div></div>	0	0	0
CARLA SANDS	3	6.38%	<div><div></div></div>	2	1	0
Write-In Totals	1	2.13%	<div><div></div></div>	0	1	0
Total Votes Cast	47	100.00%	<div><div></div></div>	38	9	0
Overvotes	0			0	0	0
Undervotes	0			0	0	0

REP GOVERNOR

Vote For 1

	TOTAL	VOTE %		ELECTIO N DAY	MAIL VOTE	PROVISI ONAL
LOU BARLETTA	5	10.64%	<div><div></div></div>	4	1	0
DOUGLAS V MASTRIANO	24	51.06%	<div><div></div></div>	24	0	0
NCHE ZAMA	0	0.00%	<div><div></div></div>	0	0	0
DAVE WHITE	1	2.13%	<div><div></div></div>	0	1	0
MELISSA HART	8	17.02%	<div><div></div></div>	3	5	0
BILL MCSWAIN	7	14.89%	<div><div></div></div>	6	1	0
CHARLIE GEROW	0	0.00%	<div><div></div></div>	0	0	0
JOE GALE	2	4.26%	<div><div></div></div>	1	1	0
JAKE CORMAN	0	0.00%	<div><div></div></div>	0	0	0
Write-In Totals	0	0.00%	<div><div></div></div>	0	0	0
Total Votes Cast	47	100.00%	<div><div></div></div>	38	9	0
Overvotes	0			0	0	0
Undervotes	0			0	0	0

New Castle 5-1

REP LIEUTENANT GOVERNOR

Vote For 1

	TOTAL	VOTE %		ELECTIO N DAY	MAIL VOTE	PROVISI ONAL
CLARICE SCHILLINGER	0	0.00%	<div></div>	0	0	0
JAMES EARL JONES	1	2.27%	<div></div>	0	1	0
RICK SACCONI	2	4.55%	<div></div>	0	2	0
JOHN BROWN	1	2.27%	<div></div>	1	0	0
CHRIS FRYE	26	59.09%	<div></div>	24	2	0
JEFF COLEMAN	1	2.27%	<div></div>	0	1	0
RUSS DIAMOND	0	0.00%	<div></div>	0	0	0
CARRIE LEWIS DELROSSO	8	18.18%	<div></div>	7	1	0
TEDDY DANIELS	5	11.36%	<div></div>	4	1	0
Write-In Totals	0	0.00%	<div></div>	0	0	0
Total Votes Cast	44	100.00%	<div></div>	36	8	0
Overvotes	1			0	1	0
Undervotes	2			2	0	0

REP REPRESENTATIVE IN CONGRESS 16TH DISTRICT

Vote For 1

	TOTAL	VOTE %		ELECTIO N DAY	MAIL VOTE	PROVISI ONAL
MIKE KELLY	44	100.00%	<div></div>	37	7	0
Write-In Totals	0	0.00%	<div></div>	0	0	0
Total Votes Cast	44	100.00%	<div></div>	37	7	0
Overvotes	0			0	0	0
Undervotes	3			1	2	0

REP SENATOR IN THE GENERAL ASSEMBLY 50TH DISTRICT

Vote For 1

	TOTAL	VOTE %		ELECTIO N DAY	MAIL VOTE	PROVISI ONAL
MICHELE BROOKS	43	100.00%	<div></div>	36	7	0
Write-In Totals	0	0.00%	<div></div>	0	0	0
Total Votes Cast	43	100.00%	<div></div>	36	7	0
Overvotes	0			0	0	0
Undervotes	4			2	2	0

REP REPRESENTATIVE IN THE GENERAL ASSEMBLY 9TH DISTRICT

Vote For 1

	TOTAL	VOTE %		ELECTIO N DAY	MAIL VOTE	PROVISI ONAL
DARRYL AUDIA	9	20.45%	<div></div>	7	2	0
NICK KERIN	22	50.00%	<div></div>	19	3	0
MARLA GALLO BROWN	13	29.55%	<div></div>	10	3	0
Write-In Totals	0	0.00%	<div></div>	0	0	0
Total Votes Cast	44	100.00%	<div></div>	36	8	0
Overvotes	0			0	0	0
Undervotes	3			2	1	0

New Castle 5-1

REP MEMBER OF REPUBLICAN STATE COMMITTEE

Vote For 2

	TOTAL	VOTE %		ELECTIO N DAY	MAIL VOTE	PROVISI ONAL
SHERRY J PATTON	25	32.05%	<div><div></div></div>	19	6	0
JEANIE STEELE	17	21.79%	<div><div></div></div>	14	3	0
DALE TURNER	36	46.15%	<div><div></div></div>	31	5	0
Write-In Totals	0	0.00%	<div><div></div></div>	0	0	0
Total Votes Cast	78	100.00%	<div><div></div></div>	64	14	0
Overvotes	2			0	2	0
Undervotes	14			12	2	0

New Castle 5-2

Statistics

	TOTAL	ELECTIO N DAY	MAIL VOTE	PROVISI ONAL
Registered Voters - Total	512			
Registered Voters - DEMOCRATIC	277			
Registered Voters - REPUBLICAN	172			
Registered Voters - NONPARTISAN	63			
Ballots Cast - Total	165	127	38	0
Ballots Cast - DEMOCRATIC	98	64	34	0
Ballots Cast - REPUBLICAN	67	63	4	0
Ballots Cast - NONPARTISAN	0	0	0	0
Ballots Cast - Blank	0	0	0	0
Voter Turnout - Total	32.23%			
Voter Turnout - DEMOCRATIC	35.38%			
Voter Turnout - REPUBLICAN	38.95%			
Voter Turnout - NONPARTISAN	0.00%			

DEM UNITED STATES SENATOR

Vote For 1

	TOTAL	VOTE %		ELECTIO N DAY	MAIL VOTE	PROVISI ONAL
ALEX KHALIL	2	2.06%	<div><div></div></div>	1	1	0
CONOR LAMB	32	32.99%	<div><div></div></div>	17	15	0
MALCOLM KENYATTA	2	2.06%	<div><div></div></div>	2	0	0
JOHN FETTERMAN	61	62.89%	<div><div></div></div>	43	18	0
Write-In Totals	0	0.00%	<div><div></div></div>	0	0	0
Total Votes Cast	97	100.00%	<div><div></div></div>	63	34	0
Overvotes	0			0	0	0
Undervotes	1			1	0	0

DEM GOVERNOR

Vote For 1

	TOTAL	VOTE %		ELECTIO N DAY	MAIL VOTE	PROVISI ONAL
JOSH SHAPIRO	95	100.00%	<div><div></div></div>	62	33	0
Write-In Totals	0	0.00%	<div><div></div></div>	0	0	0
Total Votes Cast	95	100.00%	<div><div></div></div>	62	33	0
Overvotes	0			0	0	0
Undervotes	3			2	1	0

DEM LIEUTENANT GOVERNOR

Vote For 1

	TOTAL	VOTE %		ELECTIO N DAY	MAIL VOTE	PROVISI ONAL
AUSTIN DAVIS	80	83.33%	<div><div></div></div>	47	33	0
RAY SOSA	3	3.12%	<div><div></div></div>	3	0	0
BRIAN SIMS	12	12.50%	<div><div></div></div>	11	1	0
Write-In Totals	1	1.04%	<div><div></div></div>	1	0	0
Total Votes Cast	96	100.00%	<div><div></div></div>	62	34	0
Overvotes	0			0	0	0
Undervotes	2			2	0	0

New Castle 5-2

DEM REPRESENTATIVE IN CONGRESS 16TH DISTRICT

Vote For 1

	TOTAL	VOTE %		ELECTIO N DAY	MAIL VOTE	PROVISI ONAL
DAN PASTORE	16	16.67%	<div><div></div></div>	9	7	0
RICK TELESZ	80	83.33%	<div><div></div></div>	54	26	0
Write-In Totals	0	0.00%	<div><div></div></div>	0	0	0
Total Votes Cast	96	100.00%	<div><div></div></div>	63	33	0
Overvotes	1			0	1	0
Undervotes	1			1	0	0

DEM SENATOR IN THE GENERAL ASSEMBLY 50TH DISTRICT

Vote For 1

	TOTAL	VOTE %		ELECTIO N DAY	MAIL VOTE	PROVISI ONAL
RIANNA CZECH	82	100.00%	<div><div></div></div>	52	30	0
Write-In Totals	0	0.00%	<div><div></div></div>	0	0	0
Total Votes Cast	82	100.00%	<div><div></div></div>	52	30	0
Overvotes	0			0	0	0
Undervotes	16			12	4	0

DEM REPRESENTATIVE IN THE GENERAL ASSEMBLY 9TH DISTRICT

Vote For 1

	TOTAL	VOTE %		ELECTIO N DAY	MAIL VOTE	PROVISI ONAL
CHRIS SAINATO	92	98.92%	<div><div></div></div>	61	31	0
Write-In Totals	1	1.08%	<div><div></div></div>	1	0	0
Total Votes Cast	93	100.00%	<div><div></div></div>	62	31	0
Overvotes	0			0	0	0
Undervotes	5			2	3	0

DEM MEMBER OF DEMOCRATIC STATE COMMITTEE

Vote For 2

	TOTAL	VOTE %		ELECTIO N DAY	MAIL VOTE	PROVISI ONAL
MIRA LOU THOMPSON	90	98.90%	<div><div></div></div>	59	31	0
Write-In Totals	1	1.10%	<div><div></div></div>	1	0	0
Total Votes Cast	91	100.00%	<div><div></div></div>	60	31	0
Overvotes	0			0	0	0
Undervotes	105			68	37	0

DEM MEMBER OF DEMOCRATIC COUNTY COMMITTEE - MALE New Castle 5-2

Vote For 1

	TOTAL	VOTE %		ELECTIO N DAY	MAIL VOTE	PROVISI ONAL
Write-In Totals	9	100.00%	<div><div></div></div>	7	2	0
Total Votes Cast	9	100.00%	<div><div></div></div>	7	2	0
Overvotes	0			0	0	0
Undervotes	89			57	32	0

New Castle 5-2

DEM MEMBER OF DEMOCRATIC COUNTY COMMITTEE - FEMALE New Castle 5-2

Vote For 1

	TOTAL	VOTE %	ELECTIO N DAY	MAIL VOTE	PROVISI ONAL
Write-In Totals	7	100.00% <div><div></div></div>	4	3	0
Total Votes Cast	7	100.00% <div><div></div></div>	4	3	0
Overvotes	0		0	0	0
Undervotes	91		60	31	0

REP UNITED STATES SENATOR

Vote For 1

	TOTAL	VOTE %	ELECTIO N DAY	MAIL VOTE	PROVISI ONAL
KATHY BARNETTE	9	13.85% <div><div></div></div>	7	2	0
MEHMET OZ	34	52.31% <div><div></div></div>	32	2	0
GEORGE BOCHETTO	1	1.54% <div><div></div></div>	1	0	0
JEFF BARTOS	2	3.08% <div><div></div></div>	2	0	0
DAVE MCCORMICK	13	20.00% <div><div></div></div>	13	0	0
SEAN GALE	0	0.00% <div><div></div></div>	0	0	0
CARLA SANDS	5	7.69% <div><div></div></div>	5	0	0
Write-In Totals	1	1.54% <div><div></div></div>	1	0	0
Total Votes Cast	65	100.00% <div><div></div></div>	61	4	0
Overvotes	0		0	0	0
Undervotes	2		2	0	0

REP GOVERNOR

Vote For 1

	TOTAL	VOTE %	ELECTIO N DAY	MAIL VOTE	PROVISI ONAL
LOU BARLETTA	10	15.38% <div><div></div></div>	9	1	0
DOUGLAS V MASTRIANO	33	50.77% <div><div></div></div>	31	2	0
NCHE ZAMA	0	0.00% <div><div></div></div>	0	0	0
DAVE WHITE	8	12.31% <div><div></div></div>	8	0	0
MELISSA HART	5	7.69% <div><div></div></div>	5	0	0
BILL MCSWAIN	7	10.77% <div><div></div></div>	6	1	0
CHARLIE GEROW	0	0.00% <div><div></div></div>	0	0	0
JOE GALE	0	0.00% <div><div></div></div>	0	0	0
JAKE CORMAN	1	1.54% <div><div></div></div>	1	0	0
Write-In Totals	1	1.54% <div><div></div></div>	1	0	0
Total Votes Cast	65	100.00% <div><div></div></div>	61	4	0
Overvotes	0		0	0	0
Undervotes	2		2	0	0

New Castle 5-2

REP LIEUTENANT GOVERNOR

Vote For 1

	TOTAL	VOTE %		ELECTIO N DAY	MAIL VOTE	PROVISI ONAL
CLARICE SCHILLINGER	2	3.03%	<div><div></div></div>	2	0	0
JAMES EARL JONES	0	0.00%	<div><div></div></div>	0	0	0
RICK SACCONI	9	13.64%	<div><div></div></div>	7	2	0
JOHN BROWN	1	1.52%	<div><div></div></div>	1	0	0
CHRIS FRYE	37	56.06%	<div><div></div></div>	36	1	0
JEFF COLEMAN	2	3.03%	<div><div></div></div>	2	0	0
RUSS DIAMOND	1	1.52%	<div><div></div></div>	0	1	0
CARRIE LEWIS DELROSSO	9	13.64%	<div><div></div></div>	9	0	0
TEDDY DANIELS	3	4.55%	<div><div></div></div>	3	0	0
Write-In Totals	2	3.03%	<div><div></div></div>	2	0	0
Total Votes Cast	66	100.00%	<div><div></div></div>	62	4	0
Overvotes	0			0	0	0
Undervotes	1			1	0	0

REP REPRESENTATIVE IN CONGRESS 16TH DISTRICT

Vote For 1

	TOTAL	VOTE %		ELECTIO N DAY	MAIL VOTE	PROVISI ONAL
MIKE KELLY	58	98.31%	<div><div></div></div>	54	4	0
Write-In Totals	1	1.69%	<div><div></div></div>	1	0	0
Total Votes Cast	59	100.00%	<div><div></div></div>	55	4	0
Overvotes	0			0	0	0
Undervotes	8			8	0	0

REP SENATOR IN THE GENERAL ASSEMBLY 50TH DISTRICT

Vote For 1

	TOTAL	VOTE %		ELECTIO N DAY	MAIL VOTE	PROVISI ONAL
MICHELE BROOKS	53	98.15%	<div><div></div></div>	49	4	0
Write-In Totals	1	1.85%	<div><div></div></div>	1	0	0
Total Votes Cast	54	100.00%	<div><div></div></div>	50	4	0
Overvotes	0			0	0	0
Undervotes	13			13	0	0

REP REPRESENTATIVE IN THE GENERAL ASSEMBLY 9TH DISTRICT

Vote For 1

	TOTAL	VOTE %		ELECTIO N DAY	MAIL VOTE	PROVISI ONAL
DARRYL AUDIA	21	32.81%	<div><div></div></div>	19	2	0
NICK KERIN	19	29.69%	<div><div></div></div>	17	2	0
MARLA GALLO BROWN	23	35.94%	<div><div></div></div>	23	0	0
Write-In Totals	1	1.56%	<div><div></div></div>	1	0	0
Total Votes Cast	64	100.00%	<div><div></div></div>	60	4	0
Overvotes	0			0	0	0
Undervotes	3			3	0	0

New Castle 5-2

REP MEMBER OF REPUBLICAN STATE COMMITTEE

Vote For 2

	TOTAL	VOTE %		ELECTIO N DAY	MAIL VOTE	PROVISI ONAL
SHERRY J PATTON	22	22.92%	<div><div></div></div>	21	1	0
JEANIE STEELE	26	27.08%	<div><div></div></div>	23	3	0
DALE TURNER	47	48.96%	<div><div></div></div>	45	2	0
Write-In Totals	1	1.04%	<div><div></div></div>	1	0	0
Total Votes Cast	96	100.00%	<div><div></div></div>	90	6	0
Overvotes	0			0	0	0
Undervotes	38			36	2	0

New Castle 6-1

Statistics

	TOTAL	ELECTIO N DAY	MAIL VOTE	PROVISI ONAL
Registered Voters - Total	574			
Registered Voters - DEMOCRATIC	438			
Registered Voters - REPUBLICAN	63			
Registered Voters - NONPARTISAN	73			
Ballots Cast - Total	100	75	25	0
Ballots Cast - DEMOCRATIC	84	60	24	0
Ballots Cast - REPUBLICAN	16	15	1	0
Ballots Cast - NONPARTISAN	0	0	0	0
Ballots Cast - Blank	0	0	0	0
Voter Turnout - Total	17.42%			
Voter Turnout - DEMOCRATIC	19.18%			
Voter Turnout - REPUBLICAN	25.40%			
Voter Turnout - NONPARTISAN	0.00%			

DEM UNITED STATES SENATOR

Vote For 1

	TOTAL	VOTE %	ELECTIO N DAY	MAIL VOTE	PROVISI ONAL
ALEX KHALIL	1	1.25% <div><div></div></div>	0	1	0
CONOR LAMB	21	26.25% <div><div></div></div>	10	11	0
MALCOLM KENYATTA	5	6.25% <div><div></div></div>	3	2	0
JOHN FETTERMAN	51	63.75% <div><div></div></div>	41	10	0
Write-In Totals	2	2.50% <div><div></div></div>	2	0	0
Total Votes Cast	80	100.00% <div><div></div></div>	56	24	0
Overvotes	1		1	0	0
Undervotes	3		3	0	0

DEM GOVERNOR

Vote For 1

	TOTAL	VOTE %	ELECTIO N DAY	MAIL VOTE	PROVISI ONAL
JOSH SHAPIRO	74	98.67% <div><div></div></div>	52	22	0
Write-In Totals	1	1.33% <div><div></div></div>	1	0	0
Total Votes Cast	75	100.00% <div><div></div></div>	53	22	0
Overvotes	0		0	0	0
Undervotes	9		7	2	0

DEM LIEUTENANT GOVERNOR

Vote For 1

	TOTAL	VOTE %	ELECTIO N DAY	MAIL VOTE	PROVISI ONAL
AUSTIN DAVIS	61	77.22% <div><div></div></div>	46	15	0
RAY SOSA	3	3.80% <div><div></div></div>	3	0	0
BRIAN SIMS	11	13.92% <div><div></div></div>	4	7	0
Write-In Totals	4	5.06% <div><div></div></div>	2	2	0
Total Votes Cast	79	100.00% <div><div></div></div>	55	24	0
Overvotes	0		0	0	0
Undervotes	5		5	0	0

New Castle 6-1

DEM REPRESENTATIVE IN CONGRESS 16TH DISTRICT

Vote For 1

	TOTAL	VOTE %		ELECTIO N DAY	MAIL VOTE	PROVISI ONAL
DAN PASTORE	8	9.76%	<div><div></div></div>	3	5	0
RICK TELESZ	71	86.59%	<div><div></div></div>	52	19	0
Write-In Totals	3	3.66%	<div><div></div></div>	3	0	0
Total Votes Cast	82	100.00%	<div><div></div></div>	58	24	0
Overvotes	0			0	0	0
Undervotes	2			2	0	0

DEM SENATOR IN THE GENERAL ASSEMBLY 50TH DISTRICT

Vote For 1

	TOTAL	VOTE %		ELECTIO N DAY	MAIL VOTE	PROVISI ONAL
RIANNA CZECH	63	95.45%	<div><div></div></div>	42	21	0
Write-In Totals	3	4.55%	<div><div></div></div>	3	0	0
Total Votes Cast	66	100.00%	<div><div></div></div>	45	21	0
Overvotes	0			0	0	0
Undervotes	18			15	3	0

DEM REPRESENTATIVE IN THE GENERAL ASSEMBLY 9TH DISTRICT

Vote For 1

	TOTAL	VOTE %		ELECTIO N DAY	MAIL VOTE	PROVISI ONAL
CHRIS SAINATO	82	98.80%	<div><div></div></div>	58	24	0
Write-In Totals	1	1.20%	<div><div></div></div>	1	0	0
Total Votes Cast	83	100.00%	<div><div></div></div>	59	24	0
Overvotes	0			0	0	0
Undervotes	1			1	0	0

DEM MEMBER OF DEMOCRATIC STATE COMMITTEE

Vote For 2

	TOTAL	VOTE %		ELECTIO N DAY	MAIL VOTE	PROVISI ONAL
MIRA LOU THOMPSON	76	95.00%	<div><div></div></div>	54	22	0
Write-In Totals	4	5.00%	<div><div></div></div>	4	0	0
Total Votes Cast	80	100.00%	<div><div></div></div>	58	22	0
Overvotes	0			0	0	0
Undervotes	88			62	26	0

DEM MEMBER OF DEMOCRATIC COUNTY COMMITTEE - MALE New Castle 6-1

Vote For 1

	TOTAL	VOTE %		ELECTIO N DAY	MAIL VOTE	PROVISI ONAL
Write-In Totals	14	100.00%	<div><div></div></div>	8	6	0
Total Votes Cast	14	100.00%	<div><div></div></div>	8	6	0
Overvotes	0			0	0	0
Undervotes	70			52	18	0

New Castle 6-1

DEM MEMBER OF DEMOCRATIC COUNTY COMMITTEE - FEMALE New Castle 6-1

Vote For 1

	TOTAL	VOTE %		ELECTIO N DAY	MAIL VOTE	PROVISI ONAL
Write-In Totals	16	100.00%	<div><div></div></div>	13	3	0
Total Votes Cast	16	100.00%	<div><div></div></div>	13	3	0
Overvotes	0			0	0	0
Undervotes	68			47	21	0

REP UNITED STATES SENATOR

Vote For 1

	TOTAL	VOTE %		ELECTIO N DAY	MAIL VOTE	PROVISI ONAL
KATHY BARNETTE	6	40.00%	<div><div></div></div>	5	1	0
MEHMET OZ	3	20.00%	<div><div></div></div>	3	0	0
GEORGE BOCHETTO	0	0.00%	<div><div></div></div>	0	0	0
JEFF BARTOS	1	6.67%	<div><div></div></div>	1	0	0
DAVE MCCORMICK	5	33.33%	<div><div></div></div>	5	0	0
SEAN GALE	0	0.00%	<div><div></div></div>	0	0	0
CARLA SANDS	0	0.00%	<div><div></div></div>	0	0	0
Write-In Totals	0	0.00%	<div><div></div></div>	0	0	0
Total Votes Cast	15	100.00%	<div><div></div></div>	14	1	0
Overvotes	0			0	0	0
Undervotes	1			1	0	0

REP GOVERNOR

Vote For 1

	TOTAL	VOTE %		ELECTIO N DAY	MAIL VOTE	PROVISI ONAL
LOU BARLETTA	2	12.50%	<div><div></div></div>	2	0	0
DOUGLAS V MASTRIANO	10	62.50%	<div><div></div></div>	9	1	0
NCHE ZAMA	0	0.00%	<div><div></div></div>	0	0	0
DAVE WHITE	1	6.25%	<div><div></div></div>	1	0	0
MELISSA HART	1	6.25%	<div><div></div></div>	1	0	0
BILL MCSWAIN	2	12.50%	<div><div></div></div>	2	0	0
CHARLIE GEROW	0	0.00%	<div><div></div></div>	0	0	0
JOE GALE	0	0.00%	<div><div></div></div>	0	0	0
JAKE CORMAN	0	0.00%	<div><div></div></div>	0	0	0
Write-In Totals	0	0.00%	<div><div></div></div>	0	0	0
Total Votes Cast	16	100.00%	<div><div></div></div>	15	1	0
Overvotes	0			0	0	0
Undervotes	0			0	0	0

New Castle 6-1

REP LIEUTENANT GOVERNOR

Vote For 1

	TOTAL	VOTE %		ELECTIO N DAY	MAIL VOTE	PROVISI ONAL
CLARICE SCHILLINGER	0	0.00%	<div></div>	0	0	0
JAMES EARL JONES	1	6.25%	<div></div>	1	0	0
RICK SACCONI	3	18.75%	<div></div>	2	1	0
JOHN BROWN	0	0.00%	<div></div>	0	0	0
CHRIS FRYE	10	62.50%	<div></div>	10	0	0
JEFF COLEMAN	0	0.00%	<div></div>	0	0	0
RUSS DIAMOND	0	0.00%	<div></div>	0	0	0
CARRIE LEWIS DELROSSO	0	0.00%	<div></div>	0	0	0
TEDDY DANIELS	2	12.50%	<div></div>	2	0	0
Write-In Totals	0	0.00%	<div></div>	0	0	0
Total Votes Cast	16	100.00%	<div></div>	15	1	0
Overvotes	0			0	0	0
Undervotes	0			0	0	0

REP REPRESENTATIVE IN CONGRESS 16TH DISTRICT

Vote For 1

	TOTAL	VOTE %		ELECTIO N DAY	MAIL VOTE	PROVISI ONAL
MIKE KELLY	12	85.71%	<div></div>	11	1	0
Write-In Totals	2	14.29%	<div></div>	2	0	0
Total Votes Cast	14	100.00%	<div></div>	13	1	0
Overvotes	0			0	0	0
Undervotes	2			2	0	0

REP SENATOR IN THE GENERAL ASSEMBLY 50TH DISTRICT

Vote For 1

	TOTAL	VOTE %		ELECTIO N DAY	MAIL VOTE	PROVISI ONAL
MICHELE BROOKS	14	93.33%	<div></div>	13	1	0
Write-In Totals	1	6.67%	<div></div>	1	0	0
Total Votes Cast	15	100.00%	<div></div>	14	1	0
Overvotes	0			0	0	0
Undervotes	1			1	0	0

REP REPRESENTATIVE IN THE GENERAL ASSEMBLY 9TH DISTRICT

Vote For 1

	TOTAL	VOTE %		ELECTIO N DAY	MAIL VOTE	PROVISI ONAL
DARRYL AUDIA	1	6.25%	<div></div>	1	0	0
NICK KERIN	10	62.50%	<div></div>	9	1	0
MARLA GALLO BROWN	4	25.00%	<div></div>	4	0	0
Write-In Totals	1	6.25%	<div></div>	1	0	0
Total Votes Cast	16	100.00%	<div></div>	15	1	0
Overvotes	0			0	0	0
Undervotes	0			0	0	0

New Castle 6-1

REP MEMBER OF REPUBLICAN STATE COMMITTEE

Vote For 2

	TOTAL	VOTE %		ELECTIO N DAY	MAIL VOTE	PROVISI ONAL
SHERRY J PATTON	8	30.77%	<div><div></div></div>	7	1	0
JEANIE STEELE	7	26.92%	<div><div></div></div>	7	0	0
DALE TURNER	10	38.46%	<div><div></div></div>	9	1	0
Write-In Totals	1	3.85%	<div><div></div></div>	1	0	0
Total Votes Cast	26	100.00%	<div><div></div></div>	24	2	0
Overvotes	0			0	0	0
Undervotes	6			6	0	0

New Castle 7-1

Statistics

	TOTAL	ELECTIO N DAY	MAIL VOTE	PROVISI ONAL
Registered Voters - Total	902			
Registered Voters - DEMOCRATIC	482			
Registered Voters - REPUBLICAN	301			
Registered Voters - NONPARTISAN	119			
Ballots Cast - Total	237	171	66	0
Ballots Cast - DEMOCRATIC	136	87	49	0
Ballots Cast - REPUBLICAN	101	84	17	0
Ballots Cast - NONPARTISAN	0	0	0	0
Ballots Cast - Blank	0	0	0	0
Voter Turnout - Total	26.27%			
Voter Turnout - DEMOCRATIC	28.22%			
Voter Turnout - REPUBLICAN	33.55%			
Voter Turnout - NONPARTISAN	0.00%			

DEM UNITED STATES SENATOR

Vote For 1

	TOTAL	VOTE %		ELECTIO N DAY	MAIL VOTE	PROVISI ONAL
ALEX KHALIL	4	3.10%	<div><div></div></div>	2	2	0
CONOR LAMB	47	36.43%	<div><div></div></div>	29	18	0
MALCOLM KENYATTA	2	1.55%	<div><div></div></div>	2	0	0
JOHN FETTERMAN	73	56.59%	<div><div></div></div>	44	29	0
Write-In Totals	3	2.33%	<div><div></div></div>	3	0	0
Total Votes Cast	129	100.00%	<div><div></div></div>	80	49	0
Overvotes	1			1	0	0
Undervotes	6			6	0	0

DEM GOVERNOR

Vote For 1

	TOTAL	VOTE %		ELECTIO N DAY	MAIL VOTE	PROVISI ONAL
JOSH SHAPIRO	121	98.37%	<div><div></div></div>	73	48	0
Write-In Totals	2	1.63%	<div><div></div></div>	2	0	0
Total Votes Cast	123	100.00%	<div><div></div></div>	75	48	0
Overvotes	0			0	0	0
Undervotes	13			12	1	0

DEM LIEUTENANT GOVERNOR

Vote For 1

	TOTAL	VOTE %		ELECTIO N DAY	MAIL VOTE	PROVISI ONAL
AUSTIN DAVIS	85	68.55%	<div><div></div></div>	51	34	0
RAY SOSA	13	10.48%	<div><div></div></div>	8	5	0
BRIAN SIMS	24	19.35%	<div><div></div></div>	17	7	0
Write-In Totals	2	1.61%	<div><div></div></div>	2	0	0
Total Votes Cast	124	100.00%	<div><div></div></div>	78	46	0
Overvotes	0			0	0	0
Undervotes	12			9	3	0

New Castle 7-1

DEM REPRESENTATIVE IN CONGRESS 16TH DISTRICT

Vote For 1

	TOTAL	VOTE %		ELECTIO N DAY	MAIL VOTE	PROVISI ONAL
DAN PASTORE	15	11.45%	<div><div></div></div>	9	6	0
RICK TELESZ	115	87.79%	<div><div></div></div>	73	42	0
Write-In Totals	1	0.76%	<div><div></div></div>	1	0	0
Total Votes Cast	131	100.00%	<div><div></div></div>	83	48	0
Overvotes	0			0	0	0
Undervotes	5			4	1	0

DEM SENATOR IN THE GENERAL ASSEMBLY 50TH DISTRICT

Vote For 1

	TOTAL	VOTE %		ELECTIO N DAY	MAIL VOTE	PROVISI ONAL
RIANNA CZECH	109	98.20%	<div><div></div></div>	67	42	0
Write-In Totals	2	1.80%	<div><div></div></div>	2	0	0
Total Votes Cast	111	100.00%	<div><div></div></div>	69	42	0
Overvotes	0			0	0	0
Undervotes	25			18	7	0

DEM REPRESENTATIVE IN THE GENERAL ASSEMBLY 9TH DISTRICT

Vote For 1

	TOTAL	VOTE %		ELECTIO N DAY	MAIL VOTE	PROVISI ONAL
CHRIS SAINATO	126	96.92%	<div><div></div></div>	78	48	0
Write-In Totals	4	3.08%	<div><div></div></div>	3	1	0
Total Votes Cast	130	100.00%	<div><div></div></div>	81	49	0
Overvotes	0			0	0	0
Undervotes	6			6	0	0

DEM MEMBER OF DEMOCRATIC STATE COMMITTEE

Vote For 2

	TOTAL	VOTE %		ELECTIO N DAY	MAIL VOTE	PROVISI ONAL
MIRA LOU THOMPSON	116	92.80%	<div><div></div></div>	72	44	0
Write-In Totals	9	7.20%	<div><div></div></div>	7	2	0
Total Votes Cast	125	100.00%	<div><div></div></div>	79	46	0
Overvotes	0			0	0	0
Undervotes	147			95	52	0

DEM MEMBER OF DEMOCRATIC COUNTY COMMITTEE - MALE New Castle 7-1

Vote For 1

	TOTAL	VOTE %		ELECTIO N DAY	MAIL VOTE	PROVISI ONAL
RONALD D NIX SR	108	94.74%	<div><div></div></div>	66	42	0
Write-In Totals	6	5.26%	<div><div></div></div>	6	0	0
Total Votes Cast	114	100.00%	<div><div></div></div>	72	42	0
Overvotes	0			0	0	0
Undervotes	22			15	7	0

New Castle 7-1

DEM MEMBER OF DEMOCRATIC COUNTY COMMITTEE - FEMALE New Castle 7-1

Vote For 1

	TOTAL	VOTE %		ELECTIO N DAY	MAIL VOTE	PROVISI ONAL
CIARA K BUCK	116	96.67%	<div><div></div></div>	72	44	0
Write-In Totals	4	3.33%	<div><div></div></div>	4	0	0
Total Votes Cast	120	100.00%	<div><div></div></div>	76	44	0
Overvotes	0			0	0	0
Undervotes	16			11	5	0

REP UNITED STATES SENATOR

Vote For 1

	TOTAL	VOTE %		ELECTIO N DAY	MAIL VOTE	PROVISI ONAL
KATHY BARNETTE	16	16.16%	<div><div></div></div>	14	2	0
MEHMET OZ	50	50.51%	<div><div></div></div>	42	8	0
GEORGE BOCHETTO	0	0.00%	<div><div></div></div>	0	0	0
JEFF BARTOS	1	1.01%	<div><div></div></div>	0	1	0
DAVE MCCORMICK	25	25.25%	<div><div></div></div>	21	4	0
SEAN GALE	0	0.00%	<div><div></div></div>	0	0	0
CARLA SANDS	7	7.07%	<div><div></div></div>	5	2	0
Write-In Totals	0	0.00%	<div><div></div></div>	0	0	0
Total Votes Cast	99	100.00%	<div><div></div></div>	82	17	0
Overvotes	0			0	0	0
Undervotes	2			2	0	0

REP GOVERNOR

Vote For 1

	TOTAL	VOTE %		ELECTIO N DAY	MAIL VOTE	PROVISI ONAL
LOU BARLETTA	15	15.00%	<div><div></div></div>	12	3	0
DOUGLAS V MASTRIANO	58	58.00%	<div><div></div></div>	58	0	0
NCHE ZAMA	0	0.00%	<div><div></div></div>	0	0	0
DAVE WHITE	4	4.00%	<div><div></div></div>	1	3	0
MELISSA HART	8	8.00%	<div><div></div></div>	3	5	0
BILL MCSWAIN	11	11.00%	<div><div></div></div>	7	4	0
CHARLIE GEROW	0	0.00%	<div><div></div></div>	0	0	0
JOE GALE	2	2.00%	<div><div></div></div>	2	0	0
JAKE CORMAN	2	2.00%	<div><div></div></div>	0	2	0
Write-In Totals	0	0.00%	<div><div></div></div>	0	0	0
Total Votes Cast	100	100.00%	<div><div></div></div>	83	17	0
Overvotes	0			0	0	0
Undervotes	1			1	0	0

New Castle 7-1

REP LIEUTENANT GOVERNOR

Vote For 1

	TOTAL	VOTE %		ELECTIO N DAY	MAIL VOTE	PROVISI ONAL
CLARICE SCHILLINGER	2	2.06%	<div><div></div></div>	2	0	0
JAMES EARL JONES	2	2.06%	<div><div></div></div>	2	0	0
RICK SACCONI	9	9.28%	<div><div></div></div>	6	3	0
JOHN BROWN	0	0.00%	<div><div></div></div>	0	0	0
CHRIS FRYE	53	54.64%	<div><div></div></div>	45	8	0
JEFF COLEMAN	1	1.03%	<div><div></div></div>	0	1	0
RUSS DIAMOND	1	1.03%	<div><div></div></div>	1	0	0
CARRIE LEWIS DELROSSO	27	27.84%	<div><div></div></div>	24	3	0
TEDDY DANIELS	2	2.06%	<div><div></div></div>	1	1	0
Write-In Totals	0	0.00%	<div><div></div></div>	0	0	0
Total Votes Cast	97	100.00%	<div><div></div></div>	81	16	0
Overvotes	0			0	0	0
Undervotes	4			3	1	0

REP REPRESENTATIVE IN CONGRESS 16TH DISTRICT

Vote For 1

	TOTAL	VOTE %		ELECTIO N DAY	MAIL VOTE	PROVISI ONAL
MIKE KELLY	95	100.00%	<div><div></div></div>	80	15	0
Write-In Totals	0	0.00%	<div><div></div></div>	0	0	0
Total Votes Cast	95	100.00%	<div><div></div></div>	80	15	0
Overvotes	0			0	0	0
Undervotes	6			4	2	0

REP SENATOR IN THE GENERAL ASSEMBLY 50TH DISTRICT

Vote For 1

	TOTAL	VOTE %		ELECTIO N DAY	MAIL VOTE	PROVISI ONAL
MICHELE BROOKS	86	100.00%	<div><div></div></div>	74	12	0
Write-In Totals	0	0.00%	<div><div></div></div>	0	0	0
Total Votes Cast	86	100.00%	<div><div></div></div>	74	12	0
Overvotes	0			0	0	0
Undervotes	15			10	5	0

REP REPRESENTATIVE IN THE GENERAL ASSEMBLY 9TH DISTRICT

Vote For 1

	TOTAL	VOTE %		ELECTIO N DAY	MAIL VOTE	PROVISI ONAL
DARRYL AUDIA	15	15.31%	<div><div></div></div>	10	5	0
NICK KERIN	36	36.73%	<div><div></div></div>	29	7	0
MARLA GALLO BROWN	44	44.90%	<div><div></div></div>	39	5	0
Write-In Totals	3	3.06%	<div><div></div></div>	3	0	0
Total Votes Cast	98	100.00%	<div><div></div></div>	81	17	0
Overvotes	0			0	0	0
Undervotes	3			3	0	0

New Castle 7-1

REP MEMBER OF REPUBLICAN STATE COMMITTEE

Vote For 2

	TOTAL	VOTE %		ELECTIO N DAY	MAIL VOTE	PROVISI ONAL
SHERRY J PATTON	42	27.81%	<div><div></div></div>	33	9	0
JEANIE STEELE	31	20.53%	<div><div></div></div>	26	5	0
DALE TURNER	78	51.66%	<div><div></div></div>	65	13	0
Write-In Totals	0	0.00%	<div><div></div></div>	0	0	0
Total Votes Cast	151	100.00%	<div><div></div></div>	124	27	0
Overvotes	2			2	0	0
Undervotes	49			42	7	0

New Castle 8-1

Statistics

	TOTAL	ELECTIO N DAY	MAIL VOTE	PROVISI ONAL
Registered Voters - Total	535			
Registered Voters - DEMOCRATIC	324			
Registered Voters - REPUBLICAN	134			
Registered Voters - NONPARTISAN	77			
Ballots Cast - Total	104	72	32	0
Ballots Cast - DEMOCRATIC	74	43	31	0
Ballots Cast - REPUBLICAN	30	29	1	0
Ballots Cast - NONPARTISAN	0	0	0	0
Ballots Cast - Blank	0	0	0	0
Voter Turnout - Total	19.44%			
Voter Turnout - DEMOCRATIC	22.84%			
Voter Turnout - REPUBLICAN	22.39%			
Voter Turnout - NONPARTISAN	0.00%			

DEM UNITED STATES SENATOR

Vote For 1

	TOTAL	VOTE %	ELECTIO N DAY	MAIL VOTE	PROVISI ONAL
ALEX KHALIL	0	0.00%	0	0	0
CONOR LAMB	22	30.14%	11	11	0
MALCOLM KENYATTA	0	0.00%	0	0	0
JOHN FETTERMAN	48	65.75%	29	19	0
Write-In Totals	3	4.11%	3	0	0
Total Votes Cast	73	100.00%	43	30	0
Overvotes	0		0	0	0
Undervotes	1		0	1	0

DEM GOVERNOR

Vote For 1

	TOTAL	VOTE %	ELECTIO N DAY	MAIL VOTE	PROVISI ONAL
JOSH SHAPIRO	66	91.67%	36	30	0
Write-In Totals	6	8.33%	5	1	0
Total Votes Cast	72	100.00%	41	31	0
Overvotes	0		0	0	0
Undervotes	2		2	0	0

DEM LIEUTENANT GOVERNOR

Vote For 1

	TOTAL	VOTE %	ELECTIO N DAY	MAIL VOTE	PROVISI ONAL
AUSTIN DAVIS	47	66.20%	22	25	0
RAY SOSA	12	16.90%	10	2	0
BRIAN SIMS	5	7.04%	4	1	0
Write-In Totals	7	9.86%	5	2	0
Total Votes Cast	71	100.00%	41	30	0
Overvotes	0		0	0	0
Undervotes	3		2	1	0

New Castle 8-1

DEM REPRESENTATIVE IN CONGRESS 16TH DISTRICT

Vote For 1

	TOTAL	VOTE %	ELECTIO N DAY	MAIL VOTE	PROVISI ONAL
DAN PASTORE	6	8.45% <div><div></div></div>	3	3	0
RICK TELESZ	61	85.92% <div><div></div></div>	33	28	0
Write-In Totals	4	5.63% <div><div></div></div>	4	0	0
Total Votes Cast	71	100.00% <div><div></div></div>	40	31	0
Overvotes	0		0	0	0
Undervotes	3		3	0	0

DEM SENATOR IN THE GENERAL ASSEMBLY 50TH DISTRICT

Vote For 1

	TOTAL	VOTE %	ELECTIO N DAY	MAIL VOTE	PROVISI ONAL
RIANNA CZECH	61	92.42% <div><div></div></div>	33	28	0
Write-In Totals	5	7.58% <div><div></div></div>	5	0	0
Total Votes Cast	66	100.00% <div><div></div></div>	38	28	0
Overvotes	0		0	0	0
Undervotes	8		5	3	0

DEM REPRESENTATIVE IN THE GENERAL ASSEMBLY 9TH DISTRICT

Vote For 1

	TOTAL	VOTE %	ELECTIO N DAY	MAIL VOTE	PROVISI ONAL
CHRIS SAINATO	69	94.52% <div><div></div></div>	39	30	0
Write-In Totals	4	5.48% <div><div></div></div>	3	1	0
Total Votes Cast	73	100.00% <div><div></div></div>	42	31	0
Overvotes	0		0	0	0
Undervotes	1		1	0	0

DEM MEMBER OF DEMOCRATIC STATE COMMITTEE

Vote For 2

	TOTAL	VOTE %	ELECTIO N DAY	MAIL VOTE	PROVISI ONAL
MIRA LOU THOMPSON	61	91.04% <div><div></div></div>	31	30	0
Write-In Totals	6	8.96% <div><div></div></div>	6	0	0
Total Votes Cast	67	100.00% <div><div></div></div>	37	30	0
Overvotes	2		2	0	0
Undervotes	79		47	32	0

DEM MEMBER OF DEMOCRATIC COUNTY COMMITTEE - MALE New Castle 8-1

Vote For 1

	TOTAL	VOTE %	ELECTIO N DAY	MAIL VOTE	PROVISI ONAL
Write-In Totals	4	100.00% <div><div></div></div>	4	0	0
Total Votes Cast	4	100.00% <div><div></div></div>	4	0	0
Overvotes	0		0	0	0
Undervotes	70		39	31	0

New Castle 8-1

DEM MEMBER OF DEMOCRATIC COUNTY COMMITTEE - FEMALE New Castle 8-1

Vote For 1

	TOTAL	VOTE %		ELECTIO N DAY	MAIL VOTE	PROVISI ONAL
Write-In Totals	8	100.00%	<div><div></div></div>	8	0	0
Total Votes Cast	8	100.00%	<div><div></div></div>	8	0	0
Overvotes	0			0	0	0
Undervotes	66			35	31	0

REP UNITED STATES SENATOR

Vote For 1

	TOTAL	VOTE %		ELECTIO N DAY	MAIL VOTE	PROVISI ONAL
KATHY BARNETTE	8	26.67%	<div><div></div></div>	8	0	0
MEHMET OZ	11	36.67%	<div><div></div></div>	10	1	0
GEORGE BOCHETTO	1	3.33%	<div><div></div></div>	1	0	0
JEFF BARTOS	0	0.00%	<div><div></div></div>	0	0	0
DAVE MCCORMICK	8	26.67%	<div><div></div></div>	8	0	0
SEAN GALE	0	0.00%	<div><div></div></div>	0	0	0
CARLA SANDS	2	6.67%	<div><div></div></div>	2	0	0
Write-In Totals	0	0.00%	<div><div></div></div>	0	0	0
Total Votes Cast	30	100.00%	<div><div></div></div>	29	1	0
Overvotes	0			0	0	0
Undervotes	0			0	0	0

REP GOVERNOR

Vote For 1

	TOTAL	VOTE %		ELECTIO N DAY	MAIL VOTE	PROVISI ONAL
LOU BARLETTA	4	13.33%	<div><div></div></div>	4	0	0
DOUGLAS V MASTRIANO	13	43.33%	<div><div></div></div>	13	0	0
NCHE ZAMA	0	0.00%	<div><div></div></div>	0	0	0
DAVE WHITE	3	10.00%	<div><div></div></div>	3	0	0
MELISSA HART	5	16.67%	<div><div></div></div>	5	0	0
BILL MCSWAIN	4	13.33%	<div><div></div></div>	3	1	0
CHARLIE GEROW	1	3.33%	<div><div></div></div>	1	0	0
JOE GALE	0	0.00%	<div><div></div></div>	0	0	0
JAKE CORMAN	0	0.00%	<div><div></div></div>	0	0	0
Write-In Totals	0	0.00%	<div><div></div></div>	0	0	0
Total Votes Cast	30	100.00%	<div><div></div></div>	29	1	0
Overvotes	0			0	0	0
Undervotes	0			0	0	0

New Castle 8-1

REP LIEUTENANT GOVERNOR

Vote For 1

	TOTAL	VOTE %		ELECTIO N DAY	MAIL VOTE	PROVISI ONAL
CLARICE SCHILLINGER	0	0.00%	<div></div>	0	0	0
JAMES EARL JONES	3	10.00%	<div></div>	3	0	0
RICK SACCONI	2	6.67%	<div></div>	2	0	0
JOHN BROWN	2	6.67%	<div></div>	2	0	0
CHRIS FRYE	14	46.67%	<div></div>	13	1	0
JEFF COLEMAN	0	0.00%	<div></div>	0	0	0
RUSS DIAMOND	0	0.00%	<div></div>	0	0	0
CARRIE LEWIS DELROSSO	8	26.67%	<div></div>	8	0	0
TEDDY DANIELS	1	3.33%	<div></div>	1	0	0
Write-In Totals	0	0.00%	<div></div>	0	0	0
Total Votes Cast	30	100.00%	<div></div>	29	1	0
Overvotes	0			0	0	0
Undervotes	0			0	0	0

REP REPRESENTATIVE IN CONGRESS 16TH DISTRICT

Vote For 1

	TOTAL	VOTE %		ELECTIO N DAY	MAIL VOTE	PROVISI ONAL
MIKE KELLY	29	100.00%	<div></div>	28	1	0
Write-In Totals	0	0.00%	<div></div>	0	0	0
Total Votes Cast	29	100.00%	<div></div>	28	1	0
Overvotes	0			0	0	0
Undervotes	1			1	0	0

REP SENATOR IN THE GENERAL ASSEMBLY 50TH DISTRICT

Vote For 1

	TOTAL	VOTE %		ELECTIO N DAY	MAIL VOTE	PROVISI ONAL
MICHELE BROOKS	26	100.00%	<div></div>	25	1	0
Write-In Totals	0	0.00%	<div></div>	0	0	0
Total Votes Cast	26	100.00%	<div></div>	25	1	0
Overvotes	0			0	0	0
Undervotes	4			4	0	0

REP REPRESENTATIVE IN THE GENERAL ASSEMBLY 9TH DISTRICT

Vote For 1

	TOTAL	VOTE %		ELECTIO N DAY	MAIL VOTE	PROVISI ONAL
DARRYL AUDIA	8	26.67%	<div></div>	8	0	0
NICK KERIN	9	30.00%	<div></div>	9	0	0
MARLA GALLO BROWN	13	43.33%	<div></div>	12	1	0
Write-In Totals	0	0.00%	<div></div>	0	0	0
Total Votes Cast	30	100.00%	<div></div>	29	1	0
Overvotes	0			0	0	0
Undervotes	0			0	0	0

New Castle 8-1

REP MEMBER OF REPUBLICAN STATE COMMITTEE

Vote For 2

	TOTAL	VOTE %		ELECTIO N DAY	MAIL VOTE	PROVISI ONAL
SHERRY J PATTON	10	23.81%	<div><div></div></div>	9	1	0
JEANIE STEELE	13	30.95%	<div><div></div></div>	13	0	0
DALE TURNER	19	45.24%	<div><div></div></div>	19	0	0
Write-In Totals	0	0.00%	<div><div></div></div>	0	0	0
Total Votes Cast	42	100.00%	<div><div></div></div>	41	1	0
Overvotes	0			0	0	0
Undervotes	18			17	1	0

Bessemer Boro

Statistics

	TOTAL	ELECTIO N DAY	MAIL VOTE	PROVISI ONAL
Registered Voters - Total	682			
Registered Voters - DEMOCRATIC	283			
Registered Voters - REPUBLICAN	324			
Registered Voters - NONPARTISAN	75			
Ballots Cast - Total	226	171	55	0
Ballots Cast - DEMOCRATIC	94	57	37	0
Ballots Cast - REPUBLICAN	132	114	18	0
Ballots Cast - NONPARTISAN	0	0	0	0
Ballots Cast - Blank	0	0	0	0
Voter Turnout - Total	33.14%			
Voter Turnout - DEMOCRATIC	33.22%			
Voter Turnout - REPUBLICAN	40.74%			
Voter Turnout - NONPARTISAN	0.00%			

DEM UNITED STATES SENATOR

Vote For 1

	TOTAL	VOTE %	ELECTIO N DAY	MAIL VOTE	PROVISI ONAL
ALEX KHALIL	4	4.49% <div><div></div></div>	1	3	0
CONOR LAMB	32	35.96% <div><div></div></div>	14	18	0
MALCOLM KENYATTA	2	2.25% <div><div></div></div>	1	1	0
JOHN FETTERMAN	51	57.30% <div><div></div></div>	36	15	0
Write-In Totals	0	0.00% <div><div></div></div>	0	0	0
Total Votes Cast	89	100.00% <div><div></div></div>	52	37	0
Overvotes	1		1	0	0
Undervotes	4		4	0	0

DEM GOVERNOR

Vote For 1

	TOTAL	VOTE %	ELECTIO N DAY	MAIL VOTE	PROVISI ONAL
JOSH SHAPIRO	84	98.82% <div><div></div></div>	48	36	0
Write-In Totals	1	1.18% <div><div></div></div>	0	1	0
Total Votes Cast	85	100.00% <div><div></div></div>	48	37	0
Overvotes	0		0	0	0
Undervotes	9		9	0	0

DEM LIEUTENANT GOVERNOR

Vote For 1

	TOTAL	VOTE %	ELECTIO N DAY	MAIL VOTE	PROVISI ONAL
AUSTIN DAVIS	66	75.86% <div><div></div></div>	41	25	0
RAY SOSA	16	18.39% <div><div></div></div>	6	10	0
BRIAN SIMS	4	4.60% <div><div></div></div>	3	1	0
Write-In Totals	1	1.15% <div><div></div></div>	0	1	0
Total Votes Cast	87	100.00% <div><div></div></div>	50	37	0
Overvotes	0		0	0	0
Undervotes	7		7	0	0

Bessemer Boro

DEM REPRESENTATIVE IN CONGRESS 16TH DISTRICT

Vote For 1

	TOTAL	VOTE %		ELECTIO N DAY	MAIL VOTE	PROVISI ONAL
DAN PASTORE	12	13.04%	<div><div></div></div>	6	6	0
RICK TELESZ	79	85.87%	<div><div></div></div>	48	31	0
Write-In Totals	1	1.09%	<div><div></div></div>	1	0	0
Total Votes Cast	92	100.00%	<div><div></div></div>	55	37	0
Overvotes	0			0	0	0
Undervotes	2			2	0	0

DEM SENATOR IN THE GENERAL ASSEMBLY 50TH DISTRICT

Vote For 1

	TOTAL	VOTE %		ELECTIO N DAY	MAIL VOTE	PROVISI ONAL
RIANNA CZECH	77	98.72%	<div><div></div></div>	44	33	0
Write-In Totals	1	1.28%	<div><div></div></div>	0	1	0
Total Votes Cast	78	100.00%	<div><div></div></div>	44	34	0
Overvotes	0			0	0	0
Undervotes	16			13	3	0

DEM REPRESENTATIVE IN THE GENERAL ASSEMBLY 9TH DISTRICT

Vote For 1

	TOTAL	VOTE %		ELECTIO N DAY	MAIL VOTE	PROVISI ONAL
CHRIS SAINATO	87	94.57%	<div><div></div></div>	52	35	0
Write-In Totals	5	5.43%	<div><div></div></div>	3	2	0
Total Votes Cast	92	100.00%	<div><div></div></div>	55	37	0
Overvotes	0			0	0	0
Undervotes	2			2	0	0

DEM MEMBER OF DEMOCRATIC STATE COMMITTEE

Vote For 2

	TOTAL	VOTE %		ELECTIO N DAY	MAIL VOTE	PROVISI ONAL
MIRA LOU THOMPSON	88	93.62%	<div><div></div></div>	53	35	0
Write-In Totals	6	6.38%	<div><div></div></div>	1	5	0
Total Votes Cast	94	100.00%	<div><div></div></div>	54	40	0
Overvotes	0			0	0	0
Undervotes	94			60	34	0

DEM MEMBER OF DEMOCRATIC COUNTY COMMITTEE - MALE Bessemer Boro

Vote For 1

	TOTAL	VOTE %		ELECTIO N DAY	MAIL VOTE	PROVISI ONAL
Write-In Totals	12	100.00%	<div><div></div></div>	4	8	0
Total Votes Cast	12	100.00%	<div><div></div></div>	4	8	0
Overvotes	0			0	0	0
Undervotes	82			53	29	0

Bessemer Boro

DEM MEMBER OF DEMOCRATIC COUNTY COMMITTEE - FEMALE Bessemer Boro

Vote For 1

	TOTAL	VOTE %		ELECTIO N DAY	MAIL VOTE	PROVISI ONAL
Write-In Totals	8	100.00%	<div><div></div></div>	4	4	0
Total Votes Cast	8	100.00%	<div><div></div></div>	4	4	0
Overvotes	0			0	0	0
Undervotes	86			53	33	0

REP UNITED STATES SENATOR

Vote For 1

	TOTAL	VOTE %		ELECTIO N DAY	MAIL VOTE	PROVISI ONAL
KATHY BARNETTE	21	16.54%	<div><div></div></div>	20	1	0
MEHMET OZ	50	39.37%	<div><div></div></div>	44	6	0
GEORGE BOCHETTO	1	0.79%	<div><div></div></div>	1	0	0
JEFF BARTOS	1	0.79%	<div><div></div></div>	1	0	0
DAVE MCCORMICK	44	34.65%	<div><div></div></div>	35	9	0
SEAN GALE	3	2.36%	<div><div></div></div>	3	0	0
CARLA SANDS	6	4.72%	<div><div></div></div>	6	0	0
Write-In Totals	1	0.79%	<div><div></div></div>	1	0	0
Total Votes Cast	127	100.00%	<div><div></div></div>	111	16	0
Overvotes	0			0	0	0
Undervotes	5			3	2	0

REP GOVERNOR

Vote For 1

	TOTAL	VOTE %		ELECTIO N DAY	MAIL VOTE	PROVISI ONAL
LOU BARLETTA	14	10.94%	<div><div></div></div>	14	0	0
DOUGLAS V MASTRIANO	57	44.53%	<div><div></div></div>	54	3	0
NCHE ZAMA	0	0.00%	<div><div></div></div>	0	0	0
DAVE WHITE	6	4.69%	<div><div></div></div>	6	0	0
MELISSA HART	24	18.75%	<div><div></div></div>	18	6	0
BILL MCSWAIN	22	17.19%	<div><div></div></div>	16	6	0
CHARLIE GEROW	0	0.00%	<div><div></div></div>	0	0	0
JOE GALE	2	1.56%	<div><div></div></div>	2	0	0
JAKE CORMAN	2	1.56%	<div><div></div></div>	1	1	0
Write-In Totals	1	0.78%	<div><div></div></div>	1	0	0
Total Votes Cast	128	100.00%	<div><div></div></div>	112	16	0
Overvotes	0			0	0	0
Undervotes	4			2	2	0

Bessemer Boro

REP LIEUTENANT GOVERNOR

Vote For 1

	TOTAL	VOTE %		ELECTIO N DAY	MAIL VOTE	PROVISI ONAL
CLARICE SCHILLINGER	0	0.00%	<div></div>	0	0	0
JAMES EARL JONES	7	5.88%	<div></div>	7	0	0
RICK SACCONI	12	10.08%	<div></div>	8	4	0
JOHN BROWN	3	2.52%	<div></div>	3	0	0
CHRIS FRYE	64	53.78%	<div></div>	55	9	0
JEFF COLEMAN	0	0.00%	<div></div>	0	0	0
RUSS DIAMOND	0	0.00%	<div></div>	0	0	0
CARRIE LEWIS DELROSSO	21	17.65%	<div></div>	16	5	0
TEDDY DANIELS	12	10.08%	<div></div>	12	0	0
Write-In Totals	0	0.00%	<div></div>	0	0	0
Total Votes Cast	119	100.00%	<div></div>	101	18	0
Overvotes	0			0	0	0
Undervotes	13			13	0	0

REP REPRESENTATIVE IN CONGRESS 16TH DISTRICT

Vote For 1

	TOTAL	VOTE %		ELECTIO N DAY	MAIL VOTE	PROVISI ONAL
MIKE KELLY	108	98.18%	<div></div>	93	15	0
Write-In Totals	2	1.82%	<div></div>	2	0	0
Total Votes Cast	110	100.00%	<div></div>	95	15	0
Overvotes	0			0	0	0
Undervotes	22			19	3	0

REP SENATOR IN THE GENERAL ASSEMBLY 50TH DISTRICT

Vote For 1

	TOTAL	VOTE %		ELECTIO N DAY	MAIL VOTE	PROVISI ONAL
MICHELE BROOKS	103	100.00%	<div></div>	88	15	0
Write-In Totals	0	0.00%	<div></div>	0	0	0
Total Votes Cast	103	100.00%	<div></div>	88	15	0
Overvotes	0			0	0	0
Undervotes	29			26	3	0

REP REPRESENTATIVE IN THE GENERAL ASSEMBLY 9TH DISTRICT

Vote For 1

	TOTAL	VOTE %		ELECTIO N DAY	MAIL VOTE	PROVISI ONAL
DARRYL AUDIA	7	5.47%	<div></div>	7	0	0
NICK KERIN	22	17.19%	<div></div>	19	3	0
MARLA GALLO BROWN	98	76.56%	<div></div>	83	15	0
Write-In Totals	1	0.78%	<div></div>	1	0	0
Total Votes Cast	128	100.00%	<div></div>	110	18	0
Overvotes	0			0	0	0
Undervotes	4			4	0	0

Bessemer Boro

REP MEMBER OF REPUBLICAN STATE COMMITTEE

Vote For 2

	TOTAL	VOTE %		ELECTIO N DAY	MAIL VOTE	PROVISI ONAL
SHERRY J PATTON	107	54.59%	<div><div></div></div>	92	15	0
JEANIE STEELE	14	7.14%	<div><div></div></div>	14	0	0
DALE TURNER	75	38.27%	<div><div></div></div>	66	9	0
Write-In Totals	0	0.00%	<div><div></div></div>	0	0	0
Total Votes Cast	196	100.00%	<div><div></div></div>	172	24	0
Overvotes	0			0	0	0
Undervotes	68			56	12	0

Ellport Boro

Statistics

	TOTAL	ELECTIO N DAY	MAIL VOTE	PROVISI ONAL
Registered Voters - Total	740			
Registered Voters - DEMOCRATIC	327			
Registered Voters - REPUBLICAN	319			
Registered Voters - NONPARTISAN	94			
Ballots Cast - Total	263	209	54	0
Ballots Cast - DEMOCRATIC	131	89	42	0
Ballots Cast - REPUBLICAN	132	120	12	0
Ballots Cast - NONPARTISAN	0	0	0	0
Ballots Cast - Blank	0	0	0	0
Voter Turnout - Total	35.54%			
Voter Turnout - DEMOCRATIC	40.06%			
Voter Turnout - REPUBLICAN	41.38%			
Voter Turnout - NONPARTISAN	0.00%			

DEM UNITED STATES SENATOR

Vote For 1

	TOTAL	VOTE %		ELECTIO N DAY	MAIL VOTE	PROVISI ONAL
ALEX KHALIL	2	1.53%	<div><div></div></div>	2	0	0
CONOR LAMB	56	42.75%	<div><div></div></div>	32	24	0
MALCOLM KENYATTA	1	0.76%	<div><div></div></div>	1	0	0
JOHN FETTERMAN	66	50.38%	<div><div></div></div>	48	18	0
Write-In Totals	6	4.58%	<div><div></div></div>	6	0	0
Total Votes Cast	131	100.00%	<div><div></div></div>	89	42	0
Overvotes	0			0	0	0
Undervotes	0			0	0	0

DEM GOVERNOR

Vote For 1

	TOTAL	VOTE %		ELECTIO N DAY	MAIL VOTE	PROVISI ONAL
JOSH SHAPIRO	115	92.00%	<div><div></div></div>	75	40	0
Write-In Totals	10	8.00%	<div><div></div></div>	9	1	0
Total Votes Cast	125	100.00%	<div><div></div></div>	84	41	0
Overvotes	1			1	0	0
Undervotes	5			4	1	0

DEM LIEUTENANT GOVERNOR

Vote For 1

	TOTAL	VOTE %		ELECTIO N DAY	MAIL VOTE	PROVISI ONAL
AUSTIN DAVIS	94	81.03%	<div><div></div></div>	62	32	0
RAY SOSA	2	1.72%	<div><div></div></div>	2	0	0
BRIAN SIMS	14	12.07%	<div><div></div></div>	10	4	0
Write-In Totals	6	5.17%	<div><div></div></div>	6	0	0
Total Votes Cast	116	100.00%	<div><div></div></div>	80	36	0
Overvotes	0			0	0	0
Undervotes	15			9	6	0

Ellport Boro

DEM REPRESENTATIVE IN CONGRESS 16TH DISTRICT

Vote For 1

	TOTAL	VOTE %		ELECTIO N DAY	MAIL VOTE	PROVISI ONAL
DAN PASTORE	14	11.38%	<div><div></div></div>	10	4	0
RICK TELESZ	102	82.93%	<div><div></div></div>	66	36	0
Write-In Totals	7	5.69%	<div><div></div></div>	7	0	0
Total Votes Cast	123	100.00%	<div><div></div></div>	83	40	0
Overvotes	0			0	0	0
Undervotes	8			6	2	0

DEM REPRESENTATIVE IN THE GENERAL ASSEMBLY 8TH DISTRICT

Vote For 1

	TOTAL	VOTE %		ELECTIO N DAY	MAIL VOTE	PROVISI ONAL
Write-In Totals	17	100.00%	<div><div></div></div>	14	3	0
Total Votes Cast	17	100.00%	<div><div></div></div>	14	3	0
Overvotes	0			0	0	0
Undervotes	114			75	39	0

DEM MEMBER OF DEMOCRATIC STATE COMMITTEE

Vote For 2

	TOTAL	VOTE %		ELECTIO N DAY	MAIL VOTE	PROVISI ONAL
MIRA LOU THOMPSON	105	89.74%	<div><div></div></div>	68	37	0
Write-In Totals	12	10.26%	<div><div></div></div>	12	0	0
Total Votes Cast	117	100.00%	<div><div></div></div>	80	37	0
Overvotes	0			0	0	0
Undervotes	145			98	47	0

DEM MEMBER OF DEMOCRATIC COUNTY COMMITTEE - MALE Ellport Boro

Vote For 1

	TOTAL	VOTE %		ELECTIO N DAY	MAIL VOTE	PROVISI ONAL
Write-In Totals	12	100.00%	<div><div></div></div>	12	0	0
Total Votes Cast	12	100.00%	<div><div></div></div>	12	0	0
Overvotes	0			0	0	0
Undervotes	119			77	42	0

DEM MEMBER OF DEMOCRATIC COUNTY COMMITTEE - FEMALE Ellport Boro

Vote For 1

	TOTAL	VOTE %		ELECTIO N DAY	MAIL VOTE	PROVISI ONAL
Write-In Totals	7	100.00%	<div><div></div></div>	6	1	0
Total Votes Cast	7	100.00%	<div><div></div></div>	6	1	0
Overvotes	0			0	0	0
Undervotes	124			83	41	0

Ellport Boro

REP UNITED STATES SENATOR

Vote For 1

	TOTAL	VOTE %		ELECTIO N DAY	MAIL VOTE	PROVISI ONAL
KATHY BARNETTE	35	26.92%	<div><div></div></div>	34	1	0
MEHMET OZ	38	29.23%	<div><div></div></div>	34	4	0
GEORGE BOCHETTO	1	0.77%	<div><div></div></div>	1	0	0
JEFF BARTOS	3	2.31%	<div><div></div></div>	3	0	0
DAVE MCCORMICK	43	33.08%	<div><div></div></div>	37	6	0
SEAN GALE	1	0.77%	<div><div></div></div>	0	1	0
CARLA SANDS	6	4.62%	<div><div></div></div>	6	0	0
Write-In Totals	3	2.31%	<div><div></div></div>	3	0	0
Total Votes Cast	130	100.00%	<div><div></div></div>	118	12	0
Overvotes	0			0	0	0
Undervotes	2			2	0	0

REP GOVERNOR

Vote For 1

	TOTAL	VOTE %		ELECTIO N DAY	MAIL VOTE	PROVISI ONAL
LOU BARLETTA	20	15.38%	<div><div></div></div>	20	0	0
DOUGLAS V MASTRIANO	60	46.15%	<div><div></div></div>	59	1	0
NCHE ZAMA	0	0.00%	<div><div></div></div>	0	0	0
DAVE WHITE	12	9.23%	<div><div></div></div>	9	3	0
MELISSA HART	15	11.54%	<div><div></div></div>	12	3	0
BILL MCSWAIN	17	13.08%	<div><div></div></div>	13	4	0
CHARLIE GEROW	0	0.00%	<div><div></div></div>	0	0	0
JOE GALE	1	0.77%	<div><div></div></div>	0	1	0
JAKE CORMAN	2	1.54%	<div><div></div></div>	2	0	0
Write-In Totals	3	2.31%	<div><div></div></div>	3	0	0
Total Votes Cast	130	100.00%	<div><div></div></div>	118	12	0
Overvotes	0			0	0	0
Undervotes	2			2	0	0

Ellport Boro

REP LIEUTENANT GOVERNOR

Vote For 1

	TOTAL	VOTE %		ELECTIO N DAY	MAIL VOTE	PROVISI ONAL
CLARICE SCHILLINGER	5	4.03%	<div><div></div></div>	5	0	0
JAMES EARL JONES	4	3.23%	<div><div></div></div>	4	0	0
RICK SACCONI	12	9.68%	<div><div></div></div>	10	2	0
JOHN BROWN	0	0.00%	<div><div></div></div>	0	0	0
CHRIS FRYE	53	42.74%	<div><div></div></div>	44	9	0
JEFF COLEMAN	1	0.81%	<div><div></div></div>	1	0	0
RUSS DIAMOND	2	1.61%	<div><div></div></div>	2	0	0
CARRIE LEWIS DELROSSO	35	28.23%	<div><div></div></div>	34	1	0
TEDDY DANIELS	9	7.26%	<div><div></div></div>	9	0	0
Write-In Totals	3	2.42%	<div><div></div></div>	3	0	0
Total Votes Cast	124	100.00%	<div><div></div></div>	112	12	0
Overvotes	0			0	0	0
Undervotes	8			8	0	0

REP REPRESENTATIVE IN CONGRESS 16TH DISTRICT

Vote For 1

	TOTAL	VOTE %		ELECTIO N DAY	MAIL VOTE	PROVISI ONAL
MIKE KELLY	113	96.58%	<div><div></div></div>	101	12	0
Write-In Totals	4	3.42%	<div><div></div></div>	4	0	0
Total Votes Cast	117	100.00%	<div><div></div></div>	105	12	0
Overvotes	0			0	0	0
Undervotes	15			15	0	0

REP REPRESENTATIVE IN THE GENERAL ASSEMBLY 8TH DISTRICT

Vote For 1

	TOTAL	VOTE %		ELECTIO N DAY	MAIL VOTE	PROVISI ONAL
JOHN L KENNEDY	13	9.92%	<div><div></div></div>	11	2	0
ERIC O DITULLIO	5	3.82%	<div><div></div></div>	5	0	0
AARON BERNSTINE	111	84.73%	<div><div></div></div>	101	10	0
Write-In Totals	2	1.53%	<div><div></div></div>	2	0	0
Total Votes Cast	131	100.00%	<div><div></div></div>	119	12	0
Overvotes	0			0	0	0
Undervotes	1			1	0	0

Ellport Boro

REP MEMBER OF REPUBLICAN STATE COMMITTEE

Vote For 2

	TOTAL	VOTE %		ELECTIO N DAY	MAIL VOTE	PROVISI ONAL
SHERRY J PATTON	62	28.97%	<div><div></div></div>	56	6	0
JEANIE STEELE	42	19.63%	<div><div></div></div>	36	6	0
DALE TURNER	108	50.47%	<div><div></div></div>	97	11	0
Write-In Totals	2	0.93%	<div><div></div></div>	2	0	0
Total Votes Cast	214	100.00%	<div><div></div></div>	191	23	0
Overvotes	0			0	0	0
Undervotes	50			49	1	0

Ellwood City Boro 1-1

Statistics

	TOTAL	ELECTIO N DAY	MAIL VOTE	PROVISI ONAL
Registered Voters - Total	628			
Registered Voters - DEMOCRATIC	273			
Registered Voters - REPUBLICAN	245			
Registered Voters - NONPARTISAN	110			
Ballots Cast - Total	139	109	30	0
Ballots Cast - DEMOCRATIC	79	55	24	0
Ballots Cast - REPUBLICAN	60	54	6	0
Ballots Cast - NONPARTISAN	0	0	0	0
Ballots Cast - Blank	0	0	0	0
Voter Turnout - Total	22.13%			
Voter Turnout - DEMOCRATIC	28.94%			
Voter Turnout - REPUBLICAN	24.49%			
Voter Turnout - NONPARTISAN	0.00%			

DEM UNITED STATES SENATOR

Vote For 1

	TOTAL	VOTE %	ELECTIO N DAY	MAIL VOTE	PROVISI ONAL
ALEX KHALIL	0	0.00%	0	0	0
CONOR LAMB	27	34.62%	15	12	0
MALCOLM KENYATTA	0	0.00%	0	0	0
JOHN FETTERMAN	49	62.82%	37	12	0
Write-In Totals	2	2.56%	2	0	0
Total Votes Cast	78	100.00%	54	24	0
Overvotes	0		0	0	0
Undervotes	1		1	0	0

DEM GOVERNOR

Vote For 1

	TOTAL	VOTE %	ELECTIO N DAY	MAIL VOTE	PROVISI ONAL
JOSH SHAPIRO	73	98.65%	50	23	0
Write-In Totals	1	1.35%	1	0	0
Total Votes Cast	74	100.00%	51	23	0
Overvotes	0		0	0	0
Undervotes	5		4	1	0

DEM LIEUTENANT GOVERNOR

Vote For 1

	TOTAL	VOTE %	ELECTIO N DAY	MAIL VOTE	PROVISI ONAL
AUSTIN DAVIS	60	82.19%	39	21	0
RAY SOSA	4	5.48%	4	0	0
BRIAN SIMS	8	10.96%	7	1	0
Write-In Totals	1	1.37%	1	0	0
Total Votes Cast	73	100.00%	51	22	0
Overvotes	0		0	0	0
Undervotes	6		4	2	0

Ellwood City Boro 1-1

DEM REPRESENTATIVE IN CONGRESS 16TH DISTRICT

Vote For 1

	TOTAL	VOTE %	ELECTIO N DAY	MAIL VOTE	PROVISI ONAL
DAN PASTORE	5	6.67% <div><div></div></div>	4	1	0
RICK TELESZ	69	92.00% <div><div></div></div>	49	20	0
Write-In Totals	1	1.33% <div><div></div></div>	1	0	0
Total Votes Cast	75	100.00% <div><div></div></div>	54	21	0
Overvotes	0		0	0	0
Undervotes	4		1	3	0

DEM REPRESENTATIVE IN THE GENERAL ASSEMBLY 8TH DISTRICT

Vote For 1

	TOTAL	VOTE %	ELECTIO N DAY	MAIL VOTE	PROVISI ONAL
Write-In Totals	2	100.00% <div><div></div></div>	2	0	0
Total Votes Cast	2	100.00% <div><div></div></div>	2	0	0
Overvotes	0		0	0	0
Undervotes	77		53	24	0

DEM MEMBER OF DEMOCRATIC STATE COMMITTEE

Vote For 2

	TOTAL	VOTE %	ELECTIO N DAY	MAIL VOTE	PROVISI ONAL
MIRA LOU THOMPSON	69	98.57% <div><div></div></div>	49	20	0
Write-In Totals	1	1.43% <div><div></div></div>	1	0	0
Total Votes Cast	70	100.00% <div><div></div></div>	50	20	0
Overvotes	0		0	0	0
Undervotes	88		60	28	0

DEM MEMBER OF DEMOCRATIC COUNTY COMMITTEE - MALE Ellwood City Boro 1-1

Vote For 1

	TOTAL	VOTE %	ELECTIO N DAY	MAIL VOTE	PROVISI ONAL
Write-In Totals	1	100.00% <div><div></div></div>	1	0	0
Total Votes Cast	1	100.00% <div><div></div></div>	1	0	0
Overvotes	0		0	0	0
Undervotes	78		54	24	0

DEM MEMBER OF DEMOCRATIC COUNTY COMMITTEE - FEMALE Ellwood City Boro 1-1

Vote For 1

	TOTAL	VOTE %	ELECTIO N DAY	MAIL VOTE	PROVISI ONAL
Write-In Totals	3	100.00% <div><div></div></div>	3	0	0
Total Votes Cast	3	100.00% <div><div></div></div>	3	0	0
Overvotes	0		0	0	0
Undervotes	76		52	24	0

Ellwood City Boro 1-1

REP UNITED STATES SENATOR

Vote For 1

	TOTAL	VOTE %		ELECTIO N DAY	MAIL VOTE	PROVISI ONAL
KATHY BARNETTE	12	20.00%	<div><div></div></div>	11	1	0
MEHMET OZ	23	38.33%	<div><div></div></div>	21	2	0
GEORGE BOCHETTO	2	3.33%	<div><div></div></div>	1	1	0
JEFF BARTOS	4	6.67%	<div><div></div></div>	4	0	0
DAVE MCCORMICK	17	28.33%	<div><div></div></div>	15	2	0
SEAN GALE	1	1.67%	<div><div></div></div>	1	0	0
CARLA SANDS	1	1.67%	<div><div></div></div>	1	0	0
Write-In Totals	0	0.00%	<div><div></div></div>	0	0	0
Total Votes Cast	60	100.00%	<div><div></div></div>	54	6	0
Overvotes	0			0	0	0
Undervotes	0			0	0	0

REP GOVERNOR

Vote For 1

	TOTAL	VOTE %		ELECTIO N DAY	MAIL VOTE	PROVISI ONAL
LOU BARLETTA	7	11.67%	<div><div></div></div>	7	0	0
DOUGLAS V MASTRIANO	28	46.67%	<div><div></div></div>	27	1	0
NCHE ZAMA	0	0.00%	<div><div></div></div>	0	0	0
DAVE WHITE	1	1.67%	<div><div></div></div>	1	0	0
MELISSA HART	14	23.33%	<div><div></div></div>	11	3	0
BILL MCSWAIN	8	13.33%	<div><div></div></div>	6	2	0
CHARLIE GEROW	0	0.00%	<div><div></div></div>	0	0	0
JOE GALE	0	0.00%	<div><div></div></div>	0	0	0
JAKE CORMAN	2	3.33%	<div><div></div></div>	2	0	0
Write-In Totals	0	0.00%	<div><div></div></div>	0	0	0
Total Votes Cast	60	100.00%	<div><div></div></div>	54	6	0
Overvotes	0			0	0	0
Undervotes	0			0	0	0

Ellwood City Boro 1-1

REP LIEUTENANT GOVERNOR

Vote For 1

	TOTAL	VOTE %		ELECTIO N DAY	MAIL VOTE	PROVISI ONAL
CLARICE SCHILLINGER	2	3.33%	<div><div></div></div>	2	0	0
JAMES EARL JONES	1	1.67%	<div><div></div></div>	1	0	0
RICK SACCONI	8	13.33%	<div><div></div></div>	7	1	0
JOHN BROWN	1	1.67%	<div><div></div></div>	1	0	0
CHRIS FRYE	22	36.67%	<div><div></div></div>	19	3	0
JEFF COLEMAN	2	3.33%	<div><div></div></div>	2	0	0
RUSS DIAMOND	4	6.67%	<div><div></div></div>	4	0	0
CARRIE LEWIS DELROSSO	14	23.33%	<div><div></div></div>	12	2	0
TEDDY DANIELS	6	10.00%	<div><div></div></div>	6	0	0
Write-In Totals	0	0.00%	<div><div></div></div>	0	0	0
Total Votes Cast	60	100.00%	<div><div></div></div>	54	6	0
Overvotes	0			0	0	0
Undervotes	0			0	0	0

REP REPRESENTATIVE IN CONGRESS 16TH DISTRICT

Vote For 1

	TOTAL	VOTE %		ELECTIO N DAY	MAIL VOTE	PROVISI ONAL
MIKE KELLY	59	100.00%	<div><div></div></div>	54	5	0
Write-In Totals	0	0.00%	<div><div></div></div>	0	0	0
Total Votes Cast	59	100.00%	<div><div></div></div>	54	5	0
Overvotes	0			0	0	0
Undervotes	1			0	1	0

REP REPRESENTATIVE IN THE GENERAL ASSEMBLY 8TH DISTRICT

Vote For 1

	TOTAL	VOTE %		ELECTIO N DAY	MAIL VOTE	PROVISI ONAL
JOHN L KENNEDY	9	15.25%	<div><div></div></div>	9	0	0
ERIC O DITULLIO	3	5.08%	<div><div></div></div>	2	1	0
AARON BERNSTINE	47	79.66%	<div><div></div></div>	42	5	0
Write-In Totals	0	0.00%	<div><div></div></div>	0	0	0
Total Votes Cast	59	100.00%	<div><div></div></div>	53	6	0
Overvotes	0			0	0	0
Undervotes	1			1	0	0

Ellwood City Boro 1-1

REP MEMBER OF REPUBLICAN STATE COMMITTEE

Vote For 2

	TOTAL	VOTE %		ELECTIO N DAY	MAIL VOTE	PROVISI ONAL
SHERRY J PATTON	29	28.71%	<div><div></div></div>	23	6	0
JEANIE STEELE	21	20.79%	<div><div></div></div>	21	0	0
DALE TURNER	50	49.50%	<div><div></div></div>	44	6	0
Write-In Totals	1	0.99%	<div><div></div></div>	1	0	0
Total Votes Cast	101	100.00%	<div><div></div></div>	89	12	0
Overvotes	0			0	0	0
Undervotes	19			19	0	0







Ellwood City Boro 2-1

Statistics

	TOTAL	ELECTIO N DAY	MAIL VOTE	PROVISI ONAL
Registered Voters - Total	564			
Registered Voters - DEMOCRATIC	294			
Registered Voters - REPUBLICAN	187			
Registered Voters - NONPARTISAN	83			
Ballots Cast - Total	160	115	45	0
Ballots Cast - DEMOCRATIC	104	63	41	0
Ballots Cast - REPUBLICAN	56	52	4	0
Ballots Cast - NONPARTISAN	0	0	0	0
Ballots Cast - Blank	0	0	0	0
Voter Turnout - Total	28.37%			
Voter Turnout - DEMOCRATIC	35.37%			
Voter Turnout - REPUBLICAN	29.95%			
Voter Turnout - NONPARTISAN	0.00%			




DEM UNITED STATES SENATOR

Vote For 1

	TOTAL	VOTE %	ELECTIO N DAY	MAIL VOTE	PROVISI ONAL
ALEX KHALIL	3	2.88% 	1	2	0
CONOR LAMB	43	41.35% 	29	14	0
MALCOLM KENYATTA	2	1.92% 	0	2	0
JOHN FETTERMAN	53	50.96% 	30	23	0
Write-In Totals	3	2.88% 	3	0	0
Total Votes Cast	104	100.00% 	63	41	0
Overvotes	0		0	0	0
Undervotes	0		0	0	0






DEM GOVERNOR

Vote For 1

	TOTAL	VOTE %	ELECTIO N DAY	MAIL VOTE	PROVISI ONAL
JOSH SHAPIRO	95	92.23% 	55	40	0
Write-In Totals	8	7.77% 	7	1	0
Total Votes Cast	103	100.00% 	62	41	0
Overvotes	0		0	0	0
Undervotes	1		1	0	0

DEM LIEUTENANT GOVERNOR

Vote For 1

	TOTAL	VOTE %	ELECTIO N DAY	MAIL VOTE	PROVISI ONAL
AUSTIN DAVIS	71	69.61% 	40	31	0
RAY SOSA	11	10.78% 	6	5	0
BRIAN SIMS	16	15.69% 	12	4	0
Write-In Totals	4	3.92% 	4	0	0
Total Votes Cast	102	100.00% 	62	40	0
Overvotes	0		0	0	0
Undervotes	2		1	1	0

Ellwood City Boro 2-1

DEM REPRESENTATIVE IN CONGRESS 16TH DISTRICT

Vote For 1

	TOTAL	VOTE %		ELECTIO N DAY	MAIL VOTE	PROVISI ONAL
DAN PASTORE	18	17.48%	<div><div></div></div>	15	3	0
RICK TELESZ	83	80.58%	<div><div></div></div>	46	37	0
Write-In Totals	2	1.94%	<div><div></div></div>	2	0	0
Total Votes Cast	103	100.00%	<div><div></div></div>	63	40	0
Overvotes	0			0	0	0
Undervotes	1			0	1	0

DEM REPRESENTATIVE IN THE GENERAL ASSEMBLY 8TH DISTRICT

Vote For 1

	TOTAL	VOTE %		ELECTIO N DAY	MAIL VOTE	PROVISI ONAL
Write-In Totals	11	100.00%	<div><div></div></div>	6	5	0
Total Votes Cast	11	100.00%	<div><div></div></div>	6	5	0
Overvotes	0			0	0	0
Undervotes	93			57	36	0

DEM MEMBER OF DEMOCRATIC STATE COMMITTEE

Vote For 2

	TOTAL	VOTE %		ELECTIO N DAY	MAIL VOTE	PROVISI ONAL
MIRA LOU THOMPSON	90	93.75%	<div><div></div></div>	53	37	0
Write-In Totals	6	6.25%	<div><div></div></div>	3	3	0
Total Votes Cast	96	100.00%	<div><div></div></div>	56	40	0
Overvotes	0			0	0	0
Undervotes	112			70	42	0

DEM MEMBER OF DEMOCRATIC COUNTY COMMITTEE - MALE Ellwood City Boro 2-1

Vote For 1

	TOTAL	VOTE %		ELECTIO N DAY	MAIL VOTE	PROVISI ONAL
Write-In Totals	7	100.00%	<div><div></div></div>	5	2	0
Total Votes Cast	7	100.00%	<div><div></div></div>	5	2	0
Overvotes	0			0	0	0
Undervotes	97			58	39	0

DEM MEMBER OF DEMOCRATIC COUNTY COMMITTEE - FEMALE Ellwood City Boro 2-1

Vote For 1

	TOTAL	VOTE %		ELECTIO N DAY	MAIL VOTE	PROVISI ONAL
Write-In Totals	9	100.00%	<div><div></div></div>	5	4	0
Total Votes Cast	9	100.00%	<div><div></div></div>	5	4	0
Overvotes	0			0	0	0
Undervotes	95			58	37	0

Ellwood City Boro 2-1

REP UNITED STATES SENATOR

Vote For 1

	TOTAL	VOTE %		ELECTIO N DAY	MAIL VOTE	PROVISI ONAL
KATHY BARNETTE	11	20.00%	<div><div></div></div>	10	1	0
MEHMET OZ	16	29.09%	<div><div></div></div>	16	0	0
GEORGE BOCHETTO	0	0.00%	<div><div></div></div>	0	0	0
JEFF BARTOS	6	10.91%	<div><div></div></div>	5	1	0
DAVE MCCORMICK	21	38.18%	<div><div></div></div>	19	2	0
SEAN GALE	1	1.82%	<div><div></div></div>	1	0	0
CARLA SANDS	0	0.00%	<div><div></div></div>	0	0	0
Write-In Totals	0	0.00%	<div><div></div></div>	0	0	0
Total Votes Cast	55	100.00%	<div><div></div></div>	51	4	0
Overvotes	1			1	0	0
Undervotes	0			0	0	0

REP GOVERNOR

Vote For 1

	TOTAL	VOTE %		ELECTIO N DAY	MAIL VOTE	PROVISI ONAL
LOU BARLETTA	7	12.50%	<div><div></div></div>	7	0	0
DOUGLAS V MASTRIANO	22	39.29%	<div><div></div></div>	22	0	0
NCHE ZAMA	0	0.00%	<div><div></div></div>	0	0	0
DAVE WHITE	8	14.29%	<div><div></div></div>	8	0	0
MELISSA HART	9	16.07%	<div><div></div></div>	8	1	0
BILL MCSWAIN	5	8.93%	<div><div></div></div>	3	2	0
CHARLIE GEROW	0	0.00%	<div><div></div></div>	0	0	0
JOE GALE	1	1.79%	<div><div></div></div>	0	1	0
JAKE CORMAN	4	7.14%	<div><div></div></div>	4	0	0
Write-In Totals	0	0.00%	<div><div></div></div>	0	0	0
Total Votes Cast	56	100.00%	<div><div></div></div>	52	4	0
Overvotes	0			0	0	0
Undervotes	0			0	0	0

Ellwood City Boro 2-1

REP LIEUTENANT GOVERNOR

Vote For 1

	TOTAL	VOTE %		ELECTIO N DAY	MAIL VOTE	PROVISI ONAL
CLARICE SCHILLINGER	3	5.45%	<div><div></div></div>	2	1	0
JAMES EARL JONES	6	10.91%	<div><div></div></div>	6	0	0
RICK SACCONI	4	7.27%	<div><div></div></div>	4	0	0
JOHN BROWN	0	0.00%	<div><div></div></div>	0	0	0
CHRIS FRYE	18	32.73%	<div><div></div></div>	15	3	0
JEFF COLEMAN	6	10.91%	<div><div></div></div>	6	0	0
RUSS DIAMOND	0	0.00%	<div><div></div></div>	0	0	0
CARRIE LEWIS DELROSSO	15	27.27%	<div><div></div></div>	15	0	0
TEDDY DANIELS	3	5.45%	<div><div></div></div>	3	0	0
Write-In Totals	0	0.00%	<div><div></div></div>	0	0	0
Total Votes Cast	55	100.00%	<div><div></div></div>	51	4	0
Overvotes	0			0	0	0
Undervotes	1			1	0	0

REP REPRESENTATIVE IN CONGRESS 16TH DISTRICT

Vote For 1

	TOTAL	VOTE %		ELECTIO N DAY	MAIL VOTE	PROVISI ONAL
MIKE KELLY	46	100.00%	<div><div></div></div>	45	1	0
Write-In Totals	0	0.00%	<div><div></div></div>	0	0	0
Total Votes Cast	46	100.00%	<div><div></div></div>	45	1	0
Overvotes	0			0	0	0
Undervotes	10			7	3	0

REP REPRESENTATIVE IN THE GENERAL ASSEMBLY 8TH DISTRICT

Vote For 1

	TOTAL	VOTE %		ELECTIO N DAY	MAIL VOTE	PROVISI ONAL
JOHN L KENNEDY	5	8.93%	<div><div></div></div>	5	0	0
ERIC O DITULLIO	2	3.57%	<div><div></div></div>	1	1	0
AARON BERNSTINE	49	87.50%	<div><div></div></div>	46	3	0
Write-In Totals	0	0.00%	<div><div></div></div>	0	0	0
Total Votes Cast	56	100.00%	<div><div></div></div>	52	4	0
Overvotes	0			0	0	0
Undervotes	0			0	0	0

Ellwood City Boro 2-1

REP MEMBER OF REPUBLICAN STATE COMMITTEE

Vote For 2

	TOTAL	VOTE %		ELECTIO N DAY	MAIL VOTE	PROVISI ONAL
SHERRY J PATTON	29	31.52%	<div><div></div></div>	29	0	0
JEANIE STEELE	20	21.74%	<div><div></div></div>	18	2	0
DALE TURNER	43	46.74%	<div><div></div></div>	40	3	0
Write-In Totals	0	0.00%	<div><div></div></div>	0	0	0
Total Votes Cast	92	100.00%	<div><div></div></div>	87	5	0
Overvotes	0			0	0	0
Undervotes	20			17	3	0

Ellwood City Boro 3-1

Statistics

	TOTAL	ELECTIO N DAY	MAIL VOTE	PROVISI ONAL
Registered Voters - Total	528			
Registered Voters - DEMOCRATIC	247			
Registered Voters - REPUBLICAN	208			
Registered Voters - NONPARTISAN	73			
Ballots Cast - Total	175	136	39	0
Ballots Cast - DEMOCRATIC	98	62	36	0
Ballots Cast - REPUBLICAN	77	74	3	0
Ballots Cast - NONPARTISAN	0	0	0	0
Ballots Cast - Blank	0	0	0	0
Voter Turnout - Total	33.14%			
Voter Turnout - DEMOCRATIC	39.68%			
Voter Turnout - REPUBLICAN	37.02%			
Voter Turnout - NONPARTISAN	0.00%			

DEM UNITED STATES SENATOR

Vote For 1

	TOTAL	VOTE %		ELECTIO N DAY	MAIL VOTE	PROVISI ONAL
ALEX KHALIL	1	1.02%	<div><div></div></div>	1	0	0
CONOR LAMB	28	28.57%	<div><div></div></div>	15	13	0
MALCOLM KENYATTA	2	2.04%	<div><div></div></div>	1	1	0
JOHN FETTERMAN	66	67.35%	<div><div></div></div>	44	22	0
Write-In Totals	1	1.02%	<div><div></div></div>	1	0	0
Total Votes Cast	98	100.00%	<div><div></div></div>	62	36	0
Overvotes	0			0	0	0
Undervotes	0			0	0	0

DEM GOVERNOR

Vote For 1

	TOTAL	VOTE %		ELECTIO N DAY	MAIL VOTE	PROVISI ONAL
JOSH SHAPIRO	94	98.95%	<div><div></div></div>	59	35	0
Write-In Totals	1	1.05%	<div><div></div></div>	1	0	0
Total Votes Cast	95	100.00%	<div><div></div></div>	60	35	0
Overvotes	0			0	0	0
Undervotes	3			2	1	0

DEM LIEUTENANT GOVERNOR

Vote For 1

	TOTAL	VOTE %		ELECTIO N DAY	MAIL VOTE	PROVISI ONAL
AUSTIN DAVIS	77	81.05%	<div><div></div></div>	50	27	0
RAY SOSA	9	9.47%	<div><div></div></div>	4	5	0
BRIAN SIMS	8	8.42%	<div><div></div></div>	5	3	0
Write-In Totals	1	1.05%	<div><div></div></div>	1	0	0
Total Votes Cast	95	100.00%	<div><div></div></div>	60	35	0
Overvotes	1			0	1	0
Undervotes	2			2	0	0

Ellwood City Boro 3-1

DEM REPRESENTATIVE IN CONGRESS 16TH DISTRICT

Vote For 1

	TOTAL	VOTE %		ELECTIO N DAY	MAIL VOTE	PROVISI ONAL
DAN PASTORE	26	27.37%	<div><div></div></div>	20	6	0
RICK TELESZ	68	71.58%	<div><div></div></div>	39	29	0
Write-In Totals	1	1.05%	<div><div></div></div>	1	0	0
Total Votes Cast	95	100.00%	<div><div></div></div>	60	35	0
Overvotes	0			0	0	0
Undervotes	3			2	1	0

DEM REPRESENTATIVE IN THE GENERAL ASSEMBLY 8TH DISTRICT

Vote For 1

	TOTAL	VOTE %		ELECTIO N DAY	MAIL VOTE	PROVISI ONAL
Write-In Totals	12	100.00%	<div><div></div></div>	11	1	0
Total Votes Cast	12	100.00%	<div><div></div></div>	11	1	0
Overvotes	0			0	0	0
Undervotes	86			51	35	0

DEM MEMBER OF DEMOCRATIC STATE COMMITTEE

Vote For 2

	TOTAL	VOTE %		ELECTIO N DAY	MAIL VOTE	PROVISI ONAL
MIRA LOU THOMPSON	87	98.86%	<div><div></div></div>	56	31	0
Write-In Totals	1	1.14%	<div><div></div></div>	1	0	0
Total Votes Cast	88	100.00%	<div><div></div></div>	57	31	0
Overvotes	0			0	0	0
Undervotes	108			67	41	0

DEM MEMBER OF DEMOCRATIC COUNTY COMMITTEE - MALE Ellwood City Boro 3-1

Vote For 1

	TOTAL	VOTE %		ELECTIO N DAY	MAIL VOTE	PROVISI ONAL
Write-In Totals	4	100.00%	<div><div></div></div>	3	1	0
Total Votes Cast	4	100.00%	<div><div></div></div>	3	1	0
Overvotes	0			0	0	0
Undervotes	94			59	35	0

DEM MEMBER OF DEMOCRATIC COUNTY COMMITTEE - FEMALE Ellwood City Boro 3-1

Vote For 1

	TOTAL	VOTE %		ELECTIO N DAY	MAIL VOTE	PROVISI ONAL
ANGELA VALVANO	89	100.00%	<div><div></div></div>	57	32	0
Write-In Totals	0	0.00%	<div><div></div></div>	0	0	0
Total Votes Cast	89	100.00%	<div><div></div></div>	57	32	0
Overvotes	0			0	0	0
Undervotes	9			5	4	0

Ellwood City Boro 3-1

REP UNITED STATES SENATOR

Vote For 1

	TOTAL	VOTE %		ELECTIO N DAY	MAIL VOTE	PROVISI ONAL
KATHY BARNETTE	12	15.79%	<div><div></div></div>	12	0	0
MEHMET OZ	23	30.26%	<div><div></div></div>	23	0	0
GEORGE BOCHETTO	0	0.00%	<div><div></div></div>	0	0	0
JEFF BARTOS	3	3.95%	<div><div></div></div>	3	0	0
DAVE MCCORMICK	31	40.79%	<div><div></div></div>	29	2	0
SEAN GALE	0	0.00%	<div><div></div></div>	0	0	0
CARLA SANDS	7	9.21%	<div><div></div></div>	6	1	0
Write-In Totals	0	0.00%	<div><div></div></div>	0	0	0
Total Votes Cast	76	100.00%	<div><div></div></div>	73	3	0
Overvotes	0			0	0	0
Undervotes	1			1	0	0

REP GOVERNOR

Vote For 1

	TOTAL	VOTE %		ELECTIO N DAY	MAIL VOTE	PROVISI ONAL
LOU BARLETTA	15	19.48%	<div><div></div></div>	15	0	0
DOUGLAS V MASTRIANO	37	48.05%	<div><div></div></div>	37	0	0
NCHE ZAMA	1	1.30%	<div><div></div></div>	1	0	0
DAVE WHITE	7	9.09%	<div><div></div></div>	6	1	0
MELISSA HART	8	10.39%	<div><div></div></div>	8	0	0
BILL MCSWAIN	8	10.39%	<div><div></div></div>	6	2	0
CHARLIE GEROW	1	1.30%	<div><div></div></div>	1	0	0
JOE GALE	0	0.00%	<div><div></div></div>	0	0	0
JAKE CORMAN	0	0.00%	<div><div></div></div>	0	0	0
Write-In Totals	0	0.00%	<div><div></div></div>	0	0	0
Total Votes Cast	77	100.00%	<div><div></div></div>	74	3	0
Overvotes	0			0	0	0
Undervotes	0			0	0	0

Ellwood City Boro 3-1

REP LIEUTENANT GOVERNOR

Vote For 1

	TOTAL	VOTE %		ELECTIO N DAY	MAIL VOTE	PROVISI ONAL
CLARICE SCHILLINGER	4	5.63%	<div><div></div></div>	4	0	0
JAMES EARL JONES	3	4.23%	<div><div></div></div>	3	0	0
RICK SACCONI	5	7.04%	<div><div></div></div>	5	0	0
JOHN BROWN	0	0.00%	<div><div></div></div>	0	0	0
CHRIS FRYE	28	39.44%	<div><div></div></div>	27	1	0
JEFF COLEMAN	1	1.41%	<div><div></div></div>	1	0	0
RUSS DIAMOND	2	2.82%	<div><div></div></div>	2	0	0
CARRIE LEWIS DELROSSO	23	32.39%	<div><div></div></div>	21	2	0
TEDDY DANIELS	5	7.04%	<div><div></div></div>	5	0	0
Write-In Totals	0	0.00%	<div><div></div></div>	0	0	0
Total Votes Cast	71	100.00%	<div><div></div></div>	68	3	0
Overvotes	0			0	0	0
Undervotes	6			6	0	0

REP REPRESENTATIVE IN CONGRESS 16TH DISTRICT

Vote For 1

	TOTAL	VOTE %		ELECTIO N DAY	MAIL VOTE	PROVISI ONAL
MIKE KELLY	68	100.00%	<div><div></div></div>	65	3	0
Write-In Totals	0	0.00%	<div><div></div></div>	0	0	0
Total Votes Cast	68	100.00%	<div><div></div></div>	65	3	0
Overvotes	0			0	0	0
Undervotes	9			9	0	0

REP REPRESENTATIVE IN THE GENERAL ASSEMBLY 8TH DISTRICT

Vote For 1

	TOTAL	VOTE %		ELECTIO N DAY	MAIL VOTE	PROVISI ONAL
JOHN L KENNEDY	10	13.33%	<div><div></div></div>	10	0	0
ERIC O DITULLIO	7	9.33%	<div><div></div></div>	7	0	0
AARON BERNSTINE	58	77.33%	<div><div></div></div>	55	3	0
Write-In Totals	0	0.00%	<div><div></div></div>	0	0	0
Total Votes Cast	75	100.00%	<div><div></div></div>	72	3	0
Overvotes	0			0	0	0
Undervotes	2			2	0	0

Ellwood City Boro 3-1

REP MEMBER OF REPUBLICAN STATE COMMITTEE

Vote For 2

	TOTAL	VOTE %		ELECTIO N DAY	MAIL VOTE	PROVISI ONAL
SHERRY J PATTON	33	28.70%	<div><div></div></div>	32	1	0
JEANIE STEELE	19	16.52%	<div><div></div></div>	17	2	0
DALE TURNER	62	53.91%	<div><div></div></div>	59	3	0
Write-In Totals	1	0.87%	<div><div></div></div>	1	0	0
Total Votes Cast	115	100.00%	<div><div></div></div>	109	6	0
Overvotes	0			0	0	0
Undervotes	39			39	0	0

Ellwood City Boro 4-1

Statistics

	TOTAL	ELECTIO N DAY	MAIL VOTE	PROVISI ONAL
Registered Voters - Total	607			
Registered Voters - DEMOCRATIC	243			
Registered Voters - REPUBLICAN	262			
Registered Voters - NONPARTISAN	102			
Ballots Cast - Total	194	169	25	0
Ballots Cast - DEMOCRATIC	74	51	23	0
Ballots Cast - REPUBLICAN	120	118	2	0
Ballots Cast - NONPARTISAN	0	0	0	0
Ballots Cast - Blank	0	0	0	0
Voter Turnout - Total	31.96%			
Voter Turnout - DEMOCRATIC	30.45%			
Voter Turnout - REPUBLICAN	45.80%			
Voter Turnout - NONPARTISAN	0.00%			

DEM UNITED STATES SENATOR

Vote For 1

	TOTAL	VOTE %		ELECTIO N DAY	MAIL VOTE	PROVISI ONAL
ALEX KHALIL	2	2.70%	<div><div></div></div>	2	0	0
CONOR LAMB	22	29.73%	<div><div></div></div>	15	7	0
MALCOLM KENYATTA	1	1.35%	<div><div></div></div>	1	0	0
JOHN FETTERMAN	47	63.51%	<div><div></div></div>	31	16	0
Write-In Totals	2	2.70%	<div><div></div></div>	2	0	0
Total Votes Cast	74	100.00%	<div><div></div></div>	51	23	0
Overvotes	0			0	0	0
Undervotes	0			0	0	0

DEM GOVERNOR

Vote For 1

	TOTAL	VOTE %		ELECTIO N DAY	MAIL VOTE	PROVISI ONAL
JOSH SHAPIRO	67	97.10%	<div><div></div></div>	44	23	0
Write-In Totals	2	2.90%	<div><div></div></div>	2	0	0
Total Votes Cast	69	100.00%	<div><div></div></div>	46	23	0
Overvotes	0			0	0	0
Undervotes	5			5	0	0

DEM LIEUTENANT GOVERNOR

Vote For 1

	TOTAL	VOTE %		ELECTIO N DAY	MAIL VOTE	PROVISI ONAL
AUSTIN DAVIS	60	85.71%	<div><div></div></div>	39	21	0
RAY SOSA	2	2.86%	<div><div></div></div>	2	0	0
BRIAN SIMS	7	10.00%	<div><div></div></div>	6	1	0
Write-In Totals	1	1.43%	<div><div></div></div>	1	0	0
Total Votes Cast	70	100.00%	<div><div></div></div>	48	22	0
Overvotes	0			0	0	0
Undervotes	4			3	1	0

Ellwood City Boro 4-1

DEM REPRESENTATIVE IN CONGRESS 16TH DISTRICT

Vote For 1

	TOTAL	VOTE %		ELECTIO N DAY	MAIL VOTE	PROVISI ONAL
DAN PASTORE	6	8.33%	<div><div></div></div>	5	1	0
RICK TELESZ	64	88.89%	<div><div></div></div>	44	20	0
Write-In Totals	2	2.78%	<div><div></div></div>	1	1	0
Total Votes Cast	72	100.00%	<div><div></div></div>	50	22	0
Overvotes	0			0	0	0
Undervotes	2			1	1	0

DEM REPRESENTATIVE IN THE GENERAL ASSEMBLY 8TH DISTRICT

Vote For 1

	TOTAL	VOTE %		ELECTIO N DAY	MAIL VOTE	PROVISI ONAL
Write-In Totals	4	100.00%	<div><div></div></div>	4	0	0
Total Votes Cast	4	100.00%	<div><div></div></div>	4	0	0
Overvotes	0			0	0	0
Undervotes	70			47	23	0

DEM MEMBER OF DEMOCRATIC STATE COMMITTEE

Vote For 2

	TOTAL	VOTE %		ELECTIO N DAY	MAIL VOTE	PROVISI ONAL
MIRA LOU THOMPSON	66	100.00%	<div><div></div></div>	46	20	0
Write-In Totals	0	0.00%	<div><div></div></div>	0	0	0
Total Votes Cast	66	100.00%	<div><div></div></div>	46	20	0
Overvotes	0			0	0	0
Undervotes	82			56	26	0

DEM MEMBER OF DEMOCRATIC COUNTY COMMITTEE - MALE Ellwood City Boro 4-1

Vote For 1

	TOTAL	VOTE %		ELECTIO N DAY	MAIL VOTE	PROVISI ONAL
Write-In Totals	2	100.00%	<div><div></div></div>	2	0	0
Total Votes Cast	2	100.00%	<div><div></div></div>	2	0	0
Overvotes	0			0	0	0
Undervotes	72			49	23	0

DEM MEMBER OF DEMOCRATIC COUNTY COMMITTEE - FEMALE Ellwood City Boro 4-1

Vote For 1

	TOTAL	VOTE %		ELECTIO N DAY	MAIL VOTE	PROVISI ONAL
Write-In Totals	2	100.00%	<div><div></div></div>	2	0	0
Total Votes Cast	2	100.00%	<div><div></div></div>	2	0	0
Overvotes	0			0	0	0
Undervotes	72			49	23	0

Ellwood City Boro 4-1

REP UNITED STATES SENATOR

Vote For 1

	TOTAL	VOTE %		ELECTIO N DAY	MAIL VOTE	PROVISI ONAL
KATHY BARNETTE	37	31.09%	<div><div></div></div>	36	1	0
MEHMET OZ	32	26.89%	<div><div></div></div>	31	1	0
GEORGE BOCHETTO	1	0.84%	<div><div></div></div>	1	0	0
JEFF BARTOS	0	0.00%	<div><div></div></div>	0	0	0
DAVE MCCORMICK	44	36.97%	<div><div></div></div>	44	0	0
SEAN GALE	1	0.84%	<div><div></div></div>	1	0	0
CARLA SANDS	2	1.68%	<div><div></div></div>	2	0	0
Write-In Totals	2	1.68%	<div><div></div></div>	2	0	0
Total Votes Cast	119	100.00%	<div><div></div></div>	117	2	0
Overvotes	0			0	0	0
Undervotes	1			1	0	0

REP GOVERNOR

Vote For 1

	TOTAL	VOTE %		ELECTIO N DAY	MAIL VOTE	PROVISI ONAL
LOU BARLETTA	8	6.78%	<div><div></div></div>	8	0	0
DOUGLAS V MASTRIANO	72	61.02%	<div><div></div></div>	72	0	0
NCHE ZAMA	1	0.85%	<div><div></div></div>	1	0	0
DAVE WHITE	11	9.32%	<div><div></div></div>	10	1	0
MELISSA HART	3	2.54%	<div><div></div></div>	3	0	0
BILL MCSWAIN	18	15.25%	<div><div></div></div>	17	1	0
CHARLIE GEROW	1	0.85%	<div><div></div></div>	1	0	0
JOE GALE	0	0.00%	<div><div></div></div>	0	0	0
JAKE CORMAN	2	1.69%	<div><div></div></div>	2	0	0
Write-In Totals	2	1.69%	<div><div></div></div>	2	0	0
Total Votes Cast	118	100.00%	<div><div></div></div>	116	2	0
Overvotes	1			1	0	0
Undervotes	1			1	0	0

Ellwood City Boro 4-1

REP LIEUTENANT GOVERNOR

Vote For 1

	TOTAL	VOTE %		ELECTIO N DAY	MAIL VOTE	PROVISI ONAL
CLARICE SCHILLINGER	2	1.74%	<div><div></div></div>	2	0	0
JAMES EARL JONES	1	0.87%	<div><div></div></div>	1	0	0
RICK SACCONI	15	13.04%	<div><div></div></div>	15	0	0
JOHN BROWN	2	1.74%	<div><div></div></div>	2	0	0
CHRIS FRYE	46	40.00%	<div><div></div></div>	44	2	0
JEFF COLEMAN	5	4.35%	<div><div></div></div>	5	0	0
RUSS DIAMOND	2	1.74%	<div><div></div></div>	2	0	0
CARRIE LEWIS DELROSSO	23	20.00%	<div><div></div></div>	23	0	0
TEDDY DANIELS	17	14.78%	<div><div></div></div>	17	0	0
Write-In Totals	2	1.74%	<div><div></div></div>	2	0	0
Total Votes Cast	115	100.00%	<div><div></div></div>	113	2	0
Overvotes	0			0	0	0
Undervotes	5			5	0	0

REP REPRESENTATIVE IN CONGRESS 16TH DISTRICT

Vote For 1

	TOTAL	VOTE %		ELECTIO N DAY	MAIL VOTE	PROVISI ONAL
MIKE KELLY	108	97.30%	<div><div></div></div>	107	1	0
Write-In Totals	3	2.70%	<div><div></div></div>	3	0	0
Total Votes Cast	111	100.00%	<div><div></div></div>	110	1	0
Overvotes	0			0	0	0
Undervotes	9			8	1	0

REP REPRESENTATIVE IN THE GENERAL ASSEMBLY 8TH DISTRICT

Vote For 1

	TOTAL	VOTE %		ELECTIO N DAY	MAIL VOTE	PROVISI ONAL
JOHN L KENNEDY	13	10.83%	<div><div></div></div>	13	0	0
ERIC O DITULLIO	4	3.33%	<div><div></div></div>	3	1	0
AARON BERNSTINE	103	85.83%	<div><div></div></div>	102	1	0
Write-In Totals	0	0.00%	<div><div></div></div>	0	0	0
Total Votes Cast	120	100.00%	<div><div></div></div>	118	2	0
Overvotes	0			0	0	0
Undervotes	0			0	0	0

Ellwood City Boro 4-1

REP MEMBER OF REPUBLICAN STATE COMMITTEE

Vote For 2

	TOTAL	VOTE %		ELECTIO N DAY	MAIL VOTE	PROVISI ONAL
SHERRY J PATTON	38	20.76%	<div><div></div></div>	37	1	0
JEANIE STEELE	52	28.42%	<div><div></div></div>	51	1	0
DALE TURNER	89	48.63%	<div><div></div></div>	87	2	0
Write-In Totals	4	2.19%	<div><div></div></div>	4	0	0
Total Votes Cast	183	100.00%	<div><div></div></div>	179	4	0
Overvotes	0			0	0	0
Undervotes	57			57	0	0

Ellwood City Boro 4-2

Statistics

	TOTAL	ELECTIO N DAY	MAIL VOTE	PROVISI ONAL
Registered Voters - Total	628			
Registered Voters - DEMOCRATIC	292			
Registered Voters - REPUBLICAN	265			
Registered Voters - NONPARTISAN	71			
Ballots Cast - Total	212	163	49	0
Ballots Cast - DEMOCRATIC	111	72	39	0
Ballots Cast - REPUBLICAN	101	91	10	0
Ballots Cast - NONPARTISAN	0	0	0	0
Ballots Cast - Blank	1	1	0	0
Voter Turnout - Total	33.76%			
Voter Turnout - DEMOCRATIC	38.01%			
Voter Turnout - REPUBLICAN	38.11%			
Voter Turnout - NONPARTISAN	0.00%			

DEM UNITED STATES SENATOR

Vote For 1

	TOTAL	VOTE %		ELECTIO N DAY	MAIL VOTE	PROVISI ONAL
ALEX KHALIL	3	2.75%	<div><div></div></div>	3	0	0
CONOR LAMB	45	41.28%	<div><div></div></div>	28	17	0
MALCOLM KENYATTA	5	4.59%	<div><div></div></div>	4	1	0
JOHN FETTERMAN	53	48.62%	<div><div></div></div>	32	21	0
Write-In Totals	3	2.75%	<div><div></div></div>	3	0	0
Total Votes Cast	109	100.00%	<div><div></div></div>	70	39	0
Overvotes	0			0	0	0
Undervotes	2			2	0	0

DEM GOVERNOR

Vote For 1

	TOTAL	VOTE %		ELECTIO N DAY	MAIL VOTE	PROVISI ONAL
JOSH SHAPIRO	102	96.23%	<div><div></div></div>	64	38	0
Write-In Totals	4	3.77%	<div><div></div></div>	4	0	0
Total Votes Cast	106	100.00%	<div><div></div></div>	68	38	0
Overvotes	0			0	0	0
Undervotes	5			4	1	0

DEM LIEUTENANT GOVERNOR

Vote For 1

	TOTAL	VOTE %		ELECTIO N DAY	MAIL VOTE	PROVISI ONAL
AUSTIN DAVIS	85	83.33%	<div><div></div></div>	51	34	0
RAY SOSA	10	9.80%	<div><div></div></div>	7	3	0
BRIAN SIMS	5	4.90%	<div><div></div></div>	5	0	0
Write-In Totals	2	1.96%	<div><div></div></div>	2	0	0
Total Votes Cast	102	100.00%	<div><div></div></div>	65	37	0
Overvotes	0			0	0	0
Undervotes	9			7	2	0

Ellwood City Boro 4-2

DEM REPRESENTATIVE IN CONGRESS 16TH DISTRICT

Vote For 1

	TOTAL	VOTE %		ELECTIO N DAY	MAIL VOTE	PROVISI ONAL
DAN PASTORE	20	19.61%	<div><div></div></div>	13	7	0
RICK TELESZ	80	78.43%	<div><div></div></div>	48	32	0
Write-In Totals	2	1.96%	<div><div></div></div>	2	0	0
Total Votes Cast	102	100.00%	<div><div></div></div>	63	39	0
Overvotes	0			0	0	0
Undervotes	9			9	0	0

DEM REPRESENTATIVE IN THE GENERAL ASSEMBLY 8TH DISTRICT

Vote For 1

	TOTAL	VOTE %		ELECTIO N DAY	MAIL VOTE	PROVISI ONAL
Write-In Totals	11	100.00%	<div><div></div></div>	6	5	0
Total Votes Cast	11	100.00%	<div><div></div></div>	6	5	0
Overvotes	0			0	0	0
Undervotes	100			66	34	0

DEM MEMBER OF DEMOCRATIC STATE COMMITTEE

Vote For 2

	TOTAL	VOTE %		ELECTIO N DAY	MAIL VOTE	PROVISI ONAL
MIRA LOU THOMPSON	93	94.90%	<div><div></div></div>	55	38	0
Write-In Totals	5	5.10%	<div><div></div></div>	3	2	0
Total Votes Cast	98	100.00%	<div><div></div></div>	58	40	0
Overvotes	0			0	0	0
Undervotes	124			86	38	0

DEM MEMBER OF DEMOCRATIC COUNTY COMMITTEE - MALE Ellwood City Boro 4-2

Vote For 1

	TOTAL	VOTE %		ELECTIO N DAY	MAIL VOTE	PROVISI ONAL
Write-In Totals	5	100.00%	<div><div></div></div>	2	3	0
Total Votes Cast	5	100.00%	<div><div></div></div>	2	3	0
Overvotes	0			0	0	0
Undervotes	106			70	36	0

DEM MEMBER OF DEMOCRATIC COUNTY COMMITTEE - FEMALE Ellwood City Boro 4-2

Vote For 1

	TOTAL	VOTE %		ELECTIO N DAY	MAIL VOTE	PROVISI ONAL
Write-In Totals	7	100.00%	<div><div></div></div>	5	2	0
Total Votes Cast	7	100.00%	<div><div></div></div>	5	2	0
Overvotes	0			0	0	0
Undervotes	104			67	37	0

Ellwood City Boro 4-2

REP UNITED STATES SENATOR

Vote For 1

	TOTAL	VOTE %		ELECTIO N DAY	MAIL VOTE	PROVISI ONAL
KATHY BARNETTE	24	24.24%	<div><div></div></div>	21	3	0
MEHMET OZ	27	27.27%	<div><div></div></div>	25	2	0
GEORGE BOCHETTO	0	0.00%	<div><div></div></div>	0	0	0
JEFF BARTOS	3	3.03%	<div><div></div></div>	3	0	0
DAVE MCCORMICK	40	40.40%	<div><div></div></div>	36	4	0
SEAN GALE	3	3.03%	<div><div></div></div>	3	0	0
CARLA SANDS	1	1.01%	<div><div></div></div>	1	0	0
Write-In Totals	1	1.01%	<div><div></div></div>	1	0	0
Total Votes Cast	99	100.00%	<div><div></div></div>	90	9	0
Overvotes	0			0	0	0
Undervotes	2			1	1	0

REP GOVERNOR

Vote For 1

	TOTAL	VOTE %		ELECTIO N DAY	MAIL VOTE	PROVISI ONAL
LOU BARLETTA	9	8.91%	<div><div></div></div>	7	2	0
DOUGLAS V MASTRIANO	56	55.45%	<div><div></div></div>	53	3	0
NCHE ZAMA	0	0.00%	<div><div></div></div>	0	0	0
DAVE WHITE	8	7.92%	<div><div></div></div>	7	1	0
MELISSA HART	10	9.90%	<div><div></div></div>	8	2	0
BILL MCSWAIN	12	11.88%	<div><div></div></div>	10	2	0
CHARLIE GEROW	0	0.00%	<div><div></div></div>	0	0	0
JOE GALE	4	3.96%	<div><div></div></div>	4	0	0
JAKE CORMAN	1	0.99%	<div><div></div></div>	1	0	0
Write-In Totals	1	0.99%	<div><div></div></div>	1	0	0
Total Votes Cast	101	100.00%	<div><div></div></div>	91	10	0
Overvotes	0			0	0	0
Undervotes	0			0	0	0

Ellwood City Boro 4-2

REP LIEUTENANT GOVERNOR

Vote For 1

	TOTAL	VOTE %		ELECTIO N DAY	MAIL VOTE	PROVISI ONAL
CLARICE SCHILLINGER	0	0.00%	<div></div>	0	0	0
JAMES EARL JONES	2	2.13%	<div></div>	2	0	0
RICK SACCONI	14	14.89%	<div></div>	12	2	0
JOHN BROWN	1	1.06%	<div></div>	1	0	0
CHRIS FRYE	43	45.74%	<div></div>	38	5	0
JEFF COLEMAN	2	2.13%	<div></div>	2	0	0
RUSS DIAMOND	2	2.13%	<div></div>	2	0	0
CARRIE LEWIS DELROSSO	15	15.96%	<div></div>	15	0	0
TEDDY DANIELS	14	14.89%	<div></div>	13	1	0
Write-In Totals	1	1.06%	<div></div>	0	1	0
Total Votes Cast	94	100.00%	<div></div>	85	9	0
Overvotes	1			0	1	0
Undervotes	6			6	0	0

REP REPRESENTATIVE IN CONGRESS 16TH DISTRICT

Vote For 1

	TOTAL	VOTE %		ELECTIO N DAY	MAIL VOTE	PROVISI ONAL
MIKE KELLY	88	100.00%	<div></div>	80	8	0
Write-In Totals	0	0.00%	<div></div>	0	0	0
Total Votes Cast	88	100.00%	<div></div>	80	8	0
Overvotes	0			0	0	0
Undervotes	13			11	2	0

REP REPRESENTATIVE IN THE GENERAL ASSEMBLY 8TH DISTRICT

Vote For 1

	TOTAL	VOTE %		ELECTIO N DAY	MAIL VOTE	PROVISI ONAL
JOHN L KENNEDY	10	9.90%	<div></div>	7	3	0
ERIC O DITULLIO	8	7.92%	<div></div>	7	1	0
AARON BERNSTINE	83	82.18%	<div></div>	77	6	0
Write-In Totals	0	0.00%	<div></div>	0	0	0
Total Votes Cast	101	100.00%	<div></div>	91	10	0
Overvotes	0			0	0	0
Undervotes	0			0	0	0

Ellwood City Boro 4-2

REP MEMBER OF REPUBLICAN STATE COMMITTEE

Vote For 2

	TOTAL	VOTE %		ELECTIO N DAY	MAIL VOTE	PROVISI ONAL
SHERRY J PATTON	33	20.62%	<div><div></div></div>	29	4	0
JEANIE STEELE	48	30.00%	<div><div></div></div>	42	6	0
DALE TURNER	78	48.75%	<div><div></div></div>	68	10	0
Write-In Totals	1	0.62%	<div><div></div></div>	1	0	0
Total Votes Cast	160	100.00%	<div><div></div></div>	140	20	0
Overvotes	0			0	0	0
Undervotes	42			42	0	0

Ellwood City Boro 5-1

Statistics

	TOTAL	ELECTIO N DAY	MAIL VOTE	PROVISI ONAL
Registered Voters - Total	537			
Registered Voters - DEMOCRATIC	243			
Registered Voters - REPUBLICAN	244			
Registered Voters - NONPARTISAN	50			
Ballots Cast - Total	211	162	49	0
Ballots Cast - DEMOCRATIC	112	73	39	0
Ballots Cast - REPUBLICAN	99	89	10	0
Ballots Cast - NONPARTISAN	0	0	0	0
Ballots Cast - Blank	0	0	0	0
Voter Turnout - Total	39.29%			
Voter Turnout - DEMOCRATIC	46.09%			
Voter Turnout - REPUBLICAN	40.57%			
Voter Turnout - NONPARTISAN	0.00%			

DEM UNITED STATES SENATOR

Vote For 1

	TOTAL	VOTE %		ELECTIO N DAY	MAIL VOTE	PROVISI ONAL
ALEX KHALIL	2	1.82%	<div><div></div></div>	2	0	0
CONOR LAMB	39	35.45%	<div><div></div></div>	24	15	0
MALCOLM KENYATTA	1	0.91%	<div><div></div></div>	0	1	0
JOHN FETTERMAN	68	61.82%	<div><div></div></div>	46	22	0
Write-In Totals	0	0.00%	<div><div></div></div>	0	0	0
Total Votes Cast	110	100.00%	<div><div></div></div>	72	38	0
Overvotes	1			0	1	0
Undervotes	1			1	0	0

DEM GOVERNOR

Vote For 1

	TOTAL	VOTE %		ELECTIO N DAY	MAIL VOTE	PROVISI ONAL
JOSH SHAPIRO	102	97.14%	<div><div></div></div>	65	37	0
Write-In Totals	3	2.86%	<div><div></div></div>	2	1	0
Total Votes Cast	105	100.00%	<div><div></div></div>	67	38	0
Overvotes	0			0	0	0
Undervotes	7			6	1	0

DEM LIEUTENANT GOVERNOR

Vote For 1

	TOTAL	VOTE %		ELECTIO N DAY	MAIL VOTE	PROVISI ONAL
AUSTIN DAVIS	84	79.25%	<div><div></div></div>	56	28	0
RAY SOSA	8	7.55%	<div><div></div></div>	5	3	0
BRIAN SIMS	12	11.32%	<div><div></div></div>	7	5	0
Write-In Totals	2	1.89%	<div><div></div></div>	1	1	0
Total Votes Cast	106	100.00%	<div><div></div></div>	69	37	0
Overvotes	0			0	0	0
Undervotes	6			4	2	0

Ellwood City Boro 5-1

DEM REPRESENTATIVE IN CONGRESS 16TH DISTRICT

Vote For 1

	TOTAL	VOTE %		ELECTIO N DAY	MAIL VOTE	PROVISI ONAL
DAN PASTORE	17	16.04%	<div><div></div></div>	12	5	0
RICK TELESZ	88	83.02%	<div><div></div></div>	58	30	0
Write-In Totals	1	0.94%	<div><div></div></div>	0	1	0
Total Votes Cast	106	100.00%	<div><div></div></div>	70	36	0
Overvotes	0			0	0	0
Undervotes	6			3	3	0

DEM REPRESENTATIVE IN THE GENERAL ASSEMBLY 8TH DISTRICT

Vote For 1

	TOTAL	VOTE %		ELECTIO N DAY	MAIL VOTE	PROVISI ONAL
Write-In Totals	10	100.00%	<div><div></div></div>	5	5	0
Total Votes Cast	10	100.00%	<div><div></div></div>	5	5	0
Overvotes	0			0	0	0
Undervotes	102			68	34	0

DEM MEMBER OF DEMOCRATIC STATE COMMITTEE

Vote For 2

	TOTAL	VOTE %		ELECTIO N DAY	MAIL VOTE	PROVISI ONAL
MIRA LOU THOMPSON	90	96.77%	<div><div></div></div>	55	35	0
Write-In Totals	3	3.23%	<div><div></div></div>	2	1	0
Total Votes Cast	93	100.00%	<div><div></div></div>	57	36	0
Overvotes	0			0	0	0
Undervotes	131			89	42	0

DEM MEMBER OF DEMOCRATIC COUNTY COMMITTEE - MALE Ellwood City Boro 5-1

Vote For 1

	TOTAL	VOTE %		ELECTIO N DAY	MAIL VOTE	PROVISI ONAL
Write-In Totals	6	100.00%	<div><div></div></div>	3	3	0
Total Votes Cast	6	100.00%	<div><div></div></div>	3	3	0
Overvotes	0			0	0	0
Undervotes	106			70	36	0

DEM MEMBER OF DEMOCRATIC COUNTY COMMITTEE - FEMALE Ellwood City Boro 5-1

Vote For 1

	TOTAL	VOTE %		ELECTIO N DAY	MAIL VOTE	PROVISI ONAL
Write-In Totals	11	100.00%	<div><div></div></div>	8	3	0
Total Votes Cast	11	100.00%	<div><div></div></div>	8	3	0
Overvotes	0			0	0	0
Undervotes	101			65	36	0

Ellwood City Boro 5-1

REP UNITED STATES SENATOR

Vote For 1

	TOTAL	VOTE %		ELECTIO N DAY	MAIL VOTE	PROVISI ONAL
KATHY BARNETTE	18	18.37%	<div><div></div></div>	18	0	0
MEHMET OZ	36	36.73%	<div><div></div></div>	30	6	0
GEORGE BOCHETTO	0	0.00%	<div><div></div></div>	0	0	0
JEFF BARTOS	2	2.04%	<div><div></div></div>	2	0	0
DAVE MCCORMICK	30	30.61%	<div><div></div></div>	26	4	0
SEAN GALE	2	2.04%	<div><div></div></div>	2	0	0
CARLA SANDS	8	8.16%	<div><div></div></div>	8	0	0
Write-In Totals	2	2.04%	<div><div></div></div>	2	0	0
Total Votes Cast	98	100.00%	<div><div></div></div>	88	10	0
Overvotes	0			0	0	0
Undervotes	1			1	0	0

REP GOVERNOR

Vote For 1

	TOTAL	VOTE %		ELECTIO N DAY	MAIL VOTE	PROVISI ONAL
LOU BARLETTA	13	13.13%	<div><div></div></div>	13	0	0
DOUGLAS V MASTRIANO	50	50.51%	<div><div></div></div>	49	1	0
NCHE ZAMA	0	0.00%	<div><div></div></div>	0	0	0
DAVE WHITE	7	7.07%	<div><div></div></div>	2	5	0
MELISSA HART	10	10.10%	<div><div></div></div>	9	1	0
BILL MCSWAIN	15	15.15%	<div><div></div></div>	12	3	0
CHARLIE GEROW	0	0.00%	<div><div></div></div>	0	0	0
JOE GALE	2	2.02%	<div><div></div></div>	2	0	0
JAKE CORMAN	1	1.01%	<div><div></div></div>	1	0	0
Write-In Totals	1	1.01%	<div><div></div></div>	1	0	0
Total Votes Cast	99	100.00%	<div><div></div></div>	89	10	0
Overvotes	0			0	0	0
Undervotes	0			0	0	0

Ellwood City Boro 5-1

REP LIEUTENANT GOVERNOR

Vote For 1

	TOTAL	VOTE %		ELECTIO N DAY	MAIL VOTE	PROVISI ONAL
CLARICE SCHILLINGER	0	0.00%	<div></div>	0	0	0
JAMES EARL JONES	3	3.06%	<div></div>	3	0	0
RICK SACCONI	14	14.29%	<div></div>	13	1	0
JOHN BROWN	2	2.04%	<div></div>	2	0	0
CHRIS FRYE	33	33.67%	<div></div>	28	5	0
JEFF COLEMAN	1	1.02%	<div></div>	1	0	0
RUSS DIAMOND	6	6.12%	<div></div>	6	0	0
CARRIE LEWIS DELROSSO	32	32.65%	<div></div>	28	4	0
TEDDY DANIELS	5	5.10%	<div></div>	5	0	0
Write-In Totals	2	2.04%	<div></div>	2	0	0
Total Votes Cast	98	100.00%	<div></div>	88	10	0
Overvotes	0			0	0	0
Undervotes	1			1	0	0

REP REPRESENTATIVE IN CONGRESS 16TH DISTRICT

Vote For 1

	TOTAL	VOTE %		ELECTIO N DAY	MAIL VOTE	PROVISI ONAL
MIKE KELLY	91	97.85%	<div></div>	81	10	0
Write-In Totals	2	2.15%	<div></div>	2	0	0
Total Votes Cast	93	100.00%	<div></div>	83	10	0
Overvotes	0			0	0	0
Undervotes	6			6	0	0

REP REPRESENTATIVE IN THE GENERAL ASSEMBLY 8TH DISTRICT

Vote For 1

	TOTAL	VOTE %		ELECTIO N DAY	MAIL VOTE	PROVISI ONAL
JOHN L KENNEDY	13	13.13%	<div></div>	10	3	0
ERIC O DITULLIO	9	9.09%	<div></div>	9	0	0
AARON BERNSTINE	77	77.78%	<div></div>	70	7	0
Write-In Totals	0	0.00%	<div></div>	0	0	0
Total Votes Cast	99	100.00%	<div></div>	89	10	0
Overvotes	0			0	0	0
Undervotes	0			0	0	0

Ellwood City Boro 5-1

REP MEMBER OF REPUBLICAN STATE COMMITTEE

Vote For 2

	TOTAL	VOTE %		ELECTIO N DAY	MAIL VOTE	PROVISI ONAL
SHERRY J PATTON	32	20.51%	<div><div></div></div>	29	3	0
JEANIE STEELE	41	26.28%	<div><div></div></div>	38	3	0
DALE TURNER	82	52.56%	<div><div></div></div>	74	8	0
Write-In Totals	1	0.64%	<div><div></div></div>	1	0	0
Total Votes Cast	156	100.00%	<div><div></div></div>	142	14	0
Overvotes	0			0	0	0
Undervotes	42			36	6	0

Ellwood City Boro 5-2

Statistics

	TOTAL	ELECTIO N DAY	MAIL VOTE	PROVISI ONAL
Registered Voters - Total	820			
Registered Voters - DEMOCRATIC	369			
Registered Voters - REPUBLICAN	343			
Registered Voters - NONPARTISAN	108			
Ballots Cast - Total	286	214	72	0
Ballots Cast - DEMOCRATIC	162	105	57	0
Ballots Cast - REPUBLICAN	124	109	15	0
Ballots Cast - NONPARTISAN	0	0	0	0
Ballots Cast - Blank	0	0	0	0
Voter Turnout - Total	34.88%			
Voter Turnout - DEMOCRATIC	43.90%			
Voter Turnout - REPUBLICAN	36.15%			
Voter Turnout - NONPARTISAN	0.00%			

DEM UNITED STATES SENATOR

Vote For 1

	TOTAL	VOTE %		ELECTIO N DAY	MAIL VOTE	PROVISI ONAL
ALEX KHALIL	3	1.86%	<div><div></div></div>	3	0	0
CONOR LAMB	55	34.16%	<div><div></div></div>	40	15	0
MALCOLM KENYATTA	2	1.24%	<div><div></div></div>	1	1	0
JOHN FETTERMAN	98	60.87%	<div><div></div></div>	58	40	0
Write-In Totals	3	1.86%	<div><div></div></div>	3	0	0
Total Votes Cast	161	100.00%	<div><div></div></div>	105	56	0
Overvotes	0			0	0	0
Undervotes	1			0	1	0

DEM GOVERNOR

Vote For 1

	TOTAL	VOTE %		ELECTIO N DAY	MAIL VOTE	PROVISI ONAL
JOSH SHAPIRO	147	97.35%	<div><div></div></div>	94	53	0
Write-In Totals	4	2.65%	<div><div></div></div>	3	1	0
Total Votes Cast	151	100.00%	<div><div></div></div>	97	54	0
Overvotes	0			0	0	0
Undervotes	11			8	3	0

DEM LIEUTENANT GOVERNOR

Vote For 1

	TOTAL	VOTE %		ELECTIO N DAY	MAIL VOTE	PROVISI ONAL
AUSTIN DAVIS	122	82.99%	<div><div></div></div>	76	46	0
RAY SOSA	8	5.44%	<div><div></div></div>	5	3	0
BRIAN SIMS	15	10.20%	<div><div></div></div>	13	2	0
Write-In Totals	2	1.36%	<div><div></div></div>	2	0	0
Total Votes Cast	147	100.00%	<div><div></div></div>	96	51	0
Overvotes	0			0	0	0
Undervotes	15			9	6	0

Ellwood City Boro 5-2

DEM REPRESENTATIVE IN CONGRESS 16TH DISTRICT

Vote For 1

	TOTAL	VOTE %		ELECTIO N DAY	MAIL VOTE	PROVISI ONAL
DAN PASTORE	29	18.59%	<div><div></div></div>	20	9	0
RICK TELESZ	125	80.13%	<div><div></div></div>	79	46	0
Write-In Totals	2	1.28%	<div><div></div></div>	2	0	0
Total Votes Cast	156	100.00%	<div><div></div></div>	101	55	0
Overvotes	0			0	0	0
Undervotes	6			4	2	0

DEM REPRESENTATIVE IN THE GENERAL ASSEMBLY 8TH DISTRICT

Vote For 1

	TOTAL	VOTE %		ELECTIO N DAY	MAIL VOTE	PROVISI ONAL
Write-In Totals	13	100.00%	<div><div></div></div>	10	3	0
Total Votes Cast	13	100.00%	<div><div></div></div>	10	3	0
Overvotes	0			0	0	0
Undervotes	149			95	54	0

DEM MEMBER OF DEMOCRATIC STATE COMMITTEE

Vote For 2

	TOTAL	VOTE %		ELECTIO N DAY	MAIL VOTE	PROVISI ONAL
MIRA LOU THOMPSON	139	97.20%	<div><div></div></div>	93	46	0
Write-In Totals	4	2.80%	<div><div></div></div>	3	1	0
Total Votes Cast	143	100.00%	<div><div></div></div>	96	47	0
Overvotes	0			0	0	0
Undervotes	181			114	67	0

DEM MEMBER OF DEMOCRATIC COUNTY COMMITTEE - MALE Ellwood City Boro 5-2

Vote For 1

	TOTAL	VOTE %		ELECTIO N DAY	MAIL VOTE	PROVISI ONAL
Write-In Totals	12	100.00%	<div><div></div></div>	9	3	0
Total Votes Cast	12	100.00%	<div><div></div></div>	9	3	0
Overvotes	0			0	0	0
Undervotes	150			96	54	0

DEM MEMBER OF DEMOCRATIC COUNTY COMMITTEE - FEMALE Ellwood City Boro 5-2

Vote For 1

	TOTAL	VOTE %		ELECTIO N DAY	MAIL VOTE	PROVISI ONAL
Write-In Totals	11	100.00%	<div><div></div></div>	7	4	0
Total Votes Cast	11	100.00%	<div><div></div></div>	7	4	0
Overvotes	0			0	0	0
Undervotes	151			98	53	0

Ellwood City Boro 5-2

REP UNITED STATES SENATOR

Vote For 1

	TOTAL	VOTE %		ELECTIO N DAY	MAIL VOTE	PROVISI ONAL
KATHY BARNETTE	28	23.33%	<div><div></div></div>	25	3	0
MEHMET OZ	30	25.00%	<div><div></div></div>	30	0	0
GEORGE BOCHETTO	1	0.83%	<div><div></div></div>	1	0	0
JEFF BARTOS	5	4.17%	<div><div></div></div>	5	0	0
DAVE MCCORMICK	45	37.50%	<div><div></div></div>	38	7	0
SEAN GALE	1	0.83%	<div><div></div></div>	1	0	0
CARLA SANDS	8	6.67%	<div><div></div></div>	4	4	0
Write-In Totals	2	1.67%	<div><div></div></div>	2	0	0
Total Votes Cast	120	100.00%	<div><div></div></div>	106	14	0
Overvotes	0			0	0	0
Undervotes	4			3	1	0

REP GOVERNOR

Vote For 1

	TOTAL	VOTE %		ELECTIO N DAY	MAIL VOTE	PROVISI ONAL
LOU BARLETTA	16	13.11%	<div><div></div></div>	14	2	0
DOUGLAS V MASTRIANO	59	48.36%	<div><div></div></div>	58	1	0
NCHE ZAMA	0	0.00%	<div><div></div></div>	0	0	0
DAVE WHITE	9	7.38%	<div><div></div></div>	7	2	0
MELISSA HART	9	7.38%	<div><div></div></div>	7	2	0
BILL MCSWAIN	24	19.67%	<div><div></div></div>	18	6	0
CHARLIE GEROW	0	0.00%	<div><div></div></div>	0	0	0
JOE GALE	2	1.64%	<div><div></div></div>	1	1	0
JAKE CORMAN	1	0.82%	<div><div></div></div>	0	1	0
Write-In Totals	2	1.64%	<div><div></div></div>	2	0	0
Total Votes Cast	122	100.00%	<div><div></div></div>	107	15	0
Overvotes	0			0	0	0
Undervotes	2			2	0	0

Ellwood City Boro 5-2

REP LIEUTENANT GOVERNOR

Vote For 1

	TOTAL	VOTE %		ELECTIO N DAY	MAIL VOTE	PROVISI ONAL
CLARICE SCHILLINGER	0	0.00%	<div></div>	0	0	0
JAMES EARL JONES	9	7.56%	<div></div>	8	1	0
RICK SACCONI	23	19.33%	<div></div>	20	3	0
JOHN BROWN	1	0.84%	<div></div>	1	0	0
CHRIS FRYE	40	33.61%	<div></div>	34	6	0
JEFF COLEMAN	3	2.52%	<div></div>	2	1	0
RUSS DIAMOND	2	1.68%	<div></div>	2	0	0
CARRIE LEWIS DELROSSO	33	27.73%	<div></div>	31	2	0
TEDDY DANIELS	5	4.20%	<div></div>	4	1	0
Write-In Totals	3	2.52%	<div></div>	3	0	0
Total Votes Cast	119	100.00%	<div></div>	105	14	0
Overvotes	0			0	0	0
Undervotes	5			4	1	0

REP REPRESENTATIVE IN CONGRESS 16TH DISTRICT

Vote For 1

	TOTAL	VOTE %		ELECTIO N DAY	MAIL VOTE	PROVISI ONAL
MIKE KELLY	108	96.43%	<div></div>	94	14	0
Write-In Totals	4	3.57%	<div></div>	4	0	0
Total Votes Cast	112	100.00%	<div></div>	98	14	0
Overvotes	0			0	0	0
Undervotes	12			11	1	0

REP REPRESENTATIVE IN THE GENERAL ASSEMBLY 8TH DISTRICT

Vote For 1

	TOTAL	VOTE %		ELECTIO N DAY	MAIL VOTE	PROVISI ONAL
JOHN L KENNEDY	18	14.52%	<div></div>	13	5	0
ERIC O DITULLIO	6	4.84%	<div></div>	4	2	0
AARON BERNSTINE	100	80.65%	<div></div>	92	8	0
Write-In Totals	0	0.00%	<div></div>	0	0	0
Total Votes Cast	124	100.00%	<div></div>	109	15	0
Overvotes	0			0	0	0
Undervotes	0			0	0	0

Ellwood City Boro 5-2

REP MEMBER OF REPUBLICAN STATE COMMITTEE

Vote For 2

	TOTAL	VOTE %		ELECTIO N DAY	MAIL VOTE	PROVISI ONAL
SHERRY J PATTON	46	23.71%	<div><div></div></div>	42	4	0
JEANIE STEELE	47	24.23%	<div><div></div></div>	37	10	0
DALE TURNER	99	51.03%	<div><div></div></div>	86	13	0
Write-In Totals	2	1.03%	<div><div></div></div>	2	0	0
Total Votes Cast	194	100.00%	<div><div></div></div>	167	27	0
Overvotes	2			2	0	0
Undervotes	52			49	3	0

Enon Valley Boro

Statistics

	TOTAL	ELECTIO N DAY	MAIL VOTE	PROVISI ONAL
Registered Voters - Total	198			
Registered Voters - DEMOCRATIC	48			
Registered Voters - REPUBLICAN	125			
Registered Voters - NONPARTISAN	25			
Ballots Cast - Total	68	57	11	0
Ballots Cast - DEMOCRATIC	17	9	8	0
Ballots Cast - REPUBLICAN	51	48	3	0
Ballots Cast - NONPARTISAN	0	0	0	0
Ballots Cast - Blank	0	0	0	0
Voter Turnout - Total	34.34%			
Voter Turnout - DEMOCRATIC	35.42%			
Voter Turnout - REPUBLICAN	40.80%			
Voter Turnout - NONPARTISAN	0.00%			

DEM UNITED STATES SENATOR

Vote For 1

	TOTAL	VOTE %		ELECTIO N DAY	MAIL VOTE	PROVISI ONAL
ALEX KHALIL	0	0.00%	<div></div>	0	0	0
CONOR LAMB	6	37.50%	<div></div>	3	3	0
MALCOLM KENYATTA	0	0.00%	<div></div>	0	0	0
JOHN FETTERMAN	10	62.50%	<div></div>	5	5	0
Write-In Totals	0	0.00%	<div></div>	0	0	0
Total Votes Cast	16	100.00%	<div></div>	8	8	0
Overvotes	0			0	0	0
Undervotes	1			1	0	0

DEM GOVERNOR

Vote For 1

	TOTAL	VOTE %		ELECTIO N DAY	MAIL VOTE	PROVISI ONAL
JOSH SHAPIRO	17	100.00%	<div></div>	9	8	0
Write-In Totals	0	0.00%	<div></div>	0	0	0
Total Votes Cast	17	100.00%	<div></div>	9	8	0
Overvotes	0			0	0	0
Undervotes	0			0	0	0

DEM LIEUTENANT GOVERNOR

Vote For 1

	TOTAL	VOTE %		ELECTIO N DAY	MAIL VOTE	PROVISI ONAL
AUSTIN DAVIS	16	94.12%	<div></div>	9	7	0
RAY SOSA	0	0.00%	<div></div>	0	0	0
BRIAN SIMS	1	5.88%	<div></div>	0	1	0
Write-In Totals	0	0.00%	<div></div>	0	0	0
Total Votes Cast	17	100.00%	<div></div>	9	8	0
Overvotes	0			0	0	0
Undervotes	0			0	0	0

Enon Valley Boro

DEM REPRESENTATIVE IN CONGRESS 16TH DISTRICT

Vote For 1

	TOTAL	VOTE %		ELECTIO N DAY	MAIL VOTE	PROVISI ONAL
DAN PASTORE	5	31.25%	<div><div></div></div>	2	3	0
RICK TELESZ	11	68.75%	<div><div></div></div>	6	5	0
Write-In Totals	0	0.00%	<div><div></div></div>	0	0	0
Total Votes Cast	16	100.00%	<div><div></div></div>	8	8	0
Overvotes	0			0	0	0
Undervotes	1			1	0	0

DEM REPRESENTATIVE IN THE GENERAL ASSEMBLY 8TH DISTRICT

Vote For 1

	TOTAL	VOTE %		ELECTIO N DAY	MAIL VOTE	PROVISI ONAL
Write-In Totals	0			0	0	0
Total Votes Cast	0			0	0	0
Overvotes	0			0	0	0
Undervotes	17			9	8	0

DEM MEMBER OF DEMOCRATIC STATE COMMITTEE

Vote For 2

	TOTAL	VOTE %		ELECTIO N DAY	MAIL VOTE	PROVISI ONAL
MIRA LOU THOMPSON	15	100.00%	<div><div></div></div>	8	7	0
Write-In Totals	0	0.00%	<div><div></div></div>	0	0	0
Total Votes Cast	15	100.00%	<div><div></div></div>	8	7	0
Overvotes	0			0	0	0
Undervotes	19			10	9	0

DEM MEMBER OF DEMOCRATIC COUNTY COMMITTEE - MALE Enon Valley Boro

Vote For 1

	TOTAL	VOTE %		ELECTIO N DAY	MAIL VOTE	PROVISI ONAL
Write-In Totals	0			0	0	0
Total Votes Cast	0			0	0	0
Overvotes	0			0	0	0
Undervotes	17			9	8	0

DEM MEMBER OF DEMOCRATIC COUNTY COMMITTEE - FEMALE Enon Valley Boro

Vote For 1

	TOTAL	VOTE %		ELECTIO N DAY	MAIL VOTE	PROVISI ONAL
Write-In Totals	3	100.00%	<div><div></div></div>	3	0	0
Total Votes Cast	3	100.00%	<div><div></div></div>	3	0	0
Overvotes	0			0	0	0
Undervotes	14			6	8	0

Enon Valley Boro

REP UNITED STATES SENATOR

Vote For 1

	TOTAL	VOTE %		ELECTIO N DAY	MAIL VOTE	PROVISI ONAL
KATHY BARNETTE	15	30.00%	<div><div></div></div>	13	2	0
MEHMET OZ	13	26.00%	<div><div></div></div>	13	0	0
GEORGE BOCHETTO	0	0.00%	<div><div></div></div>	0	0	0
JEFF BARTOS	4	8.00%	<div><div></div></div>	4	0	0
DAVE MCCORMICK	17	34.00%	<div><div></div></div>	16	1	0
SEAN GALE	0	0.00%	<div><div></div></div>	0	0	0
CARLA SANDS	1	2.00%	<div><div></div></div>	1	0	0
Write-In Totals	0	0.00%	<div><div></div></div>	0	0	0
Total Votes Cast	50	100.00%	<div><div></div></div>	47	3	0
Overvotes	0			0	0	0
Undervotes	1			1	0	0

REP GOVERNOR

Vote For 1

	TOTAL	VOTE %		ELECTIO N DAY	MAIL VOTE	PROVISI ONAL
LOU BARLETTA	3	6.25%	<div><div></div></div>	1	2	0
DOUGLAS V MASTRIANO	31	64.58%	<div><div></div></div>	31	0	0
NCHE ZAMA	0	0.00%	<div><div></div></div>	0	0	0
DAVE WHITE	1	2.08%	<div><div></div></div>	1	0	0
MELISSA HART	5	10.42%	<div><div></div></div>	5	0	0
BILL MCSWAIN	6	12.50%	<div><div></div></div>	5	1	0
CHARLIE GEROW	2	4.17%	<div><div></div></div>	2	0	0
JOE GALE	0	0.00%	<div><div></div></div>	0	0	0
JAKE CORMAN	0	0.00%	<div><div></div></div>	0	0	0
Write-In Totals	0	0.00%	<div><div></div></div>	0	0	0
Total Votes Cast	48	100.00%	<div><div></div></div>	45	3	0
Overvotes	1			1	0	0
Undervotes	2			2	0	0

Enon Valley Boro

REP LIEUTENANT GOVERNOR

Vote For 1

	TOTAL	VOTE %		ELECTIO N DAY	MAIL VOTE	PROVISI ONAL
CLARICE SCHILLINGER	2	4.26%	<div><div></div></div>	2	0	0
JAMES EARL JONES	1	2.13%	<div><div></div></div>	1	0	0
RICK SACCONI	6	12.77%	<div><div></div></div>	6	0	0
JOHN BROWN	1	2.13%	<div><div></div></div>	1	0	0
CHRIS FRYE	24	51.06%	<div><div></div></div>	21	3	0
JEFF COLEMAN	1	2.13%	<div><div></div></div>	1	0	0
RUSS DIAMOND	3	6.38%	<div><div></div></div>	3	0	0
CARRIE LEWIS DELROSSO	8	17.02%	<div><div></div></div>	8	0	0
TEDDY DANIELS	1	2.13%	<div><div></div></div>	1	0	0
Write-In Totals	0	0.00%	<div><div></div></div>	0	0	0
Total Votes Cast	47	100.00%	<div><div></div></div>	44	3	0
Overvotes	0			0	0	0
Undervotes	4			4	0	0

REP REPRESENTATIVE IN CONGRESS 16TH DISTRICT

Vote For 1

	TOTAL	VOTE %		ELECTIO N DAY	MAIL VOTE	PROVISI ONAL
MIKE KELLY	45	100.00%	<div><div></div></div>	42	3	0
Write-In Totals	0	0.00%	<div><div></div></div>	0	0	0
Total Votes Cast	45	100.00%	<div><div></div></div>	42	3	0
Overvotes	0			0	0	0
Undervotes	6			6	0	0

REP REPRESENTATIVE IN THE GENERAL ASSEMBLY 8TH DISTRICT

Vote For 1

	TOTAL	VOTE %		ELECTIO N DAY	MAIL VOTE	PROVISI ONAL
JOHN L KENNEDY	4	7.84%	<div><div></div></div>	3	1	0
ERIC O DITULLIO	3	5.88%	<div><div></div></div>	3	0	0
AARON BERNSTINE	44	86.27%	<div><div></div></div>	42	2	0
Write-In Totals	0	0.00%	<div><div></div></div>	0	0	0
Total Votes Cast	51	100.00%	<div><div></div></div>	48	3	0
Overvotes	0			0	0	0
Undervotes	0			0	0	0

Enon Valley Boro

REP MEMBER OF REPUBLICAN STATE COMMITTEE

Vote For 2

	TOTAL	VOTE %		ELECTIO N DAY	MAIL VOTE	PROVISI ONAL
SHERRY J PATTON	21	28.00%	<div><div></div></div>	21	0	0
JEANIE STEELE	19	25.33%	<div><div></div></div>	16	3	0
DALE TURNER	34	45.33%	<div><div></div></div>	31	3	0
Write-In Totals	1	1.33%	<div><div></div></div>	1	0	0
Total Votes Cast	75	100.00%	<div><div></div></div>	69	6	0
Overvotes	0			0	0	0
Undervotes	27			27	0	0

New Beaver Boro

Statistics

	TOTAL	ELECTIO N DAY	MAIL VOTE	PROVISI ONAL
Registered Voters - Total	914			
Registered Voters - DEMOCRATIC	263			
Registered Voters - REPUBLICAN	521			
Registered Voters - NONPARTISAN	130			
Ballots Cast - Total	322	258	64	0
Ballots Cast - DEMOCRATIC	102	57	45	0
Ballots Cast - REPUBLICAN	220	201	19	0
Ballots Cast - NONPARTISAN	0	0	0	0
Ballots Cast - Blank	2	2	0	0
Voter Turnout - Total	35.23%			
Voter Turnout - DEMOCRATIC	38.78%			
Voter Turnout - REPUBLICAN	42.23%			
Voter Turnout - NONPARTISAN	0.00%			

DEM UNITED STATES SENATOR

Vote For 1

	TOTAL	VOTE %		ELECTIO N DAY	MAIL VOTE	PROVISI ONAL
ALEX KHALIL	2	2.00%	<div><div></div></div>	1	1	0
CONOR LAMB	38	38.00%	<div><div></div></div>	21	17	0
MALCOLM KENYATTA	1	1.00%	<div><div></div></div>	0	1	0
JOHN FETTERMAN	57	57.00%	<div><div></div></div>	31	26	0
Write-In Totals	2	2.00%	<div><div></div></div>	2	0	0
Total Votes Cast	100	100.00%	<div><div></div></div>	55	45	0
Overvotes	0			0	0	0
Undervotes	2			2	0	0

DEM GOVERNOR

Vote For 1

	TOTAL	VOTE %		ELECTIO N DAY	MAIL VOTE	PROVISI ONAL
JOSH SHAPIRO	92	96.84%	<div><div></div></div>	48	44	0
Write-In Totals	3	3.16%	<div><div></div></div>	2	1	0
Total Votes Cast	95	100.00%	<div><div></div></div>	50	45	0
Overvotes	0			0	0	0
Undervotes	7			7	0	0

DEM LIEUTENANT GOVERNOR

Vote For 1

	TOTAL	VOTE %		ELECTIO N DAY	MAIL VOTE	PROVISI ONAL
AUSTIN DAVIS	77	78.57%	<div><div></div></div>	40	37	0
RAY SOSA	11	11.22%	<div><div></div></div>	7	4	0
BRIAN SIMS	7	7.14%	<div><div></div></div>	4	3	0
Write-In Totals	3	3.06%	<div><div></div></div>	2	1	0
Total Votes Cast	98	100.00%	<div><div></div></div>	53	45	0
Overvotes	0			0	0	0
Undervotes	4			4	0	0

New Beaver Boro

DEM REPRESENTATIVE IN CONGRESS 16TH DISTRICT

Vote For 1

	TOTAL	VOTE %		ELECTIO N DAY	MAIL VOTE	PROVISI ONAL
DAN PASTORE	9	9.28%	<div><div></div></div>	6	3	0
RICK TELESZ	86	88.66%	<div><div></div></div>	44	42	0
Write-In Totals	2	2.06%	<div><div></div></div>	2	0	0
Total Votes Cast	97	100.00%	<div><div></div></div>	52	45	0
Overvotes	0			0	0	0
Undervotes	5			5	0	0

DEM REPRESENTATIVE IN THE GENERAL ASSEMBLY 8TH DISTRICT

Vote For 1

	TOTAL	VOTE %		ELECTIO N DAY	MAIL VOTE	PROVISI ONAL
Write-In Totals	10	100.00%	<div><div></div></div>	4	6	0
Total Votes Cast	10	100.00%	<div><div></div></div>	4	6	0
Overvotes	0			0	0	0
Undervotes	92			53	39	0

DEM MEMBER OF DEMOCRATIC STATE COMMITTEE

Vote For 2

	TOTAL	VOTE %		ELECTIO N DAY	MAIL VOTE	PROVISI ONAL
MIRA LOU THOMPSON	89	94.68%	<div><div></div></div>	46	43	0
Write-In Totals	5	5.32%	<div><div></div></div>	5	0	0
Total Votes Cast	94	100.00%	<div><div></div></div>	51	43	0
Overvotes	0			0	0	0
Undervotes	110			63	47	0

DEM MEMBER OF DEMOCRATIC COUNTY COMMITTEE - MALE New Beaver Boro

Vote For 1

	TOTAL	VOTE %		ELECTIO N DAY	MAIL VOTE	PROVISI ONAL
Write-In Totals	7	100.00%	<div><div></div></div>	7	0	0
Total Votes Cast	7	100.00%	<div><div></div></div>	7	0	0
Overvotes	0			0	0	0
Undervotes	95			50	45	0

DEM MEMBER OF DEMOCRATIC COUNTY COMMITTEE - FEMALE New Beaver Boro

Vote For 1

	TOTAL	VOTE %		ELECTIO N DAY	MAIL VOTE	PROVISI ONAL
Write-In Totals	4	100.00%	<div><div></div></div>	3	1	0
Total Votes Cast	4	100.00%	<div><div></div></div>	3	1	0
Overvotes	0			0	0	0
Undervotes	98			54	44	0

New Beaver Boro

REP UNITED STATES SENATOR

Vote For 1

	TOTAL	VOTE %		ELECTIO N DAY	MAIL VOTE	PROVISI ONAL
KATHY BARNETTE	54	25.23%	<div><div></div></div>	49	5	0
MEHMET OZ	72	33.64%	<div><div></div></div>	65	7	0
GEORGE BOCHETTO	0	0.00%	<div><div></div></div>	0	0	0
JEFF BARTOS	3	1.40%	<div><div></div></div>	3	0	0
DAVE MCCORMICK	79	36.92%	<div><div></div></div>	73	6	0
SEAN GALE	1	0.47%	<div><div></div></div>	1	0	0
CARLA SANDS	4	1.87%	<div><div></div></div>	3	1	0
Write-In Totals	1	0.47%	<div><div></div></div>	1	0	0
Total Votes Cast	214	100.00%	<div><div></div></div>	195	19	0
Overvotes	0			0	0	0
Undervotes	6			6	0	0

REP GOVERNOR

Vote For 1

	TOTAL	VOTE %		ELECTIO N DAY	MAIL VOTE	PROVISI ONAL
LOU BARLETTA	24	11.16%	<div><div></div></div>	21	3	0
DOUGLAS V MASTRIANO	109	50.70%	<div><div></div></div>	104	5	0
NCHE ZAMA	1	0.47%	<div><div></div></div>	1	0	0
DAVE WHITE	12	5.58%	<div><div></div></div>	11	1	0
MELISSA HART	24	11.16%	<div><div></div></div>	20	4	0
BILL MCSWAIN	36	16.74%	<div><div></div></div>	31	5	0
CHARLIE GEROW	1	0.47%	<div><div></div></div>	1	0	0
JOE GALE	2	0.93%	<div><div></div></div>	2	0	0
JAKE CORMAN	5	2.33%	<div><div></div></div>	4	1	0
Write-In Totals	1	0.47%	<div><div></div></div>	1	0	0
Total Votes Cast	215	100.00%	<div><div></div></div>	196	19	0
Overvotes	0			0	0	0
Undervotes	5			5	0	0

New Beaver Boro

REP LIEUTENANT GOVERNOR

Vote For 1

	TOTAL	VOTE %		ELECTIO N DAY	MAIL VOTE	PROVISI ONAL
CLARICE SCHILLINGER	3	1.43%	<div><div></div></div>	3	0	0
JAMES EARL JONES	4	1.90%	<div><div></div></div>	4	0	0
RICK SACCONC	17	8.10%	<div><div></div></div>	17	0	0
JOHN BROWN	5	2.38%	<div><div></div></div>	5	0	0
CHRIS FRYE	90	42.86%	<div><div></div></div>	83	7	0
JEFF COLEMAN	5	2.38%	<div><div></div></div>	5	0	0
RUSS DIAMOND	4	1.90%	<div><div></div></div>	3	1	0
CARRIE LEWIS DELROSSO	64	30.48%	<div><div></div></div>	55	9	0
TEDDY DANIELS	18	8.57%	<div><div></div></div>	16	2	0
Write-In Totals	0	0.00%	<div><div></div></div>	0	0	0
Total Votes Cast	210	100.00%	<div><div></div></div>	191	19	0
Overvotes	0			0	0	0
Undervotes	10			10	0	0

REP REPRESENTATIVE IN CONGRESS 16TH DISTRICT

Vote For 1

	TOTAL	VOTE %		ELECTIO N DAY	MAIL VOTE	PROVISI ONAL
MIKE KELLY	203	99.02%	<div><div></div></div>	186	17	0
Write-In Totals	2	0.98%	<div><div></div></div>	1	1	0
Total Votes Cast	205	100.00%	<div><div></div></div>	187	18	0
Overvotes	0			0	0	0
Undervotes	15			14	1	0

REP REPRESENTATIVE IN THE GENERAL ASSEMBLY 8TH DISTRICT

Vote For 1

	TOTAL	VOTE %		ELECTIO N DAY	MAIL VOTE	PROVISI ONAL
JOHN L KENNEDY	18	8.37%	<div><div></div></div>	13	5	0
ERIC O DITULLIO	5	2.33%	<div><div></div></div>	5	0	0
AARON BERNSTINE	191	88.84%	<div><div></div></div>	177	14	0
Write-In Totals	1	0.47%	<div><div></div></div>	1	0	0
Total Votes Cast	215	100.00%	<div><div></div></div>	196	19	0
Overvotes	1			1	0	0
Undervotes	4			4	0	0

New Beaver Boro

REP MEMBER OF REPUBLICAN STATE COMMITTEE

Vote For 2

	TOTAL	VOTE %		ELECTIO N DAY	MAIL VOTE	PROVISI ONAL
SHERRY J PATTON	145	44.62%	<div><div></div></div>	127	18	0
JEANIE STEELE	38	11.69%	<div><div></div></div>	38	0	0
DALE TURNER	142	43.69%	<div><div></div></div>	129	13	0
Write-In Totals	0	0.00%	<div><div></div></div>	0	0	0
Total Votes Cast	325	100.00%	<div><div></div></div>	294	31	0
Overvotes	0			0	0	0
Undervotes	115			108	7	0

New Wilmington Boro

Statistics

	TOTAL	ELECTIO N DAY	MAIL VOTE	PROVISI ONAL
Registered Voters - Total	987			
Registered Voters - DEMOCRATIC	366			
Registered Voters - REPUBLICAN	492			
Registered Voters - NONPARTISAN	129			
Ballots Cast - Total	399	279	120	0
Ballots Cast - DEMOCRATIC	169	108	61	0
Ballots Cast - REPUBLICAN	230	171	59	0
Ballots Cast - NONPARTISAN	0	0	0	0
Ballots Cast - Blank	2	2	0	0
Voter Turnout - Total	40.43%			
Voter Turnout - DEMOCRATIC	46.17%			
Voter Turnout - REPUBLICAN	46.75%			
Voter Turnout - NONPARTISAN	0.00%			

DEM UNITED STATES SENATOR

Vote For 1

	TOTAL	VOTE %		ELECTIO N DAY	MAIL VOTE	PROVISI ONAL
ALEX KHALIL	3	1.80%	<div><div></div></div>	2	1	0
CONOR LAMB	52	31.14%	<div><div></div></div>	28	24	0
MALCOLM KENYATTA	4	2.40%	<div><div></div></div>	0	4	0
JOHN FETTERMAN	107	64.07%	<div><div></div></div>	75	32	0
Write-In Totals	1	0.60%	<div><div></div></div>	1	0	0
Total Votes Cast	167	100.00%	<div><div></div></div>	106	61	0
Overvotes	0			0	0	0
Undervotes	2			2	0	0

DEM GOVERNOR

Vote For 1

	TOTAL	VOTE %		ELECTIO N DAY	MAIL VOTE	PROVISI ONAL
JOSH SHAPIRO	162	98.18%	<div><div></div></div>	101	61	0
Write-In Totals	3	1.82%	<div><div></div></div>	3	0	0
Total Votes Cast	165	100.00%	<div><div></div></div>	104	61	0
Overvotes	0			0	0	0
Undervotes	4			4	0	0

DEM LIEUTENANT GOVERNOR

Vote For 1

	TOTAL	VOTE %		ELECTIO N DAY	MAIL VOTE	PROVISI ONAL
AUSTIN DAVIS	118	75.64%	<div><div></div></div>	71	47	0
RAY SOSA	7	4.49%	<div><div></div></div>	3	4	0
BRIAN SIMS	29	18.59%	<div><div></div></div>	22	7	0
Write-In Totals	2	1.28%	<div><div></div></div>	2	0	0
Total Votes Cast	156	100.00%	<div><div></div></div>	98	58	0
Overvotes	0			0	0	0
Undervotes	13			10	3	0

New Wilmington Boro

DEM REPRESENTATIVE IN CONGRESS 16TH DISTRICT

Vote For 1

	TOTAL	VOTE %		ELECTIO N DAY	MAIL VOTE	PROVISI ONAL
DAN PASTORE	33	20.50%	<div><div></div></div>	19	14	0
RICK TELESZ	127	78.88%	<div><div></div></div>	81	46	0
Write-In Totals	1	0.62%	<div><div></div></div>	1	0	0
Total Votes Cast	161	100.00%	<div><div></div></div>	101	60	0
Overvotes	0			0	0	0
Undervotes	8			7	1	0

DEM SENATOR IN THE GENERAL ASSEMBLY 50TH DISTRICT

Vote For 1

	TOTAL	VOTE %		ELECTIO N DAY	MAIL VOTE	PROVISI ONAL
RIANNA CZECH	147	99.32%	<div><div></div></div>	92	55	0
Write-In Totals	1	0.68%	<div><div></div></div>	1	0	0
Total Votes Cast	148	100.00%	<div><div></div></div>	93	55	0
Overvotes	0			0	0	0
Undervotes	21			15	6	0

DEM REPRESENTATIVE IN THE GENERAL ASSEMBLY 9TH DISTRICT

Vote For 1

	TOTAL	VOTE %		ELECTIO N DAY	MAIL VOTE	PROVISI ONAL
CHRIS SAINATO	154	100.00%	<div><div></div></div>	98	56	0
Write-In Totals	0	0.00%	<div><div></div></div>	0	0	0
Total Votes Cast	154	100.00%	<div><div></div></div>	98	56	0
Overvotes	0			0	0	0
Undervotes	15			10	5	0

DEM MEMBER OF DEMOCRATIC STATE COMMITTEE

Vote For 2

	TOTAL	VOTE %		ELECTIO N DAY	MAIL VOTE	PROVISI ONAL
MIRA LOU THOMPSON	147	96.08%	<div><div></div></div>	92	55	0
Write-In Totals	6	3.92%	<div><div></div></div>	6	0	0
Total Votes Cast	153	100.00%	<div><div></div></div>	98	55	0
Overvotes	0			0	0	0
Undervotes	185			118	67	0

DEM MEMBER OF DEMOCRATIC COUNTY COMMITTEE - MALE New Wilmington Boro

Vote For 1

	TOTAL	VOTE %		ELECTIO N DAY	MAIL VOTE	PROVISI ONAL
JAMES A HINES	155	100.00%	<div><div></div></div>	98	57	0
Write-In Totals	0	0.00%	<div><div></div></div>	0	0	0
Total Votes Cast	155	100.00%	<div><div></div></div>	98	57	0
Overvotes	0			0	0	0
Undervotes	14			10	4	0

New Wilmington Boro

DEM MEMBER OF DEMOCRATIC COUNTY COMMITTEE - FEMALE New Wilmington Boro

Vote For 1

	TOTAL	VOTE %		ELECTIO N DAY	MAIL VOTE	PROVISI ONAL
Write-In Totals	22	100.00%	<div><div></div></div>	19	3	0
Total Votes Cast	22	100.00%	<div><div></div></div>	19	3	0
Overvotes	0			0	0	0
Undervotes	147			89	58	0

REP UNITED STATES SENATOR

Vote For 1

	TOTAL	VOTE %		ELECTIO N DAY	MAIL VOTE	PROVISI ONAL
KATHY BARNETTE	63	27.88%	<div><div></div></div>	57	6	0
MEHMET OZ	59	26.11%	<div><div></div></div>	42	17	0
GEORGE BOCHETTO	2	0.88%	<div><div></div></div>	1	1	0
JEFF BARTOS	6	2.65%	<div><div></div></div>	4	2	0
DAVE MCCORMICK	71	31.42%	<div><div></div></div>	49	22	0
SEAN GALE	4	1.77%	<div><div></div></div>	1	3	0
CARLA SANDS	19	8.41%	<div><div></div></div>	11	8	0
Write-In Totals	2	0.88%	<div><div></div></div>	2	0	0
Total Votes Cast	226	100.00%	<div><div></div></div>	167	59	0
Overvotes	0			0	0	0
Undervotes	4			4	0	0

REP GOVERNOR

Vote For 1

	TOTAL	VOTE %		ELECTIO N DAY	MAIL VOTE	PROVISI ONAL
LOU BARLETTA	14	6.25%	<div><div></div></div>	13	1	0
DOUGLAS V MASTRIANO	97	43.30%	<div><div></div></div>	89	8	0
NCHE ZAMA	0	0.00%	<div><div></div></div>	0	0	0
DAVE WHITE	8	3.57%	<div><div></div></div>	4	4	0
MELISSA HART	36	16.07%	<div><div></div></div>	18	18	0
BILL MCSWAIN	51	22.77%	<div><div></div></div>	32	19	0
CHARLIE GEROW	4	1.79%	<div><div></div></div>	4	0	0
JOE GALE	3	1.34%	<div><div></div></div>	1	2	0
JAKE CORMAN	8	3.57%	<div><div></div></div>	2	6	0
Write-In Totals	3	1.34%	<div><div></div></div>	3	0	0
Total Votes Cast	224	100.00%	<div><div></div></div>	166	58	0
Overvotes	0			0	0	0
Undervotes	6			5	1	0

New Wilmington Boro

REP LIEUTENANT GOVERNOR

Vote For 1

	TOTAL	VOTE %		ELECTIO N DAY	MAIL VOTE	PROVISI ONAL
CLARICE SCHILLINGER	8	3.70%	<div><div></div></div>	6	2	0
JAMES EARL JONES	9	4.17%	<div><div></div></div>	5	4	0
RICK SACCONI	12	5.56%	<div><div></div></div>	10	2	0
JOHN BROWN	3	1.39%	<div><div></div></div>	3	0	0
CHRIS FRYE	120	55.56%	<div><div></div></div>	87	33	0
JEFF COLEMAN	4	1.85%	<div><div></div></div>	3	1	0
RUSS DIAMOND	4	1.85%	<div><div></div></div>	3	1	0
CARRIE LEWIS DELROSSO	39	18.06%	<div><div></div></div>	32	7	0
TEDDY DANIELS	16	7.41%	<div><div></div></div>	12	4	0
Write-In Totals	1	0.46%	<div><div></div></div>	1	0	0
Total Votes Cast	216	100.00%	<div><div></div></div>	162	54	0
Overvotes	1			0	1	0
Undervotes	13			9	4	0

REP REPRESENTATIVE IN CONGRESS 16TH DISTRICT

Vote For 1

	TOTAL	VOTE %		ELECTIO N DAY	MAIL VOTE	PROVISI ONAL
MIKE KELLY	207	98.10%	<div><div></div></div>	156	51	0
Write-In Totals	4	1.90%	<div><div></div></div>	3	1	0
Total Votes Cast	211	100.00%	<div><div></div></div>	159	52	0
Overvotes	0			0	0	0
Undervotes	19			12	7	0

REP SENATOR IN THE GENERAL ASSEMBLY 50TH DISTRICT

Vote For 1

	TOTAL	VOTE %		ELECTIO N DAY	MAIL VOTE	PROVISI ONAL
MICHELE BROOKS	207	98.57%	<div><div></div></div>	152	55	0
Write-In Totals	3	1.43%	<div><div></div></div>	2	1	0
Total Votes Cast	210	100.00%	<div><div></div></div>	154	56	0
Overvotes	0			0	0	0
Undervotes	20			17	3	0

REP REPRESENTATIVE IN THE GENERAL ASSEMBLY 9TH DISTRICT

Vote For 1

	TOTAL	VOTE %		ELECTIO N DAY	MAIL VOTE	PROVISI ONAL
DARRYL AUDIA	31	13.78%	<div><div></div></div>	21	10	0
NICK KERIN	118	52.44%	<div><div></div></div>	89	29	0
MARLA GALLO BROWN	75	33.33%	<div><div></div></div>	57	18	0
Write-In Totals	1	0.44%	<div><div></div></div>	1	0	0
Total Votes Cast	225	100.00%	<div><div></div></div>	168	57	0
Overvotes	0			0	0	0
Undervotes	5			3	2	0

New Wilmington Boro

REP MEMBER OF REPUBLICAN STATE COMMITTEE

Vote For 2

	TOTAL	VOTE %		ELECTIO N DAY	MAIL VOTE	PROVISI ONAL
SHERRY J PATTON	88	24.24%	<div><div></div></div>	64	24	0
JEANIE STEELE	98	27.00%	<div><div></div></div>	70	28	0
DALE TURNER	173	47.66%	<div><div></div></div>	122	51	0
Write-In Totals	4	1.10%	<div><div></div></div>	4	0	0
Total Votes Cast	363	100.00%	<div><div></div></div>	260	103	0
Overvotes	0			0	0	0
Undervotes	97			82	15	0

S.N.P.J. Boro

Statistics

	TOTAL	ELECTIO N DAY	MAIL VOTE	PROVISI ONAL
Registered Voters - Total	8			
Registered Voters - DEMOCRATIC	3			
Registered Voters - REPUBLICAN	3			
Registered Voters - NONPARTISAN	2			
Ballots Cast - Total	5	0	5	0
Ballots Cast - DEMOCRATIC	3	0	3	0
Ballots Cast - REPUBLICAN	2	0	2	0
Ballots Cast - NONPARTISAN	0	0	0	0
Ballots Cast - Blank	0	0	0	0
Voter Turnout - Total	62.50%			
Voter Turnout - DEMOCRATIC	100.00%			
Voter Turnout - REPUBLICAN	66.67%			
Voter Turnout - NONPARTISAN	0.00%			

DEM UNITED STATES SENATOR

Vote For 1

	TOTAL	VOTE %		ELECTIO N DAY	MAIL VOTE	PROVISI ONAL
ALEX KHALIL	0	0.00%	<div></div>	0	0	0
CONOR LAMB	2	66.67%	<div></div>	0	2	0
MALCOLM KENYATTA	0	0.00%	<div></div>	0	0	0
JOHN FETTERMAN	1	33.33%	<div></div>	0	1	0
Write-In Totals	0	0.00%	<div></div>	0	0	0
Total Votes Cast	3	100.00%	<div></div>	0	3	0
Overvotes	0			0	0	0
Undervotes	0			0	0	0

DEM GOVERNOR

Vote For 1

	TOTAL	VOTE %		ELECTIO N DAY	MAIL VOTE	PROVISI ONAL
JOSH SHAPIRO	3	100.00%	<div></div>	0	3	0
Write-In Totals	0	0.00%	<div></div>	0	0	0
Total Votes Cast	3	100.00%	<div></div>	0	3	0
Overvotes	0			0	0	0
Undervotes	0			0	0	0

DEM LIEUTENANT GOVERNOR

Vote For 1

	TOTAL	VOTE %		ELECTIO N DAY	MAIL VOTE	PROVISI ONAL
AUSTIN DAVIS	3	100.00%	<div></div>	0	3	0
RAY SOSA	0	0.00%	<div></div>	0	0	0
BRIAN SIMS	0	0.00%	<div></div>	0	0	0
Write-In Totals	0	0.00%	<div></div>	0	0	0
Total Votes Cast	3	100.00%	<div></div>	0	3	0
Overvotes	0			0	0	0
Undervotes	0			0	0	0

S.N.P.J. Boro

DEM REPRESENTATIVE IN CONGRESS 16TH DISTRICT

Vote For 1

	TOTAL	VOTE %		ELECTIO N DAY	MAIL VOTE	PROVISI ONAL
DAN PASTORE	1	33.33%	<div><div></div></div>	0	1	0
RICK TELESZ	2	66.67%	<div><div></div></div>	0	2	0
Write-In Totals	0	0.00%	<div><div></div></div>	0	0	0
Total Votes Cast	3	100.00%	<div><div></div></div>	0	3	0
Overvotes	0			0	0	0
Undervotes	0			0	0	0

DEM SENATOR IN THE GENERAL ASSEMBLY 50TH DISTRICT

Vote For 1

	TOTAL	VOTE %		ELECTIO N DAY	MAIL VOTE	PROVISI ONAL
RIANNA CZECH	3	100.00%	<div><div></div></div>	0	3	0
Write-In Totals	0	0.00%	<div><div></div></div>	0	0	0
Total Votes Cast	3	100.00%	<div><div></div></div>	0	3	0
Overvotes	0			0	0	0
Undervotes	0			0	0	0

DEM REPRESENTATIVE IN THE GENERAL ASSEMBLY 9TH DISTRICT

Vote For 1

	TOTAL	VOTE %		ELECTIO N DAY	MAIL VOTE	PROVISI ONAL
CHRIS SAINATO	3	100.00%	<div><div></div></div>	0	3	0
Write-In Totals	0	0.00%	<div><div></div></div>	0	0	0
Total Votes Cast	3	100.00%	<div><div></div></div>	0	3	0
Overvotes	0			0	0	0
Undervotes	0			0	0	0

DEM MEMBER OF DEMOCRATIC STATE COMMITTEE

Vote For 2

	TOTAL	VOTE %		ELECTIO N DAY	MAIL VOTE	PROVISI ONAL
MIRA LOU THOMPSON	2	100.00%	<div><div></div></div>	0	2	0
Write-In Totals	0	0.00%	<div><div></div></div>	0	0	0
Total Votes Cast	2	100.00%	<div><div></div></div>	0	2	0
Overvotes	0			0	0	0
Undervotes	4			0	4	0

DEM MEMBER OF DEMOCRATIC COUNTY COMMITTEE - MALE S.N.P.J. Boro

Vote For 1

	TOTAL	VOTE %		ELECTIO N DAY	MAIL VOTE	PROVISI ONAL
Write-In Totals	0			0	0	0
Total Votes Cast	0			0	0	0
Overvotes	0			0	0	0
Undervotes	3			0	3	0

S.N.P.J. Boro

DEM MEMBER OF DEMOCRATIC COUNTY COMMITTEE - FEMALE S.N.P.J. Boro

Vote For 1

	TOTAL	VOTE %	ELECTIO N DAY	MAIL VOTE	PROVISI ONAL
Write-In Totals	0		0	0	0
Total Votes Cast	0		0	0	0
Overvotes	0		0	0	0
Undervotes	3		0	3	0

REP UNITED STATES SENATOR

Vote For 1

	TOTAL	VOTE %	ELECTIO N DAY	MAIL VOTE	PROVISI ONAL
KATHY BARNETTE	0	0.00%	0	0	0
MEHMET OZ	1	50.00%	0	1	0
GEORGE BOCHETTO	0	0.00%	0	0	0
JEFF BARTOS	0	0.00%	0	0	0
DAVE MCCORMICK	1	50.00%	0	1	0
SEAN GALE	0	0.00%	0	0	0
CARLA SANDS	0	0.00%	0	0	0
Write-In Totals	0	0.00%	0	0	0
Total Votes Cast	2	100.00%	0	2	0
Overvotes	0		0	0	0
Undervotes	0		0	0	0

REP GOVERNOR

Vote For 1

	TOTAL	VOTE %	ELECTIO N DAY	MAIL VOTE	PROVISI ONAL
LOU BARLETTA	0	0.00%	0	0	0
DOUGLAS V MASTRIANO	1	50.00%	0	1	0
NCHE ZAMA	0	0.00%	0	0	0
DAVE WHITE	0	0.00%	0	0	0
MELISSA HART	0	0.00%	0	0	0
BILL MCSWAIN	0	0.00%	0	0	0
CHARLIE GEROW	0	0.00%	0	0	0
JOE GALE	0	0.00%	0	0	0
JAKE CORMAN	1	50.00%	0	1	0
Write-In Totals	0	0.00%	0	0	0
Total Votes Cast	2	100.00%	0	2	0
Overvotes	0		0	0	0
Undervotes	0		0	0	0

S.N.P.J. Boro

REP LIEUTENANT GOVERNOR

Vote For 1

	TOTAL	VOTE %		ELECTIO N DAY	MAIL VOTE	PROVISI ONAL
CLARICE SCHILLINGER	0	0.00%	<div></div>	0	0	0
JAMES EARL JONES	0	0.00%	<div></div>	0	0	0
RICK SACCONI	1	50.00%	<div></div>	0	1	0
JOHN BROWN	0	0.00%	<div></div>	0	0	0
CHRIS FRYE	0	0.00%	<div></div>	0	0	0
JEFF COLEMAN	0	0.00%	<div></div>	0	0	0
RUSS DIAMOND	0	0.00%	<div></div>	0	0	0
CARRIE LEWIS DELROSSO	0	0.00%	<div></div>	0	0	0
TEDDY DANIELS	1	50.00%	<div></div>	0	1	0
Write-In Totals	0	0.00%	<div></div>	0	0	0
Total Votes Cast	2	100.00%	<div></div>	0	2	0
Overvotes	0			0	0	0
Undervotes	0			0	0	0

REP REPRESENTATIVE IN CONGRESS 16TH DISTRICT

Vote For 1

	TOTAL	VOTE %		ELECTIO N DAY	MAIL VOTE	PROVISI ONAL
MIKE KELLY	2	100.00%	<div></div>	0	2	0
Write-In Totals	0	0.00%	<div></div>	0	0	0
Total Votes Cast	2	100.00%	<div></div>	0	2	0
Overvotes	0			0	0	0
Undervotes	0			0	0	0

REP SENATOR IN THE GENERAL ASSEMBLY 50TH DISTRICT

Vote For 1

	TOTAL	VOTE %		ELECTIO N DAY	MAIL VOTE	PROVISI ONAL
MICHELE BROOKS	2	100.00%	<div></div>	0	2	0
Write-In Totals	0	0.00%	<div></div>	0	0	0
Total Votes Cast	2	100.00%	<div></div>	0	2	0
Overvotes	0			0	0	0
Undervotes	0			0	0	0

REP REPRESENTATIVE IN THE GENERAL ASSEMBLY 9TH DISTRICT

Vote For 1

	TOTAL	VOTE %		ELECTIO N DAY	MAIL VOTE	PROVISI ONAL
DARRYL AUDIA	0	0.00%	<div></div>	0	0	0
NICK KERIN	1	50.00%	<div></div>	0	1	0
MARLA GALLO BROWN	1	50.00%	<div></div>	0	1	0
Write-In Totals	0	0.00%	<div></div>	0	0	0
Total Votes Cast	2	100.00%	<div></div>	0	2	0
Overvotes	0			0	0	0
Undervotes	0			0	0	0

S.N.P.J. Boro

REP MEMBER OF REPUBLICAN STATE COMMITTEE

Vote For 2

	TOTAL	VOTE %		ELECTIO N DAY	MAIL VOTE	PROVISI ONAL
SHERRY J PATTON	1	25.00%	<div><div></div></div>	0	1	0
JEANIE STEELE	1	25.00%	<div><div></div></div>	0	1	0
DALE TURNER	2	50.00%	<div><div></div></div>	0	2	0
Write-In Totals	0	0.00%	<div><div></div></div>	0	0	0
Total Votes Cast	4	100.00%	<div><div></div></div>	0	4	0
Overvotes	0			0	0	0
Undervotes	0			0	0	0

South New Castle Boro

Statistics

	TOTAL	ELECTIO N DAY	MAIL VOTE	PROVISI ONAL
Registered Voters - Total	429			
Registered Voters - DEMOCRATIC	169			
Registered Voters - REPUBLICAN	203			
Registered Voters - NONPARTISAN	57			
Ballots Cast - Total	131	96	35	0
Ballots Cast - DEMOCRATIC	58	37	21	0
Ballots Cast - REPUBLICAN	73	59	14	0
Ballots Cast - NONPARTISAN	0	0	0	0
Ballots Cast - Blank	0	0	0	0
Voter Turnout - Total	30.54%			
Voter Turnout - DEMOCRATIC	34.32%			
Voter Turnout - REPUBLICAN	35.96%			
Voter Turnout - NONPARTISAN	0.00%			

DEM UNITED STATES SENATOR

Vote For 1

	TOTAL	VOTE %		ELECTIO N DAY	MAIL VOTE	PROVISI ONAL
ALEX KHALIL	2	3.51%	<div><div></div></div>	2	0	0
CONOR LAMB	19	33.33%	<div><div></div></div>	8	11	0
MALCOLM KENYATTA	2	3.51%	<div><div></div></div>	2	0	0
JOHN FETTERMAN	33	57.89%	<div><div></div></div>	23	10	0
Write-In Totals	1	1.75%	<div><div></div></div>	1	0	0
Total Votes Cast	57	100.00%	<div><div></div></div>	36	21	0
Overvotes	0			0	0	0
Undervotes	1			1	0	0

DEM GOVERNOR

Vote For 1

	TOTAL	VOTE %		ELECTIO N DAY	MAIL VOTE	PROVISI ONAL
JOSH SHAPIRO	51	98.08%	<div><div></div></div>	31	20	0
Write-In Totals	1	1.92%	<div><div></div></div>	1	0	0
Total Votes Cast	52	100.00%	<div><div></div></div>	32	20	0
Overvotes	0			0	0	0
Undervotes	6			5	1	0

DEM LIEUTENANT GOVERNOR

Vote For 1

	TOTAL	VOTE %		ELECTIO N DAY	MAIL VOTE	PROVISI ONAL
AUSTIN DAVIS	38	71.70%	<div><div></div></div>	20	18	0
RAY SOSA	2	3.77%	<div><div></div></div>	1	1	0
BRIAN SIMS	13	24.53%	<div><div></div></div>	13	0	0
Write-In Totals	0	0.00%	<div><div></div></div>	0	0	0
Total Votes Cast	53	100.00%	<div><div></div></div>	34	19	0
Overvotes	0			0	0	0
Undervotes	5			3	2	0

South New Castle Boro

DEM REPRESENTATIVE IN CONGRESS 16TH DISTRICT

Vote For 1

	TOTAL	VOTE %		ELECTIO N DAY	MAIL VOTE	PROVISI ONAL
DAN PASTORE	7	13.21%	<div><div></div></div>	7	0	0
RICK TELESZ	46	86.79%	<div><div></div></div>	26	20	0
Write-In Totals	0	0.00%	<div><div></div></div>	0	0	0
Total Votes Cast	53	100.00%	<div><div></div></div>	33	20	0
Overvotes	0			0	0	0
Undervotes	5			4	1	0

DEM SENATOR IN THE GENERAL ASSEMBLY 50TH DISTRICT

Vote For 1

	TOTAL	VOTE %		ELECTIO N DAY	MAIL VOTE	PROVISI ONAL
RIANNA CZECH	49	98.00%	<div><div></div></div>	30	19	0
Write-In Totals	1	2.00%	<div><div></div></div>	1	0	0
Total Votes Cast	50	100.00%	<div><div></div></div>	31	19	0
Overvotes	0			0	0	0
Undervotes	8			6	2	0

DEM REPRESENTATIVE IN THE GENERAL ASSEMBLY 9TH DISTRICT

Vote For 1

	TOTAL	VOTE %		ELECTIO N DAY	MAIL VOTE	PROVISI ONAL
CHRIS SAINATO	50	94.34%	<div><div></div></div>	31	19	0
Write-In Totals	3	5.66%	<div><div></div></div>	2	1	0
Total Votes Cast	53	100.00%	<div><div></div></div>	33	20	0
Overvotes	0			0	0	0
Undervotes	5			4	1	0

DEM MEMBER OF DEMOCRATIC STATE COMMITTEE

Vote For 2

	TOTAL	VOTE %		ELECTIO N DAY	MAIL VOTE	PROVISI ONAL
MIRA LOU THOMPSON	50	98.04%	<div><div></div></div>	32	18	0
Write-In Totals	1	1.96%	<div><div></div></div>	1	0	0
Total Votes Cast	51	100.00%	<div><div></div></div>	33	18	0
Overvotes	0			0	0	0
Undervotes	65			41	24	0

DEM MEMBER OF DEMOCRATIC COUNTY COMMITTEE - MALE South New Castle Boro

Vote For 1

	TOTAL	VOTE %		ELECTIO N DAY	MAIL VOTE	PROVISI ONAL
Write-In Totals	3	100.00%	<div><div></div></div>	3	0	0
Total Votes Cast	3	100.00%	<div><div></div></div>	3	0	0
Overvotes	0			0	0	0
Undervotes	55			34	21	0

South New Castle Boro

DEM MEMBER OF DEMOCRATIC COUNTY COMMITTEE - FEMALE South New Castle Boro

Vote For 1

	TOTAL	VOTE %	ELECTIO N DAY	MAIL VOTE	PROVISI ONAL
Write-In Totals	3	100.00% <div><div></div></div>	3	0	0
Total Votes Cast	3	100.00% <div><div></div></div>	3	0	0
Overvotes	0		0	0	0
Undervotes	55		34	21	0

REP UNITED STATES SENATOR

Vote For 1

	TOTAL	VOTE %	ELECTIO N DAY	MAIL VOTE	PROVISI ONAL
KATHY BARNETTE	10	13.70% <div><div></div></div>	10	0	0
MEHMET OZ	24	32.88% <div><div></div></div>	21	3	0
GEORGE BOCHETTO	0	0.00% <div><div></div></div>	0	0	0
JEFF BARTOS	0	0.00% <div><div></div></div>	0	0	0
DAVE MCCORMICK	35	47.95% <div><div></div></div>	25	10	0
SEAN GALE	1	1.37% <div><div></div></div>	1	0	0
CARLA SANDS	3	4.11% <div><div></div></div>	2	1	0
Write-In Totals	0	0.00% <div><div></div></div>	0	0	0
Total Votes Cast	73	100.00% <div><div></div></div>	59	14	0
Overvotes	0		0	0	0
Undervotes	0		0	0	0

REP GOVERNOR

Vote For 1

	TOTAL	VOTE %	ELECTIO N DAY	MAIL VOTE	PROVISI ONAL
LOU BARLETTA	6	8.33% <div><div></div></div>	6	0	0
DOUGLAS V MASTRIANO	32	44.44% <div><div></div></div>	31	1	0
NCHE ZAMA	0	0.00% <div><div></div></div>	0	0	0
DAVE WHITE	10	13.89% <div><div></div></div>	7	3	0
MELISSA HART	7	9.72% <div><div></div></div>	3	4	0
BILL MCSWAIN	16	22.22% <div><div></div></div>	11	5	0
CHARLIE GEROW	0	0.00% <div><div></div></div>	0	0	0
JOE GALE	0	0.00% <div><div></div></div>	0	0	0
JAKE CORMAN	1	1.39% <div><div></div></div>	0	1	0
Write-In Totals	0	0.00% <div><div></div></div>	0	0	0
Total Votes Cast	72	100.00% <div><div></div></div>	58	14	0
Overvotes	0		0	0	0
Undervotes	1		1	0	0

South New Castle Boro

REP LIEUTENANT GOVERNOR

Vote For 1

	TOTAL	VOTE %	ELECTIO N DAY	MAIL VOTE	PROVISI ONAL
CLARICE SCHILLINGER	4	5.88% <div><div></div></div>	3	1	0
JAMES EARL JONES	0	0.00% <div><div></div></div>	0	0	0
RICK SACCONI	10	14.71% <div><div></div></div>	8	2	0
JOHN BROWN	3	4.41% <div><div></div></div>	2	1	0
CHRIS FRYE	27	39.71% <div><div></div></div>	22	5	0
JEFF COLEMAN	4	5.88% <div><div></div></div>	2	2	0
RUSS DIAMOND	0	0.00% <div><div></div></div>	0	0	0
CARRIE LEWIS DELROSSO	13	19.12% <div><div></div></div>	11	2	0
TEDDY DANIELS	7	10.29% <div><div></div></div>	7	0	0
Write-In Totals	0	0.00% <div><div></div></div>	0	0	0
Total Votes Cast	68	100.00% <div><div></div></div>	55	13	0
Overvotes	1		0	1	0
Undervotes	4		4	0	0

REP REPRESENTATIVE IN CONGRESS 16TH DISTRICT

Vote For 1

	TOTAL	VOTE %	ELECTIO N DAY	MAIL VOTE	PROVISI ONAL
MIKE KELLY	63	100.00% <div><div></div></div>	50	13	0
Write-In Totals	0	0.00% <div><div></div></div>	0	0	0
Total Votes Cast	63	100.00% <div><div></div></div>	50	13	0
Overvotes	0		0	0	0
Undervotes	10		9	1	0

REP SENATOR IN THE GENERAL ASSEMBLY 50TH DISTRICT

Vote For 1

	TOTAL	VOTE %	ELECTIO N DAY	MAIL VOTE	PROVISI ONAL
MICHELE BROOKS	62	98.41% <div><div></div></div>	50	12	0
Write-In Totals	1	1.59% <div><div></div></div>	1	0	0
Total Votes Cast	63	100.00% <div><div></div></div>	51	12	0
Overvotes	0		0	0	0
Undervotes	10		8	2	0

REP REPRESENTATIVE IN THE GENERAL ASSEMBLY 9TH DISTRICT

Vote For 1

	TOTAL	VOTE %	ELECTIO N DAY	MAIL VOTE	PROVISI ONAL
DARRYL AUDIA	15	20.55% <div><div></div></div>	12	3	0
NICK KERIN	26	35.62% <div><div></div></div>	19	7	0
MARLA GALLO BROWN	32	43.84% <div><div></div></div>	28	4	0
Write-In Totals	0	0.00% <div><div></div></div>	0	0	0
Total Votes Cast	73	100.00% <div><div></div></div>	59	14	0
Overvotes	0		0	0	0
Undervotes	0		0	0	0

South New Castle Boro

REP MEMBER OF REPUBLICAN STATE COMMITTEE

Vote For 2

	TOTAL	VOTE %		ELECTIO N DAY	MAIL VOTE	PROVISI ONAL
SHERRY J PATTON	25	22.94%	<div><div></div></div>	20	5	0
JEANIE STEELE	32	29.36%	<div><div></div></div>	23	9	0
DALE TURNER	52	47.71%	<div><div></div></div>	40	12	0
Write-In Totals	0	0.00%	<div><div></div></div>	0	0	0
Total Votes Cast	109	100.00%	<div><div></div></div>	83	26	0
Overvotes	0			0	0	0
Undervotes	37			35	2	0

Volant Boro

Statistics

	TOTAL	ELECTIO N DAY	MAIL VOTE	PROVISI ONAL
Registered Voters - Total	102			
Registered Voters - DEMOCRATIC	28			
Registered Voters - REPUBLICAN	64			
Registered Voters - NONPARTISAN	10			
Ballots Cast - Total	41	37	4	0
Ballots Cast - DEMOCRATIC	11	7	4	0
Ballots Cast - REPUBLICAN	30	30	0	0
Ballots Cast - NONPARTISAN	0	0	0	0
Ballots Cast - Blank	0	0	0	0
Voter Turnout - Total	40.20%			
Voter Turnout - DEMOCRATIC	39.29%			
Voter Turnout - REPUBLICAN	46.88%			
Voter Turnout - NONPARTISAN	0.00%			

DEM UNITED STATES SENATOR

Vote For 1

	TOTAL	VOTE %		ELECTIO N DAY	MAIL VOTE	PROVISI ONAL
ALEX KHALIL	0	0.00%	<div></div>	0	0	0
CONOR LAMB	4	36.36%	<div></div>	3	1	0
MALCOLM KENYATTA	0	0.00%	<div></div>	0	0	0
JOHN FETTERMAN	7	63.64%	<div></div>	4	3	0
Write-In Totals	0	0.00%	<div></div>	0	0	0
Total Votes Cast	11	100.00%	<div></div>	7	4	0
Overvotes	0			0	0	0
Undervotes	0			0	0	0

DEM GOVERNOR

Vote For 1

	TOTAL	VOTE %		ELECTIO N DAY	MAIL VOTE	PROVISI ONAL
JOSH SHAPIRO	11	100.00%	<div></div>	7	4	0
Write-In Totals	0	0.00%	<div></div>	0	0	0
Total Votes Cast	11	100.00%	<div></div>	7	4	0
Overvotes	0			0	0	0
Undervotes	0			0	0	0

DEM LIEUTENANT GOVERNOR

Vote For 1

	TOTAL	VOTE %		ELECTIO N DAY	MAIL VOTE	PROVISI ONAL
AUSTIN DAVIS	8	80.00%	<div></div>	5	3	0
RAY SOSA	0	0.00%	<div></div>	0	0	0
BRIAN SIMS	2	20.00%	<div></div>	1	1	0
Write-In Totals	0	0.00%	<div></div>	0	0	0
Total Votes Cast	10	100.00%	<div></div>	6	4	0
Overvotes	0			0	0	0
Undervotes	1			1	0	0

Volant Boro

DEM REPRESENTATIVE IN CONGRESS 16TH DISTRICT

Vote For 1

	TOTAL	VOTE %		ELECTIO N DAY	MAIL VOTE	PROVISI ONAL
DAN PASTORE	0	0.00%	<div></div>	0	0	0
RICK TELESZ	11	100.00%	<div></div>	7	4	0
Write-In Totals	0	0.00%	<div></div>	0	0	0
Total Votes Cast	11	100.00%	<div></div>	7	4	0
Overvotes	0			0	0	0
Undervotes	0			0	0	0

DEM SENATOR IN THE GENERAL ASSEMBLY 50TH DISTRICT

Vote For 1

	TOTAL	VOTE %		ELECTIO N DAY	MAIL VOTE	PROVISI ONAL
RIANNA CZECH	10	100.00%	<div></div>	6	4	0
Write-In Totals	0	0.00%	<div></div>	0	0	0
Total Votes Cast	10	100.00%	<div></div>	6	4	0
Overvotes	0			0	0	0
Undervotes	1			1	0	0

DEM REPRESENTATIVE IN THE GENERAL ASSEMBLY 8TH DISTRICT

Vote For 1

	TOTAL	VOTE %		ELECTIO N DAY	MAIL VOTE	PROVISI ONAL
Write-In Totals	0			0	0	0
Total Votes Cast	0			0	0	0
Overvotes	0			0	0	0
Undervotes	11			7	4	0

DEM MEMBER OF DEMOCRATIC STATE COMMITTEE

Vote For 2

	TOTAL	VOTE %		ELECTIO N DAY	MAIL VOTE	PROVISI ONAL
MIRA LOU THOMPSON	11	100.00%	<div></div>	7	4	0
Write-In Totals	0	0.00%	<div></div>	0	0	0
Total Votes Cast	11	100.00%	<div></div>	7	4	0
Overvotes	0			0	0	0
Undervotes	11			7	4	0

DEM MEMBER OF DEMOCRATIC COUNTY COMMITTEE - MALE Volant Boro

Vote For 1

	TOTAL	VOTE %		ELECTIO N DAY	MAIL VOTE	PROVISI ONAL
Write-In Totals	0			0	0	0
Total Votes Cast	0			0	0	0
Overvotes	0			0	0	0
Undervotes	11			7	4	0

Volant Boro

DEM MEMBER OF DEMOCRATIC COUNTY COMMITTEE - FEMALE Volant Boro

Vote For 1

	TOTAL	VOTE %	ELECTIO N DAY	MAIL VOTE	PROVISI ONAL
Write-In Totals	0		0	0	0
Total Votes Cast	0		0	0	0
Overvotes	0		0	0	0
Undervotes	11		7	4	0

REP UNITED STATES SENATOR

Vote For 1

	TOTAL	VOTE %	ELECTIO N DAY	MAIL VOTE	PROVISI ONAL
KATHY BARNETTE	11	36.67% <div><div></div></div>	11	0	0
MEHMET OZ	8	26.67% <div><div></div></div>	8	0	0
GEORGE BOCHETTO	0	0.00% <div><div></div></div>	0	0	0
JEFF BARTOS	1	3.33% <div><div></div></div>	1	0	0
DAVE MCCORMICK	5	16.67% <div><div></div></div>	5	0	0
SEAN GALE	0	0.00% <div><div></div></div>	0	0	0
CARLA SANDS	5	16.67% <div><div></div></div>	5	0	0
Write-In Totals	0	0.00% <div><div></div></div>	0	0	0
Total Votes Cast	30	100.00% <div><div></div></div>	30	0	0
Overvotes	0		0	0	0
Undervotes	0		0	0	0

REP GOVERNOR

Vote For 1

	TOTAL	VOTE %	ELECTIO N DAY	MAIL VOTE	PROVISI ONAL
LOU BARLETTA	6	20.00% <div><div></div></div>	6	0	0
DOUGLAS V MASTRIANO	21	70.00% <div><div></div></div>	21	0	0
NCHE ZAMA	0	0.00% <div><div></div></div>	0	0	0
DAVE WHITE	1	3.33% <div><div></div></div>	1	0	0
MELISSA HART	0	0.00% <div><div></div></div>	0	0	0
BILL MCSWAIN	2	6.67% <div><div></div></div>	2	0	0
CHARLIE GEROW	0	0.00% <div><div></div></div>	0	0	0
JOE GALE	0	0.00% <div><div></div></div>	0	0	0
JAKE CORMAN	0	0.00% <div><div></div></div>	0	0	0
Write-In Totals	0	0.00% <div><div></div></div>	0	0	0
Total Votes Cast	30	100.00% <div><div></div></div>	30	0	0
Overvotes	0		0	0	0
Undervotes	0		0	0	0

Volant Boro

REP LIEUTENANT GOVERNOR

Vote For 1

	TOTAL	VOTE %		ELECTIO N DAY	MAIL VOTE	PROVISI ONAL
CLARICE SCHILLINGER	2	7.41%	<div><div></div></div>	2	0	0
JAMES EARL JONES	0	0.00%	<div><div></div></div>	0	0	0
RICK SACCONI	1	3.70%	<div><div></div></div>	1	0	0
JOHN BROWN	0	0.00%	<div><div></div></div>	0	0	0
CHRIS FRYE	13	48.15%	<div><div></div></div>	13	0	0
JEFF COLEMAN	0	0.00%	<div><div></div></div>	0	0	0
RUSS DIAMOND	0	0.00%	<div><div></div></div>	0	0	0
CARRIE LEWIS DELROSSO	3	11.11%	<div><div></div></div>	3	0	0
TEDDY DANIELS	8	29.63%	<div><div></div></div>	8	0	0
Write-In Totals	0	0.00%	<div><div></div></div>	0	0	0
Total Votes Cast	27	100.00%	<div><div></div></div>	27	0	0
Overvotes	0			0	0	0
Undervotes	3			3	0	0

REP REPRESENTATIVE IN CONGRESS 16TH DISTRICT

Vote For 1

	TOTAL	VOTE %		ELECTIO N DAY	MAIL VOTE	PROVISI ONAL
MIKE KELLY	30	100.00%	<div><div></div></div>	30	0	0
Write-In Totals	0	0.00%	<div><div></div></div>	0	0	0
Total Votes Cast	30	100.00%	<div><div></div></div>	30	0	0
Overvotes	0			0	0	0
Undervotes	0			0	0	0

REP SENATOR IN THE GENERAL ASSEMBLY 50TH DISTRICT

Vote For 1

	TOTAL	VOTE %		ELECTIO N DAY	MAIL VOTE	PROVISI ONAL
MICHELE BROOKS	29	100.00%	<div><div></div></div>	29	0	0
Write-In Totals	0	0.00%	<div><div></div></div>	0	0	0
Total Votes Cast	29	100.00%	<div><div></div></div>	29	0	0
Overvotes	0			0	0	0
Undervotes	1			1	0	0

REP REPRESENTATIVE IN THE GENERAL ASSEMBLY 8TH DISTRICT

Vote For 1

	TOTAL	VOTE %		ELECTIO N DAY	MAIL VOTE	PROVISI ONAL
JOHN L KENNEDY	13	43.33%	<div><div></div></div>	13	0	0
ERIC O DITULLIO	0	0.00%	<div><div></div></div>	0	0	0
AARON BERNSTINE	17	56.67%	<div><div></div></div>	17	0	0
Write-In Totals	0	0.00%	<div><div></div></div>	0	0	0
Total Votes Cast	30	100.00%	<div><div></div></div>	30	0	0
Overvotes	0			0	0	0
Undervotes	0			0	0	0

Volant Boro

REP MEMBER OF REPUBLICAN STATE COMMITTEE

Vote For 2

	TOTAL	VOTE %		ELECTIO N DAY	MAIL VOTE	PROVISI ONAL
SHERRY J PATTON	5	11.90%	<div><div></div></div>	5	0	0
JEANIE STEELE	14	33.33%	<div><div></div></div>	14	0	0
DALE TURNER	23	54.76%	<div><div></div></div>	23	0	0
Write-In Totals	0	0.00%	<div><div></div></div>	0	0	0
Total Votes Cast	42	100.00%	<div><div></div></div>	42	0	0
Overvotes	0			0	0	0
Undervotes	18			18	0	0

Wampum Boro

Statistics

	TOTAL	ELECTIO N DAY	MAIL VOTE	PROVISI ONAL
Registered Voters - Total	408			
Registered Voters - DEMOCRATIC	189			
Registered Voters - REPUBLICAN	165			
Registered Voters - NONPARTISAN	54			
Ballots Cast - Total	118	91	27	0
Ballots Cast - DEMOCRATIC	56	32	24	0
Ballots Cast - REPUBLICAN	62	59	3	0
Ballots Cast - NONPARTISAN	0	0	0	0
Ballots Cast - Blank	0	0	0	0
Voter Turnout - Total	28.92%			
Voter Turnout - DEMOCRATIC	29.63%			
Voter Turnout - REPUBLICAN	37.58%			
Voter Turnout - NONPARTISAN	0.00%			

DEM UNITED STATES SENATOR

Vote For 1

	TOTAL	VOTE %		ELECTIO N DAY	MAIL VOTE	PROVISI ONAL
ALEX KHALIL	1	1.79%	<div><div></div></div>	1	0	0
CONOR LAMB	23	41.07%	<div><div></div></div>	11	12	0
MALCOLM KENYATTA	0	0.00%	<div><div></div></div>	0	0	0
JOHN FETTERMAN	29	51.79%	<div><div></div></div>	17	12	0
Write-In Totals	3	5.36%	<div><div></div></div>	3	0	0
Total Votes Cast	56	100.00%	<div><div></div></div>	32	24	0
Overvotes	0			0	0	0
Undervotes	0			0	0	0

DEM GOVERNOR

Vote For 1

	TOTAL	VOTE %		ELECTIO N DAY	MAIL VOTE	PROVISI ONAL
JOSH SHAPIRO	52	94.55%	<div><div></div></div>	28	24	0
Write-In Totals	3	5.45%	<div><div></div></div>	3	0	0
Total Votes Cast	55	100.00%	<div><div></div></div>	31	24	0
Overvotes	0			0	0	0
Undervotes	1			1	0	0

DEM LIEUTENANT GOVERNOR

Vote For 1

	TOTAL	VOTE %		ELECTIO N DAY	MAIL VOTE	PROVISI ONAL
AUSTIN DAVIS	37	75.51%	<div><div></div></div>	19	18	0
RAY SOSA	3	6.12%	<div><div></div></div>	3	0	0
BRIAN SIMS	7	14.29%	<div><div></div></div>	4	3	0
Write-In Totals	2	4.08%	<div><div></div></div>	2	0	0
Total Votes Cast	49	100.00%	<div><div></div></div>	28	21	0
Overvotes	0			0	0	0
Undervotes	7			4	3	0

Wampum Boro

DEM REPRESENTATIVE IN CONGRESS 16TH DISTRICT

Vote For 1

	TOTAL	VOTE %		ELECTIO N DAY	MAIL VOTE	PROVISI ONAL
DAN PASTORE	8	15.38%	<div><div></div></div>	4	4	0
RICK TELESZ	41	78.85%	<div><div></div></div>	24	17	0
Write-In Totals	3	5.77%	<div><div></div></div>	3	0	0
Total Votes Cast	52	100.00%	<div><div></div></div>	31	21	0
Overvotes	0			0	0	0
Undervotes	4			1	3	0

DEM REPRESENTATIVE IN THE GENERAL ASSEMBLY 8TH DISTRICT

Vote For 1

	TOTAL	VOTE %		ELECTIO N DAY	MAIL VOTE	PROVISI ONAL
Write-In Totals	7	100.00%	<div><div></div></div>	6	1	0
Total Votes Cast	7	100.00%	<div><div></div></div>	6	1	0
Overvotes	0			0	0	0
Undervotes	49			26	23	0

DEM MEMBER OF DEMOCRATIC STATE COMMITTEE

Vote For 2

	TOTAL	VOTE %		ELECTIO N DAY	MAIL VOTE	PROVISI ONAL
MIRA LOU THOMPSON	47	97.92%	<div><div></div></div>	26	21	0
Write-In Totals	1	2.08%	<div><div></div></div>	1	0	0
Total Votes Cast	48	100.00%	<div><div></div></div>	27	21	0
Overvotes	0			0	0	0
Undervotes	64			37	27	0

DEM MEMBER OF DEMOCRATIC COUNTY COMMITTEE - MALE Wampum Boro

Vote For 1

	TOTAL	VOTE %		ELECTIO N DAY	MAIL VOTE	PROVISI ONAL
Write-In Totals	2	100.00%	<div><div></div></div>	2	0	0
Total Votes Cast	2	100.00%	<div><div></div></div>	2	0	0
Overvotes	0			0	0	0
Undervotes	54			30	24	0

DEM MEMBER OF DEMOCRATIC COUNTY COMMITTEE - FEMALE Wampum Boro

Vote For 1

	TOTAL	VOTE %		ELECTIO N DAY	MAIL VOTE	PROVISI ONAL
Write-In Totals	2	100.00%	<div><div></div></div>	2	0	0
Total Votes Cast	2	100.00%	<div><div></div></div>	2	0	0
Overvotes	0			0	0	0
Undervotes	54			30	24	0

Wampum Boro

REP UNITED STATES SENATOR

Vote For 1

	TOTAL	VOTE %		ELECTIO N DAY	MAIL VOTE	PROVISI ONAL
KATHY BARNETTE	20	33.33%	<div><div></div></div>	20	0	0
MEHMET OZ	17	28.33%	<div><div></div></div>	15	2	0
GEORGE BOCHETTO	0	0.00%	<div><div></div></div>	0	0	0
JEFF BARTOS	3	5.00%	<div><div></div></div>	3	0	0
DAVE MCCORMICK	19	31.67%	<div><div></div></div>	18	1	0
SEAN GALE	1	1.67%	<div><div></div></div>	1	0	0
CARLA SANDS	0	0.00%	<div><div></div></div>	0	0	0
Write-In Totals	0	0.00%	<div><div></div></div>	0	0	0
Total Votes Cast	60	100.00%	<div><div></div></div>	57	3	0
Overvotes	0			0	0	0
Undervotes	2			2	0	0

REP GOVERNOR

Vote For 1

	TOTAL	VOTE %		ELECTIO N DAY	MAIL VOTE	PROVISI ONAL
LOU BARLETTA	9	14.75%	<div><div></div></div>	8	1	0
DOUGLAS V MASTRIANO	28	45.90%	<div><div></div></div>	27	1	0
NCHE ZAMA	1	1.64%	<div><div></div></div>	1	0	0
DAVE WHITE	3	4.92%	<div><div></div></div>	3	0	0
MELISSA HART	7	11.48%	<div><div></div></div>	7	0	0
BILL MCSWAIN	9	14.75%	<div><div></div></div>	9	0	0
CHARLIE GEROW	0	0.00%	<div><div></div></div>	0	0	0
JOE GALE	0	0.00%	<div><div></div></div>	0	0	0
JAKE CORMAN	1	1.64%	<div><div></div></div>	1	0	0
Write-In Totals	3	4.92%	<div><div></div></div>	2	1	0
Total Votes Cast	61	100.00%	<div><div></div></div>	58	3	0
Overvotes	0			0	0	0
Undervotes	1			1	0	0

Wampum Boro

REP LIEUTENANT GOVERNOR

Vote For 1

	TOTAL	VOTE %		ELECTIO N DAY	MAIL VOTE	PROVISI ONAL
CLARICE SCHILLINGER	1	1.69%	<div><div></div></div>	1	0	0
JAMES EARL JONES	5	8.47%	<div><div></div></div>	5	0	0
RICK SACCONI	3	5.08%	<div><div></div></div>	3	0	0
JOHN BROWN	0	0.00%	<div><div></div></div>	0	0	0
CHRIS FRYE	19	32.20%	<div><div></div></div>	19	0	0
JEFF COLEMAN	2	3.39%	<div><div></div></div>	2	0	0
RUSS DIAMOND	1	1.69%	<div><div></div></div>	1	0	0
CARRIE LEWIS DELROSSO	21	35.59%	<div><div></div></div>	18	3	0
TEDDY DANIELS	7	11.86%	<div><div></div></div>	7	0	0
Write-In Totals	0	0.00%	<div><div></div></div>	0	0	0
Total Votes Cast	59	100.00%	<div><div></div></div>	56	3	0
Overvotes	0			0	0	0
Undervotes	3			3	0	0

REP REPRESENTATIVE IN CONGRESS 16TH DISTRICT

Vote For 1

	TOTAL	VOTE %		ELECTIO N DAY	MAIL VOTE	PROVISI ONAL
MIKE KELLY	55	100.00%	<div><div></div></div>	52	3	0
Write-In Totals	0	0.00%	<div><div></div></div>	0	0	0
Total Votes Cast	55	100.00%	<div><div></div></div>	52	3	0
Overvotes	0			0	0	0
Undervotes	7			7	0	0

REP REPRESENTATIVE IN THE GENERAL ASSEMBLY 8TH DISTRICT

Vote For 1

	TOTAL	VOTE %		ELECTIO N DAY	MAIL VOTE	PROVISI ONAL
JOHN L KENNEDY	3	4.92%	<div><div></div></div>	3	0	0
ERIC O DITULLIO	4	6.56%	<div><div></div></div>	4	0	0
AARON BERNSTINE	54	88.52%	<div><div></div></div>	51	3	0
Write-In Totals	0	0.00%	<div><div></div></div>	0	0	0
Total Votes Cast	61	100.00%	<div><div></div></div>	58	3	0
Overvotes	0			0	0	0
Undervotes	1			1	0	0

Wampum Boro

REP MEMBER OF REPUBLICAN STATE COMMITTEE

Vote For 2

	TOTAL	VOTE %		ELECTIO N DAY	MAIL VOTE	PROVISI ONAL
SHERRY J PATTON	26	30.23%	<div><div></div></div>	23	3	0
JEANIE STEELE	17	19.77%	<div><div></div></div>	17	0	0
DALE TURNER	43	50.00%	<div><div></div></div>	40	3	0
Write-In Totals	0	0.00%	<div><div></div></div>	0	0	0
Total Votes Cast	86	100.00%	<div><div></div></div>	80	6	0
Overvotes	0			0	0	0
Undervotes	38			38	0	0

Hickory Twp 1

Statistics

	TOTAL	ELECTIO N DAY	MAIL VOTE	PROVISI ONAL
Registered Voters - Total	738			
Registered Voters - DEMOCRATIC	189			
Registered Voters - REPUBLICAN	481			
Registered Voters - NONPARTISAN	68			
Ballots Cast - Total	291	259	32	0
Ballots Cast - DEMOCRATIC	88	61	27	0
Ballots Cast - REPUBLICAN	203	198	5	0
Ballots Cast - NONPARTISAN	0	0	0	0
Ballots Cast - Blank	0	0	0	0
Voter Turnout - Total	39.43%			
Voter Turnout - DEMOCRATIC	46.56%			
Voter Turnout - REPUBLICAN	42.20%			
Voter Turnout - NONPARTISAN	0.00%			

DEM UNITED STATES SENATOR

Vote For 1

	TOTAL	VOTE %		ELECTIO N DAY	MAIL VOTE	PROVISI ONAL
ALEX KHALIL	2	2.38%	<div><div></div></div>	2	0	0
CONOR LAMB	33	39.29%	<div><div></div></div>	20	13	0
MALCOLM KENYATTA	2	2.38%	<div><div></div></div>	2	0	0
JOHN FETTERMAN	45	53.57%	<div><div></div></div>	31	14	0
Write-In Totals	2	2.38%	<div><div></div></div>	2	0	0
Total Votes Cast	84	100.00%	<div><div></div></div>	57	27	0
Overvotes	2			2	0	0
Undervotes	2			2	0	0

DEM GOVERNOR

Vote For 1

	TOTAL	VOTE %		ELECTIO N DAY	MAIL VOTE	PROVISI ONAL
JOSH SHAPIRO	77	97.47%	<div><div></div></div>	51	26	0
Write-In Totals	2	2.53%	<div><div></div></div>	2	0	0
Total Votes Cast	79	100.00%	<div><div></div></div>	53	26	0
Overvotes	0			0	0	0
Undervotes	9			8	1	0

DEM LIEUTENANT GOVERNOR

Vote For 1

	TOTAL	VOTE %		ELECTIO N DAY	MAIL VOTE	PROVISI ONAL
AUSTIN DAVIS	55	72.37%	<div><div></div></div>	34	21	0
RAY SOSA	4	5.26%	<div><div></div></div>	2	2	0
BRIAN SIMS	15	19.74%	<div><div></div></div>	13	2	0
Write-In Totals	2	2.63%	<div><div></div></div>	2	0	0
Total Votes Cast	76	100.00%	<div><div></div></div>	51	25	0
Overvotes	0			0	0	0
Undervotes	12			10	2	0

Hickory Twp 1

DEM REPRESENTATIVE IN CONGRESS 16TH DISTRICT

Vote For 1

	TOTAL	VOTE %		ELECTIO N DAY	MAIL VOTE	PROVISI ONAL
DAN PASTORE	11	13.10%	<div><div></div></div>	6	5	0
RICK TELESZ	72	85.71%	<div><div></div></div>	50	22	0
Write-In Totals	1	1.19%	<div><div></div></div>	1	0	0
Total Votes Cast	84	100.00%	<div><div></div></div>	57	27	0
Overvotes	0			0	0	0
Undervotes	4			4	0	0

DEM SENATOR IN THE GENERAL ASSEMBLY 50TH DISTRICT

Vote For 1

	TOTAL	VOTE %		ELECTIO N DAY	MAIL VOTE	PROVISI ONAL
RIANNA CZECH	70	98.59%	<div><div></div></div>	46	24	0
Write-In Totals	1	1.41%	<div><div></div></div>	1	0	0
Total Votes Cast	71	100.00%	<div><div></div></div>	47	24	0
Overvotes	0			0	0	0
Undervotes	17			14	3	0

DEM REPRESENTATIVE IN THE GENERAL ASSEMBLY 9TH DISTRICT

Vote For 1

	TOTAL	VOTE %		ELECTIO N DAY	MAIL VOTE	PROVISI ONAL
CHRIS SAINATO	76	95.00%	<div><div></div></div>	50	26	0
Write-In Totals	4	5.00%	<div><div></div></div>	4	0	0
Total Votes Cast	80	100.00%	<div><div></div></div>	54	26	0
Overvotes	0			0	0	0
Undervotes	8			7	1	0

DEM MEMBER OF DEMOCRATIC STATE COMMITTEE

Vote For 2

	TOTAL	VOTE %		ELECTIO N DAY	MAIL VOTE	PROVISI ONAL
MIRA LOU THOMPSON	72	98.63%	<div><div></div></div>	50	22	0
Write-In Totals	1	1.37%	<div><div></div></div>	1	0	0
Total Votes Cast	73	100.00%	<div><div></div></div>	51	22	0
Overvotes	0			0	0	0
Undervotes	103			71	32	0

DEM MEMBER OF DEMOCRATIC COUNTY COMMITTEE - MALE Hickory Twp 1

Vote For 1

	TOTAL	VOTE %		ELECTIO N DAY	MAIL VOTE	PROVISI ONAL
Write-In Totals	1	100.00%	<div><div></div></div>	1	0	0
Total Votes Cast	1	100.00%	<div><div></div></div>	1	0	0
Overvotes	0			0	0	0
Undervotes	87			60	27	0

Hickory Twp 1

DEM MEMBER OF DEMOCRATIC COUNTY COMMITTEE - FEMALE Hickory Twp 1

Vote For 1

	TOTAL	VOTE %		ELECTIO N DAY	MAIL VOTE	PROVISI ONAL
Write-In Totals	1	100.00%	<div><div></div></div>	1	0	0
Total Votes Cast	1	100.00%	<div><div></div></div>	1	0	0
Overvotes	0			0	0	0
Undervotes	87			60	27	0

REP UNITED STATES SENATOR

Vote For 1

	TOTAL	VOTE %		ELECTIO N DAY	MAIL VOTE	PROVISI ONAL
KATHY BARNETTE	50	25.00%	<div><div></div></div>	50	0	0
MEHMET OZ	64	32.00%	<div><div></div></div>	64	0	0
GEORGE BOCHETTO	0	0.00%	<div><div></div></div>	0	0	0
JEFF BARTOS	9	4.50%	<div><div></div></div>	9	0	0
DAVE MCCORMICK	68	34.00%	<div><div></div></div>	64	4	0
SEAN GALE	1	0.50%	<div><div></div></div>	1	0	0
CARLA SANDS	7	3.50%	<div><div></div></div>	6	1	0
Write-In Totals	1	0.50%	<div><div></div></div>	1	0	0
Total Votes Cast	200	100.00%	<div><div></div></div>	195	5	0
Overvotes	2			2	0	0
Undervotes	1			1	0	0

REP GOVERNOR

Vote For 1

	TOTAL	VOTE %		ELECTIO N DAY	MAIL VOTE	PROVISI ONAL
LOU BARLETTA	23	11.44%	<div><div></div></div>	23	0	0
DOUGLAS V MASTRIANO	98	48.76%	<div><div></div></div>	97	1	0
NCHE ZAMA	1	0.50%	<div><div></div></div>	1	0	0
DAVE WHITE	18	8.96%	<div><div></div></div>	15	3	0
MELISSA HART	16	7.96%	<div><div></div></div>	15	1	0
BILL MCSWAIN	39	19.40%	<div><div></div></div>	39	0	0
CHARLIE GEROW	1	0.50%	<div><div></div></div>	1	0	0
JOE GALE	0	0.00%	<div><div></div></div>	0	0	0
JAKE CORMAN	5	2.49%	<div><div></div></div>	5	0	0
Write-In Totals	0	0.00%	<div><div></div></div>	0	0	0
Total Votes Cast	201	100.00%	<div><div></div></div>	196	5	0
Overvotes	0			0	0	0
Undervotes	2			2	0	0

Hickory Twp 1

REP LIEUTENANT GOVERNOR

Vote For 1

	TOTAL	VOTE %		ELECTIO N DAY	MAIL VOTE	PROVISI ONAL
CLARICE SCHILLINGER	2	1.02%	<div><div></div></div>	2	0	0
JAMES EARL JONES	4	2.04%	<div><div></div></div>	4	0	0
RICK SACCONI	25	12.76%	<div><div></div></div>	25	0	0
JOHN BROWN	1	0.51%	<div><div></div></div>	1	0	0
CHRIS FRYE	103	52.55%	<div><div></div></div>	102	1	0
JEFF COLEMAN	7	3.57%	<div><div></div></div>	7	0	0
RUSS DIAMOND	9	4.59%	<div><div></div></div>	9	0	0
CARRIE LEWIS DELROSSO	38	19.39%	<div><div></div></div>	34	4	0
TEDDY DANIELS	7	3.57%	<div><div></div></div>	7	0	0
Write-In Totals	0	0.00%	<div><div></div></div>	0	0	0
Total Votes Cast	196	100.00%	<div><div></div></div>	191	5	0
Overvotes	0			0	0	0
Undervotes	7			7	0	0

REP REPRESENTATIVE IN CONGRESS 16TH DISTRICT

Vote For 1

	TOTAL	VOTE %		ELECTIO N DAY	MAIL VOTE	PROVISI ONAL
MIKE KELLY	183	97.86%	<div><div></div></div>	178	5	0
Write-In Totals	4	2.14%	<div><div></div></div>	4	0	0
Total Votes Cast	187	100.00%	<div><div></div></div>	182	5	0
Overvotes	0			0	0	0
Undervotes	16			16	0	0

REP SENATOR IN THE GENERAL ASSEMBLY 50TH DISTRICT

Vote For 1

	TOTAL	VOTE %		ELECTIO N DAY	MAIL VOTE	PROVISI ONAL
MICHELE BROOKS	178	98.34%	<div><div></div></div>	173	5	0
Write-In Totals	3	1.66%	<div><div></div></div>	3	0	0
Total Votes Cast	181	100.00%	<div><div></div></div>	176	5	0
Overvotes	0			0	0	0
Undervotes	22			22	0	0

REP REPRESENTATIVE IN THE GENERAL ASSEMBLY 9TH DISTRICT

Vote For 1

	TOTAL	VOTE %		ELECTIO N DAY	MAIL VOTE	PROVISI ONAL
DARRYL AUDIA	81	40.30%	<div><div></div></div>	77	4	0
NICK KERIN	61	30.35%	<div><div></div></div>	61	0	0
MARLA GALLO BROWN	57	28.36%	<div><div></div></div>	57	0	0
Write-In Totals	2	1.00%	<div><div></div></div>	2	0	0
Total Votes Cast	201	100.00%	<div><div></div></div>	197	4	0
Overvotes	0			0	0	0
Undervotes	2			1	1	0

Hickory Twp 1

REP MEMBER OF REPUBLICAN STATE COMMITTEE

Vote For 2

	TOTAL	VOTE %		ELECTIO N DAY	MAIL VOTE	PROVISI ONAL
SHERRY J PATTON	39	12.83%	<div><div></div></div>	39	0	0
JEANIE STEELE	146	48.03%	<div><div></div></div>	141	5	0
DALE TURNER	116	38.16%	<div><div></div></div>	111	5	0
Write-In Totals	3	0.99%	<div><div></div></div>	3	0	0
Total Votes Cast	304	100.00%	<div><div></div></div>	294	10	0
Overvotes	0			0	0	0
Undervotes	102			102	0	0

Hickory Twp 2

Statistics

	TOTAL	ELECTIO N DAY	MAIL VOTE	PROVISI ONAL
Registered Voters - Total	947			
Registered Voters - DEMOCRATIC	326			
Registered Voters - REPUBLICAN	531			
Registered Voters - NONPARTISAN	90			
Ballots Cast - Total	384	330	54	0
Ballots Cast - DEMOCRATIC	115	82	33	0
Ballots Cast - REPUBLICAN	269	248	21	0
Ballots Cast - NONPARTISAN	0	0	0	0
Ballots Cast - Blank	0	0	0	0
Voter Turnout - Total	40.55%			
Voter Turnout - DEMOCRATIC	35.28%			
Voter Turnout - REPUBLICAN	50.66%			
Voter Turnout - NONPARTISAN	0.00%			

DEM UNITED STATES SENATOR

Vote For 1

	TOTAL	VOTE %		ELECTIO N DAY	MAIL VOTE	PROVISI ONAL
ALEX KHALIL	0	0.00%	<div></div>	0	0	0
CONOR LAMB	47	41.59%	<div></div>	30	17	0
MALCOLM KENYATTA	1	0.88%	<div></div>	1	0	0
JOHN FETTERMAN	64	56.64%	<div></div>	48	16	0
Write-In Totals	1	0.88%	<div></div>	1	0	0
Total Votes Cast	113	100.00%	<div></div>	80	33	0
Overvotes	0			0	0	0
Undervotes	2			2	0	0

DEM GOVERNOR

Vote For 1

	TOTAL	VOTE %		ELECTIO N DAY	MAIL VOTE	PROVISI ONAL
JOSH SHAPIRO	105	97.22%	<div></div>	72	33	0
Write-In Totals	3	2.78%	<div></div>	3	0	0
Total Votes Cast	108	100.00%	<div></div>	75	33	0
Overvotes	0			0	0	0
Undervotes	7			7	0	0

DEM LIEUTENANT GOVERNOR

Vote For 1

	TOTAL	VOTE %		ELECTIO N DAY	MAIL VOTE	PROVISI ONAL
AUSTIN DAVIS	81	77.88%	<div></div>	55	26	0
RAY SOSA	6	5.77%	<div></div>	3	3	0
BRIAN SIMS	12	11.54%	<div></div>	11	1	0
Write-In Totals	5	4.81%	<div></div>	5	0	0
Total Votes Cast	104	100.00%	<div></div>	74	30	0
Overvotes	0			0	0	0
Undervotes	11			8	3	0

Hickory Twp 2

DEM REPRESENTATIVE IN CONGRESS 16TH DISTRICT

Vote For 1

	TOTAL	VOTE %		ELECTIO N DAY	MAIL VOTE	PROVISI ONAL
DAN PASTORE	15	13.64%	<div><div></div></div>	11	4	0
RICK TELESZ	94	85.45%	<div><div></div></div>	65	29	0
Write-In Totals	1	0.91%	<div><div></div></div>	1	0	0
Total Votes Cast	110	100.00%	<div><div></div></div>	77	33	0
Overvotes	0			0	0	0
Undervotes	5			5	0	0

DEM SENATOR IN THE GENERAL ASSEMBLY 50TH DISTRICT

Vote For 1

	TOTAL	VOTE %		ELECTIO N DAY	MAIL VOTE	PROVISI ONAL
RIANNA CZECH	88	98.88%	<div><div></div></div>	60	28	0
Write-In Totals	1	1.12%	<div><div></div></div>	1	0	0
Total Votes Cast	89	100.00%	<div><div></div></div>	61	28	0
Overvotes	0			0	0	0
Undervotes	26			21	5	0

DEM REPRESENTATIVE IN THE GENERAL ASSEMBLY 9TH DISTRICT

Vote For 1

	TOTAL	VOTE %		ELECTIO N DAY	MAIL VOTE	PROVISI ONAL
CHRIS SAINATO	100	93.46%	<div><div></div></div>	67	33	0
Write-In Totals	7	6.54%	<div><div></div></div>	7	0	0
Total Votes Cast	107	100.00%	<div><div></div></div>	74	33	0
Overvotes	0			0	0	0
Undervotes	8			8	0	0

DEM MEMBER OF DEMOCRATIC STATE COMMITTEE

Vote For 2

	TOTAL	VOTE %		ELECTIO N DAY	MAIL VOTE	PROVISI ONAL
MIRA LOU THOMPSON	98	98.00%	<div><div></div></div>	69	29	0
Write-In Totals	2	2.00%	<div><div></div></div>	2	0	0
Total Votes Cast	100	100.00%	<div><div></div></div>	71	29	0
Overvotes	0			0	0	0
Undervotes	130			93	37	0

DEM MEMBER OF DEMOCRATIC COUNTY COMMITTEE - MALE Hickory Twp 2

Vote For 1

	TOTAL	VOTE %		ELECTIO N DAY	MAIL VOTE	PROVISI ONAL
Write-In Totals	6	100.00%	<div><div></div></div>	6	0	0
Total Votes Cast	6	100.00%	<div><div></div></div>	6	0	0
Overvotes	0			0	0	0
Undervotes	109			76	33	0

Hickory Twp 2

DEM MEMBER OF DEMOCRATIC COUNTY COMMITTEE - FEMALE Hickory Twp 2

Vote For 1

	TOTAL	VOTE %	ELECTIO N DAY	MAIL VOTE	PROVISI ONAL
Write-In Totals	5	100.00%	4	1	0
Total Votes Cast	5	100.00%	4	1	0
Overvotes	0		0	0	0
Undervotes	110		78	32	0

REP UNITED STATES SENATOR

Vote For 1

	TOTAL	VOTE %	ELECTIO N DAY	MAIL VOTE	PROVISI ONAL
KATHY BARNETTE	61	23.02%	58	3	0
MEHMET OZ	83	31.32%	82	1	0
GEORGE BOCHETTO	2	0.75%	2	0	0
JEFF BARTOS	9	3.40%	8	1	0
DAVE MCCORMICK	90	33.96%	77	13	0
SEAN GALE	4	1.51%	3	1	0
CARLA SANDS	14	5.28%	14	0	0
Write-In Totals	2	0.75%	1	1	0
Total Votes Cast	265	100.00%	245	20	0
Overvotes	0		0	0	0
Undervotes	2		1	1	0

REP GOVERNOR

Vote For 1

	TOTAL	VOTE %	ELECTIO N DAY	MAIL VOTE	PROVISI ONAL
LOU BARLETTA	23	8.78%	19	4	0
DOUGLAS V MASTRIANO	135	51.53%	133	2	0
NCHE ZAMA	3	1.14%	3	0	0
DAVE WHITE	24	9.16%	21	3	0
MELISSA HART	28	10.69%	24	4	0
BILL MCSWAIN	37	14.12%	32	5	0
CHARLIE GEROW	2	0.76%	1	1	0
JOE GALE	2	0.76%	1	1	0
JAKE CORMAN	6	2.29%	6	0	0
Write-In Totals	2	0.76%	2	0	0
Total Votes Cast	262	100.00%	242	20	0
Overvotes	1		1	0	0
Undervotes	6		5	1	0

Hickory Twp 2

REP LIEUTENANT GOVERNOR

Vote For 1

	TOTAL	VOTE %	ELECTIO N DAY	MAIL VOTE	PROVISI ONAL
CLARICE SCHILLINGER	6	2.31% <div><div></div></div>	6	0	0
JAMES EARL JONES	5	1.92% <div><div></div></div>	5	0	0
RICK SACCONI	31	11.92% <div><div></div></div>	26	5	0
JOHN BROWN	5	1.92% <div><div></div></div>	5	0	0
CHRIS FRYE	139	53.46% <div><div></div></div>	130	9	0
JEFF COLEMAN	7	2.69% <div><div></div></div>	6	1	0
RUSS DIAMOND	5	1.92% <div><div></div></div>	4	1	0
CARRIE LEWIS DELROSSO	42	16.15% <div><div></div></div>	40	2	0
TEDDY DANIELS	19	7.31% <div><div></div></div>	17	2	0
Write-In Totals	1	0.38% <div><div></div></div>	1	0	0
Total Votes Cast	260	100.00% <div><div></div></div>	240	20	0
Overvotes	0		0	0	0
Undervotes	9		8	1	0

REP REPRESENTATIVE IN CONGRESS 16TH DISTRICT

Vote For 1

	TOTAL	VOTE %	ELECTIO N DAY	MAIL VOTE	PROVISI ONAL
MIKE KELLY	247	98.80% <div><div></div></div>	229	18	0
Write-In Totals	3	1.20% <div><div></div></div>	1	2	0
Total Votes Cast	250	100.00% <div><div></div></div>	230	20	0
Overvotes	0		0	0	0
Undervotes	19		18	1	0

REP SENATOR IN THE GENERAL ASSEMBLY 50TH DISTRICT

Vote For 1

	TOTAL	VOTE %	ELECTIO N DAY	MAIL VOTE	PROVISI ONAL
MICHELE BROOKS	240	99.59% <div><div></div></div>	220	20	0
Write-In Totals	1	0.41% <div><div></div></div>	1	0	0
Total Votes Cast	241	100.00% <div><div></div></div>	221	20	0
Overvotes	0		0	0	0
Undervotes	28		27	1	0

REP REPRESENTATIVE IN THE GENERAL ASSEMBLY 9TH DISTRICT

Vote For 1

	TOTAL	VOTE %	ELECTIO N DAY	MAIL VOTE	PROVISI ONAL
DARRYL AUDIA	151	57.41% <div><div></div></div>	139	12	0
NICK KERIN	61	23.19% <div><div></div></div>	55	6	0
MARLA GALLO BROWN	50	19.01% <div><div></div></div>	47	3	0
Write-In Totals	1	0.38% <div><div></div></div>	1	0	0
Total Votes Cast	263	100.00% <div><div></div></div>	242	21	0
Overvotes	0		0	0	0
Undervotes	6		6	0	0

Hickory Twp 2

REP MEMBER OF REPUBLICAN STATE COMMITTEE

Vote For 2

	TOTAL	VOTE %		ELECTIO N DAY	MAIL VOTE	PROVISI ONAL
SHERRY J PATTON	39	9.26%	<div><div></div></div>	35	4	0
JEANIE STEELE	200	47.51%	<div><div></div></div>	186	14	0
DALE TURNER	173	41.09%	<div><div></div></div>	159	14	0
Write-In Totals	9	2.14%	<div><div></div></div>	5	4	0
Total Votes Cast	421	100.00%	<div><div></div></div>	385	36	0
Overvotes	0			0	0	0
Undervotes	117			111	6	0

Little Beaver Twp

Statistics

	TOTAL	ELECTIO N DAY	MAIL VOTE	PROVISI ONAL
Registered Voters - Total	769			
Registered Voters - DEMOCRATIC	190			
Registered Voters - REPUBLICAN	491			
Registered Voters - NONPARTISAN	88			
Ballots Cast - Total	282	254	28	0
Ballots Cast - DEMOCRATIC	51	33	18	0
Ballots Cast - REPUBLICAN	231	221	10	0
Ballots Cast - NONPARTISAN	0	0	0	0
Ballots Cast - Blank	0	0	0	0
Voter Turnout - Total	36.67%			
Voter Turnout - DEMOCRATIC	26.84%			
Voter Turnout - REPUBLICAN	47.05%			
Voter Turnout - NONPARTISAN	0.00%			

DEM UNITED STATES SENATOR

Vote For 1

	TOTAL	VOTE %		ELECTIO N DAY	MAIL VOTE	PROVISI ONAL
ALEX KHALIL	2	4.00%	<div><div></div></div>	2	0	0
CONOR LAMB	17	34.00%	<div><div></div></div>	11	6	0
MALCOLM KENYATTA	0	0.00%	<div><div></div></div>	0	0	0
JOHN FETTERMAN	31	62.00%	<div><div></div></div>	19	12	0
Write-In Totals	0	0.00%	<div><div></div></div>	0	0	0
Total Votes Cast	50	100.00%	<div><div></div></div>	32	18	0
Overvotes	0			0	0	0
Undervotes	1			1	0	0

DEM GOVERNOR

Vote For 1

	TOTAL	VOTE %		ELECTIO N DAY	MAIL VOTE	PROVISI ONAL
JOSH SHAPIRO	42	89.36%	<div><div></div></div>	27	15	0
Write-In Totals	5	10.64%	<div><div></div></div>	3	2	0
Total Votes Cast	47	100.00%	<div><div></div></div>	30	17	0
Overvotes	0			0	0	0
Undervotes	4			3	1	0

DEM LIEUTENANT GOVERNOR

Vote For 1

	TOTAL	VOTE %		ELECTIO N DAY	MAIL VOTE	PROVISI ONAL
AUSTIN DAVIS	38	77.55%	<div><div></div></div>	25	13	0
RAY SOSA	5	10.20%	<div><div></div></div>	1	4	0
BRIAN SIMS	5	10.20%	<div><div></div></div>	4	1	0
Write-In Totals	1	2.04%	<div><div></div></div>	1	0	0
Total Votes Cast	49	100.00%	<div><div></div></div>	31	18	0
Overvotes	0			0	0	0
Undervotes	2			2	0	0

Little Beaver Twp

DEM REPRESENTATIVE IN CONGRESS 16TH DISTRICT

Vote For 1

	TOTAL	VOTE %		ELECTIO N DAY	MAIL VOTE	PROVISI ONAL
DAN PASTORE	10	20.41%	<div><div></div></div>	5	5	0
RICK TELESZ	39	79.59%	<div><div></div></div>	26	13	0
Write-In Totals	0	0.00%	<div><div></div></div>	0	0	0
Total Votes Cast	49	100.00%	<div><div></div></div>	31	18	0
Overvotes	0			0	0	0
Undervotes	2			2	0	0

DEM REPRESENTATIVE IN THE GENERAL ASSEMBLY 8TH DISTRICT

Vote For 1

	TOTAL	VOTE %		ELECTIO N DAY	MAIL VOTE	PROVISI ONAL
Write-In Totals	1	100.00%	<div><div></div></div>	1	0	0
Total Votes Cast	1	100.00%	<div><div></div></div>	1	0	0
Overvotes	0			0	0	0
Undervotes	50			32	18	0

DEM MEMBER OF DEMOCRATIC STATE COMMITTEE

Vote For 2

	TOTAL	VOTE %		ELECTIO N DAY	MAIL VOTE	PROVISI ONAL
MIRA LOU THOMPSON	46	95.83%	<div><div></div></div>	29	17	0
Write-In Totals	2	4.17%	<div><div></div></div>	2	0	0
Total Votes Cast	48	100.00%	<div><div></div></div>	31	17	0
Overvotes	0			0	0	0
Undervotes	54			35	19	0

DEM MEMBER OF DEMOCRATIC COUNTY COMMITTEE - MALE Little Beaver Twp

Vote For 1

	TOTAL	VOTE %		ELECTIO N DAY	MAIL VOTE	PROVISI ONAL
Write-In Totals	2	100.00%	<div><div></div></div>	2	0	0
Total Votes Cast	2	100.00%	<div><div></div></div>	2	0	0
Overvotes	0			0	0	0
Undervotes	49			31	18	0

DEM MEMBER OF DEMOCRATIC COUNTY COMMITTEE - FEMALE Little Beaver Twp

Vote For 1

	TOTAL	VOTE %		ELECTIO N DAY	MAIL VOTE	PROVISI ONAL
Write-In Totals	2	100.00%	<div><div></div></div>	2	0	0
Total Votes Cast	2	100.00%	<div><div></div></div>	2	0	0
Overvotes	0			0	0	0
Undervotes	49			31	18	0

Little Beaver Twp

REP UNITED STATES SENATOR

Vote For 1

	TOTAL	VOTE %		ELECTIO N DAY	MAIL VOTE	PROVISI ONAL
KATHY BARNETTE	56	24.67%	<div><div></div></div>	52	4	0
MEHMET OZ	81	35.68%	<div><div></div></div>	81	0	0
GEORGE BOCHETTO	3	1.32%	<div><div></div></div>	3	0	0
JEFF BARTOS	4	1.76%	<div><div></div></div>	3	1	0
DAVE MCCORMICK	75	33.04%	<div><div></div></div>	71	4	0
SEAN GALE	0	0.00%	<div><div></div></div>	0	0	0
CARLA SANDS	8	3.52%	<div><div></div></div>	8	0	0
Write-In Totals	0	0.00%	<div><div></div></div>	0	0	0
Total Votes Cast	227	100.00%	<div><div></div></div>	218	9	0
Overvotes	0			0	0	0
Undervotes	3			2	1	0

REP GOVERNOR

Vote For 1

	TOTAL	VOTE %		ELECTIO N DAY	MAIL VOTE	PROVISI ONAL
LOU BARLETTA	22	9.65%	<div><div></div></div>	21	1	0
DOUGLAS V MASTRIANO	109	47.81%	<div><div></div></div>	108	1	0
NCHE ZAMA	3	1.32%	<div><div></div></div>	3	0	0
DAVE WHITE	17	7.46%	<div><div></div></div>	16	1	0
MELISSA HART	14	6.14%	<div><div></div></div>	13	1	0
BILL MCSWAIN	45	19.74%	<div><div></div></div>	39	6	0
CHARLIE GEROW	6	2.63%	<div><div></div></div>	6	0	0
JOE GALE	1	0.44%	<div><div></div></div>	1	0	0
JAKE CORMAN	11	4.82%	<div><div></div></div>	11	0	0
Write-In Totals	0	0.00%	<div><div></div></div>	0	0	0
Total Votes Cast	228	100.00%	<div><div></div></div>	218	10	0
Overvotes	0			0	0	0
Undervotes	3			3	0	0

Little Beaver Twp

REP LIEUTENANT GOVERNOR

Vote For 1

	TOTAL	VOTE %		ELECTIO N DAY	MAIL VOTE	PROVISI ONAL
CLARICE SCHILLINGER	2	0.90%	<div><div></div></div>	1	1	0
JAMES EARL JONES	16	7.17%	<div><div></div></div>	14	2	0
RICK SACCONI	16	7.17%	<div><div></div></div>	15	1	0
JOHN BROWN	7	3.14%	<div><div></div></div>	7	0	0
CHRIS FRYE	107	47.98%	<div><div></div></div>	103	4	0
JEFF COLEMAN	3	1.35%	<div><div></div></div>	3	0	0
RUSS DIAMOND	9	4.04%	<div><div></div></div>	9	0	0
CARRIE LEWIS DELROSSO	52	23.32%	<div><div></div></div>	51	1	0
TEDDY DANIELS	10	4.48%	<div><div></div></div>	10	0	0
Write-In Totals	1	0.45%	<div><div></div></div>	1	0	0
Total Votes Cast	223	100.00%	<div><div></div></div>	214	9	0
Overvotes	0			0	0	0
Undervotes	8			7	1	0

REP REPRESENTATIVE IN CONGRESS 16TH DISTRICT

Vote For 1

	TOTAL	VOTE %		ELECTIO N DAY	MAIL VOTE	PROVISI ONAL
MIKE KELLY	207	98.57%	<div><div></div></div>	200	7	0
Write-In Totals	3	1.43%	<div><div></div></div>	3	0	0
Total Votes Cast	210	100.00%	<div><div></div></div>	203	7	0
Overvotes	0			0	0	0
Undervotes	21			18	3	0

REP REPRESENTATIVE IN THE GENERAL ASSEMBLY 8TH DISTRICT

Vote For 1

	TOTAL	VOTE %		ELECTIO N DAY	MAIL VOTE	PROVISI ONAL
JOHN L KENNEDY	16	7.05%	<div><div></div></div>	14	2	0
ERIC O DITULLIO	1	0.44%	<div><div></div></div>	1	0	0
AARON BERNSTINE	210	92.51%	<div><div></div></div>	203	7	0
Write-In Totals	0	0.00%	<div><div></div></div>	0	0	0
Total Votes Cast	227	100.00%	<div><div></div></div>	218	9	0
Overvotes	0			0	0	0
Undervotes	4			3	1	0

Little Beaver Twp

REP MEMBER OF REPUBLICAN STATE COMMITTEE

Vote For 2

	TOTAL	VOTE %		ELECTIO N DAY	MAIL VOTE	PROVISI ONAL
SHERRY J PATTON	140	40.70%	<div><div></div></div>	134	6	0
JEANIE STEELE	43	12.50%	<div><div></div></div>	40	3	0
DALE TURNER	159	46.22%	<div><div></div></div>	151	8	0
Write-In Totals	2	0.58%	<div><div></div></div>	2	0	0
Total Votes Cast	344	100.00%	<div><div></div></div>	327	17	0
Overvotes	0			0	0	0
Undervotes	118			115	3	0

Mahoning Twp 1

Statistics

	TOTAL	ELECTIO N DAY	MAIL VOTE	PROVISI ONAL
Registered Voters - Total	890			
Registered Voters - DEMOCRATIC	324			
Registered Voters - REPUBLICAN	458			
Registered Voters - NONPARTISAN	108			
Ballots Cast - Total	307	259	48	0
Ballots Cast - DEMOCRATIC	111	77	34	0
Ballots Cast - REPUBLICAN	196	182	14	0
Ballots Cast - NONPARTISAN	0	0	0	0
Ballots Cast - Blank	0	0	0	0
Voter Turnout - Total	34.49%			
Voter Turnout - DEMOCRATIC	34.26%			
Voter Turnout - REPUBLICAN	42.79%			
Voter Turnout - NONPARTISAN	0.00%			

DEM UNITED STATES SENATOR

Vote For 1

	TOTAL	VOTE %		ELECTIO N DAY	MAIL VOTE	PROVISI ONAL
ALEX KHALIL	3	2.78%	<div><div></div></div>	3	0	0
CONOR LAMB	43	39.81%	<div><div></div></div>	29	14	0
MALCOLM KENYATTA	3	2.78%	<div><div></div></div>	1	2	0
JOHN FETTERMAN	58	53.70%	<div><div></div></div>	40	18	0
Write-In Totals	1	0.93%	<div><div></div></div>	1	0	0
Total Votes Cast	108	100.00%	<div><div></div></div>	74	34	0
Overvotes	0			0	0	0
Undervotes	3			3	0	0

DEM GOVERNOR

Vote For 1

	TOTAL	VOTE %		ELECTIO N DAY	MAIL VOTE	PROVISI ONAL
JOSH SHAPIRO	98	97.03%	<div><div></div></div>	64	34	0
Write-In Totals	3	2.97%	<div><div></div></div>	3	0	0
Total Votes Cast	101	100.00%	<div><div></div></div>	67	34	0
Overvotes	0			0	0	0
Undervotes	10			10	0	0

DEM LIEUTENANT GOVERNOR

Vote For 1

	TOTAL	VOTE %		ELECTIO N DAY	MAIL VOTE	PROVISI ONAL
AUSTIN DAVIS	77	74.76%	<div><div></div></div>	47	30	0
RAY SOSA	14	13.59%	<div><div></div></div>	12	2	0
BRIAN SIMS	11	10.68%	<div><div></div></div>	10	1	0
Write-In Totals	1	0.97%	<div><div></div></div>	1	0	0
Total Votes Cast	103	100.00%	<div><div></div></div>	70	33	0
Overvotes	0			0	0	0
Undervotes	8			7	1	0

Mahoning Twp 1

DEM REPRESENTATIVE IN CONGRESS 16TH DISTRICT

Vote For 1

	TOTAL	VOTE %		ELECTIO N DAY	MAIL VOTE	PROVISI ONAL
DAN PASTORE	9	8.26%	<div><div></div></div>	8	1	0
RICK TELESZ	100	91.74%	<div><div></div></div>	67	33	0
Write-In Totals	0	0.00%	<div><div></div></div>	0	0	0
Total Votes Cast	109	100.00%	<div><div></div></div>	75	34	0
Overvotes	0			0	0	0
Undervotes	2			2	0	0

DEM SENATOR IN THE GENERAL ASSEMBLY 50TH DISTRICT

Vote For 1

	TOTAL	VOTE %		ELECTIO N DAY	MAIL VOTE	PROVISI ONAL
RIANNA CZECH	86	97.73%	<div><div></div></div>	53	33	0
Write-In Totals	2	2.27%	<div><div></div></div>	2	0	0
Total Votes Cast	88	100.00%	<div><div></div></div>	55	33	0
Overvotes	0			0	0	0
Undervotes	23			22	1	0

DEM REPRESENTATIVE IN THE GENERAL ASSEMBLY 9TH DISTRICT

Vote For 1

	TOTAL	VOTE %		ELECTIO N DAY	MAIL VOTE	PROVISI ONAL
CHRIS SAINATO	96	96.97%	<div><div></div></div>	62	34	0
Write-In Totals	3	3.03%	<div><div></div></div>	3	0	0
Total Votes Cast	99	100.00%	<div><div></div></div>	65	34	0
Overvotes	0			0	0	0
Undervotes	12			12	0	0

DEM MEMBER OF DEMOCRATIC STATE COMMITTEE

Vote For 2

	TOTAL	VOTE %		ELECTIO N DAY	MAIL VOTE	PROVISI ONAL
MIRA LOU THOMPSON	97	98.98%	<div><div></div></div>	63	34	0
Write-In Totals	1	1.02%	<div><div></div></div>	1	0	0
Total Votes Cast	98	100.00%	<div><div></div></div>	64	34	0
Overvotes	0			0	0	0
Undervotes	124			90	34	0

DEM MEMBER OF DEMOCRATIC COUNTY COMMITTEE - MALE Mahoning Twp 1

Vote For 1

	TOTAL	VOTE %		ELECTIO N DAY	MAIL VOTE	PROVISI ONAL
Write-In Totals	2	100.00%	<div><div></div></div>	2	0	0
Total Votes Cast	2	100.00%	<div><div></div></div>	2	0	0
Overvotes	0			0	0	0
Undervotes	109			75	34	0

Mahoning Twp 1

DEM MEMBER OF DEMOCRATIC COUNTY COMMITTEE - FEMALE Mahoning Twp 1

Vote For 1

	TOTAL	VOTE %		ELECTIO N DAY	MAIL VOTE	PROVISI ONAL
Write-In Totals	4	100.00%	<div><div></div></div>	4	0	0
Total Votes Cast	4	100.00%	<div><div></div></div>	4	0	0
Overvotes	0			0	0	0
Undervotes	107			73	34	0

REP UNITED STATES SENATOR

Vote For 1

	TOTAL	VOTE %		ELECTIO N DAY	MAIL VOTE	PROVISI ONAL
KATHY BARNETTE	59	30.73%	<div><div></div></div>	56	3	0
MEHMET OZ	58	30.21%	<div><div></div></div>	54	4	0
GEORGE BOCHETTO	1	0.52%	<div><div></div></div>	1	0	0
JEFF BARTOS	6	3.12%	<div><div></div></div>	6	0	0
DAVE MCCORMICK	59	30.73%	<div><div></div></div>	53	6	0
SEAN GALE	3	1.56%	<div><div></div></div>	3	0	0
CARLA SANDS	6	3.12%	<div><div></div></div>	6	0	0
Write-In Totals	0	0.00%	<div><div></div></div>	0	0	0
Total Votes Cast	192	100.00%	<div><div></div></div>	179	13	0
Overvotes	1			0	1	0
Undervotes	3			3	0	0

REP GOVERNOR

Vote For 1

	TOTAL	VOTE %		ELECTIO N DAY	MAIL VOTE	PROVISI ONAL
LOU BARLETTA	13	6.74%	<div><div></div></div>	10	3	0
DOUGLAS V MASTRIANO	103	53.37%	<div><div></div></div>	102	1	0
NCHE ZAMA	0	0.00%	<div><div></div></div>	0	0	0
DAVE WHITE	7	3.63%	<div><div></div></div>	7	0	0
MELISSA HART	25	12.95%	<div><div></div></div>	23	2	0
BILL MCSWAIN	34	17.62%	<div><div></div></div>	30	4	0
CHARLIE GEROW	2	1.04%	<div><div></div></div>	2	0	0
JOE GALE	3	1.55%	<div><div></div></div>	1	2	0
JAKE CORMAN	5	2.59%	<div><div></div></div>	3	2	0
Write-In Totals	1	0.52%	<div><div></div></div>	1	0	0
Total Votes Cast	193	100.00%	<div><div></div></div>	179	14	0
Overvotes	0			0	0	0
Undervotes	3			3	0	0

Mahoning Twp 1

REP LIEUTENANT GOVERNOR

Vote For 1

	TOTAL	VOTE %	ELECTIO N DAY	MAIL VOTE	PROVISI ONAL
CLARICE SCHILLINGER	8	4.23% <div><div></div></div>	8	0	0
JAMES EARL JONES	11	5.82% <div><div></div></div>	11	0	0
RICK SACCONI	25	13.23% <div><div></div></div>	24	1	0
JOHN BROWN	4	2.12% <div><div></div></div>	4	0	0
CHRIS FRYE	90	47.62% <div><div></div></div>	82	8	0
JEFF COLEMAN	5	2.65% <div><div></div></div>	4	1	0
RUSS DIAMOND	3	1.59% <div><div></div></div>	3	0	0
CARRIE LEWIS DELROSSO	26	13.76% <div><div></div></div>	24	2	0
TEDDY DANIELS	16	8.47% <div><div></div></div>	14	2	0
Write-In Totals	1	0.53% <div><div></div></div>	1	0	0
Total Votes Cast	189	100.00% <div><div></div></div>	175	14	0
Overvotes	0		0	0	0
Undervotes	7		7	0	0

REP REPRESENTATIVE IN CONGRESS 16TH DISTRICT

Vote For 1

	TOTAL	VOTE %	ELECTIO N DAY	MAIL VOTE	PROVISI ONAL
MIKE KELLY	174	98.86% <div><div></div></div>	162	12	0
Write-In Totals	2	1.14% <div><div></div></div>	2	0	0
Total Votes Cast	176	100.00% <div><div></div></div>	164	12	0
Overvotes	0		0	0	0
Undervotes	20		18	2	0

REP SENATOR IN THE GENERAL ASSEMBLY 50TH DISTRICT

Vote For 1

	TOTAL	VOTE %	ELECTIO N DAY	MAIL VOTE	PROVISI ONAL
MICHELE BROOKS	155	98.73% <div><div></div></div>	143	12	0
Write-In Totals	2	1.27% <div><div></div></div>	2	0	0
Total Votes Cast	157	100.00% <div><div></div></div>	145	12	0
Overvotes	0		0	0	0
Undervotes	39		37	2	0

REP REPRESENTATIVE IN THE GENERAL ASSEMBLY 9TH DISTRICT

Vote For 1

	TOTAL	VOTE %	ELECTIO N DAY	MAIL VOTE	PROVISI ONAL
DARRYL AUDIA	21	10.82% <div><div></div></div>	20	1	0
NICK KERIN	79	40.72% <div><div></div></div>	73	6	0
MARLA GALLO BROWN	92	47.42% <div><div></div></div>	85	7	0
Write-In Totals	2	1.03% <div><div></div></div>	2	0	0
Total Votes Cast	194	100.00% <div><div></div></div>	180	14	0
Overvotes	0		0	0	0
Undervotes	2		2	0	0

Mahoning Twp 1

REP MEMBER OF REPUBLICAN STATE COMMITTEE

Vote For 2

	TOTAL	VOTE %		ELECTIO N DAY	MAIL VOTE	PROVISI ONAL
SHERRY J PATTON	158	53.38%	<div><div></div></div>	147	11	0
JEANIE STEELE	24	8.11%	<div><div></div></div>	22	2	0
DALE TURNER	110	37.16%	<div><div></div></div>	99	11	0
Write-In Totals	4	1.35%	<div><div></div></div>	4	0	0
Total Votes Cast	296	100.00%	<div><div></div></div>	272	24	0
Overvotes	0			0	0	0
Undervotes	96			92	4	0

Mahoning Twp 2

Statistics

	TOTAL	ELECTIO N DAY	MAIL VOTE	PROVISI ONAL
Registered Voters - Total	893			
Registered Voters - DEMOCRATIC	372			
Registered Voters - REPUBLICAN	412			
Registered Voters - NONPARTISAN	109			
Ballots Cast - Total	300	254	46	0
Ballots Cast - DEMOCRATIC	133	100	33	0
Ballots Cast - REPUBLICAN	167	154	13	0
Ballots Cast - NONPARTISAN	0	0	0	0
Ballots Cast - Blank	0	0	0	0
Voter Turnout - Total	33.59%			
Voter Turnout - DEMOCRATIC	35.75%			
Voter Turnout - REPUBLICAN	40.53%			
Voter Turnout - NONPARTISAN	0.00%			

DEM UNITED STATES SENATOR

Vote For 1

	TOTAL	VOTE %		ELECTIO N DAY	MAIL VOTE	PROVISI ONAL
ALEX KHALIL	2	1.57%	<div><div></div></div>	2	0	0
CONOR LAMB	49	38.58%	<div><div></div></div>	30	19	0
MALCOLM KENYATTA	1	0.79%	<div><div></div></div>	1	0	0
JOHN FETTERMAN	68	53.54%	<div><div></div></div>	55	13	0
Write-In Totals	7	5.51%	<div><div></div></div>	7	0	0
Total Votes Cast	127	100.00%	<div><div></div></div>	95	32	0
Overvotes	0			0	0	0
Undervotes	6			5	1	0

DEM GOVERNOR

Vote For 1

	TOTAL	VOTE %		ELECTIO N DAY	MAIL VOTE	PROVISI ONAL
JOSH SHAPIRO	113	95.76%	<div><div></div></div>	81	32	0
Write-In Totals	5	4.24%	<div><div></div></div>	5	0	0
Total Votes Cast	118	100.00%	<div><div></div></div>	86	32	0
Overvotes	0			0	0	0
Undervotes	15			14	1	0

DEM LIEUTENANT GOVERNOR

Vote For 1

	TOTAL	VOTE %		ELECTIO N DAY	MAIL VOTE	PROVISI ONAL
AUSTIN DAVIS	82	71.93%	<div><div></div></div>	59	23	0
RAY SOSA	17	14.91%	<div><div></div></div>	11	6	0
BRIAN SIMS	11	9.65%	<div><div></div></div>	11	0	0
Write-In Totals	4	3.51%	<div><div></div></div>	4	0	0
Total Votes Cast	114	100.00%	<div><div></div></div>	85	29	0
Overvotes	0			0	0	0
Undervotes	19			15	4	0

Mahoning Twp 2

DEM REPRESENTATIVE IN CONGRESS 16TH DISTRICT

Vote For 1

	TOTAL	VOTE %		ELECTIO N DAY	MAIL VOTE	PROVISI ONAL
DAN PASTORE	18	14.63%	<div><div></div></div>	11	7	0
RICK TELESZ	101	82.11%	<div><div></div></div>	76	25	0
Write-In Totals	4	3.25%	<div><div></div></div>	4	0	0
Total Votes Cast	123	100.00%	<div><div></div></div>	91	32	0
Overvotes	0			0	0	0
Undervotes	10			9	1	0

DEM SENATOR IN THE GENERAL ASSEMBLY 50TH DISTRICT

Vote For 1

	TOTAL	VOTE %		ELECTIO N DAY	MAIL VOTE	PROVISI ONAL
RIANNA CZECH	98	98.00%	<div><div></div></div>	70	28	0
Write-In Totals	2	2.00%	<div><div></div></div>	2	0	0
Total Votes Cast	100	100.00%	<div><div></div></div>	72	28	0
Overvotes	0			0	0	0
Undervotes	33			28	5	0

DEM REPRESENTATIVE IN THE GENERAL ASSEMBLY 9TH DISTRICT

Vote For 1

	TOTAL	VOTE %		ELECTIO N DAY	MAIL VOTE	PROVISI ONAL
CHRIS SAINATO	102	85.00%	<div><div></div></div>	70	32	0
Write-In Totals	18	15.00%	<div><div></div></div>	18	0	0
Total Votes Cast	120	100.00%	<div><div></div></div>	88	32	0
Overvotes	0			0	0	0
Undervotes	13			12	1	0

DEM MEMBER OF DEMOCRATIC STATE COMMITTEE

Vote For 2

	TOTAL	VOTE %		ELECTIO N DAY	MAIL VOTE	PROVISI ONAL
MIRA LOU THOMPSON	113	94.96%	<div><div></div></div>	82	31	0
Write-In Totals	6	5.04%	<div><div></div></div>	6	0	0
Total Votes Cast	119	100.00%	<div><div></div></div>	88	31	0
Overvotes	0			0	0	0
Undervotes	147			112	35	0

DEM MEMBER OF DEMOCRATIC COUNTY COMMITTEE - MALE Mahoning Twp 2



Vote For 1

	TOTAL	VOTE %		ELECTIO N DAY	MAIL VOTE	PROVISI ONAL
Write-In Totals	5	100.00%	<div><div></div></div>	4	1	0
Total Votes Cast	5	100.00%	<div><div></div></div>	4	1	0
Overvotes	0			0	0	0
Undervotes	128			96	32	0

Mahoning Twp 2










DEM MEMBER OF DEMOCRATIC COUNTY COMMITTEE - FEMALE Mahoning Twp 2

Vote For 1

	TOTAL	VOTE %	ELECTIO N DAY	MAIL VOTE	PROVISI ONAL
Write-In Totals	4	100.00% 	2	2	0
Total Votes Cast	4	100.00% 	2	2	0
Overvotes	0		0	0	0
Undervotes	129		98	31	0












REP UNITED STATES SENATOR

Vote For 1

	TOTAL	VOTE %	ELECTIO N DAY	MAIL VOTE	PROVISI ONAL
KATHY BARNETTE	21	12.65% 	21	0	0
MEHMET OZ	59	35.54% 	54	5	0
GEORGE BOCHETTO	0	0.00% 	0	0	0
JEFF BARTOS	9	5.42% 	9	0	0
DAVE MCCORMICK	57	34.34% 	50	7	0
SEAN GALE	2	1.20% 	2	0	0
CARLA SANDS	17	10.24% 	16	1	0
Write-In Totals	1	0.60% 	1	0	0
Total Votes Cast	166	100.00% 	153	13	0
Overvotes	0		0	0	0
Undervotes	1		1	0	0

REP GOVERNOR

Vote For 1

	TOTAL	VOTE %	ELECTIO N DAY	MAIL VOTE	PROVISI ONAL
LOU BARLETTA	19	11.88% 	18	1	0
DOUGLAS V MASTRIANO	63	39.38% 	63	0	0
NCHE ZAMA	4	2.50% 	4	0	0
DAVE WHITE	19	11.88% 	17	2	0
MELISSA HART	23	14.38% 	18	5	0
BILL MCSWAIN	29	18.12% 	24	5	0
CHARLIE GEROW	0	0.00% 	0	0	0
JOE GALE	1	0.62% 	1	0	0
JAKE CORMAN	1	0.62% 	1	0	0
Write-In Totals	1	0.62% 	1	0	0
Total Votes Cast	160	100.00% 	147	13	0
Overvotes	0		0	0	0
Undervotes	7		7	0	0

Mahoning Twp 2

REP LIEUTENANT GOVERNOR

Vote For 1

	TOTAL	VOTE %		ELECTIO N DAY	MAIL VOTE	PROVISI ONAL
CLARICE SCHILLINGER	5	3.21%	<div><div></div></div>	5	0	0
JAMES EARL JONES	4	2.56%	<div><div></div></div>	4	0	0
RICK SACCONI	11	7.05%	<div><div></div></div>	10	1	0
JOHN BROWN	0	0.00%	<div><div></div></div>	0	0	0
CHRIS FRYE	88	56.41%	<div><div></div></div>	78	10	0
JEFF COLEMAN	3	1.92%	<div><div></div></div>	3	0	0
RUSS DIAMOND	4	2.56%	<div><div></div></div>	4	0	0
CARRIE LEWIS DELROSSO	35	22.44%	<div><div></div></div>	33	2	0
TEDDY DANIELS	4	2.56%	<div><div></div></div>	4	0	0
Write-In Totals	2	1.28%	<div><div></div></div>	2	0	0
Total Votes Cast	156	100.00%	<div><div></div></div>	143	13	0
Overvotes	0			0	0	0
Undervotes	11			11	0	0

REP REPRESENTATIVE IN CONGRESS 16TH DISTRICT

Vote For 1

	TOTAL	VOTE %		ELECTIO N DAY	MAIL VOTE	PROVISI ONAL
MIKE KELLY	148	98.01%	<div><div></div></div>	136	12	0
Write-In Totals	3	1.99%	<div><div></div></div>	3	0	0
Total Votes Cast	151	100.00%	<div><div></div></div>	139	12	0
Overvotes	0			0	0	0
Undervotes	16			15	1	0

REP SENATOR IN THE GENERAL ASSEMBLY 50TH DISTRICT

Vote For 1

	TOTAL	VOTE %		ELECTIO N DAY	MAIL VOTE	PROVISI ONAL
MICHELE BROOKS	140	99.29%	<div><div></div></div>	128	12	0
Write-In Totals	1	0.71%	<div><div></div></div>	1	0	0
Total Votes Cast	141	100.00%	<div><div></div></div>	129	12	0
Overvotes	0			0	0	0
Undervotes	26			25	1	0

REP REPRESENTATIVE IN THE GENERAL ASSEMBLY 9TH DISTRICT

Vote For 1

	TOTAL	VOTE %		ELECTIO N DAY	MAIL VOTE	PROVISI ONAL
DARRYL AUDIA	16	9.76%	<div><div></div></div>	13	3	0
NICK KERIN	35	21.34%	<div><div></div></div>	28	7	0
MARLA GALLO BROWN	111	67.68%	<div><div></div></div>	108	3	0
Write-In Totals	2	1.22%	<div><div></div></div>	2	0	0
Total Votes Cast	164	100.00%	<div><div></div></div>	151	13	0
Overvotes	0			0	0	0
Undervotes	3			3	0	0

Mahoning Twp 2

REP MEMBER OF REPUBLICAN STATE COMMITTEE

Vote For 2

	TOTAL	VOTE %		ELECTIO N DAY	MAIL VOTE	PROVISI ONAL
SHERRY J PATTON	129	54.20%	<div><div></div></div>	117	12	0
JEANIE STEELE	14	5.88%	<div><div></div></div>	13	1	0
DALE TURNER	92	38.66%	<div><div></div></div>	82	10	0
Write-In Totals	3	1.26%	<div><div></div></div>	3	0	0
Total Votes Cast	238	100.00%	<div><div></div></div>	215	23	0
Overvotes	0			0	0	0
Undervotes	96			93	3	0

Neshannock Twp 1

Statistics

	TOTAL	ELECTIO N DAY	MAIL VOTE	PROVISI ONAL
Registered Voters - Total	687			
Registered Voters - DEMOCRATIC	299			
Registered Voters - REPUBLICAN	297			
Registered Voters - NONPARTISAN	91			
Ballots Cast - Total	211	143	68	0
Ballots Cast - DEMOCRATIC	110	53	57	0
Ballots Cast - REPUBLICAN	101	90	11	0
Ballots Cast - NONPARTISAN	0	0	0	0
Ballots Cast - Blank	0	0	0	0
Voter Turnout - Total	30.71%			
Voter Turnout - DEMOCRATIC	36.79%			
Voter Turnout - REPUBLICAN	34.01%			
Voter Turnout - NONPARTISAN	0.00%			

DEM UNITED STATES SENATOR

Vote For 1

	TOTAL	VOTE %		ELECTIO N DAY	MAIL VOTE	PROVISI ONAL
ALEX KHALIL	2	1.83%	<div><div></div></div>	2	0	0
CONOR LAMB	36	33.03%	<div><div></div></div>	17	19	0
MALCOLM KENYATTA	0	0.00%	<div><div></div></div>	0	0	0
JOHN FETTERMAN	69	63.30%	<div><div></div></div>	32	37	0
Write-In Totals	2	1.83%	<div><div></div></div>	1	1	0
Total Votes Cast	109	100.00%	<div><div></div></div>	52	57	0
Overvotes	0			0	0	0
Undervotes	1			1	0	0

DEM GOVERNOR

Vote For 1

	TOTAL	VOTE %		ELECTIO N DAY	MAIL VOTE	PROVISI ONAL
JOSH SHAPIRO	106	100.00%	<div><div></div></div>	51	55	0
Write-In Totals	0	0.00%	<div><div></div></div>	0	0	0
Total Votes Cast	106	100.00%	<div><div></div></div>	51	55	0
Overvotes	0			0	0	0
Undervotes	4			2	2	0

DEM LIEUTENANT GOVERNOR

Vote For 1

	TOTAL	VOTE %		ELECTIO N DAY	MAIL VOTE	PROVISI ONAL
AUSTIN DAVIS	85	82.52%	<div><div></div></div>	40	45	0
RAY SOSA	4	3.88%	<div><div></div></div>	1	3	0
BRIAN SIMS	12	11.65%	<div><div></div></div>	6	6	0
Write-In Totals	2	1.94%	<div><div></div></div>	2	0	0
Total Votes Cast	103	100.00%	<div><div></div></div>	49	54	0
Overvotes	0			0	0	0
Undervotes	7			4	3	0

Neshannock Twp 1

DEM REPRESENTATIVE IN CONGRESS 16TH DISTRICT

Vote For 1

	TOTAL	VOTE %		ELECTIO N DAY	MAIL VOTE	PROVISI ONAL
DAN PASTORE	19	17.43%	<div><div></div></div>	8	11	0
RICK TELESZ	89	81.65%	<div><div></div></div>	43	46	0
Write-In Totals	1	0.92%	<div><div></div></div>	1	0	0
Total Votes Cast	109	100.00%	<div><div></div></div>	52	57	0
Overvotes	0			0	0	0
Undervotes	1			1	0	0

DEM SENATOR IN THE GENERAL ASSEMBLY 50TH DISTRICT

Vote For 1

	TOTAL	VOTE %		ELECTIO N DAY	MAIL VOTE	PROVISI ONAL
RIANNA CZECH	101	99.02%	<div><div></div></div>	47	54	0
Write-In Totals	1	0.98%	<div><div></div></div>	1	0	0
Total Votes Cast	102	100.00%	<div><div></div></div>	48	54	0
Overvotes	0			0	0	0
Undervotes	8			5	3	0

DEM REPRESENTATIVE IN THE GENERAL ASSEMBLY 9TH DISTRICT

Vote For 1

	TOTAL	VOTE %		ELECTIO N DAY	MAIL VOTE	PROVISI ONAL
CHRIS SAINATO	102	98.08%	<div><div></div></div>	49	53	0
Write-In Totals	2	1.92%	<div><div></div></div>	0	2	0
Total Votes Cast	104	100.00%	<div><div></div></div>	49	55	0
Overvotes	0			0	0	0
Undervotes	6			4	2	0

DEM MEMBER OF DEMOCRATIC STATE COMMITTEE

Vote For 2

	TOTAL	VOTE %		ELECTIO N DAY	MAIL VOTE	PROVISI ONAL
MIRA LOU THOMPSON	102	97.14%	<div><div></div></div>	47	55	0
Write-In Totals	3	2.86%	<div><div></div></div>	3	0	0
Total Votes Cast	105	100.00%	<div><div></div></div>	50	55	0
Overvotes	0			0	0	0
Undervotes	115			56	59	0

DEM MEMBER OF DEMOCRATIC COUNTY COMMITTEE - MALE Neshannock Twp 1

Vote For 1

	TOTAL	VOTE %		ELECTIO N DAY	MAIL VOTE	PROVISI ONAL
RICHARD K CRAIG	103	99.04%	<div><div></div></div>	49	54	0
Write-In Totals	1	0.96%	<div><div></div></div>	1	0	0
Total Votes Cast	104	100.00%	<div><div></div></div>	50	54	0
Overvotes	1			0	1	0
Undervotes	5			3	2	0

Neshannock Twp 1

DEM MEMBER OF DEMOCRATIC COUNTY COMMITTEE - FEMALE Neshannock Twp 1

Vote For 1

	TOTAL	VOTE %		ELECTIO N DAY	MAIL VOTE	PROVISI ONAL
ANNA N CRAIG	101	99.02%	<div><div></div></div>	49	52	0
Write-In Totals	1	0.98%	<div><div></div></div>	1	0	0
Total Votes Cast	102	100.00%	<div><div></div></div>	50	52	0
Overvotes	0			0	0	0
Undervotes	8			3	5	0

REP UNITED STATES SENATOR

Vote For 1

	TOTAL	VOTE %		ELECTIO N DAY	MAIL VOTE	PROVISI ONAL
KATHY BARNETTE	12	12.12%	<div><div></div></div>	12	0	0
MEHMET OZ	40	40.40%	<div><div></div></div>	35	5	0
GEORGE BOCHETTO	0	0.00%	<div><div></div></div>	0	0	0
JEFF BARTOS	1	1.01%	<div><div></div></div>	0	1	0
DAVE MCCORMICK	41	41.41%	<div><div></div></div>	38	3	0
SEAN GALE	0	0.00%	<div><div></div></div>	0	0	0
CARLA SANDS	5	5.05%	<div><div></div></div>	4	1	0
Write-In Totals	0	0.00%	<div><div></div></div>	0	0	0
Total Votes Cast	99	100.00%	<div><div></div></div>	89	10	0
Overvotes	0			0	0	0
Undervotes	2			1	1	0

REP GOVERNOR

Vote For 1

	TOTAL	VOTE %		ELECTIO N DAY	MAIL VOTE	PROVISI ONAL
LOU BARLETTA	16	16.33%	<div><div></div></div>	16	0	0
DOUGLAS V MASTRIANO	45	45.92%	<div><div></div></div>	45	0	0
NCHE ZAMA	2	2.04%	<div><div></div></div>	2	0	0
DAVE WHITE	5	5.10%	<div><div></div></div>	2	3	0
MELISSA HART	8	8.16%	<div><div></div></div>	6	2	0
BILL MCSWAIN	21	21.43%	<div><div></div></div>	17	4	0
CHARLIE GEROW	0	0.00%	<div><div></div></div>	0	0	0
JOE GALE	0	0.00%	<div><div></div></div>	0	0	0
JAKE CORMAN	1	1.02%	<div><div></div></div>	1	0	0
Write-In Totals	0	0.00%	<div><div></div></div>	0	0	0
Total Votes Cast	98	100.00%	<div><div></div></div>	89	9	0
Overvotes	0			0	0	0
Undervotes	3			1	2	0

Neshannock Twp 1

REP LIEUTENANT GOVERNOR

Vote For 1

	TOTAL	VOTE %		ELECTIO N DAY	MAIL VOTE	PROVISI ONAL
CLARICE SCHILLINGER	1	1.04%	<div><div></div></div>	0	1	0
JAMES EARL JONES	3	3.12%	<div><div></div></div>	3	0	0
RICK SACCONI	9	9.38%	<div><div></div></div>	8	1	0
JOHN BROWN	2	2.08%	<div><div></div></div>	1	1	0
CHRIS FRYE	54	56.25%	<div><div></div></div>	49	5	0
JEFF COLEMAN	3	3.12%	<div><div></div></div>	3	0	0
RUSS DIAMOND	0	0.00%	<div><div></div></div>	0	0	0
CARRIE LEWIS DELROSSO	22	22.92%	<div><div></div></div>	20	2	0
TEDDY DANIELS	2	2.08%	<div><div></div></div>	2	0	0
Write-In Totals	0	0.00%	<div><div></div></div>	0	0	0
Total Votes Cast	96	100.00%	<div><div></div></div>	86	10	0
Overvotes	0			0	0	0
Undervotes	5			4	1	0

REP REPRESENTATIVE IN CONGRESS 16TH DISTRICT

Vote For 1

	TOTAL	VOTE %		ELECTIO N DAY	MAIL VOTE	PROVISI ONAL
MIKE KELLY	96	100.00%	<div><div></div></div>	86	10	0
Write-In Totals	0	0.00%	<div><div></div></div>	0	0	0
Total Votes Cast	96	100.00%	<div><div></div></div>	86	10	0
Overvotes	0			0	0	0
Undervotes	5			4	1	0

REP SENATOR IN THE GENERAL ASSEMBLY 50TH DISTRICT

Vote For 1

	TOTAL	VOTE %		ELECTIO N DAY	MAIL VOTE	PROVISI ONAL
MICHELE BROOKS	89	98.89%	<div><div></div></div>	80	9	0
Write-In Totals	1	1.11%	<div><div></div></div>	0	1	0
Total Votes Cast	90	100.00%	<div><div></div></div>	80	10	0
Overvotes	0			0	0	0
Undervotes	11			10	1	0

REP REPRESENTATIVE IN THE GENERAL ASSEMBLY 9TH DISTRICT

Vote For 1

	TOTAL	VOTE %		ELECTIO N DAY	MAIL VOTE	PROVISI ONAL
DARRYL AUDIA	16	16.33%	<div><div></div></div>	15	1	0
NICK KERIN	50	51.02%	<div><div></div></div>	45	5	0
MARLA GALLO BROWN	32	32.65%	<div><div></div></div>	27	5	0
Write-In Totals	0	0.00%	<div><div></div></div>	0	0	0
Total Votes Cast	98	100.00%	<div><div></div></div>	87	11	0
Overvotes	0			0	0	0
Undervotes	3			3	0	0

Neshannock Twp 1

REP MEMBER OF REPUBLICAN STATE COMMITTEE

Vote For 2

	TOTAL	VOTE %		ELECTIO N DAY	MAIL VOTE	PROVISI ONAL
SHERRY J PATTON	52	32.10%	<div><div></div></div>	44	8	0
JEANIE STEELE	35	21.60%	<div><div></div></div>	32	3	0
DALE TURNER	73	45.06%	<div><div></div></div>	68	5	0
Write-In Totals	2	1.23%	<div><div></div></div>	1	1	0
Total Votes Cast	162	100.00%	<div><div></div></div>	145	17	0
Overvotes	0			0	0	0
Undervotes	40			35	5	0

Neshannock Twp 2

Statistics

	TOTAL	ELECTIO N DAY	MAIL VOTE	PROVISI ONAL
Registered Voters - Total	762			
Registered Voters - DEMOCRATIC	296			
Registered Voters - REPUBLICAN	394			
Registered Voters - NONPARTISAN	72			
Ballots Cast - Total	334	245	89	0
Ballots Cast - DEMOCRATIC	135	71	64	0
Ballots Cast - REPUBLICAN	199	174	25	0
Ballots Cast - NONPARTISAN	0	0	0	0
Ballots Cast - Blank	0	0	0	0
Voter Turnout - Total	43.83%			
Voter Turnout - DEMOCRATIC	45.61%			
Voter Turnout - REPUBLICAN	50.51%			
Voter Turnout - NONPARTISAN	0.00%			

DEM UNITED STATES SENATOR

Vote For 1

	TOTAL	VOTE %		ELECTIO N DAY	MAIL VOTE	PROVISI ONAL
ALEX KHALIL	2	1.49%	<div><div></div></div>	2	0	0
CONOR LAMB	59	44.03%	<div><div></div></div>	22	37	0
MALCOLM KENYATTA	1	0.75%	<div><div></div></div>	1	0	0
JOHN FETTERMAN	71	52.99%	<div><div></div></div>	46	25	0
Write-In Totals	1	0.75%	<div><div></div></div>	0	1	0
Total Votes Cast	134	100.00%	<div><div></div></div>	71	63	0
Overvotes	1			0	1	0
Undervotes	0			0	0	0

DEM GOVERNOR

Vote For 1

	TOTAL	VOTE %		ELECTIO N DAY	MAIL VOTE	PROVISI ONAL
JOSH SHAPIRO	133	99.25%	<div><div></div></div>	70	63	0
Write-In Totals	1	0.75%	<div><div></div></div>	0	1	0
Total Votes Cast	134	100.00%	<div><div></div></div>	70	64	0
Overvotes	0			0	0	0
Undervotes	1			1	0	0

DEM LIEUTENANT GOVERNOR

Vote For 1

	TOTAL	VOTE %		ELECTIO N DAY	MAIL VOTE	PROVISI ONAL
AUSTIN DAVIS	100	76.34%	<div><div></div></div>	47	53	0
RAY SOSA	6	4.58%	<div><div></div></div>	5	1	0
BRIAN SIMS	24	18.32%	<div><div></div></div>	18	6	0
Write-In Totals	1	0.76%	<div><div></div></div>	0	1	0
Total Votes Cast	131	100.00%	<div><div></div></div>	70	61	0
Overvotes	0			0	0	0
Undervotes	4			1	3	0

Neshannock Twp 2

DEM REPRESENTATIVE IN CONGRESS 16TH DISTRICT

Vote For 1

	TOTAL	VOTE %		ELECTIO N DAY	MAIL VOTE	PROVISI ONAL
DAN PASTORE	12	9.09%	<div></div>	6	6	0
RICK TELESZ	119	90.15%	<div></div>	63	56	0
Write-In Totals	1	0.76%	<div></div>	0	1	0
Total Votes Cast	132	100.00%	<div></div>	69	63	0
Overvotes	0			0	0	0
Undervotes	3			2	1	0

DEM SENATOR IN THE GENERAL ASSEMBLY 50TH DISTRICT

Vote For 1

	TOTAL	VOTE %		ELECTIO N DAY	MAIL VOTE	PROVISI ONAL
RIANNA CZECH	116	99.15%	<div></div>	62	54	0
Write-In Totals	1	0.85%	<div></div>	0	1	0
Total Votes Cast	117	100.00%	<div></div>	62	55	0
Overvotes	0			0	0	0
Undervotes	18			9	9	0

DEM REPRESENTATIVE IN THE GENERAL ASSEMBLY 9TH DISTRICT

Vote For 1

	TOTAL	VOTE %		ELECTIO N DAY	MAIL VOTE	PROVISI ONAL
CHRIS SAINATO	127	97.69%	<div></div>	65	62	0
Write-In Totals	3	2.31%	<div></div>	2	1	0
Total Votes Cast	130	100.00%	<div></div>	67	63	0
Overvotes	0			0	0	0
Undervotes	5			4	1	0

DEM MEMBER OF DEMOCRATIC STATE COMMITTEE

Vote For 2

	TOTAL	VOTE %		ELECTIO N DAY	MAIL VOTE	PROVISI ONAL
MIRA LOU THOMPSON	121	98.37%	<div></div>	62	59	0
Write-In Totals	2	1.63%	<div></div>	0	2	0
Total Votes Cast	123	100.00%	<div></div>	62	61	0
Overvotes	0			0	0	0
Undervotes	147			80	67	0

DEM MEMBER OF DEMOCRATIC COUNTY COMMITTEE - MALE Neshannock Twp 2

Vote For 1

	TOTAL	VOTE %		ELECTIO N DAY	MAIL VOTE	PROVISI ONAL
Write-In Totals	2	100.00%	<div></div>	0	2	0
Total Votes Cast	2	100.00%	<div></div>	0	2	0
Overvotes	0			0	0	0
Undervotes	133			71	62	0

Neshannock Twp 2

DEM MEMBER OF DEMOCRATIC COUNTY COMMITTEE - FEMALE Neshannock Twp 2

Vote For 1

	TOTAL	VOTE %	ELECTION DAY	MAIL VOTE	PROVISIONAL
Write-In Totals	8	100.00%	7	1	0
Total Votes Cast	8	100.00%	7	1	0
Overvotes	0		0	0	0
Undervotes	127		64	63	0

REP UNITED STATES SENATOR

Vote For 1

	TOTAL	VOTE %	ELECTION DAY	MAIL VOTE	PROVISIONAL
KATHY BARNETTE	29	14.65%	24	5	0
MEHMET OZ	69	34.85%	60	9	0
GEORGE BOCHETTO	3	1.52%	3	0	0
JEFF BARTOS	9	4.55%	8	1	0
DAVE MCCORMICK	76	38.38%	68	8	0
SEAN GALE	3	1.52%	1	2	0
CARLA SANDS	8	4.04%	8	0	0
Write-In Totals	1	0.51%	1	0	0
Total Votes Cast	198	100.00%	173	25	0
Overvotes	0		0	0	0
Undervotes	1		1	0	0

REP GOVERNOR

Vote For 1

	TOTAL	VOTE %	ELECTION DAY	MAIL VOTE	PROVISIONAL
LOU BARLETTA	32	16.08%	30	2	0
DOUGLAS V MASTRIANO	97	48.74%	89	8	0
NCHE ZAMA	3	1.51%	1	2	0
DAVE WHITE	17	8.54%	14	3	0
MELISSA HART	13	6.53%	10	3	0
BILL MCSWAIN	30	15.08%	25	5	0
CHARLIE GEROW	1	0.50%	1	0	0
JOE GALE	1	0.50%	1	0	0
JAKE CORMAN	4	2.01%	2	2	0
Write-In Totals	1	0.50%	1	0	0
Total Votes Cast	199	100.00%	174	25	0
Overvotes	0		0	0	0
Undervotes	0		0	0	0

Neshannock Twp 2

REP LIEUTENANT GOVERNOR

Vote For 1

	TOTAL	VOTE %		ELECTIO N DAY	MAIL VOTE	PROVISI ONAL
CLARICE SCHILLINGER	0	0.00%	<div></div>	0	0	0
JAMES EARL JONES	0	0.00%	<div></div>	0	0	0
RICK SACCONI	24	12.57%	<div></div>	20	4	0
JOHN BROWN	5	2.62%	<div></div>	5	0	0
CHRIS FRYE	92	48.17%	<div></div>	79	13	0
JEFF COLEMAN	9	4.71%	<div></div>	7	2	0
RUSS DIAMOND	0	0.00%	<div></div>	0	0	0
CARRIE LEWIS DELROSSO	50	26.18%	<div></div>	44	6	0
TEDDY DANIELS	10	5.24%	<div></div>	10	0	0
Write-In Totals	1	0.52%	<div></div>	1	0	0
Total Votes Cast	191	100.00%	<div></div>	166	25	0
Overvotes	0			0	0	0
Undervotes	8			8	0	0

REP REPRESENTATIVE IN CONGRESS 16TH DISTRICT

Vote For 1

	TOTAL	VOTE %		ELECTIO N DAY	MAIL VOTE	PROVISI ONAL
MIKE KELLY	186	97.89%	<div></div>	164	22	0
Write-In Totals	4	2.11%	<div></div>	3	1	0
Total Votes Cast	190	100.00%	<div></div>	167	23	0
Overvotes	0			0	0	0
Undervotes	9			7	2	0

REP SENATOR IN THE GENERAL ASSEMBLY 50TH DISTRICT

Vote For 1

	TOTAL	VOTE %		ELECTIO N DAY	MAIL VOTE	PROVISI ONAL
MICHELE BROOKS	181	99.45%	<div></div>	158	23	0
Write-In Totals	1	0.55%	<div></div>	1	0	0
Total Votes Cast	182	100.00%	<div></div>	159	23	0
Overvotes	0			0	0	0
Undervotes	17			15	2	0

REP REPRESENTATIVE IN THE GENERAL ASSEMBLY 9TH DISTRICT

Vote For 1

	TOTAL	VOTE %		ELECTIO N DAY	MAIL VOTE	PROVISI ONAL
DARRYL AUDIA	16	8.08%	<div></div>	14	2	0
NICK KERIN	93	46.97%	<div></div>	82	11	0
MARLA GALLO BROWN	89	44.95%	<div></div>	77	12	0
Write-In Totals	0	0.00%	<div></div>	0	0	0
Total Votes Cast	198	100.00%	<div></div>	173	25	0
Overvotes	0			0	0	0
Undervotes	1			1	0	0

Neshannock Twp 2

REP MEMBER OF REPUBLICAN STATE COMMITTEE

Vote For 2

	TOTAL	VOTE %		ELECTIO N DAY	MAIL VOTE	PROVISI ONAL
SHERRY J PATTON	91	27.66%	<div><div></div></div>	76	15	0
JEANIE STEELE	84	25.53%	<div><div></div></div>	74	10	0
DALE TURNER	150	45.59%	<div><div></div></div>	127	23	0
Write-In Totals	4	1.22%	<div><div></div></div>	4	0	0
Total Votes Cast	329	100.00%	<div><div></div></div>	281	48	0
Overvotes	0			0	0	0
Undervotes	69			67	2	0

Neshannock Twp 3

Statistics

	TOTAL	ELECTIO N DAY	MAIL VOTE	PROVISI ONAL
Registered Voters - Total	1,072			
Registered Voters - DEMOCRATIC	359			
Registered Voters - REPUBLICAN	616			
Registered Voters - NONPARTISAN	97			
Ballots Cast - Total	444	335	109	0
Ballots Cast - DEMOCRATIC	141	77	64	0
Ballots Cast - REPUBLICAN	303	258	45	0
Ballots Cast - NONPARTISAN	0	0	0	0
Ballots Cast - Blank	0	0	0	0
Voter Turnout - Total	41.42%			
Voter Turnout - DEMOCRATIC	39.28%			
Voter Turnout - REPUBLICAN	49.19%			
Voter Turnout - NONPARTISAN	0.00%			

DEM UNITED STATES SENATOR

Vote For 1

	TOTAL	VOTE %		ELECTIO N DAY	MAIL VOTE	PROVISI ONAL
ALEX KHALIL	2	1.46%	<div><div></div></div>	2	0	0
CONOR LAMB	65	47.45%	<div><div></div></div>	25	40	0
MALCOLM KENYATTA	1	0.73%	<div><div></div></div>	1	0	0
JOHN FETTERMAN	67	48.91%	<div><div></div></div>	45	22	0
Write-In Totals	2	1.46%	<div><div></div></div>	2	0	0
Total Votes Cast	137	100.00%	<div><div></div></div>	75	62	0
Overvotes	2			1	1	0
Undervotes	2			1	1	0

DEM GOVERNOR

Vote For 1

	TOTAL	VOTE %		ELECTIO N DAY	MAIL VOTE	PROVISI ONAL
JOSH SHAPIRO	132	95.65%	<div><div></div></div>	68	64	0
Write-In Totals	6	4.35%	<div><div></div></div>	6	0	0
Total Votes Cast	138	100.00%	<div><div></div></div>	74	64	0
Overvotes	0			0	0	0
Undervotes	3			3	0	0

DEM LIEUTENANT GOVERNOR

Vote For 1

	TOTAL	VOTE %		ELECTIO N DAY	MAIL VOTE	PROVISI ONAL
AUSTIN DAVIS	111	80.43%	<div><div></div></div>	56	55	0
RAY SOSA	11	7.97%	<div><div></div></div>	8	3	0
BRIAN SIMS	14	10.14%	<div><div></div></div>	9	5	0
Write-In Totals	2	1.45%	<div><div></div></div>	2	0	0
Total Votes Cast	138	100.00%	<div><div></div></div>	75	63	0
Overvotes	0			0	0	0
Undervotes	3			2	1	0

Neshannock Twp 3

DEM REPRESENTATIVE IN CONGRESS 16TH DISTRICT

Vote For 1

	TOTAL	VOTE %		ELECTIO N DAY	MAIL VOTE	PROVISI ONAL
DAN PASTORE	20	14.39%	<div><div></div></div>	11	9	0
RICK TELESZ	118	84.89%	<div><div></div></div>	64	54	0
Write-In Totals	1	0.72%	<div><div></div></div>	1	0	0
Total Votes Cast	139	100.00%	<div><div></div></div>	76	63	0
Overvotes	0			0	0	0
Undervotes	2			1	1	0

DEM SENATOR IN THE GENERAL ASSEMBLY 50TH DISTRICT

Vote For 1

	TOTAL	VOTE %		ELECTIO N DAY	MAIL VOTE	PROVISI ONAL
RIANNA CZECH	120	98.36%	<div><div></div></div>	65	55	0
Write-In Totals	2	1.64%	<div><div></div></div>	2	0	0
Total Votes Cast	122	100.00%	<div><div></div></div>	67	55	0
Overvotes	0			0	0	0
Undervotes	19			10	9	0

DEM REPRESENTATIVE IN THE GENERAL ASSEMBLY 9TH DISTRICT

Vote For 1

	TOTAL	VOTE %		ELECTIO N DAY	MAIL VOTE	PROVISI ONAL
CHRIS SAINATO	128	94.81%	<div><div></div></div>	68	60	0
Write-In Totals	7	5.19%	<div><div></div></div>	5	2	0
Total Votes Cast	135	100.00%	<div><div></div></div>	73	62	0
Overvotes	1			1	0	0
Undervotes	5			3	2	0

DEM MEMBER OF DEMOCRATIC STATE COMMITTEE

Vote For 2

	TOTAL	VOTE %		ELECTIO N DAY	MAIL VOTE	PROVISI ONAL
MIRA LOU THOMPSON	130	97.01%	<div><div></div></div>	67	63	0
Write-In Totals	4	2.99%	<div><div></div></div>	3	1	0
Total Votes Cast	134	100.00%	<div><div></div></div>	70	64	0
Overvotes	0			0	0	0
Undervotes	148			84	64	0

DEM MEMBER OF DEMOCRATIC COUNTY COMMITTEE - MALE Neshannock Twp 3

Vote For 1

	TOTAL	VOTE %		ELECTIO N DAY	MAIL VOTE	PROVISI ONAL
Write-In Totals	11	100.00%	<div><div></div></div>	7	4	0
Total Votes Cast	11	100.00%	<div><div></div></div>	7	4	0
Overvotes	0			0	0	0
Undervotes	130			70	60	0

Neshannock Twp 3

DEM MEMBER OF DEMOCRATIC COUNTY COMMITTEE - FEMALE Neshannock Twp 3

Vote For 1

	TOTAL	VOTE %	ELECTIO N DAY	MAIL VOTE	PROVISI ONAL
Write-In Totals	9	100.00%	8	1	0
Total Votes Cast	9	100.00%	8	1	0
Overvotes	0		0	0	0
Undervotes	132		69	63	0

REP UNITED STATES SENATOR

Vote For 1

	TOTAL	VOTE %	ELECTIO N DAY	MAIL VOTE	PROVISI ONAL
KATHY BARNETTE	42	14.09%	38	4	0
MEHMET OZ	136	45.64%	122	14	0
GEORGE BOCHETTO	1	0.34%	0	1	0
JEFF BARTOS	14	4.70%	11	3	0
DAVE MCCORMICK	91	30.54%	74	17	0
SEAN GALE	2	0.67%	2	0	0
CARLA SANDS	12	4.03%	7	5	0
Write-In Totals	0	0.00%	0	0	0
Total Votes Cast	298	100.00%	254	44	0
Overvotes	0		0	0	0
Undervotes	6		4	2	0

REP GOVERNOR

Vote For 1

	TOTAL	VOTE %	ELECTIO N DAY	MAIL VOTE	PROVISI ONAL
LOU BARLETTA	41	13.76%	37	4	0
DOUGLAS V MASTRIANO	157	52.68%	146	11	0
NCHE ZAMA	1	0.34%	1	0	0
DAVE WHITE	20	6.71%	16	4	0
MELISSA HART	26	8.72%	17	9	0
BILL MCSWAIN	40	13.42%	30	10	0
CHARLIE GEROW	4	1.34%	2	2	0
JOE GALE	1	0.34%	0	1	0
JAKE CORMAN	5	1.68%	2	3	0
Write-In Totals	3	1.01%	3	0	0
Total Votes Cast	298	100.00%	254	44	0
Overvotes	0		0	0	0
Undervotes	5		4	1	0

Neshannock Twp 3

REP LIEUTENANT GOVERNOR

Vote For 1

	TOTAL	VOTE %	ELECTIO N DAY	MAIL VOTE	PROVISI ONAL
CLARICE SCHILLINGER	6	2.01% <div><div></div></div>	5	1	0
JAMES EARL JONES	11	3.69% <div><div></div></div>	10	1	0
RICK SACCONI	26	8.72% <div><div></div></div>	22	4	0
JOHN BROWN	4	1.34% <div><div></div></div>	3	1	0
CHRIS FRYE	165	55.37% <div><div></div></div>	140	25	0
JEFF COLEMAN	6	2.01% <div><div></div></div>	4	2	0
RUSS DIAMOND	8	2.68% <div><div></div></div>	7	1	0
CARRIE LEWIS DELROSSO	62	20.81% <div><div></div></div>	52	10	0
TEDDY DANIELS	10	3.36% <div><div></div></div>	10	0	0
Write-In Totals	0	0.00% <div><div></div></div>	0	0	0
Total Votes Cast	298	100.00% <div><div></div></div>	253	45	0
Overvotes	0		0	0	0
Undervotes	5		5	0	0

REP REPRESENTATIVE IN CONGRESS 16TH DISTRICT

Vote For 1

	TOTAL	VOTE %	ELECTIO N DAY	MAIL VOTE	PROVISI ONAL
MIKE KELLY	286	99.65% <div><div></div></div>	243	43	0
Write-In Totals	1	0.35% <div><div></div></div>	1	0	0
Total Votes Cast	287	100.00% <div><div></div></div>	244	43	0
Overvotes	0		0	0	0
Undervotes	16		14	2	0

REP SENATOR IN THE GENERAL ASSEMBLY 50TH DISTRICT

Vote For 1

	TOTAL	VOTE %	ELECTIO N DAY	MAIL VOTE	PROVISI ONAL
MICHELE BROOKS	271	99.63% <div><div></div></div>	228	43	0
Write-In Totals	1	0.37% <div><div></div></div>	1	0	0
Total Votes Cast	272	100.00% <div><div></div></div>	229	43	0
Overvotes	0		0	0	0
Undervotes	31		29	2	0

REP REPRESENTATIVE IN THE GENERAL ASSEMBLY 9TH DISTRICT

Vote For 1

	TOTAL	VOTE %	ELECTIO N DAY	MAIL VOTE	PROVISI ONAL
DARRYL AUDIA	43	14.38% <div><div></div></div>	38	5	0
NICK KERIN	137	45.82% <div><div></div></div>	112	25	0
MARLA GALLO BROWN	118	39.46% <div><div></div></div>	105	13	0
Write-In Totals	1	0.33% <div><div></div></div>	1	0	0
Total Votes Cast	299	100.00% <div><div></div></div>	256	43	0
Overvotes	0		0	0	0
Undervotes	4		2	2	0

Neshannock Twp 3

REP MEMBER OF REPUBLICAN STATE COMMITTEE

Vote For 2

	TOTAL	VOTE %		ELECTIO N DAY	MAIL VOTE	PROVISI ONAL
SHERRY J PATTON	111	23.72%	<div><div></div></div>	99	12	0
JEANIE STEELE	121	25.85%	<div><div></div></div>	101	20	0
DALE TURNER	235	50.21%	<div><div></div></div>	195	40	0
Write-In Totals	1	0.21%	<div><div></div></div>	1	0	0
Total Votes Cast	468	100.00%	<div><div></div></div>	396	72	0
Overvotes	1			0	1	0
Undervotes	137			120	17	0







Neshannock Twp 4

Statistics

	TOTAL	ELECTIO N DAY	MAIL VOTE	PROVISI ONAL
Registered Voters - Total	1,137			
Registered Voters - DEMOCRATIC	382			
Registered Voters - REPUBLICAN	650			
Registered Voters - NONPARTISAN	105			
Ballots Cast - Total	413	317	96	0
Ballots Cast - DEMOCRATIC	131	67	64	0
Ballots Cast - REPUBLICAN	282	250	32	0
Ballots Cast - NONPARTISAN	0	0	0	0
Ballots Cast - Blank	0	0	0	0
Voter Turnout - Total	36.32%			
Voter Turnout - DEMOCRATIC	34.29%			
Voter Turnout - REPUBLICAN	43.38%			
Voter Turnout - NONPARTISAN	0.00%			




DEM UNITED STATES SENATOR

Vote For 1

	TOTAL	VOTE %	ELECTIO N DAY	MAIL VOTE	PROVISI ONAL
ALEX KHALIL	2	1.54% 	1	1	0
CONOR LAMB	43	33.08% 	17	26	0
MALCOLM KENYATTA	1	0.77% 	1	0	0
JOHN FETTERMAN	76	58.46% 	40	36	0
Write-In Totals	8	6.15% 	8	0	0
Total Votes Cast	130	100.00% 	67	63	0
Overvotes	0		0	0	0
Undervotes	1		0	1	0






DEM GOVERNOR

Vote For 1

	TOTAL	VOTE %	ELECTIO N DAY	MAIL VOTE	PROVISI ONAL
JOSH SHAPIRO	116	94.31% 	55	61	0
Write-In Totals	7	5.69% 	7	0	0
Total Votes Cast	123	100.00% 	62	61	0
Overvotes	0		0	0	0
Undervotes	8		5	3	0

DEM LIEUTENANT GOVERNOR

Vote For 1

	TOTAL	VOTE %	ELECTIO N DAY	MAIL VOTE	PROVISI ONAL
AUSTIN DAVIS	104	83.87% 	46	58	0
RAY SOSA	6	4.84% 	4	2	0
BRIAN SIMS	7	5.65% 	7	0	0
Write-In Totals	7	5.65% 	6	1	0
Total Votes Cast	124	100.00% 	63	61	0
Overvotes	0		0	0	0
Undervotes	7		4	3	0

Neshannock Twp 4

DEM REPRESENTATIVE IN CONGRESS 16TH DISTRICT

Vote For 1

	TOTAL	VOTE %		ELECTIO N DAY	MAIL VOTE	PROVISI ONAL
DAN PASTORE	11	9.02%	<div><div></div></div>	5	6	0
RICK TELESZ	107	87.70%	<div><div></div></div>	52	55	0
Write-In Totals	4	3.28%	<div><div></div></div>	4	0	0
Total Votes Cast	122	100.00%	<div><div></div></div>	61	61	0
Overvotes	1			1	0	0
Undervotes	8			5	3	0

DEM SENATOR IN THE GENERAL ASSEMBLY 50TH DISTRICT

Vote For 1

	TOTAL	VOTE %		ELECTIO N DAY	MAIL VOTE	PROVISI ONAL
RIANNA CZECH	103	98.10%	<div><div></div></div>	51	52	0
Write-In Totals	2	1.90%	<div><div></div></div>	2	0	0
Total Votes Cast	105	100.00%	<div><div></div></div>	53	52	0
Overvotes	0			0	0	0
Undervotes	26			14	12	0

DEM REPRESENTATIVE IN THE GENERAL ASSEMBLY 9TH DISTRICT

Vote For 1

	TOTAL	VOTE %		ELECTIO N DAY	MAIL VOTE	PROVISI ONAL
CHRIS SAINATO	115	92.74%	<div><div></div></div>	59	56	0
Write-In Totals	9	7.26%	<div><div></div></div>	8	1	0
Total Votes Cast	124	100.00%	<div><div></div></div>	67	57	0
Overvotes	0			0	0	0
Undervotes	7			0	7	0

DEM MEMBER OF DEMOCRATIC STATE COMMITTEE

Vote For 2

	TOTAL	VOTE %		ELECTIO N DAY	MAIL VOTE	PROVISI ONAL
MIRA LOU THOMPSON	110	96.49%	<div><div></div></div>	54	56	0
Write-In Totals	4	3.51%	<div><div></div></div>	4	0	0
Total Votes Cast	114	100.00%	<div><div></div></div>	58	56	0
Overvotes	2			2	0	0
Undervotes	146			74	72	0

DEM MEMBER OF DEMOCRATIC COUNTY COMMITTEE - MALE Neshannock Twp 4

Vote For 1

	TOTAL	VOTE %		ELECTIO N DAY	MAIL VOTE	PROVISI ONAL
Write-In Totals	6	100.00%	<div><div></div></div>	3	3	0
Total Votes Cast	6	100.00%	<div><div></div></div>	3	3	0
Overvotes	0			0	0	0
Undervotes	125			64	61	0

Neshannock Twp 4

DEM MEMBER OF DEMOCRATIC COUNTY COMMITTEE - FEMALE Neshannock Twp 4

Vote For 1

	TOTAL	VOTE %	ELECTIO N DAY	MAIL VOTE	PROVISI ONAL
Write-In Totals	4	100.00%	2	2	0
Total Votes Cast	4	100.00%	2	2	0
Overvotes	0		0	0	0
Undervotes	127		65	62	0

REP UNITED STATES SENATOR

Vote For 1

	TOTAL	VOTE %	ELECTIO N DAY	MAIL VOTE	PROVISI ONAL
KATHY BARNETTE	41	14.75%	40	1	0
MEHMET OZ	97	34.89%	87	10	0
GEORGE BOCHETTO	3	1.08%	0	3	0
JEFF BARTOS	13	4.68%	8	5	0
DAVE MCCORMICK	103	37.05%	95	8	0
SEAN GALE	2	0.72%	1	1	0
CARLA SANDS	19	6.83%	18	1	0
Write-In Totals	0	0.00%	0	0	0
Total Votes Cast	278	100.00%	249	29	0
Overvotes	0		0	0	0
Undervotes	4		1	3	0

REP GOVERNOR

Vote For 1

	TOTAL	VOTE %	ELECTIO N DAY	MAIL VOTE	PROVISI ONAL
LOU BARLETTA	47	16.91%	39	8	0
DOUGLAS V MASTRIANO	131	47.12%	130	1	0
NCHE ZAMA	2	0.72%	0	2	0
DAVE WHITE	15	5.40%	12	3	0
MELISSA HART	28	10.07%	22	6	0
BILL MCSWAIN	47	16.91%	39	8	0
CHARLIE GEROW	1	0.36%	0	1	0
JOE GALE	2	0.72%	2	0	0
JAKE CORMAN	4	1.44%	3	1	0
Write-In Totals	1	0.36%	1	0	0
Total Votes Cast	278	100.00%	248	30	0
Overvotes	0		0	0	0
Undervotes	4		2	2	0

Neshannock Twp 4

REP LIEUTENANT GOVERNOR

Vote For 1

	TOTAL	VOTE %	ELECTIO N DAY	MAIL VOTE	PROVISI ONAL
CLARICE SCHILLINGER	5	1.81% <div><div></div></div>	4	1	0
JAMES EARL JONES	5	1.81% <div><div></div></div>	5	0	0
RICK SACCONI	28	10.11% <div><div></div></div>	26	2	0
JOHN BROWN	8	2.89% <div><div></div></div>	7	1	0
CHRIS FRYE	143	51.62% <div><div></div></div>	128	15	0
JEFF COLEMAN	6	2.17% <div><div></div></div>	4	2	0
RUSS DIAMOND	4	1.44% <div><div></div></div>	4	0	0
CARRIE LEWIS DELROSSO	55	19.86% <div><div></div></div>	47	8	0
TEDDY DANIELS	22	7.94% <div><div></div></div>	21	1	0
Write-In Totals	1	0.36% <div><div></div></div>	1	0	0
Total Votes Cast	277	100.00% <div><div></div></div>	247	30	0
Overvotes	0		0	0	0
Undervotes	5		3	2	0

REP REPRESENTATIVE IN CONGRESS 16TH DISTRICT

Vote For 1

	TOTAL	VOTE %	ELECTIO N DAY	MAIL VOTE	PROVISI ONAL
MIKE KELLY	251	99.21% <div><div></div></div>	225	26	0
Write-In Totals	2	0.79% <div><div></div></div>	2	0	0
Total Votes Cast	253	100.00% <div><div></div></div>	227	26	0
Overvotes	1		1	0	0
Undervotes	28		22	6	0

REP SENATOR IN THE GENERAL ASSEMBLY 50TH DISTRICT

Vote For 1

	TOTAL	VOTE %	ELECTIO N DAY	MAIL VOTE	PROVISI ONAL
MICHELE BROOKS	244	100.00% <div><div></div></div>	219	25	0
Write-In Totals	0	0.00% <div><div></div></div>	0	0	0
Total Votes Cast	244	100.00% <div><div></div></div>	219	25	0
Overvotes	0		0	0	0
Undervotes	38		31	7	0

REP REPRESENTATIVE IN THE GENERAL ASSEMBLY 9TH DISTRICT

Vote For 1

	TOTAL	VOTE %	ELECTIO N DAY	MAIL VOTE	PROVISI ONAL
DARRYL AUDIA	20	7.17% <div><div></div></div>	17	3	0
NICK KERIN	141	50.54% <div><div></div></div>	131	10	0
MARLA GALLO BROWN	116	41.58% <div><div></div></div>	99	17	0
Write-In Totals	2	0.72% <div><div></div></div>	1	1	0
Total Votes Cast	279	100.00% <div><div></div></div>	248	31	0
Overvotes	0		0	0	0
Undervotes	3		2	1	0

Neshannock Twp 4

REP MEMBER OF REPUBLICAN STATE COMMITTEE

Vote For 2

	TOTAL	VOTE %		ELECTIO N DAY	MAIL VOTE	PROVISI ONAL
SHERRY J PATTON	86	20.09%	<div><div></div></div>	78	8	0
JEANIE STEELE	126	29.44%	<div><div></div></div>	115	11	0
DALE TURNER	204	47.66%	<div><div></div></div>	185	19	0
Write-In Totals	12	2.80%	<div><div></div></div>	10	2	0
Total Votes Cast	428	100.00%	<div><div></div></div>	388	40	0
Overvotes	0			0	0	0
Undervotes	136			112	24	0

Neshannock Twp 5

Statistics

	TOTAL	ELECTIO N DAY	MAIL VOTE	PROVISI ONAL
Registered Voters - Total	851			
Registered Voters - DEMOCRATIC	345			
Registered Voters - REPUBLICAN	414			
Registered Voters - NONPARTISAN	92			
Ballots Cast - Total	321	234	87	0
Ballots Cast - DEMOCRATIC	134	70	64	0
Ballots Cast - REPUBLICAN	187	164	23	0
Ballots Cast - NONPARTISAN	0	0	0	0
Ballots Cast - Blank	0	0	0	0
Voter Turnout - Total	37.72%			
Voter Turnout - DEMOCRATIC	38.84%			
Voter Turnout - REPUBLICAN	45.17%			
Voter Turnout - NONPARTISAN	0.00%			

DEM UNITED STATES SENATOR

Vote For 1

	TOTAL	VOTE %	ELECTIO N DAY	MAIL VOTE	PROVISI ONAL
ALEX KHALIL	1	0.76% <div><div></div></div>	0	1	0
CONOR LAMB	53	40.46% <div><div></div></div>	28	25	0
MALCOLM KENYATTA	2	1.53% <div><div></div></div>	2	0	0
JOHN FETTERMAN	75	57.25% <div><div></div></div>	38	37	0
Write-In Totals	0	0.00% <div><div></div></div>	0	0	0
Total Votes Cast	131	100.00% <div><div></div></div>	68	63	0
Overvotes	2		1	1	0
Undervotes	1		1	0	0

DEM GOVERNOR

Vote For 1

	TOTAL	VOTE %	ELECTIO N DAY	MAIL VOTE	PROVISI ONAL
JOSH SHAPIRO	126	99.21% <div><div></div></div>	65	61	0
Write-In Totals	1	0.79% <div><div></div></div>	1	0	0
Total Votes Cast	127	100.00% <div><div></div></div>	66	61	0
Overvotes	1		1	0	0
Undervotes	6		3	3	0

DEM LIEUTENANT GOVERNOR

Vote For 1

	TOTAL	VOTE %	ELECTIO N DAY	MAIL VOTE	PROVISI ONAL
AUSTIN DAVIS	109	85.83% <div><div></div></div>	51	58	0
RAY SOSA	9	7.09% <div><div></div></div>	7	2	0
BRIAN SIMS	7	5.51% <div><div></div></div>	5	2	0
Write-In Totals	2	1.57% <div><div></div></div>	1	1	0
Total Votes Cast	127	100.00% <div><div></div></div>	64	63	0
Overvotes	0		0	0	0
Undervotes	7		6	1	0

Neshannock Twp 5

DEM REPRESENTATIVE IN CONGRESS 16TH DISTRICT

Vote For 1

	TOTAL	VOTE %		ELECTIO N DAY	MAIL VOTE	PROVISI ONAL
DAN PASTORE	15	11.36%	<div><div></div></div>	11	4	0
RICK TELESZ	117	88.64%	<div><div></div></div>	57	60	0
Write-In Totals	0	0.00%	<div><div></div></div>	0	0	0
Total Votes Cast	132	100.00%	<div><div></div></div>	68	64	0
Overvotes	1			1	0	0
Undervotes	1			1	0	0

DEM SENATOR IN THE GENERAL ASSEMBLY 50TH DISTRICT

Vote For 1

	TOTAL	VOTE %		ELECTIO N DAY	MAIL VOTE	PROVISI ONAL
RIANNA CZECH	118	100.00%	<div><div></div></div>	59	59	0
Write-In Totals	0	0.00%	<div><div></div></div>	0	0	0
Total Votes Cast	118	100.00%	<div><div></div></div>	59	59	0
Overvotes	1			1	0	0
Undervotes	15			10	5	0

DEM REPRESENTATIVE IN THE GENERAL ASSEMBLY 9TH DISTRICT

Vote For 1

	TOTAL	VOTE %		ELECTIO N DAY	MAIL VOTE	PROVISI ONAL
CHRIS SAINATO	126	98.44%	<div><div></div></div>	63	63	0
Write-In Totals	2	1.56%	<div><div></div></div>	2	0	0
Total Votes Cast	128	100.00%	<div><div></div></div>	65	63	0
Overvotes	1			1	0	0
Undervotes	5			4	1	0

DEM MEMBER OF DEMOCRATIC STATE COMMITTEE

Vote For 2

	TOTAL	VOTE %		ELECTIO N DAY	MAIL VOTE	PROVISI ONAL
MIRA LOU THOMPSON	121	97.58%	<div><div></div></div>	62	59	0
Write-In Totals	3	2.42%	<div><div></div></div>	2	1	0
Total Votes Cast	124	100.00%	<div><div></div></div>	64	60	0
Overvotes	0			0	0	0
Undervotes	144			76	68	0

DEM MEMBER OF DEMOCRATIC COUNTY COMMITTEE - MALE Neshannock Twp 5

Vote For 1

	TOTAL	VOTE %		ELECTIO N DAY	MAIL VOTE	PROVISI ONAL
Write-In Totals	4	100.00%	<div><div></div></div>	4	0	0
Total Votes Cast	4	100.00%	<div><div></div></div>	4	0	0
Overvotes	0			0	0	0
Undervotes	130			66	64	0

Neshannock Twp 5

DEM MEMBER OF DEMOCRATIC COUNTY COMMITTEE - FEMALE Neshannock Twp 5

Vote For 1

	TOTAL	VOTE %	ELECTIO N DAY	MAIL VOTE	PROVISI ONAL
Write-In Totals	6	100.00%	5	1	0
Total Votes Cast	6	100.00%	5	1	0
Overvotes	0		0	0	0
Undervotes	128		65	63	0

REP UNITED STATES SENATOR

Vote For 1

	TOTAL	VOTE %	ELECTIO N DAY	MAIL VOTE	PROVISI ONAL
KATHY BARNETTE	33	18.13%	29	4	0
MEHMET OZ	72	39.56%	67	5	0
GEORGE BOCHETTO	2	1.10%	1	1	0
JEFF BARTOS	5	2.75%	1	4	0
DAVE MCCORMICK	56	30.77%	55	1	0
SEAN GALE	2	1.10%	2	0	0
CARLA SANDS	11	6.04%	8	3	0
Write-In Totals	1	0.55%	1	0	0
Total Votes Cast	182	100.00%	164	18	0
Overvotes	0		0	0	0
Undervotes	5		0	5	0

REP GOVERNOR

Vote For 1

	TOTAL	VOTE %	ELECTIO N DAY	MAIL VOTE	PROVISI ONAL
LOU BARLETTA	24	13.11%	21	3	0
DOUGLAS V MASTRIANO	104	56.83%	101	3	0
NCHE ZAMA	2	1.09%	1	1	0
DAVE WHITE	8	4.37%	7	1	0
MELISSA HART	18	9.84%	11	7	0
BILL MCSWAIN	23	12.57%	19	4	0
CHARLIE GEROW	0	0.00%	0	0	0
JOE GALE	0	0.00%	0	0	0
JAKE CORMAN	4	2.19%	3	1	0
Write-In Totals	0	0.00%	0	0	0
Total Votes Cast	183	100.00%	163	20	0
Overvotes	0		0	0	0
Undervotes	4		1	3	0

Neshannock Twp 5

REP LIEUTENANT GOVERNOR

Vote For 1

	TOTAL	VOTE %	ELECTIO N DAY	MAIL VOTE	PROVISI ONAL
CLARICE SCHILLINGER	4	2.29% <div><div></div></div>	4	0	0
JAMES EARL JONES	7	4.00% <div><div></div></div>	7	0	0
RICK SACCONI	20	11.43% <div><div></div></div>	18	2	0
JOHN BROWN	3	1.71% <div><div></div></div>	3	0	0
CHRIS FRYE	88	50.29% <div><div></div></div>	76	12	0
JEFF COLEMAN	5	2.86% <div><div></div></div>	3	2	0
RUSS DIAMOND	3	1.71% <div><div></div></div>	3	0	0
CARRIE LEWIS DELROSSO	40	22.86% <div><div></div></div>	37	3	0
TEDDY DANIELS	5	2.86% <div><div></div></div>	5	0	0
Write-In Totals	0	0.00% <div><div></div></div>	0	0	0
Total Votes Cast	175	100.00% <div><div></div></div>	156	19	0
Overvotes	0		0	0	0
Undervotes	12		8	4	0

REP REPRESENTATIVE IN CONGRESS 16TH DISTRICT

Vote For 1

	TOTAL	VOTE %	ELECTIO N DAY	MAIL VOTE	PROVISI ONAL
MIKE KELLY	171	99.42% <div><div></div></div>	151	20	0
Write-In Totals	1	0.58% <div><div></div></div>	0	1	0
Total Votes Cast	172	100.00% <div><div></div></div>	151	21	0
Overvotes	0		0	0	0
Undervotes	15		13	2	0

REP SENATOR IN THE GENERAL ASSEMBLY 50TH DISTRICT

Vote For 1

	TOTAL	VOTE %	ELECTIO N DAY	MAIL VOTE	PROVISI ONAL
MICHELE BROOKS	156	100.00% <div><div></div></div>	137	19	0
Write-In Totals	0	0.00% <div><div></div></div>	0	0	0
Total Votes Cast	156	100.00% <div><div></div></div>	137	19	0
Overvotes	0		0	0	0
Undervotes	31		27	4	0

REP REPRESENTATIVE IN THE GENERAL ASSEMBLY 9TH DISTRICT

Vote For 1

	TOTAL	VOTE %	ELECTIO N DAY	MAIL VOTE	PROVISI ONAL
DARRYL AUDIA	34	18.68% <div><div></div></div>	28	6	0
NICK KERIN	84	46.15% <div><div></div></div>	76	8	0
MARLA GALLO BROWN	64	35.16% <div><div></div></div>	58	6	0
Write-In Totals	0	0.00% <div><div></div></div>	0	0	0
Total Votes Cast	182	100.00% <div><div></div></div>	162	20	0
Overvotes	0		0	0	0
Undervotes	5		2	3	0

Neshannock Twp 5

REP MEMBER OF REPUBLICAN STATE COMMITTEE

Vote For 2

	TOTAL	VOTE %		ELECTIO N DAY	MAIL VOTE	PROVISI ONAL
SHERRY J PATTON	68	23.94%	<div><div></div></div>	56	12	0
JEANIE STEELE	76	26.76%	<div><div></div></div>	66	10	0
DALE TURNER	140	49.30%	<div><div></div></div>	124	16	0
Write-In Totals	0	0.00%	<div><div></div></div>	0	0	0
Total Votes Cast	284	100.00%	<div><div></div></div>	246	38	0
Overvotes	0			0	0	0
Undervotes	90			82	8	0







Neshannock Twp 6

Statistics

	TOTAL	ELECTIO N DAY	MAIL VOTE	PROVISI ONAL
Registered Voters - Total	790			
Registered Voters - DEMOCRATIC	301			
Registered Voters - REPUBLICAN	394			
Registered Voters - NONPARTISAN	95			
Ballots Cast - Total	297	246	51	0
Ballots Cast - DEMOCRATIC	122	88	34	0
Ballots Cast - REPUBLICAN	175	158	17	0
Ballots Cast - NONPARTISAN	0	0	0	0
Ballots Cast - Blank	1	1	0	0
Voter Turnout - Total	37.59%			
Voter Turnout - DEMOCRATIC	40.53%			
Voter Turnout - REPUBLICAN	44.42%			
Voter Turnout - NONPARTISAN	0.00%			




DEM UNITED STATES SENATOR

Vote For 1

	TOTAL	VOTE %	ELECTIO N DAY	MAIL VOTE	PROVISI ONAL
ALEX KHALIL	5	4.17% 	2	3	0
CONOR LAMB	35	29.17% 	22	13	0
MALCOLM KENYATTA	1	0.83% 	1	0	0
JOHN FETTERMAN	74	61.67% 	56	18	0
Write-In Totals	5	4.17% 	5	0	0
Total Votes Cast	120	100.00% 	86	34	0
Overvotes	0		0	0	0
Undervotes	2		2	0	0






DEM GOVERNOR

Vote For 1

	TOTAL	VOTE %	ELECTIO N DAY	MAIL VOTE	PROVISI ONAL
JOSH SHAPIRO	108	93.91% 	75	33	0
Write-In Totals	7	6.09% 	6	1	0
Total Votes Cast	115	100.00% 	81	34	0
Overvotes	0		0	0	0
Undervotes	7		7	0	0

DEM LIEUTENANT GOVERNOR

Vote For 1

	TOTAL	VOTE %	ELECTIO N DAY	MAIL VOTE	PROVISI ONAL
AUSTIN DAVIS	74	69.16% 	51	23	0
RAY SOSA	13	12.15% 	10	3	0
BRIAN SIMS	14	13.08% 	10	4	0
Write-In Totals	6	5.61% 	6	0	0
Total Votes Cast	107	100.00% 	77	30	0
Overvotes	0		0	0	0
Undervotes	15		11	4	0

Neshannock Twp 6

DEM REPRESENTATIVE IN CONGRESS 16TH DISTRICT

Vote For 1

	TOTAL	VOTE %		ELECTIO N DAY	MAIL VOTE	PROVISI ONAL
DAN PASTORE	18	15.52%	<div><div></div></div>	13	5	0
RICK TELESZ	95	81.90%	<div><div></div></div>	67	28	0
Write-In Totals	3	2.59%	<div><div></div></div>	3	0	0
Total Votes Cast	116	100.00%	<div><div></div></div>	83	33	0
Overvotes	0			0	0	0
Undervotes	6			5	1	0

DEM SENATOR IN THE GENERAL ASSEMBLY 50TH DISTRICT

Vote For 1

	TOTAL	VOTE %		ELECTIO N DAY	MAIL VOTE	PROVISI ONAL
RIANNA CZECH	91	95.79%	<div><div></div></div>	65	26	0
Write-In Totals	4	4.21%	<div><div></div></div>	4	0	0
Total Votes Cast	95	100.00%	<div><div></div></div>	69	26	0
Overvotes	0			0	0	0
Undervotes	27			19	8	0

DEM REPRESENTATIVE IN THE GENERAL ASSEMBLY 9TH DISTRICT

Vote For 1

	TOTAL	VOTE %		ELECTIO N DAY	MAIL VOTE	PROVISI ONAL
CHRIS SAINATO	107	96.40%	<div><div></div></div>	76	31	0
Write-In Totals	4	3.60%	<div><div></div></div>	4	0	0
Total Votes Cast	111	100.00%	<div><div></div></div>	80	31	0
Overvotes	0			0	0	0
Undervotes	11			8	3	0

DEM MEMBER OF DEMOCRATIC STATE COMMITTEE

Vote For 2

	TOTAL	VOTE %		ELECTIO N DAY	MAIL VOTE	PROVISI ONAL
MIRA LOU THOMPSON	103	93.64%	<div><div></div></div>	74	29	0
Write-In Totals	7	6.36%	<div><div></div></div>	7	0	0
Total Votes Cast	110	100.00%	<div><div></div></div>	81	29	0
Overvotes	0			0	0	0
Undervotes	134			95	39	0

DEM MEMBER OF DEMOCRATIC COUNTY COMMITTEE - MALE Neshannock Twp 6

Vote For 1

	TOTAL	VOTE %		ELECTIO N DAY	MAIL VOTE	PROVISI ONAL
Write-In Totals	5	100.00%	<div><div></div></div>	5	0	0
Total Votes Cast	5	100.00%	<div><div></div></div>	5	0	0
Overvotes	0			0	0	0
Undervotes	117			83	34	0

Neshannock Twp 6

DEM MEMBER OF DEMOCRATIC COUNTY COMMITTEE - FEMALE Neshannock Twp 6

Vote For 1

	TOTAL	VOTE %	ELECTIO N DAY	MAIL VOTE	PROVISI ONAL
Write-In Totals	9	100.00% <div><div></div></div>	8	1	0
Total Votes Cast	9	100.00% <div><div></div></div>	8	1	0
Overvotes	0		0	0	0
Undervotes	113		80	33	0

REP UNITED STATES SENATOR

Vote For 1

	TOTAL	VOTE %	ELECTIO N DAY	MAIL VOTE	PROVISI ONAL
KATHY BARNETTE	37	21.39% <div><div></div></div>	36	1	0
MEHMET OZ	54	31.21% <div><div></div></div>	49	5	0
GEORGE BOCHETTO	1	0.58% <div><div></div></div>	1	0	0
JEFF BARTOS	5	2.89% <div><div></div></div>	4	1	0
DAVE MCCORMICK	59	34.10% <div><div></div></div>	53	6	0
SEAN GALE	1	0.58% <div><div></div></div>	1	0	0
CARLA SANDS	15	8.67% <div><div></div></div>	13	2	0
Write-In Totals	1	0.58% <div><div></div></div>	0	1	0
Total Votes Cast	173	100.00% <div><div></div></div>	157	16	0
Overvotes	0		0	0	0
Undervotes	2		1	1	0

REP GOVERNOR

Vote For 1

	TOTAL	VOTE %	ELECTIO N DAY	MAIL VOTE	PROVISI ONAL
LOU BARLETTA	17	9.88% <div><div></div></div>	16	1	0
DOUGLAS V MASTRIANO	75	43.60% <div><div></div></div>	74	1	0
NCHE ZAMA	2	1.16% <div><div></div></div>	2	0	0
DAVE WHITE	10	5.81% <div><div></div></div>	9	1	0
MELISSA HART	23	13.37% <div><div></div></div>	16	7	0
BILL MCSWAIN	35	20.35% <div><div></div></div>	31	4	0
CHARLIE GEROW	1	0.58% <div><div></div></div>	1	0	0
JOE GALE	3	1.74% <div><div></div></div>	3	0	0
JAKE CORMAN	4	2.33% <div><div></div></div>	3	1	0
Write-In Totals	2	1.16% <div><div></div></div>	1	1	0
Total Votes Cast	172	100.00% <div><div></div></div>	156	16	0
Overvotes	0		0	0	0
Undervotes	3		2	1	0

Neshannock Twp 6

REP LIEUTENANT GOVERNOR

Vote For 1

	TOTAL	VOTE %		ELECTIO N DAY	MAIL VOTE	PROVISI ONAL
CLARICE SCHILLINGER	0	0.00%	<div></div>	0	0	0
JAMES EARL JONES	2	1.20%	<div></div>	2	0	0
RICK SACCONI	18	10.84%	<div></div>	16	2	0
JOHN BROWN	1	0.60%	<div></div>	1	0	0
CHRIS FRYE	86	51.81%	<div></div>	75	11	0
JEFF COLEMAN	8	4.82%	<div></div>	8	0	0
RUSS DIAMOND	1	0.60%	<div></div>	1	0	0
CARRIE LEWIS DELROSSO	33	19.88%	<div></div>	33	0	0
TEDDY DANIELS	16	9.64%	<div></div>	16	0	0
Write-In Totals	1	0.60%	<div></div>	1	0	0
Total Votes Cast	166	100.00%	<div></div>	153	13	0
Overvotes	4			0	4	0
Undervotes	5			5	0	0

REP REPRESENTATIVE IN CONGRESS 16TH DISTRICT

Vote For 1

	TOTAL	VOTE %		ELECTIO N DAY	MAIL VOTE	PROVISI ONAL
MIKE KELLY	156	98.11%	<div></div>	140	16	0
Write-In Totals	3	1.89%	<div></div>	2	1	0
Total Votes Cast	159	100.00%	<div></div>	142	17	0
Overvotes	0			0	0	0
Undervotes	16			16	0	0

REP SENATOR IN THE GENERAL ASSEMBLY 50TH DISTRICT

Vote For 1

	TOTAL	VOTE %		ELECTIO N DAY	MAIL VOTE	PROVISI ONAL
MICHELE BROOKS	150	99.34%	<div></div>	133	17	0
Write-In Totals	1	0.66%	<div></div>	1	0	0
Total Votes Cast	151	100.00%	<div></div>	134	17	0
Overvotes	0			0	0	0
Undervotes	24			24	0	0

REP REPRESENTATIVE IN THE GENERAL ASSEMBLY 9TH DISTRICT

Vote For 1

	TOTAL	VOTE %		ELECTIO N DAY	MAIL VOTE	PROVISI ONAL
DARRYL AUDIA	16	9.41%	<div></div>	11	5	0
NICK KERIN	115	67.65%	<div></div>	104	11	0
MARLA GALLO BROWN	36	21.18%	<div></div>	36	0	0
Write-In Totals	3	1.76%	<div></div>	2	1	0
Total Votes Cast	170	100.00%	<div></div>	153	17	0
Overvotes	0			0	0	0
Undervotes	5			5	0	0

Neshannock Twp 6

REP MEMBER OF REPUBLICAN STATE COMMITTEE

Vote For 2

	TOTAL	VOTE %		ELECTIO N DAY	MAIL VOTE	PROVISI ONAL
SHERRY J PATTON	57	21.84%	<div><div></div></div>	50	7	0
JEANIE STEELE	69	26.44%	<div><div></div></div>	61	8	0
DALE TURNER	131	50.19%	<div><div></div></div>	120	11	0
Write-In Totals	4	1.53%	<div><div></div></div>	4	0	0
Total Votes Cast	261	100.00%	<div><div></div></div>	235	26	0
Overvotes	4			0	4	0
Undervotes	85			81	4	0

Neshannock Twp 7

Statistics

	TOTAL	ELECTIO N DAY	MAIL VOTE	PROVISI ONAL
Registered Voters - Total	1,008			
Registered Voters - DEMOCRATIC	395			
Registered Voters - REPUBLICAN	530			
Registered Voters - NONPARTISAN	83			
Ballots Cast - Total	448	304	144	0
Ballots Cast - DEMOCRATIC	174	85	89	0
Ballots Cast - REPUBLICAN	274	219	55	0
Ballots Cast - NONPARTISAN	0	0	0	0
Ballots Cast - Blank	1	1	0	0
Voter Turnout - Total	44.44%			
Voter Turnout - DEMOCRATIC	44.05%			
Voter Turnout - REPUBLICAN	51.70%			
Voter Turnout - NONPARTISAN	0.00%			

DEM UNITED STATES SENATOR

Vote For 1

	TOTAL	VOTE %	ELECTIO N DAY	MAIL VOTE	PROVISI ONAL
ALEX KHALIL	5	2.92% <div><div></div></div>	1	4	0
CONOR LAMB	80	46.78% <div><div></div></div>	35	45	0
MALCOLM KENYATTA	2	1.17% <div><div></div></div>	2	0	0
JOHN FETTERMAN	82	47.95% <div><div></div></div>	43	39	0
Write-In Totals	2	1.17% <div><div></div></div>	2	0	0
Total Votes Cast	171	100.00% <div><div></div></div>	83	88	0
Overvotes	0		0	0	0
Undervotes	3		2	1	0

DEM GOVERNOR

Vote For 1

	TOTAL	VOTE %	ELECTIO N DAY	MAIL VOTE	PROVISI ONAL
JOSH SHAPIRO	166	98.22% <div><div></div></div>	79	87	0
Write-In Totals	3	1.78% <div><div></div></div>	3	0	0
Total Votes Cast	169	100.00% <div><div></div></div>	82	87	0
Overvotes	0		0	0	0
Undervotes	5		3	2	0

DEM LIEUTENANT GOVERNOR

Vote For 1

	TOTAL	VOTE %	ELECTIO N DAY	MAIL VOTE	PROVISI ONAL
AUSTIN DAVIS	127	80.89% <div><div></div></div>	59	68	0
RAY SOSA	13	8.28% <div><div></div></div>	6	7	0
BRIAN SIMS	13	8.28% <div><div></div></div>	7	6	0
Write-In Totals	4	2.55% <div><div></div></div>	4	0	0
Total Votes Cast	157	100.00% <div><div></div></div>	76	81	0
Overvotes	0		0	0	0
Undervotes	17		9	8	0

Neshannock Twp 7

DEM REPRESENTATIVE IN CONGRESS 16TH DISTRICT

Vote For 1

	TOTAL	VOTE %		ELECTIO N DAY	MAIL VOTE	PROVISI ONAL
DAN PASTORE	32	19.05%	<div><div></div></div>	14	18	0
RICK TELESZ	134	79.76%	<div><div></div></div>	66	68	0
Write-In Totals	2	1.19%	<div><div></div></div>	2	0	0
Total Votes Cast	168	100.00%	<div><div></div></div>	82	86	0
Overvotes	0			0	0	0
Undervotes	6			3	3	0

DEM SENATOR IN THE GENERAL ASSEMBLY 50TH DISTRICT

Vote For 1

	TOTAL	VOTE %		ELECTIO N DAY	MAIL VOTE	PROVISI ONAL
RIANNA CZECH	139	97.20%	<div><div></div></div>	62	77	0
Write-In Totals	4	2.80%	<div><div></div></div>	4	0	0
Total Votes Cast	143	100.00%	<div><div></div></div>	66	77	0
Overvotes	0			0	0	0
Undervotes	31			19	12	0

DEM REPRESENTATIVE IN THE GENERAL ASSEMBLY 9TH DISTRICT

Vote For 1

	TOTAL	VOTE %		ELECTIO N DAY	MAIL VOTE	PROVISI ONAL
CHRIS SAINATO	157	97.52%	<div><div></div></div>	72	85	0
Write-In Totals	4	2.48%	<div><div></div></div>	4	0	0
Total Votes Cast	161	100.00%	<div><div></div></div>	76	85	0
Overvotes	0			0	0	0
Undervotes	13			9	4	0

DEM MEMBER OF DEMOCRATIC STATE COMMITTEE

Vote For 2

	TOTAL	VOTE %		ELECTIO N DAY	MAIL VOTE	PROVISI ONAL
MIRA LOU THOMPSON	150	98.04%	<div><div></div></div>	73	77	0
Write-In Totals	3	1.96%	<div><div></div></div>	3	0	0
Total Votes Cast	153	100.00%	<div><div></div></div>	76	77	0
Overvotes	0			0	0	0
Undervotes	195			94	101	0

DEM MEMBER OF DEMOCRATIC COUNTY COMMITTEE - MALE Neshannock Twp 7



Vote For 1

	TOTAL	VOTE %		ELECTIO N DAY	MAIL VOTE	PROVISI ONAL
Write-In Totals	9	100.00%	<div><div></div></div>	7	2	0
Total Votes Cast	9	100.00%	<div><div></div></div>	7	2	0
Overvotes	0			0	0	0
Undervotes	165			78	87	0

Neshannock Twp 7










DEM MEMBER OF DEMOCRATIC COUNTY COMMITTEE - FEMALE Neshannock Twp 7

Vote For 1

	TOTAL	VOTE %	ELECTIO N DAY	MAIL VOTE	PROVISI ONAL
Write-In Totals	8	100.00% 	6	2	0
Total Votes Cast	8	100.00% 	6	2	0
Overvotes	0		0	0	0
Undervotes	166		79	87	0












REP UNITED STATES SENATOR

Vote For 1

	TOTAL	VOTE %	ELECTIO N DAY	MAIL VOTE	PROVISI ONAL
KATHY BARNETTE	45	16.85% 	34	11	0
MEHMET OZ	102	38.20% 	84	18	0
GEORGE BOCHETTO	0	0.00% 	0	0	0
JEFF BARTOS	5	1.87% 	4	1	0
DAVE MCCORMICK	99	37.08% 	82	17	0
SEAN GALE	2	0.75% 	2	0	0
CARLA SANDS	13	4.87% 	9	4	0
Write-In Totals	1	0.37% 	1	0	0
Total Votes Cast	267	100.00% 	216	51	0
Overvotes	0		0	0	0
Undervotes	6		2	4	0

REP GOVERNOR

Vote For 1

	TOTAL	VOTE %	ELECTIO N DAY	MAIL VOTE	PROVISI ONAL
LOU BARLETTA	28	10.41% 	28	0	0
DOUGLAS V MASTRIANO	109	40.52% 	99	10	0
NCHE ZAMA	1	0.37% 	1	0	0
DAVE WHITE	26	9.67% 	15	11	0
MELISSA HART	39	14.50% 	24	15	0
BILL MCSWAIN	63	23.42% 	49	14	0
CHARLIE GEROW	0	0.00% 	0	0	0
JOE GALE	1	0.37% 	0	1	0
JAKE CORMAN	2	0.74% 	0	2	0
Write-In Totals	0	0.00% 	0	0	0
Total Votes Cast	269	100.00% 	216	53	0
Overvotes	0		0	0	0
Undervotes	5		3	2	0

Neshannock Twp 7

REP LIEUTENANT GOVERNOR

Vote For 1

	TOTAL	VOTE %		ELECTIO N DAY	MAIL VOTE	PROVISI ONAL
CLARICE SCHILLINGER	3	1.13%	<div><div></div></div>	3	0	0
JAMES EARL JONES	5	1.88%	<div><div></div></div>	3	2	0
RICK SACCONI	24	9.02%	<div><div></div></div>	18	6	0
JOHN BROWN	1	0.38%	<div><div></div></div>	0	1	0
CHRIS FRYE	150	56.39%	<div><div></div></div>	122	28	0
JEFF COLEMAN	5	1.88%	<div><div></div></div>	4	1	0
RUSS DIAMOND	4	1.50%	<div><div></div></div>	4	0	0
CARRIE LEWIS DELROSSO	63	23.68%	<div><div></div></div>	51	12	0
TEDDY DANIELS	11	4.14%	<div><div></div></div>	8	3	0
Write-In Totals	0	0.00%	<div><div></div></div>	0	0	0
Total Votes Cast	266	100.00%	<div><div></div></div>	213	53	0
Overvotes	1			0	1	0
Undervotes	7			6	1	0

REP REPRESENTATIVE IN CONGRESS 16TH DISTRICT

Vote For 1

	TOTAL	VOTE %		ELECTIO N DAY	MAIL VOTE	PROVISI ONAL
MIKE KELLY	256	99.22%	<div><div></div></div>	205	51	0
Write-In Totals	2	0.78%	<div><div></div></div>	0	2	0
Total Votes Cast	258	100.00%	<div><div></div></div>	205	53	0
Overvotes	0			0	0	0
Undervotes	16			14	2	0

REP SENATOR IN THE GENERAL ASSEMBLY 50TH DISTRICT

Vote For 1

	TOTAL	VOTE %		ELECTIO N DAY	MAIL VOTE	PROVISI ONAL
MICHELE BROOKS	251	100.00%	<div><div></div></div>	198	53	0
Write-In Totals	0	0.00%	<div><div></div></div>	0	0	0
Total Votes Cast	251	100.00%	<div><div></div></div>	198	53	0
Overvotes	0			0	0	0
Undervotes	23			21	2	0

REP REPRESENTATIVE IN THE GENERAL ASSEMBLY 9TH DISTRICT

Vote For 1

	TOTAL	VOTE %		ELECTIO N DAY	MAIL VOTE	PROVISI ONAL
DARRYL AUDIA	26	9.52%	<div><div></div></div>	17	9	0
NICK KERIN	151	55.31%	<div><div></div></div>	121	30	0
MARLA GALLO BROWN	96	35.16%	<div><div></div></div>	80	16	0
Write-In Totals	0	0.00%	<div><div></div></div>	0	0	0
Total Votes Cast	273	100.00%	<div><div></div></div>	218	55	0
Overvotes	0			0	0	0
Undervotes	1			1	0	0

Neshannock Twp 7

REP MEMBER OF REPUBLICAN STATE COMMITTEE

Vote For 2

	TOTAL	VOTE %		ELECTIO N DAY	MAIL VOTE	PROVISI ONAL
SHERRY J PATTON	108	24.71%	<div><div></div></div>	84	24	0
JEANIE STEELE	109	24.94%	<div><div></div></div>	94	15	0
DALE TURNER	216	49.43%	<div><div></div></div>	172	44	0
Write-In Totals	4	0.92%	<div><div></div></div>	2	2	0
Total Votes Cast	437	100.00%	<div><div></div></div>	352	85	0
Overvotes	4			0	4	0
Undervotes	107			86	21	0

Neshannock Twp 8

Statistics

	TOTAL	ELECTIO N DAY	MAIL VOTE	PROVISI ONAL
Registered Voters - Total	1,039			
Registered Voters - DEMOCRATIC	413			
Registered Voters - REPUBLICAN	522			
Registered Voters - NONPARTISAN	104			
Ballots Cast - Total	423	285	137	1
Ballots Cast - DEMOCRATIC	183	80	102	1
Ballots Cast - REPUBLICAN	240	205	35	0
Ballots Cast - NONPARTISAN	0	0	0	0
Ballots Cast - Blank	1	1	0	0
Voter Turnout - Total	40.71%			
Voter Turnout - DEMOCRATIC	44.31%			
Voter Turnout - REPUBLICAN	45.98%			
Voter Turnout - NONPARTISAN	0.00%			

DEM UNITED STATES SENATOR

Vote For 1

	TOTAL	VOTE %	ELECTIO N DAY	MAIL VOTE	PROVISI ONAL
ALEX KHALIL	2	1.11% <div><div></div></div>	2	0	0
CONOR LAMB	78	43.33% <div><div></div></div>	30	48	0
MALCOLM KENYATTA	3	1.67% <div><div></div></div>	1	2	0
JOHN FETTERMAN	96	53.33% <div><div></div></div>	44	51	1
Write-In Totals	1	0.56% <div><div></div></div>	1	0	0
Total Votes Cast	180	100.00% <div><div></div></div>	78	101	1
Overvotes	0		0	0	0
Undervotes	3		2	1	0

DEM GOVERNOR

Vote For 1

	TOTAL	VOTE %	ELECTIO N DAY	MAIL VOTE	PROVISI ONAL
JOSH SHAPIRO	175	98.31% <div><div></div></div>	74	100	1
Write-In Totals	3	1.69% <div><div></div></div>	3	0	0
Total Votes Cast	178	100.00% <div><div></div></div>	77	100	1
Overvotes	0		0	0	0
Undervotes	5		3	2	0

DEM LIEUTENANT GOVERNOR

Vote For 1

	TOTAL	VOTE %	ELECTIO N DAY	MAIL VOTE	PROVISI ONAL
AUSTIN DAVIS	151	85.80% <div><div></div></div>	62	89	0
RAY SOSA	10	5.68% <div><div></div></div>	5	5	0
BRIAN SIMS	14	7.95% <div><div></div></div>	7	6	1
Write-In Totals	1	0.57% <div><div></div></div>	1	0	0
Total Votes Cast	176	100.00% <div><div></div></div>	75	100	1
Overvotes	1		1	0	0
Undervotes	6		4	2	0

Neshannock Twp 8

DEM REPRESENTATIVE IN CONGRESS 16TH DISTRICT

Vote For 1

	TOTAL	VOTE %		ELECTIO N DAY	MAIL VOTE	PROVISI ONAL
DAN PASTORE	20	11.17%	<div><div></div></div>	8	11	1
RICK TELESZ	159	88.83%	<div><div></div></div>	68	91	0
Write-In Totals	0	0.00%	<div><div></div></div>	0	0	0
Total Votes Cast	179	100.00%	<div><div></div></div>	76	102	1
Overvotes	0			0	0	0
Undervotes	4			4	0	0

DEM SENATOR IN THE GENERAL ASSEMBLY 50TH DISTRICT

Vote For 1

	TOTAL	VOTE %		ELECTIO N DAY	MAIL VOTE	PROVISI ONAL
RIANNA CZECH	166	100.00%	<div><div></div></div>	66	99	1
Write-In Totals	0	0.00%	<div><div></div></div>	0	0	0
Total Votes Cast	166	100.00%	<div><div></div></div>	66	99	1
Overvotes	0			0	0	0
Undervotes	17			14	3	0

DEM REPRESENTATIVE IN THE GENERAL ASSEMBLY 9TH DISTRICT

Vote For 1

	TOTAL	VOTE %		ELECTIO N DAY	MAIL VOTE	PROVISI ONAL
CHRIS SAINATO	175	97.77%	<div><div></div></div>	74	100	1
Write-In Totals	4	2.23%	<div><div></div></div>	4	0	0
Total Votes Cast	179	100.00%	<div><div></div></div>	78	100	1
Overvotes	0			0	0	0
Undervotes	4			2	2	0

DEM MEMBER OF DEMOCRATIC STATE COMMITTEE

Vote For 2

	TOTAL	VOTE %		ELECTIO N DAY	MAIL VOTE	PROVISI ONAL
MIRA LOU THOMPSON	169	94.94%	<div><div></div></div>	71	97	1
Write-In Totals	9	5.06%	<div><div></div></div>	4	5	0
Total Votes Cast	178	100.00%	<div><div></div></div>	75	102	1
Overvotes	0			0	0	0
Undervotes	188			85	102	1

DEM MEMBER OF DEMOCRATIC COUNTY COMMITTEE - MALE Neshannock Twp 8

Vote For 1

	TOTAL	VOTE %		ELECTIO N DAY	MAIL VOTE	PROVISI ONAL
Write-In Totals	17	100.00%	<div><div></div></div>	4	13	0
Total Votes Cast	17	100.00%	<div><div></div></div>	4	13	0
Overvotes	0			0	0	0
Undervotes	166			76	89	1

Neshannock Twp 8

DEM MEMBER OF DEMOCRATIC COUNTY COMMITTEE - FEMALE Neshannock Twp 8

Vote For 1

	TOTAL	VOTE %		ELECTIO N DAY	MAIL VOTE	PROVISI ONAL
KATHRYN RENTZ	169	98.83%	<div><div></div></div>	68	100	1
Write-In Totals	2	1.17%	<div><div></div></div>	2	0	0
Total Votes Cast	171	100.00%	<div><div></div></div>	70	100	1
Overvotes	0			0	0	0
Undervotes	12			10	2	0

REP UNITED STATES SENATOR

Vote For 1

	TOTAL	VOTE %		ELECTIO N DAY	MAIL VOTE	PROVISI ONAL
KATHY BARNETTE	46	19.66%	<div><div></div></div>	42	4	0
MEHMET OZ	87	37.18%	<div><div></div></div>	75	12	0
GEORGE BOCHETTO	0	0.00%	<div><div></div></div>	0	0	0
JEFF BARTOS	10	4.27%	<div><div></div></div>	4	6	0
DAVE MCCORMICK	80	34.19%	<div><div></div></div>	70	10	0
SEAN GALE	2	0.85%	<div><div></div></div>	1	1	0
CARLA SANDS	7	2.99%	<div><div></div></div>	6	1	0
Write-In Totals	2	0.85%	<div><div></div></div>	2	0	0
Total Votes Cast	234	100.00%	<div><div></div></div>	200	34	0
Overvotes	0			0	0	0
Undervotes	6			5	1	0

REP GOVERNOR

Vote For 1

	TOTAL	VOTE %		ELECTIO N DAY	MAIL VOTE	PROVISI ONAL
LOU BARLETTA	28	11.72%	<div><div></div></div>	25	3	0
DOUGLAS V MASTRIANO	109	45.61%	<div><div></div></div>	105	4	0
NCHE ZAMA	0	0.00%	<div><div></div></div>	0	0	0
DAVE WHITE	10	4.18%	<div><div></div></div>	8	2	0
MELISSA HART	34	14.23%	<div><div></div></div>	23	11	0
BILL MCSWAIN	49	20.50%	<div><div></div></div>	37	12	0
CHARLIE GEROW	1	0.42%	<div><div></div></div>	1	0	0
JOE GALE	1	0.42%	<div><div></div></div>	0	1	0
JAKE CORMAN	5	2.09%	<div><div></div></div>	3	2	0
Write-In Totals	2	0.84%	<div><div></div></div>	2	0	0
Total Votes Cast	239	100.00%	<div><div></div></div>	204	35	0
Overvotes	0			0	0	0
Undervotes	1			1	0	0

Neshannock Twp 8

REP LIEUTENANT GOVERNOR

Vote For 1

	TOTAL	VOTE %		ELECTIO N DAY	MAIL VOTE	PROVISI ONAL
CLARICE SCHILLINGER	1	0.43%	<div><div></div></div>	0	1	0
JAMES EARL JONES	3	1.29%	<div><div></div></div>	3	0	0
RICK SACCONI	19	8.19%	<div><div></div></div>	17	2	0
JOHN BROWN	0	0.00%	<div><div></div></div>	0	0	0
CHRIS FRYE	164	70.69%	<div><div></div></div>	139	25	0
JEFF COLEMAN	1	0.43%	<div><div></div></div>	1	0	0
RUSS DIAMOND	3	1.29%	<div><div></div></div>	3	0	0
CARRIE LEWIS DELROSSO	31	13.36%	<div><div></div></div>	27	4	0
TEDDY DANIELS	10	4.31%	<div><div></div></div>	8	2	0
Write-In Totals	0	0.00%	<div><div></div></div>	0	0	0
Total Votes Cast	232	100.00%	<div><div></div></div>	198	34	0
Overvotes	0			0	0	0
Undervotes	8			7	1	0

REP REPRESENTATIVE IN CONGRESS 16TH DISTRICT

Vote For 1

	TOTAL	VOTE %		ELECTIO N DAY	MAIL VOTE	PROVISI ONAL
MIKE KELLY	214	98.62%	<div><div></div></div>	184	30	0
Write-In Totals	3	1.38%	<div><div></div></div>	3	0	0
Total Votes Cast	217	100.00%	<div><div></div></div>	187	30	0
Overvotes	0			0	0	0
Undervotes	23			18	5	0

REP SENATOR IN THE GENERAL ASSEMBLY 50TH DISTRICT

Vote For 1

	TOTAL	VOTE %		ELECTIO N DAY	MAIL VOTE	PROVISI ONAL
MICHELE BROOKS	207	99.52%	<div><div></div></div>	176	31	0
Write-In Totals	1	0.48%	<div><div></div></div>	0	1	0
Total Votes Cast	208	100.00%	<div><div></div></div>	176	32	0
Overvotes	0			0	0	0
Undervotes	32			29	3	0

REP REPRESENTATIVE IN THE GENERAL ASSEMBLY 9TH DISTRICT

Vote For 1

	TOTAL	VOTE %		ELECTIO N DAY	MAIL VOTE	PROVISI ONAL
DARRYL AUDIA	23	9.70%	<div><div></div></div>	14	9	0
NICK KERIN	113	47.68%	<div><div></div></div>	101	12	0
MARLA GALLO BROWN	97	40.93%	<div><div></div></div>	84	13	0
Write-In Totals	4	1.69%	<div><div></div></div>	3	1	0
Total Votes Cast	237	100.00%	<div><div></div></div>	202	35	0
Overvotes	0			0	0	0
Undervotes	3			3	0	0

Neshannock Twp 8

REP MEMBER OF REPUBLICAN STATE COMMITTEE

Vote For 2

	TOTAL	VOTE %		ELECTIO N DAY	MAIL VOTE	PROVISI ONAL
SHERRY J PATTON	85	23.10%	<div><div></div></div>	74	11	0
JEANIE STEELE	104	28.26%	<div><div></div></div>	85	19	0
DALE TURNER	177	48.10%	<div><div></div></div>	153	24	0
Write-In Totals	2	0.54%	<div><div></div></div>	2	0	0
Total Votes Cast	368	100.00%	<div><div></div></div>	314	54	0
Overvotes	0			0	0	0
Undervotes	112			96	16	0

North Beaver Twp 1

Statistics

	TOTAL	ELECTIO N DAY	MAIL VOTE	PROVISI ONAL
Registered Voters - Total	849			
Registered Voters - DEMOCRATIC	296			
Registered Voters - REPUBLICAN	442			
Registered Voters - NONPARTISAN	111			
Ballots Cast - Total	298	228	70	0
Ballots Cast - DEMOCRATIC	117	66	51	0
Ballots Cast - REPUBLICAN	181	162	19	0
Ballots Cast - NONPARTISAN	0	0	0	0
Ballots Cast - Blank	0	0	0	0
Voter Turnout - Total	35.10%			
Voter Turnout - DEMOCRATIC	39.53%			
Voter Turnout - REPUBLICAN	40.95%			
Voter Turnout - NONPARTISAN	0.00%			

DEM UNITED STATES SENATOR

Vote For 1

	TOTAL	VOTE %	ELECTIO N DAY	MAIL VOTE	PROVISI ONAL
ALEX KHALIL	0	0.00%	0	0	0
CONOR LAMB	33	28.45%	17	16	0
MALCOLM KENYATTA	3	2.59%	0	3	0
JOHN FETTERMAN	78	67.24%	47	31	0
Write-In Totals	2	1.72%	2	0	0
Total Votes Cast	116	100.00%	66	50	0
Overvotes	0		0	0	0
Undervotes	1		0	1	0

DEM GOVERNOR

Vote For 1

	TOTAL	VOTE %	ELECTIO N DAY	MAIL VOTE	PROVISI ONAL
JOSH SHAPIRO	102	94.44%	55	47	0
Write-In Totals	6	5.56%	5	1	0
Total Votes Cast	108	100.00%	60	48	0
Overvotes	0		0	0	0
Undervotes	9		6	3	0

DEM LIEUTENANT GOVERNOR

Vote For 1

	TOTAL	VOTE %	ELECTIO N DAY	MAIL VOTE	PROVISI ONAL
AUSTIN DAVIS	91	83.49%	50	41	0
RAY SOSA	8	7.34%	3	5	0
BRIAN SIMS	7	6.42%	7	0	0
Write-In Totals	3	2.75%	2	1	0
Total Votes Cast	109	100.00%	62	47	0
Overvotes	0		0	0	0
Undervotes	8		4	4	0

North Beaver Twp 1

DEM REPRESENTATIVE IN CONGRESS 16TH DISTRICT

Vote For 1

	TOTAL	VOTE %		ELECTIO N DAY	MAIL VOTE	PROVISI ONAL
DAN PASTORE	16	14.55%	<div><div></div></div>	9	7	0
RICK TELESZ	94	85.45%	<div><div></div></div>	53	41	0
Write-In Totals	0	0.00%	<div><div></div></div>	0	0	0
Total Votes Cast	110	100.00%	<div><div></div></div>	62	48	0
Overvotes	0			0	0	0
Undervotes	7			4	3	0

DEM SENATOR IN THE GENERAL ASSEMBLY 50TH DISTRICT

Vote For 1

	TOTAL	VOTE %		ELECTIO N DAY	MAIL VOTE	PROVISI ONAL
RIANNA CZECH	87	98.86%	<div><div></div></div>	46	41	0
Write-In Totals	1	1.14%	<div><div></div></div>	1	0	0
Total Votes Cast	88	100.00%	<div><div></div></div>	47	41	0
Overvotes	0			0	0	0
Undervotes	29			19	10	0

DEM REPRESENTATIVE IN THE GENERAL ASSEMBLY 9TH DISTRICT

Vote For 1

	TOTAL	VOTE %		ELECTIO N DAY	MAIL VOTE	PROVISI ONAL
CHRIS SAINATO	104	93.69%	<div><div></div></div>	57	47	0
Write-In Totals	7	6.31%	<div><div></div></div>	5	2	0
Total Votes Cast	111	100.00%	<div><div></div></div>	62	49	0
Overvotes	0			0	0	0
Undervotes	6			4	2	0

DEM MEMBER OF DEMOCRATIC STATE COMMITTEE

Vote For 2

	TOTAL	VOTE %		ELECTIO N DAY	MAIL VOTE	PROVISI ONAL
MIRA LOU THOMPSON	93	95.88%	<div><div></div></div>	51	42	0
Write-In Totals	4	4.12%	<div><div></div></div>	2	2	0
Total Votes Cast	97	100.00%	<div><div></div></div>	53	44	0
Overvotes	0			0	0	0
Undervotes	137			79	58	0

DEM MEMBER OF DEMOCRATIC COUNTY COMMITTEE - MALE North Beaver Twp 1

Vote For 1

	TOTAL	VOTE %		ELECTIO N DAY	MAIL VOTE	PROVISI ONAL
Write-In Totals	11	100.00%	<div><div></div></div>	5	6	0
Total Votes Cast	11	100.00%	<div><div></div></div>	5	6	0
Overvotes	0			0	0	0
Undervotes	106			61	45	0

North Beaver Twp 1

DEM MEMBER OF DEMOCRATIC COUNTY COMMITTEE - FEMALE North Beaver Twp 1

Vote For 1

	TOTAL	VOTE %	ELECTIO N DAY	MAIL VOTE	PROVISI ONAL
Write-In Totals	11	100.00% <div><div></div></div>	4	7	0
Total Votes Cast	11	100.00% <div><div></div></div>	4	7	0
Overvotes	0		0	0	0
Undervotes	106		62	44	0

REP UNITED STATES SENATOR

Vote For 1

	TOTAL	VOTE %	ELECTIO N DAY	MAIL VOTE	PROVISI ONAL
KATHY BARNETTE	51	28.49% <div><div></div></div>	41	10	0
MEHMET OZ	47	26.26% <div><div></div></div>	46	1	0
GEORGE BOCHETTO	0	0.00% <div><div></div></div>	0	0	0
JEFF BARTOS	10	5.59% <div><div></div></div>	8	2	0
DAVE MCCORMICK	61	34.08% <div><div></div></div>	58	3	0
SEAN GALE	0	0.00% <div><div></div></div>	0	0	0
CARLA SANDS	10	5.59% <div><div></div></div>	7	3	0
Write-In Totals	0	0.00% <div><div></div></div>	0	0	0
Total Votes Cast	179	100.00% <div><div></div></div>	160	19	0
Overvotes	1		1	0	0
Undervotes	1		1	0	0

REP GOVERNOR

Vote For 1

	TOTAL	VOTE %	ELECTIO N DAY	MAIL VOTE	PROVISI ONAL
LOU BARLETTA	17	9.39% <div><div></div></div>	16	1	0
DOUGLAS V MASTRIANO	85	46.96% <div><div></div></div>	81	4	0
NCHE ZAMA	3	1.66% <div><div></div></div>	3	0	0
DAVE WHITE	10	5.52% <div><div></div></div>	7	3	0
MELISSA HART	31	17.13% <div><div></div></div>	27	4	0
BILL MCSWAIN	33	18.23% <div><div></div></div>	27	6	0
CHARLIE GEROW	1	0.55% <div><div></div></div>	0	1	0
JOE GALE	0	0.00% <div><div></div></div>	0	0	0
JAKE CORMAN	1	0.55% <div><div></div></div>	1	0	0
Write-In Totals	0	0.00% <div><div></div></div>	0	0	0
Total Votes Cast	181	100.00% <div><div></div></div>	162	19	0
Overvotes	0		0	0	0
Undervotes	0		0	0	0

North Beaver Twp 1

REP LIEUTENANT GOVERNOR

Vote For 1

	TOTAL	VOTE %		ELECTIO N DAY	MAIL VOTE	PROVISI ONAL
CLARICE SCHILLINGER	8	4.60%	<div><div></div></div>	8	0	0
JAMES EARL JONES	5	2.87%	<div><div></div></div>	5	0	0
RICK SACCONI	17	9.77%	<div><div></div></div>	15	2	0
JOHN BROWN	6	3.45%	<div><div></div></div>	6	0	0
CHRIS FRYE	93	53.45%	<div><div></div></div>	77	16	0
JEFF COLEMAN	0	0.00%	<div><div></div></div>	0	0	0
RUSS DIAMOND	0	0.00%	<div><div></div></div>	0	0	0
CARRIE LEWIS DELROSSO	38	21.84%	<div><div></div></div>	37	1	0
TEDDY DANIELS	7	4.02%	<div><div></div></div>	7	0	0
Write-In Totals	0	0.00%	<div><div></div></div>	0	0	0
Total Votes Cast	174	100.00%	<div><div></div></div>	155	19	0
Overvotes	0			0	0	0
Undervotes	7			7	0	0

REP REPRESENTATIVE IN CONGRESS 16TH DISTRICT

Vote For 1

	TOTAL	VOTE %		ELECTIO N DAY	MAIL VOTE	PROVISI ONAL
MIKE KELLY	161	100.00%	<div><div></div></div>	145	16	0
Write-In Totals	0	0.00%	<div><div></div></div>	0	0	0
Total Votes Cast	161	100.00%	<div><div></div></div>	145	16	0
Overvotes	1			1	0	0
Undervotes	19			16	3	0

REP SENATOR IN THE GENERAL ASSEMBLY 50TH DISTRICT

Vote For 1

	TOTAL	VOTE %		ELECTIO N DAY	MAIL VOTE	PROVISI ONAL
MICHELE BROOKS	156	100.00%	<div><div></div></div>	142	14	0
Write-In Totals	0	0.00%	<div><div></div></div>	0	0	0
Total Votes Cast	156	100.00%	<div><div></div></div>	142	14	0
Overvotes	0			0	0	0
Undervotes	25			20	5	0

REP REPRESENTATIVE IN THE GENERAL ASSEMBLY 9TH DISTRICT

Vote For 1

	TOTAL	VOTE %		ELECTIO N DAY	MAIL VOTE	PROVISI ONAL
DARRYL AUDIA	14	7.78%	<div><div></div></div>	11	3	0
NICK KERIN	24	13.33%	<div><div></div></div>	19	5	0
MARLA GALLO BROWN	142	78.89%	<div><div></div></div>	131	11	0
Write-In Totals	0	0.00%	<div><div></div></div>	0	0	0
Total Votes Cast	180	100.00%	<div><div></div></div>	161	19	0
Overvotes	0			0	0	0
Undervotes	1			1	0	0

North Beaver Twp 1

REP MEMBER OF REPUBLICAN STATE COMMITTEE

Vote For 2

	TOTAL	VOTE %		ELECTIO N DAY	MAIL VOTE	PROVISI ONAL
SHERRY J PATTON	145	52.16%	<div><div></div></div>	130	15	0
JEANIE STEELE	27	9.71%	<div><div></div></div>	24	3	0
DALE TURNER	105	37.77%	<div><div></div></div>	93	12	0
Write-In Totals	1	0.36%	<div><div></div></div>	1	0	0
Total Votes Cast	278	100.00%	<div><div></div></div>	248	30	0
Overvotes	0			0	0	0
Undervotes	84			76	8	0







North Beaver Twp 2

Statistics

	TOTAL	ELECTIO N DAY	MAIL VOTE	PROVISI ONAL
Registered Voters - Total	988			
Registered Voters - DEMOCRATIC	296			
Registered Voters - REPUBLICAN	592			
Registered Voters - NONPARTISAN	100			
Ballots Cast - Total	375	287	88	0
Ballots Cast - DEMOCRATIC	126	65	61	0
Ballots Cast - REPUBLICAN	249	222	27	0
Ballots Cast - NONPARTISAN	0	0	0	0
Ballots Cast - Blank	0	0	0	0
Voter Turnout - Total	37.96%			
Voter Turnout - DEMOCRATIC	42.57%			
Voter Turnout - REPUBLICAN	42.06%			
Voter Turnout - NONPARTISAN	0.00%			




DEM UNITED STATES SENATOR

Vote For 1

	TOTAL	VOTE %	ELECTIO N DAY	MAIL VOTE	PROVISI ONAL
ALEX KHALIL	5	4.10% 	3	2	0
CONOR LAMB	51	41.80% 	24	27	0
MALCOLM KENYATTA	1	0.82% 	1	0	0
JOHN FETTERMAN	61	50.00% 	31	30	0
Write-In Totals	4	3.28% 	4	0	0
Total Votes Cast	122	100.00% 	63	59	0
Overvotes	0		0	0	0
Undervotes	4		2	2	0






DEM GOVERNOR

Vote For 1

	TOTAL	VOTE %	ELECTIO N DAY	MAIL VOTE	PROVISI ONAL
JOSH SHAPIRO	113	94.17% 	54	59	0
Write-In Totals	7	5.83% 	6	1	0
Total Votes Cast	120	100.00% 	60	60	0
Overvotes	0		0	0	0
Undervotes	6		5	1	0

DEM LIEUTENANT GOVERNOR

Vote For 1

	TOTAL	VOTE %	ELECTIO N DAY	MAIL VOTE	PROVISI ONAL
AUSTIN DAVIS	92	84.40% 	40	52	0
RAY SOSA	7	6.42% 	4	3	0
BRIAN SIMS	9	8.26% 	6	3	0
Write-In Totals	1	0.92% 	1	0	0
Total Votes Cast	109	100.00% 	51	58	0
Overvotes	0		0	0	0
Undervotes	17		14	3	0

North Beaver Twp 2

DEM REPRESENTATIVE IN CONGRESS 16TH DISTRICT

Vote For 1

	TOTAL	VOTE %	ELECTIO N DAY	MAIL VOTE	PROVISI ONAL
DAN PASTORE	10	8.33% <div><div></div></div>	3	7	0
RICK TELESZ	109	90.83% <div><div></div></div>	56	53	0
Write-In Totals	1	0.83% <div><div></div></div>	1	0	0
Total Votes Cast	120	100.00% <div><div></div></div>	60	60	0
Overvotes	0		0	0	0
Undervotes	6		5	1	0

DEM SENATOR IN THE GENERAL ASSEMBLY 50TH DISTRICT

Vote For 1

	TOTAL	VOTE %	ELECTIO N DAY	MAIL VOTE	PROVISI ONAL
RIANNA CZECH	98	98.00% <div><div></div></div>	45	53	0
Write-In Totals	2	2.00% <div><div></div></div>	2	0	0
Total Votes Cast	100	100.00% <div><div></div></div>	47	53	0
Overvotes	0		0	0	0
Undervotes	26		18	8	0

DEM REPRESENTATIVE IN THE GENERAL ASSEMBLY 9TH DISTRICT

Vote For 1

	TOTAL	VOTE %	ELECTIO N DAY	MAIL VOTE	PROVISI ONAL
CHRIS SAINATO	110	93.22% <div><div></div></div>	53	57	0
Write-In Totals	8	6.78% <div><div></div></div>	6	2	0
Total Votes Cast	118	100.00% <div><div></div></div>	59	59	0
Overvotes	0		0	0	0
Undervotes	8		6	2	0

DEM MEMBER OF DEMOCRATIC STATE COMMITTEE

Vote For 2

	TOTAL	VOTE %	ELECTIO N DAY	MAIL VOTE	PROVISI ONAL
MIRA LOU THOMPSON	106	95.50% <div><div></div></div>	51	55	0
Write-In Totals	5	4.50% <div><div></div></div>	4	1	0
Total Votes Cast	111	100.00% <div><div></div></div>	55	56	0
Overvotes	0		0	0	0
Undervotes	141		75	66	0

DEM MEMBER OF DEMOCRATIC COUNTY COMMITTEE - MALE North Beaver Twp 2

Vote For 1

	TOTAL	VOTE %	ELECTIO N DAY	MAIL VOTE	PROVISI ONAL
Write-In Totals	5	100.00% <div><div></div></div>	2	3	0
Total Votes Cast	5	100.00% <div><div></div></div>	2	3	0
Overvotes	0		0	0	0
Undervotes	121		63	58	0

North Beaver Twp 2

DEM MEMBER OF DEMOCRATIC COUNTY COMMITTEE - FEMALE North Beaver Twp 2

Vote For 1

	TOTAL	VOTE %		ELECTIO N DAY	MAIL VOTE	PROVISI ONAL
Write-In Totals	3	100.00%	<div><div></div></div>	3	0	0
Total Votes Cast	3	100.00%	<div><div></div></div>	3	0	0
Overvotes	0			0	0	0
Undervotes	123			62	61	0

REP UNITED STATES SENATOR

Vote For 1

	TOTAL	VOTE %		ELECTIO N DAY	MAIL VOTE	PROVISI ONAL
KATHY BARNETTE	46	18.93%	<div><div></div></div>	41	5	0
MEHMET OZ	77	31.69%	<div><div></div></div>	74	3	0
GEORGE BOCHETTO	0	0.00%	<div><div></div></div>	0	0	0
JEFF BARTOS	8	3.29%	<div><div></div></div>	6	2	0
DAVE MCCORMICK	99	40.74%	<div><div></div></div>	87	12	0
SEAN GALE	3	1.23%	<div><div></div></div>	2	1	0
CARLA SANDS	10	4.12%	<div><div></div></div>	9	1	0
Write-In Totals	0	0.00%	<div><div></div></div>	0	0	0
Total Votes Cast	243	100.00%	<div><div></div></div>	219	24	0
Overvotes	0			0	0	0
Undervotes	6			3	3	0

REP GOVERNOR

Vote For 1

	TOTAL	VOTE %		ELECTIO N DAY	MAIL VOTE	PROVISI ONAL
LOU BARLETTA	27	10.98%	<div><div></div></div>	25	2	0
DOUGLAS V MASTRIANO	120	48.78%	<div><div></div></div>	118	2	0
NCHE ZAMA	0	0.00%	<div><div></div></div>	0	0	0
DAVE WHITE	15	6.10%	<div><div></div></div>	10	5	0
MELISSA HART	34	13.82%	<div><div></div></div>	25	9	0
BILL MCSWAIN	41	16.67%	<div><div></div></div>	36	5	0
CHARLIE GEROW	2	0.81%	<div><div></div></div>	1	1	0
JOE GALE	1	0.41%	<div><div></div></div>	1	0	0
JAKE CORMAN	6	2.44%	<div><div></div></div>	5	1	0
Write-In Totals	0	0.00%	<div><div></div></div>	0	0	0
Total Votes Cast	246	100.00%	<div><div></div></div>	221	25	0
Overvotes	0			0	0	0
Undervotes	3			1	2	0

North Beaver Twp 2

REP LIEUTENANT GOVERNOR

Vote For 1

	TOTAL	VOTE %	ELECTIO N DAY	MAIL VOTE	PROVISI ONAL
CLARICE SCHILLINGER	3	1.28% <div><div></div></div>	2	1	0
JAMES EARL JONES	10	4.26% <div><div></div></div>	10	0	0
RICK SACCONI	22	9.36% <div><div></div></div>	20	2	0
JOHN BROWN	6	2.55% <div><div></div></div>	3	3	0
CHRIS FRYE	102	43.40% <div><div></div></div>	94	8	0
JEFF COLEMAN	6	2.55% <div><div></div></div>	5	1	0
RUSS DIAMOND	6	2.55% <div><div></div></div>	5	1	0
CARRIE LEWIS DELROSSO	67	28.51% <div><div></div></div>	59	8	0
TEDDY DANIELS	13	5.53% <div><div></div></div>	13	0	0
Write-In Totals	0	0.00% <div><div></div></div>	0	0	0
Total Votes Cast	235	100.00% <div><div></div></div>	211	24	0
Overvotes	0		0	0	0
Undervotes	14		11	3	0

REP REPRESENTATIVE IN CONGRESS 16TH DISTRICT

Vote For 1

	TOTAL	VOTE %	ELECTIO N DAY	MAIL VOTE	PROVISI ONAL
MIKE KELLY	217	98.64% <div><div></div></div>	195	22	0
Write-In Totals	3	1.36% <div><div></div></div>	1	2	0
Total Votes Cast	220	100.00% <div><div></div></div>	196	24	0
Overvotes	0		0	0	0
Undervotes	29		26	3	0

REP SENATOR IN THE GENERAL ASSEMBLY 50TH DISTRICT

Vote For 1

	TOTAL	VOTE %	ELECTIO N DAY	MAIL VOTE	PROVISI ONAL
MICHELE BROOKS	207	100.00% <div><div></div></div>	185	22	0
Write-In Totals	0	0.00% <div><div></div></div>	0	0	0
Total Votes Cast	207	100.00% <div><div></div></div>	185	22	0
Overvotes	0		0	0	0
Undervotes	42		37	5	0

REP REPRESENTATIVE IN THE GENERAL ASSEMBLY 9TH DISTRICT

Vote For 1

	TOTAL	VOTE %	ELECTIO N DAY	MAIL VOTE	PROVISI ONAL
DARRYL AUDIA	7	2.82% <div><div></div></div>	7	0	0
NICK KERIN	37	14.92% <div><div></div></div>	33	4	0
MARLA GALLO BROWN	204	82.26% <div><div></div></div>	181	23	0
Write-In Totals	0	0.00% <div><div></div></div>	0	0	0
Total Votes Cast	248	100.00% <div><div></div></div>	221	27	0
Overvotes	0		0	0	0
Undervotes	1		1	0	0

North Beaver Twp 2

REP MEMBER OF REPUBLICAN STATE COMMITTEE

Vote For 2

	TOTAL	VOTE %		ELECTIO N DAY	MAIL VOTE	PROVISI ONAL
SHERRY J PATTON	180	48.65%	<div><div></div></div>	158	22	0
JEANIE STEELE	39	10.54%	<div><div></div></div>	38	1	0
DALE TURNER	150	40.54%	<div><div></div></div>	131	19	0
Write-In Totals	1	0.27%	<div><div></div></div>	0	1	0
Total Votes Cast	370	100.00%	<div><div></div></div>	327	43	0
Overvotes	0			0	0	0
Undervotes	128			117	11	0

North Beaver Twp 3

Statistics

	TOTAL	ELECTIO N DAY	MAIL VOTE	PROVISI ONAL
Registered Voters - Total	831			
Registered Voters - DEMOCRATIC	199			
Registered Voters - REPUBLICAN	557			
Registered Voters - NONPARTISAN	75			
Ballots Cast - Total	313	238	75	0
Ballots Cast - DEMOCRATIC	68	33	35	0
Ballots Cast - REPUBLICAN	245	205	40	0
Ballots Cast - NONPARTISAN	0	0	0	0
Ballots Cast - Blank	0	0	0	0
Voter Turnout - Total	37.67%			
Voter Turnout - DEMOCRATIC	34.17%			
Voter Turnout - REPUBLICAN	43.99%			
Voter Turnout - NONPARTISAN	0.00%			

DEM UNITED STATES SENATOR

Vote For 1

	TOTAL	VOTE %		ELECTIO N DAY	MAIL VOTE	PROVISI ONAL
ALEX KHALIL	2	2.99%	<div><div></div></div>	2	0	0
CONOR LAMB	31	46.27%	<div><div></div></div>	16	15	0
MALCOLM KENYATTA	1	1.49%	<div><div></div></div>	1	0	0
JOHN FETTERMAN	32	47.76%	<div><div></div></div>	12	20	0
Write-In Totals	1	1.49%	<div><div></div></div>	1	0	0
Total Votes Cast	67	100.00%	<div><div></div></div>	32	35	0
Overvotes	0			0	0	0
Undervotes	1			1	0	0

DEM GOVERNOR

Vote For 1

	TOTAL	VOTE %		ELECTIO N DAY	MAIL VOTE	PROVISI ONAL
JOSH SHAPIRO	63	95.45%	<div><div></div></div>	29	34	0
Write-In Totals	3	4.55%	<div><div></div></div>	2	1	0
Total Votes Cast	66	100.00%	<div><div></div></div>	31	35	0
Overvotes	0			0	0	0
Undervotes	2			2	0	0

DEM LIEUTENANT GOVERNOR

Vote For 1

	TOTAL	VOTE %		ELECTIO N DAY	MAIL VOTE	PROVISI ONAL
AUSTIN DAVIS	58	93.55%	<div><div></div></div>	28	30	0
RAY SOSA	3	4.84%	<div><div></div></div>	2	1	0
BRIAN SIMS	1	1.61%	<div><div></div></div>	0	1	0
Write-In Totals	0	0.00%	<div><div></div></div>	0	0	0
Total Votes Cast	62	100.00%	<div><div></div></div>	30	32	0
Overvotes	0			0	0	0
Undervotes	6			3	3	0

North Beaver Twp 3

DEM REPRESENTATIVE IN CONGRESS 16TH DISTRICT

Vote For 1

	TOTAL	VOTE %		ELECTIO N DAY	MAIL VOTE	PROVISI ONAL
DAN PASTORE	8	11.94%	<div><div></div></div>	6	2	0
RICK TELESZ	57	85.07%	<div><div></div></div>	25	32	0
Write-In Totals	2	2.99%	<div><div></div></div>	2	0	0
Total Votes Cast	67	100.00%	<div><div></div></div>	33	34	0
Overvotes	0			0	0	0
Undervotes	1			0	1	0

DEM SENATOR IN THE GENERAL ASSEMBLY 50TH DISTRICT

Vote For 1

	TOTAL	VOTE %		ELECTIO N DAY	MAIL VOTE	PROVISI ONAL
RIANNA CZECH	57	98.28%	<div><div></div></div>	27	30	0
Write-In Totals	1	1.72%	<div><div></div></div>	1	0	0
Total Votes Cast	58	100.00%	<div><div></div></div>	28	30	0
Overvotes	0			0	0	0
Undervotes	10			5	5	0

DEM REPRESENTATIVE IN THE GENERAL ASSEMBLY 9TH DISTRICT

Vote For 1

	TOTAL	VOTE %		ELECTIO N DAY	MAIL VOTE	PROVISI ONAL
CHRIS SAINATO	60	95.24%	<div><div></div></div>	27	33	0
Write-In Totals	3	4.76%	<div><div></div></div>	3	0	0
Total Votes Cast	63	100.00%	<div><div></div></div>	30	33	0
Overvotes	0			0	0	0
Undervotes	5			3	2	0

DEM MEMBER OF DEMOCRATIC STATE COMMITTEE

Vote For 2

	TOTAL	VOTE %		ELECTIO N DAY	MAIL VOTE	PROVISI ONAL
MIRA LOU THOMPSON	62	98.41%	<div><div></div></div>	30	32	0
Write-In Totals	1	1.59%	<div><div></div></div>	0	1	0
Total Votes Cast	63	100.00%	<div><div></div></div>	30	33	0
Overvotes	0			0	0	0
Undervotes	73			36	37	0

DEM MEMBER OF DEMOCRATIC COUNTY COMMITTEE - MALE North Beaver Twp 3

Vote For 1

	TOTAL	VOTE %		ELECTIO N DAY	MAIL VOTE	PROVISI ONAL
Write-In Totals	3	100.00%	<div><div></div></div>	0	3	0
Total Votes Cast	3	100.00%	<div><div></div></div>	0	3	0
Overvotes	0			0	0	0
Undervotes	65			33	32	0

North Beaver Twp 3

DEM MEMBER OF DEMOCRATIC COUNTY COMMITTEE - FEMALE North Beaver Twp 3

Vote For 1

	TOTAL	VOTE %	ELECTIO N DAY	MAIL VOTE	PROVISI ONAL
Write-In Totals	3	100.00%	0	3	0
Total Votes Cast	3	100.00%	0	3	0
Overvotes	0		0	0	0
Undervotes	65		33	32	0

REP UNITED STATES SENATOR

Vote For 1

	TOTAL	VOTE %	ELECTIO N DAY	MAIL VOTE	PROVISI ONAL
KATHY BARNETTE	63	26.36%	56	7	0
MEHMET OZ	82	34.31%	71	11	0
GEORGE BOCHETTO	4	1.67%	2	2	0
JEFF BARTOS	9	3.77%	7	2	0
DAVE MCCORMICK	69	28.87%	55	14	0
SEAN GALE	0	0.00%	0	0	0
CARLA SANDS	12	5.02%	9	3	0
Write-In Totals	0	0.00%	0	0	0
Total Votes Cast	239	100.00%	200	39	0
Overvotes	0		0	0	0
Undervotes	6		5	1	0

REP GOVERNOR

Vote For 1

	TOTAL	VOTE %	ELECTIO N DAY	MAIL VOTE	PROVISI ONAL
LOU BARLETTA	22	9.05%	19	3	0
DOUGLAS V MASTRIANO	110	45.27%	102	8	0
NCHE ZAMA	0	0.00%	0	0	0
DAVE WHITE	24	9.88%	17	7	0
MELISSA HART	42	17.28%	29	13	0
BILL MCSWAIN	41	16.87%	34	7	0
CHARLIE GEROW	0	0.00%	0	0	0
JOE GALE	0	0.00%	0	0	0
JAKE CORMAN	4	1.65%	3	1	0
Write-In Totals	0	0.00%	0	0	0
Total Votes Cast	243	100.00%	204	39	0
Overvotes	0		0	0	0
Undervotes	2		1	1	0

North Beaver Twp 3

REP LIEUTENANT GOVERNOR

Vote For 1

	TOTAL	VOTE %		ELECTIO N DAY	MAIL VOTE	PROVISI ONAL
CLARICE SCHILLINGER	7	3.06%	<div><div></div></div>	6	1	0
JAMES EARL JONES	4	1.75%	<div><div></div></div>	4	0	0
RICK SACCONI	20	8.73%	<div><div></div></div>	19	1	0
JOHN BROWN	7	3.06%	<div><div></div></div>	6	1	0
CHRIS FRYE	129	56.33%	<div><div></div></div>	101	28	0
JEFF COLEMAN	4	1.75%	<div><div></div></div>	4	0	0
RUSS DIAMOND	5	2.18%	<div><div></div></div>	5	0	0
CARRIE LEWIS DELROSSO	36	15.72%	<div><div></div></div>	30	6	0
TEDDY DANIELS	16	6.99%	<div><div></div></div>	16	0	0
Write-In Totals	1	0.44%	<div><div></div></div>	0	1	0
Total Votes Cast	229	100.00%	<div><div></div></div>	191	38	0
Overvotes	1			0	1	0
Undervotes	15			14	1	0

REP REPRESENTATIVE IN CONGRESS 16TH DISTRICT

Vote For 1

	TOTAL	VOTE %		ELECTIO N DAY	MAIL VOTE	PROVISI ONAL
MIKE KELLY	214	99.07%	<div><div></div></div>	178	36	0
Write-In Totals	2	0.93%	<div><div></div></div>	2	0	0
Total Votes Cast	216	100.00%	<div><div></div></div>	180	36	0
Overvotes	0			0	0	0
Undervotes	29			25	4	0

REP SENATOR IN THE GENERAL ASSEMBLY 50TH DISTRICT

Vote For 1

	TOTAL	VOTE %		ELECTIO N DAY	MAIL VOTE	PROVISI ONAL
MICHELE BROOKS	203	100.00%	<div><div></div></div>	165	38	0
Write-In Totals	0	0.00%	<div><div></div></div>	0	0	0
Total Votes Cast	203	100.00%	<div><div></div></div>	165	38	0
Overvotes	0			0	0	0
Undervotes	42			40	2	0

REP REPRESENTATIVE IN THE GENERAL ASSEMBLY 9TH DISTRICT

Vote For 1

	TOTAL	VOTE %		ELECTIO N DAY	MAIL VOTE	PROVISI ONAL
DARRYL AUDIA	5	2.06%	<div><div></div></div>	5	0	0
NICK KERIN	44	18.11%	<div><div></div></div>	41	3	0
MARLA GALLO BROWN	193	79.42%	<div><div></div></div>	157	36	0
Write-In Totals	1	0.41%	<div><div></div></div>	0	1	0
Total Votes Cast	243	100.00%	<div><div></div></div>	203	40	0
Overvotes	0			0	0	0
Undervotes	2			2	0	0

North Beaver Twp 3

REP MEMBER OF REPUBLICAN STATE COMMITTEE

Vote For 2

	TOTAL	VOTE %		ELECTIO N DAY	MAIL VOTE	PROVISI ONAL
SHERRY J PATTON	179	47.48%	<div><div></div></div>	143	36	0
JEANIE STEELE	39	10.34%	<div><div></div></div>	35	4	0
DALE TURNER	157	41.64%	<div><div></div></div>	128	29	0
Write-In Totals	2	0.53%	<div><div></div></div>	2	0	0
Total Votes Cast	377	100.00%	<div><div></div></div>	308	69	0
Overvotes	2			2	0	0
Undervotes	111			100	11	0

Perry Twp 1

Statistics

	TOTAL	ELECTIO N DAY	MAIL VOTE	PROVISI ONAL
Registered Voters - Total	459			
Registered Voters - DEMOCRATIC	167			
Registered Voters - REPUBLICAN	222			
Registered Voters - NONPARTISAN	70			
Ballots Cast - Total	159	132	27	0
Ballots Cast - DEMOCRATIC	54	35	19	0
Ballots Cast - REPUBLICAN	105	97	8	0
Ballots Cast - NONPARTISAN	0	0	0	0
Ballots Cast - Blank	0	0	0	0
Voter Turnout - Total	34.64%			
Voter Turnout - DEMOCRATIC	32.34%			
Voter Turnout - REPUBLICAN	47.30%			
Voter Turnout - NONPARTISAN	0.00%			

DEM UNITED STATES SENATOR

Vote For 1

	TOTAL	VOTE %		ELECTIO N DAY	MAIL VOTE	PROVISI ONAL
ALEX KHALIL	1	1.85%	<div><div></div></div>	1	0	0
CONOR LAMB	22	40.74%	<div><div></div></div>	10	12	0
MALCOLM KENYATTA	0	0.00%	<div><div></div></div>	0	0	0
JOHN FETTERMAN	30	55.56%	<div><div></div></div>	23	7	0
Write-In Totals	1	1.85%	<div><div></div></div>	1	0	0
Total Votes Cast	54	100.00%	<div><div></div></div>	35	19	0
Overvotes	0			0	0	0
Undervotes	0			0	0	0

DEM GOVERNOR

Vote For 1

	TOTAL	VOTE %		ELECTIO N DAY	MAIL VOTE	PROVISI ONAL
JOSH SHAPIRO	48	94.12%	<div><div></div></div>	30	18	0
Write-In Totals	3	5.88%	<div><div></div></div>	3	0	0
Total Votes Cast	51	100.00%	<div><div></div></div>	33	18	0
Overvotes	0			0	0	0
Undervotes	3			2	1	0

DEM LIEUTENANT GOVERNOR

Vote For 1

	TOTAL	VOTE %		ELECTIO N DAY	MAIL VOTE	PROVISI ONAL
AUSTIN DAVIS	38	77.55%	<div><div></div></div>	23	15	0
RAY SOSA	3	6.12%	<div><div></div></div>	2	1	0
BRIAN SIMS	6	12.24%	<div><div></div></div>	4	2	0
Write-In Totals	2	4.08%	<div><div></div></div>	2	0	0
Total Votes Cast	49	100.00%	<div><div></div></div>	31	18	0
Overvotes	0			0	0	0
Undervotes	5			4	1	0

Perry Twp 1

DEM REPRESENTATIVE IN CONGRESS 16TH DISTRICT

Vote For 1

	TOTAL	VOTE %	ELECTIO N DAY	MAIL VOTE	PROVISI ONAL
DAN PASTORE	3	5.66% <div><div></div></div>	1	2	0
RICK TELESZ	49	92.45% <div><div></div></div>	32	17	0
Write-In Totals	1	1.89% <div><div></div></div>	1	0	0
Total Votes Cast	53	100.00% <div><div></div></div>	34	19	0
Overvotes	0		0	0	0
Undervotes	1		1	0	0

DEM REPRESENTATIVE IN THE GENERAL ASSEMBLY 8TH DISTRICT

Vote For 1

	TOTAL	VOTE %	ELECTIO N DAY	MAIL VOTE	PROVISI ONAL
Write-In Totals	2	100.00% <div><div></div></div>	1	1	0
Total Votes Cast	2	100.00% <div><div></div></div>	1	1	0
Overvotes	0		0	0	0
Undervotes	52		34	18	0

DEM MEMBER OF DEMOCRATIC STATE COMMITTEE

Vote For 2

	TOTAL	VOTE %	ELECTIO N DAY	MAIL VOTE	PROVISI ONAL
MIRA LOU THOMPSON	49	94.23% <div><div></div></div>	30	19	0
Write-In Totals	3	5.77% <div><div></div></div>	2	1	0
Total Votes Cast	52	100.00% <div><div></div></div>	32	20	0
Overvotes	0		0	0	0
Undervotes	56		38	18	0

DEM MEMBER OF DEMOCRATIC COUNTY COMMITTEE - MALE Perry Twp 1

Vote For 1

	TOTAL	VOTE %	ELECTIO N DAY	MAIL VOTE	PROVISI ONAL
Write-In Totals	3	100.00% <div><div></div></div>	2	1	0
Total Votes Cast	3	100.00% <div><div></div></div>	2	1	0
Overvotes	0		0	0	0
Undervotes	51		33	18	0

DEM MEMBER OF DEMOCRATIC COUNTY COMMITTEE - FEMALE Perry Twp 1

Vote For 1

	TOTAL	VOTE %	ELECTIO N DAY	MAIL VOTE	PROVISI ONAL
Write-In Totals	2	100.00% <div><div></div></div>	1	1	0
Total Votes Cast	2	100.00% <div><div></div></div>	1	1	0
Overvotes	0		0	0	0
Undervotes	52		34	18	0

Perry Twp 1

REP UNITED STATES SENATOR

Vote For 1

	TOTAL	VOTE %		ELECTIO N DAY	MAIL VOTE	PROVISI ONAL
KATHY BARNETTE	23	22.77%	<div><div></div></div>	20	3	0
MEHMET OZ	19	18.81%	<div><div></div></div>	19	0	0
GEORGE BOCHETTO	0	0.00%	<div><div></div></div>	0	0	0
JEFF BARTOS	3	2.97%	<div><div></div></div>	3	0	0
DAVE MCCORMICK	43	42.57%	<div><div></div></div>	40	3	0
SEAN GALE	0	0.00%	<div><div></div></div>	0	0	0
CARLA SANDS	12	11.88%	<div><div></div></div>	10	2	0
Write-In Totals	1	0.99%	<div><div></div></div>	1	0	0
Total Votes Cast	101	100.00%	<div><div></div></div>	93	8	0
Overvotes	0			0	0	0
Undervotes	4			4	0	0

REP GOVERNOR

Vote For 1

	TOTAL	VOTE %		ELECTIO N DAY	MAIL VOTE	PROVISI ONAL
LOU BARLETTA	9	8.82%	<div><div></div></div>	9	0	0
DOUGLAS V MASTRIANO	57	55.88%	<div><div></div></div>	57	0	0
NCHE ZAMA	0	0.00%	<div><div></div></div>	0	0	0
DAVE WHITE	7	6.86%	<div><div></div></div>	7	0	0
MELISSA HART	11	10.78%	<div><div></div></div>	8	3	0
BILL MCSWAIN	16	15.69%	<div><div></div></div>	11	5	0
CHARLIE GEROW	0	0.00%	<div><div></div></div>	0	0	0
JOE GALE	0	0.00%	<div><div></div></div>	0	0	0
JAKE CORMAN	1	0.98%	<div><div></div></div>	1	0	0
Write-In Totals	1	0.98%	<div><div></div></div>	1	0	0
Total Votes Cast	102	100.00%	<div><div></div></div>	94	8	0
Overvotes	0			0	0	0
Undervotes	3			3	0	0

Perry Twp 1

REP LIEUTENANT GOVERNOR

Vote For 1

	TOTAL	VOTE %		ELECTIO N DAY	MAIL VOTE	PROVISI ONAL
CLARICE SCHILLINGER	3	3.09%	<div><div></div></div>	3	0	0
JAMES EARL JONES	2	2.06%	<div><div></div></div>	2	0	0
RICK SACCONI	13	13.40%	<div><div></div></div>	13	0	0
JOHN BROWN	2	2.06%	<div><div></div></div>	2	0	0
CHRIS FRYE	34	35.05%	<div><div></div></div>	31	3	0
JEFF COLEMAN	1	1.03%	<div><div></div></div>	1	0	0
RUSS DIAMOND	3	3.09%	<div><div></div></div>	3	0	0
CARRIE LEWIS DELROSSO	32	32.99%	<div><div></div></div>	27	5	0
TEDDY DANIELS	5	5.15%	<div><div></div></div>	5	0	0
Write-In Totals	2	2.06%	<div><div></div></div>	2	0	0
Total Votes Cast	97	100.00%	<div><div></div></div>	89	8	0
Overvotes	0			0	0	0
Undervotes	8			8	0	0

REP REPRESENTATIVE IN CONGRESS 16TH DISTRICT

Vote For 1

	TOTAL	VOTE %		ELECTIO N DAY	MAIL VOTE	PROVISI ONAL
MIKE KELLY	95	98.96%	<div><div></div></div>	87	8	0
Write-In Totals	1	1.04%	<div><div></div></div>	1	0	0
Total Votes Cast	96	100.00%	<div><div></div></div>	88	8	0
Overvotes	0			0	0	0
Undervotes	9			9	0	0

REP REPRESENTATIVE IN THE GENERAL ASSEMBLY 8TH DISTRICT

Vote For 1

	TOTAL	VOTE %		ELECTIO N DAY	MAIL VOTE	PROVISI ONAL
JOHN L KENNEDY	13	12.75%	<div><div></div></div>	13	0	0
ERIC O DITULLIO	9	8.82%	<div><div></div></div>	9	0	0
AARON BERNSTINE	79	77.45%	<div><div></div></div>	71	8	0
Write-In Totals	1	0.98%	<div><div></div></div>	1	0	0
Total Votes Cast	102	100.00%	<div><div></div></div>	94	8	0
Overvotes	0			0	0	0
Undervotes	3			3	0	0

Perry Twp 1

REP MEMBER OF REPUBLICAN STATE COMMITTEE

Vote For 2

	TOTAL	VOTE %		ELECTIO N DAY	MAIL VOTE	PROVISI ONAL
SHERRY J PATTON	41	26.28%	<div><div></div></div>	37	4	0
JEANIE STEELE	36	23.08%	<div><div></div></div>	35	1	0
DALE TURNER	78	50.00%	<div><div></div></div>	73	5	0
Write-In Totals	1	0.64%	<div><div></div></div>	1	0	0
Total Votes Cast	156	100.00%	<div><div></div></div>	146	10	0
Overvotes	0			0	0	0
Undervotes	54			48	6	0

Perry Twp 2

Statistics

	TOTAL	ELECTIO N DAY	MAIL VOTE	PROVISI ONAL
Registered Voters - Total	863			
Registered Voters - DEMOCRATIC	223			
Registered Voters - REPUBLICAN	537			
Registered Voters - NONPARTISAN	103			
Ballots Cast - Total	313	248	65	0
Ballots Cast - DEMOCRATIC	83	33	50	0
Ballots Cast - REPUBLICAN	230	215	15	0
Ballots Cast - NONPARTISAN	0	0	0	0
Ballots Cast - Blank	1	1	0	0
Voter Turnout - Total	36.27%			
Voter Turnout - DEMOCRATIC	37.22%			
Voter Turnout - REPUBLICAN	42.83%			
Voter Turnout - NONPARTISAN	0.00%			

DEM UNITED STATES SENATOR

Vote For 1

	TOTAL	VOTE %		ELECTIO N DAY	MAIL VOTE	PROVISI ONAL
ALEX KHALIL	3	3.61%	<div><div></div></div>	2	1	0
CONOR LAMB	27	32.53%	<div><div></div></div>	12	15	0
MALCOLM KENYATTA	1	1.20%	<div><div></div></div>	0	1	0
JOHN FETTERMAN	51	61.45%	<div><div></div></div>	19	32	0
Write-In Totals	1	1.20%	<div><div></div></div>	0	1	0
Total Votes Cast	83	100.00%	<div><div></div></div>	33	50	0
Overvotes	0			0	0	0
Undervotes	0			0	0	0

DEM GOVERNOR

Vote For 1

	TOTAL	VOTE %		ELECTIO N DAY	MAIL VOTE	PROVISI ONAL
JOSH SHAPIRO	78	98.73%	<div><div></div></div>	29	49	0
Write-In Totals	1	1.27%	<div><div></div></div>	0	1	0
Total Votes Cast	79	100.00%	<div><div></div></div>	29	50	0
Overvotes	0			0	0	0
Undervotes	4			4	0	0

DEM LIEUTENANT GOVERNOR

Vote For 1

	TOTAL	VOTE %		ELECTIO N DAY	MAIL VOTE	PROVISI ONAL
AUSTIN DAVIS	71	88.75%	<div><div></div></div>	23	48	0
RAY SOSA	1	1.25%	<div><div></div></div>	0	1	0
BRIAN SIMS	8	10.00%	<div><div></div></div>	7	1	0
Write-In Totals	0	0.00%	<div><div></div></div>	0	0	0
Total Votes Cast	80	100.00%	<div><div></div></div>	30	50	0
Overvotes	0			0	0	0
Undervotes	3			3	0	0

Perry Twp 2

DEM REPRESENTATIVE IN CONGRESS 16TH DISTRICT

Vote For 1

	TOTAL	VOTE %		ELECTIO N DAY	MAIL VOTE	PROVISI ONAL
DAN PASTORE	11	13.58%	<div><div></div></div>	8	3	0
RICK TELESZ	70	86.42%	<div><div></div></div>	23	47	0
Write-In Totals	0	0.00%	<div><div></div></div>	0	0	0
Total Votes Cast	81	100.00%	<div><div></div></div>	31	50	0
Overvotes	0			0	0	0
Undervotes	2			2	0	0

DEM REPRESENTATIVE IN THE GENERAL ASSEMBLY 8TH DISTRICT

Vote For 1

	TOTAL	VOTE %		ELECTIO N DAY	MAIL VOTE	PROVISI ONAL
Write-In Totals	2	100.00%	<div><div></div></div>	1	1	0
Total Votes Cast	2	100.00%	<div><div></div></div>	1	1	0
Overvotes	0			0	0	0
Undervotes	81			32	49	0

DEM MEMBER OF DEMOCRATIC STATE COMMITTEE

Vote For 2

	TOTAL	VOTE %		ELECTIO N DAY	MAIL VOTE	PROVISI ONAL
MIRA LOU THOMPSON	69	100.00%	<div><div></div></div>	23	46	0
Write-In Totals	0	0.00%	<div><div></div></div>	0	0	0
Total Votes Cast	69	100.00%	<div><div></div></div>	23	46	0
Overvotes	0			0	0	0
Undervotes	97			43	54	0

DEM MEMBER OF DEMOCRATIC COUNTY COMMITTEE - MALE Perry Twp 2

Vote For 1

	TOTAL	VOTE %		ELECTIO N DAY	MAIL VOTE	PROVISI ONAL
Write-In Totals	2	100.00%	<div><div></div></div>	0	2	0
Total Votes Cast	2	100.00%	<div><div></div></div>	0	2	0
Overvotes	0			0	0	0
Undervotes	81			33	48	0

DEM MEMBER OF DEMOCRATIC COUNTY COMMITTEE - FEMALE Perry Twp 2

Vote For 1

	TOTAL	VOTE %		ELECTIO N DAY	MAIL VOTE	PROVISI ONAL
Write-In Totals	1	100.00%	<div><div></div></div>	0	1	0
Total Votes Cast	1	100.00%	<div><div></div></div>	0	1	0
Overvotes	0			0	0	0
Undervotes	82			33	49	0

Perry Twp 2

REP UNITED STATES SENATOR

Vote For 1

	TOTAL	VOTE %		ELECTIO N DAY	MAIL VOTE	PROVISI ONAL
KATHY BARNETTE	67	29.52%	<div><div></div></div>	63	4	0
MEHMET OZ	74	32.60%	<div><div></div></div>	73	1	0
GEORGE BOCHETTO	3	1.32%	<div><div></div></div>	3	0	0
JEFF BARTOS	3	1.32%	<div><div></div></div>	2	1	0
DAVE MCCORMICK	72	31.72%	<div><div></div></div>	66	6	0
SEAN GALE	1	0.44%	<div><div></div></div>	1	0	0
CARLA SANDS	6	2.64%	<div><div></div></div>	4	2	0
Write-In Totals	1	0.44%	<div><div></div></div>	0	1	0
Total Votes Cast	227	100.00%	<div><div></div></div>	212	15	0
Overvotes	0			0	0	0
Undervotes	3			3	0	0

REP GOVERNOR

Vote For 1

	TOTAL	VOTE %		ELECTIO N DAY	MAIL VOTE	PROVISI ONAL
LOU BARLETTA	22	9.73%	<div><div></div></div>	21	1	0
DOUGLAS V MASTRIANO	117	51.77%	<div><div></div></div>	115	2	0
NCHE ZAMA	1	0.44%	<div><div></div></div>	1	0	0
DAVE WHITE	13	5.75%	<div><div></div></div>	12	1	0
MELISSA HART	22	9.73%	<div><div></div></div>	15	7	0
BILL MCSWAIN	45	19.91%	<div><div></div></div>	42	3	0
CHARLIE GEROW	0	0.00%	<div><div></div></div>	0	0	0
JOE GALE	2	0.88%	<div><div></div></div>	2	0	0
JAKE CORMAN	3	1.33%	<div><div></div></div>	3	0	0
Write-In Totals	1	0.44%	<div><div></div></div>	0	1	0
Total Votes Cast	226	100.00%	<div><div></div></div>	211	15	0
Overvotes	0			0	0	0
Undervotes	4			4	0	0

Perry Twp 2

REP LIEUTENANT GOVERNOR

Vote For 1

	TOTAL	VOTE %		ELECTIO N DAY	MAIL VOTE	PROVISI ONAL
CLARICE SCHILLINGER	2	0.93%	<div><div></div></div>	2	0	0
JAMES EARL JONES	8	3.72%	<div><div></div></div>	8	0	0
RICK SACCONI	21	9.77%	<div><div></div></div>	17	4	0
JOHN BROWN	0	0.00%	<div><div></div></div>	0	0	0
CHRIS FRYE	72	33.49%	<div><div></div></div>	68	4	0
JEFF COLEMAN	2	0.93%	<div><div></div></div>	2	0	0
RUSS DIAMOND	5	2.33%	<div><div></div></div>	5	0	0
CARRIE LEWIS DELROSSO	73	33.95%	<div><div></div></div>	68	5	0
TEDDY DANIELS	30	13.95%	<div><div></div></div>	30	0	0
Write-In Totals	2	0.93%	<div><div></div></div>	1	1	0
Total Votes Cast	215	100.00%	<div><div></div></div>	201	14	0
Overvotes	0			0	0	0
Undervotes	15			14	1	0

REP REPRESENTATIVE IN CONGRESS 16TH DISTRICT

Vote For 1

	TOTAL	VOTE %		ELECTIO N DAY	MAIL VOTE	PROVISI ONAL
MIKE KELLY	207	99.52%	<div><div></div></div>	195	12	0
Write-In Totals	1	0.48%	<div><div></div></div>	0	1	0
Total Votes Cast	208	100.00%	<div><div></div></div>	195	13	0
Overvotes	0			0	0	0
Undervotes	22			20	2	0

REP REPRESENTATIVE IN THE GENERAL ASSEMBLY 8TH DISTRICT

Vote For 1

	TOTAL	VOTE %		ELECTIO N DAY	MAIL VOTE	PROVISI ONAL
JOHN L KENNEDY	53	23.77%	<div><div></div></div>	50	3	0
ERIC O DITULLIO	9	4.04%	<div><div></div></div>	6	3	0
AARON BERNSTINE	161	72.20%	<div><div></div></div>	153	8	0
Write-In Totals	0	0.00%	<div><div></div></div>	0	0	0
Total Votes Cast	223	100.00%	<div><div></div></div>	209	14	0
Overvotes	0			0	0	0
Undervotes	7			6	1	0

Perry Twp 2

REP MEMBER OF REPUBLICAN STATE COMMITTEE

Vote For 2

	TOTAL	VOTE %		ELECTIO N DAY	MAIL VOTE	PROVISI ONAL
SHERRY J PATTON	81	22.75%	<div><div></div></div>	77	4	0
JEANIE STEELE	94	26.40%	<div><div></div></div>	87	7	0
DALE TURNER	176	49.44%	<div><div></div></div>	163	13	0
Write-In Totals	5	1.40%	<div><div></div></div>	5	0	0
Total Votes Cast	356	100.00%	<div><div></div></div>	332	24	0
Overvotes	0			0	0	0
Undervotes	104			98	6	0

Plain Grove Twp

Statistics

	TOTAL	ELECTIO N DAY	MAIL VOTE	PROVISI ONAL
Registered Voters - Total	542			
Registered Voters - DEMOCRATIC	121			
Registered Voters - REPUBLICAN	339			
Registered Voters - NONPARTISAN	82			
Ballots Cast - Total	196	187	9	0
Ballots Cast - DEMOCRATIC	39	32	7	0
Ballots Cast - REPUBLICAN	157	155	2	0
Ballots Cast - NONPARTISAN	0	0	0	0
Ballots Cast - Blank	0	0	0	0
Voter Turnout - Total	36.16%			
Voter Turnout - DEMOCRATIC	32.23%			
Voter Turnout - REPUBLICAN	46.31%			
Voter Turnout - NONPARTISAN	0.00%			

DEM UNITED STATES SENATOR

Vote For 1

	TOTAL	VOTE %		ELECTIO N DAY	MAIL VOTE	PROVISI ONAL
ALEX KHALIL	1	2.56%	<div><div></div></div>	1	0	0
CONOR LAMB	12	30.77%	<div><div></div></div>	10	2	0
MALCOLM KENYATTA	0	0.00%	<div><div></div></div>	0	0	0
JOHN FETTERMAN	23	58.97%	<div><div></div></div>	18	5	0
Write-In Totals	3	7.69%	<div><div></div></div>	3	0	0
Total Votes Cast	39	100.00%	<div><div></div></div>	32	7	0
Overvotes	0			0	0	0
Undervotes	0			0	0	0

DEM GOVERNOR

Vote For 1

	TOTAL	VOTE %		ELECTIO N DAY	MAIL VOTE	PROVISI ONAL
JOSH SHAPIRO	35	89.74%	<div><div></div></div>	28	7	0
Write-In Totals	4	10.26%	<div><div></div></div>	4	0	0
Total Votes Cast	39	100.00%	<div><div></div></div>	32	7	0
Overvotes	0			0	0	0
Undervotes	0			0	0	0

DEM LIEUTENANT GOVERNOR

Vote For 1

	TOTAL	VOTE %		ELECTIO N DAY	MAIL VOTE	PROVISI ONAL
AUSTIN DAVIS	30	83.33%	<div><div></div></div>	24	6	0
RAY SOSA	1	2.78%	<div><div></div></div>	0	1	0
BRIAN SIMS	2	5.56%	<div><div></div></div>	2	0	0
Write-In Totals	3	8.33%	<div><div></div></div>	3	0	0
Total Votes Cast	36	100.00%	<div><div></div></div>	29	7	0
Overvotes	0			0	0	0
Undervotes	3			3	0	0

Plain Grove Twp

DEM REPRESENTATIVE IN CONGRESS 16TH DISTRICT

Vote For 1

	TOTAL	VOTE %	ELECTIO N DAY	MAIL VOTE	PROVISI ONAL
DAN PASTORE	2	5.13% <div><div></div></div>	2	0	0
RICK TELESZ	34	87.18% <div><div></div></div>	27	7	0
Write-In Totals	3	7.69% <div><div></div></div>	3	0	0
Total Votes Cast	39	100.00% <div><div></div></div>	32	7	0
Overvotes	0		0	0	0
Undervotes	0		0	0	0

DEM SENATOR IN THE GENERAL ASSEMBLY 50TH DISTRICT

Vote For 1

	TOTAL	VOTE %	ELECTIO N DAY	MAIL VOTE	PROVISI ONAL
RIANNA CZECH	30	88.24% <div><div></div></div>	24	6	0
Write-In Totals	4	11.76% <div><div></div></div>	4	0	0
Total Votes Cast	34	100.00% <div><div></div></div>	28	6	0
Overvotes	0		0	0	0
Undervotes	5		4	1	0

DEM REPRESENTATIVE IN THE GENERAL ASSEMBLY 8TH DISTRICT

Vote For 1

	TOTAL	VOTE %	ELECTIO N DAY	MAIL VOTE	PROVISI ONAL
Write-In Totals	6	100.00% <div><div></div></div>	6	0	0
Total Votes Cast	6	100.00% <div><div></div></div>	6	0	0
Overvotes	0		0	0	0
Undervotes	33		26	7	0

DEM MEMBER OF DEMOCRATIC STATE COMMITTEE

Vote For 2

	TOTAL	VOTE %	ELECTIO N DAY	MAIL VOTE	PROVISI ONAL
MIRA LOU THOMPSON	31	86.11% <div><div></div></div>	25	6	0
Write-In Totals	5	13.89% <div><div></div></div>	5	0	0
Total Votes Cast	36	100.00% <div><div></div></div>	30	6	0
Overvotes	0		0	0	0
Undervotes	42		34	8	0

DEM MEMBER OF DEMOCRATIC COUNTY COMMITTEE - MALE Plain Grove Twp

Vote For 1

	TOTAL	VOTE %	ELECTIO N DAY	MAIL VOTE	PROVISI ONAL
Write-In Totals	4	100.00% <div><div></div></div>	4	0	0
Total Votes Cast	4	100.00% <div><div></div></div>	4	0	0
Overvotes	0		0	0	0
Undervotes	35		28	7	0

Plain Grove Twp

DEM MEMBER OF DEMOCRATIC COUNTY COMMITTEE - FEMALE Plain Grove Twp

Vote For 1

	TOTAL	VOTE %		ELECTIO N DAY	MAIL VOTE	PROVISI ONAL
Write-In Totals	3	100.00%	<div><div></div></div>	3	0	0
Total Votes Cast	3	100.00%	<div><div></div></div>	3	0	0
Overvotes	0			0	0	0
Undervotes	36			29	7	0

REP UNITED STATES SENATOR

Vote For 1

	TOTAL	VOTE %		ELECTIO N DAY	MAIL VOTE	PROVISI ONAL
KATHY BARNETTE	37	24.50%	<div><div></div></div>	37	0	0
MEHMET OZ	45	29.80%	<div><div></div></div>	45	0	0
GEORGE BOCHETTO	1	0.66%	<div><div></div></div>	1	0	0
JEFF BARTOS	7	4.64%	<div><div></div></div>	7	0	0
DAVE MCCORMICK	55	36.42%	<div><div></div></div>	54	1	0
SEAN GALE	0	0.00%	<div><div></div></div>	0	0	0
CARLA SANDS	6	3.97%	<div><div></div></div>	5	1	0
Write-In Totals	0	0.00%	<div><div></div></div>	0	0	0
Total Votes Cast	151	100.00%	<div><div></div></div>	149	2	0
Overvotes	0			0	0	0
Undervotes	6			6	0	0

REP GOVERNOR

Vote For 1

	TOTAL	VOTE %		ELECTIO N DAY	MAIL VOTE	PROVISI ONAL
LOU BARLETTA	4	2.55%	<div><div></div></div>	4	0	0
DOUGLAS V MASTRIANO	107	68.15%	<div><div></div></div>	107	0	0
NCHE ZAMA	2	1.27%	<div><div></div></div>	2	0	0
DAVE WHITE	8	5.10%	<div><div></div></div>	8	0	0
MELISSA HART	11	7.01%	<div><div></div></div>	9	2	0
BILL MCSWAIN	23	14.65%	<div><div></div></div>	23	0	0
CHARLIE GEROW	0	0.00%	<div><div></div></div>	0	0	0
JOE GALE	0	0.00%	<div><div></div></div>	0	0	0
JAKE CORMAN	2	1.27%	<div><div></div></div>	2	0	0
Write-In Totals	0	0.00%	<div><div></div></div>	0	0	0
Total Votes Cast	157	100.00%	<div><div></div></div>	155	2	0
Overvotes	0			0	0	0
Undervotes	0			0	0	0

Plain Grove Twp

REP LIEUTENANT GOVERNOR

Vote For 1

	TOTAL	VOTE %		ELECTIO N DAY	MAIL VOTE	PROVISI ONAL
CLARICE SCHILLINGER	3	2.08%	<div><div></div></div>	3	0	0
JAMES EARL JONES	4	2.78%	<div><div></div></div>	4	0	0
RICK SACCONI	15	10.42%	<div><div></div></div>	14	1	0
JOHN BROWN	3	2.08%	<div><div></div></div>	3	0	0
CHRIS FRYE	63	43.75%	<div><div></div></div>	62	1	0
JEFF COLEMAN	2	1.39%	<div><div></div></div>	2	0	0
RUSS DIAMOND	1	0.69%	<div><div></div></div>	1	0	0
CARRIE LEWIS DELROSSO	35	24.31%	<div><div></div></div>	35	0	0
TEDDY DANIELS	18	12.50%	<div><div></div></div>	18	0	0
Write-In Totals	0	0.00%	<div><div></div></div>	0	0	0
Total Votes Cast	144	100.00%	<div><div></div></div>	142	2	0
Overvotes	0			0	0	0
Undervotes	13			13	0	0

REP REPRESENTATIVE IN CONGRESS 16TH DISTRICT

Vote For 1

	TOTAL	VOTE %		ELECTIO N DAY	MAIL VOTE	PROVISI ONAL
MIKE KELLY	146	98.65%	<div><div></div></div>	144	2	0
Write-In Totals	2	1.35%	<div><div></div></div>	2	0	0
Total Votes Cast	148	100.00%	<div><div></div></div>	146	2	0
Overvotes	0			0	0	0
Undervotes	9			9	0	0

REP SENATOR IN THE GENERAL ASSEMBLY 50TH DISTRICT

Vote For 1

	TOTAL	VOTE %		ELECTIO N DAY	MAIL VOTE	PROVISI ONAL
MICHELE BROOKS	138	100.00%	<div><div></div></div>	136	2	0
Write-In Totals	0	0.00%	<div><div></div></div>	0	0	0
Total Votes Cast	138	100.00%	<div><div></div></div>	136	2	0
Overvotes	0			0	0	0
Undervotes	19			19	0	0

REP REPRESENTATIVE IN THE GENERAL ASSEMBLY 8TH DISTRICT

Vote For 1

	TOTAL	VOTE %		ELECTIO N DAY	MAIL VOTE	PROVISI ONAL
JOHN L KENNEDY	17	11.04%	<div><div></div></div>	17	0	0
ERIC O DITULLIO	5	3.25%	<div><div></div></div>	5	0	0
AARON BERNSTINE	132	85.71%	<div><div></div></div>	130	2	0
Write-In Totals	0	0.00%	<div><div></div></div>	0	0	0
Total Votes Cast	154	100.00%	<div><div></div></div>	152	2	0
Overvotes	0			0	0	0
Undervotes	3			3	0	0

Plain Grove Twp

REP MEMBER OF REPUBLICAN STATE COMMITTEE

Vote For 2

	TOTAL	VOTE %		ELECTIO N DAY	MAIL VOTE	PROVISI ONAL
SHERRY J PATTON	41	17.52%	<div><div></div></div>	41	0	0
JEANIE STEELE	73	31.20%	<div><div></div></div>	71	2	0
DALE TURNER	119	50.85%	<div><div></div></div>	118	1	0
Write-In Totals	1	0.43%	<div><div></div></div>	1	0	0
Total Votes Cast	234	100.00%	<div><div></div></div>	231	3	0
Overvotes	0			0	0	0
Undervotes	80			79	1	0







Pulaski Twp 1

Statistics

	TOTAL	ELECTIO N DAY	MAIL VOTE	PROVISI ONAL
Registered Voters - Total	683			
Registered Voters - DEMOCRATIC	175			
Registered Voters - REPUBLICAN	436			
Registered Voters - NONPARTISAN	72			
Ballots Cast - Total	245	212	33	0
Ballots Cast - DEMOCRATIC	64	41	23	0
Ballots Cast - REPUBLICAN	181	171	10	0
Ballots Cast - NONPARTISAN	0	0	0	0
Ballots Cast - Blank	0	0	0	0
Voter Turnout - Total	35.87%			
Voter Turnout - DEMOCRATIC	36.57%			
Voter Turnout - REPUBLICAN	41.51%			
Voter Turnout - NONPARTISAN	0.00%			




DEM UNITED STATES SENATOR

Vote For 1

	TOTAL	VOTE %	ELECTIO N DAY	MAIL VOTE	PROVISI ONAL
ALEX KHALIL	4	6.35% 	4	0	0
CONOR LAMB	25	39.68% 	12	13	0
MALCOLM KENYATTA	1	1.59% 	1	0	0
JOHN FETTERMAN	29	46.03% 	19	10	0
Write-In Totals	4	6.35% 	4	0	0
Total Votes Cast	63	100.00% 	40	23	0
Overvotes	0		0	0	0
Undervotes	1		1	0	0






DEM GOVERNOR

Vote For 1

	TOTAL	VOTE %	ELECTIO N DAY	MAIL VOTE	PROVISI ONAL
JOSH SHAPIRO	53	92.98% 	31	22	0
Write-In Totals	4	7.02% 	4	0	0
Total Votes Cast	57	100.00% 	35	22	0
Overvotes	0		0	0	0
Undervotes	7		6	1	0

DEM LIEUTENANT GOVERNOR

Vote For 1

	TOTAL	VOTE %	ELECTIO N DAY	MAIL VOTE	PROVISI ONAL
AUSTIN DAVIS	42	75.00% 	22	20	0
RAY SOSA	5	8.93% 	5	0	0
BRIAN SIMS	5	8.93% 	3	2	0
Write-In Totals	4	7.14% 	4	0	0
Total Votes Cast	56	100.00% 	34	22	0
Overvotes	0		0	0	0
Undervotes	8		7	1	0

Pulaski Twp 1

DEM REPRESENTATIVE IN CONGRESS 16TH DISTRICT

Vote For 1

	TOTAL	VOTE %		ELECTIO N DAY	MAIL VOTE	PROVISI ONAL
DAN PASTORE	9	15.00%	<div><div></div></div>	5	4	0
RICK TELESZ	46	76.67%	<div><div></div></div>	28	18	0
Write-In Totals	5	8.33%	<div><div></div></div>	5	0	0
Total Votes Cast	60	100.00%	<div><div></div></div>	38	22	0
Overvotes	0			0	0	0
Undervotes	4			3	1	0

DEM SENATOR IN THE GENERAL ASSEMBLY 50TH DISTRICT

Vote For 1

	TOTAL	VOTE %		ELECTIO N DAY	MAIL VOTE	PROVISI ONAL
RIANNA CZECH	46	93.88%	<div><div></div></div>	30	16	0
Write-In Totals	3	6.12%	<div><div></div></div>	3	0	0
Total Votes Cast	49	100.00%	<div><div></div></div>	33	16	0
Overvotes	0			0	0	0
Undervotes	15			8	7	0

DEM REPRESENTATIVE IN THE GENERAL ASSEMBLY 9TH DISTRICT

Vote For 1

	TOTAL	VOTE %		ELECTIO N DAY	MAIL VOTE	PROVISI ONAL
CHRIS SAINATO	56	94.92%	<div><div></div></div>	33	23	0
Write-In Totals	3	5.08%	<div><div></div></div>	3	0	0
Total Votes Cast	59	100.00%	<div><div></div></div>	36	23	0
Overvotes	0			0	0	0
Undervotes	5			5	0	0

DEM MEMBER OF DEMOCRATIC STATE COMMITTEE

Vote For 2

	TOTAL	VOTE %		ELECTIO N DAY	MAIL VOTE	PROVISI ONAL
MIRA LOU THOMPSON	54	98.18%	<div><div></div></div>	33	21	0
Write-In Totals	1	1.82%	<div><div></div></div>	1	0	0
Total Votes Cast	55	100.00%	<div><div></div></div>	34	21	0
Overvotes	0			0	0	0
Undervotes	73			48	25	0

DEM MEMBER OF DEMOCRATIC COUNTY COMMITTEE - MALE Pulaski Twp 1

Vote For 1

	TOTAL	VOTE %		ELECTIO N DAY	MAIL VOTE	PROVISI ONAL
MARK SUMMERVILLE	57	100.00%	<div><div></div></div>	37	20	0
Write-In Totals	0	0.00%	<div><div></div></div>	0	0	0
Total Votes Cast	57	100.00%	<div><div></div></div>	37	20	0
Overvotes	0			0	0	0
Undervotes	7			4	3	0

Pulaski Twp 1

DEM MEMBER OF DEMOCRATIC COUNTY COMMITTEE - FEMALE Pulaski Twp 1

Vote For 1

	TOTAL	VOTE %	ELECTIO N DAY	MAIL VOTE	PROVISI ONAL
Write-In Totals	4	100.00%	4	0	0
Total Votes Cast	4	100.00%	4	0	0
Overvotes	0		0	0	0
Undervotes	60		37	23	0

REP UNITED STATES SENATOR

Vote For 1

	TOTAL	VOTE %	ELECTIO N DAY	MAIL VOTE	PROVISI ONAL
KATHY BARNETTE	83	47.16%	78	5	0
MEHMET OZ	38	21.59%	36	2	0
GEORGE BOCHETTO	1	0.57%	1	0	0
JEFF BARTOS	4	2.27%	4	0	0
DAVE MCCORMICK	40	22.73%	38	2	0
SEAN GALE	0	0.00%	0	0	0
CARLA SANDS	7	3.98%	7	0	0
Write-In Totals	3	1.70%	2	1	0
Total Votes Cast	176	100.00%	166	10	0
Overvotes	0		0	0	0
Undervotes	5		5	0	0

REP GOVERNOR

Vote For 1

	TOTAL	VOTE %	ELECTIO N DAY	MAIL VOTE	PROVISI ONAL
LOU BARLETTA	18	10.06%	18	0	0
DOUGLAS V MASTRIANO	94	52.51%	93	1	0
NCHE ZAMA	0	0.00%	0	0	0
DAVE WHITE	2	1.12%	2	0	0
MELISSA HART	15	8.38%	13	2	0
BILL MCSWAIN	45	25.14%	40	5	0
CHARLIE GEROW	0	0.00%	0	0	0
JOE GALE	0	0.00%	0	0	0
JAKE CORMAN	3	1.68%	2	1	0
Write-In Totals	2	1.12%	1	1	0
Total Votes Cast	179	100.00%	169	10	0
Overvotes	0		0	0	0
Undervotes	2		2	0	0

Pulaski Twp 1

REP LIEUTENANT GOVERNOR

Vote For 1

	TOTAL	VOTE %		ELECTIO N DAY	MAIL VOTE	PROVISI ONAL
CLARICE SCHILLINGER	1	0.58%	<div><div></div></div>	1	0	0
JAMES EARL JONES	7	4.07%	<div><div></div></div>	7	0	0
RICK SACCONI	41	23.84%	<div><div></div></div>	39	2	0
JOHN BROWN	4	2.33%	<div><div></div></div>	4	0	0
CHRIS FRYE	63	36.63%	<div><div></div></div>	58	5	0
JEFF COLEMAN	6	3.49%	<div><div></div></div>	6	0	0
RUSS DIAMOND	3	1.74%	<div><div></div></div>	3	0	0
CARRIE LEWIS DELROSSO	30	17.44%	<div><div></div></div>	28	2	0
TEDDY DANIELS	16	9.30%	<div><div></div></div>	16	0	0
Write-In Totals	1	0.58%	<div><div></div></div>	0	1	0
Total Votes Cast	172	100.00%	<div><div></div></div>	162	10	0
Overvotes	0			0	0	0
Undervotes	9			9	0	0

REP REPRESENTATIVE IN CONGRESS 16TH DISTRICT

Vote For 1

	TOTAL	VOTE %		ELECTIO N DAY	MAIL VOTE	PROVISI ONAL
MIKE KELLY	166	100.00%	<div><div></div></div>	158	8	0
Write-In Totals	0	0.00%	<div><div></div></div>	0	0	0
Total Votes Cast	166	100.00%	<div><div></div></div>	158	8	0
Overvotes	0			0	0	0
Undervotes	15			13	2	0

REP SENATOR IN THE GENERAL ASSEMBLY 50TH DISTRICT

Vote For 1

	TOTAL	VOTE %		ELECTIO N DAY	MAIL VOTE	PROVISI ONAL
MICHELE BROOKS	161	100.00%	<div><div></div></div>	152	9	0
Write-In Totals	0	0.00%	<div><div></div></div>	0	0	0
Total Votes Cast	161	100.00%	<div><div></div></div>	152	9	0
Overvotes	0			0	0	0
Undervotes	20			19	1	0

REP REPRESENTATIVE IN THE GENERAL ASSEMBLY 9TH DISTRICT

Vote For 1

	TOTAL	VOTE %		ELECTIO N DAY	MAIL VOTE	PROVISI ONAL
DARRYL AUDIA	29	16.57%	<div><div></div></div>	28	1	0
NICK KERIN	89	50.86%	<div><div></div></div>	82	7	0
MARLA GALLO BROWN	55	31.43%	<div><div></div></div>	54	1	0
Write-In Totals	2	1.14%	<div><div></div></div>	1	1	0
Total Votes Cast	175	100.00%	<div><div></div></div>	165	10	0
Overvotes	0			0	0	0
Undervotes	6			6	0	0

Pulaski Twp 1

REP MEMBER OF REPUBLICAN STATE COMMITTEE

Vote For 2

	TOTAL	VOTE %		ELECTIO N DAY	MAIL VOTE	PROVISI ONAL
SHERRY J PATTON	131	47.12%	<div><div></div></div>	122	9	0
JEANIE STEELE	23	8.27%	<div><div></div></div>	23	0	0
DALE TURNER	123	44.24%	<div><div></div></div>	117	6	0
Write-In Totals	1	0.36%	<div><div></div></div>	1	0	0
Total Votes Cast	278	100.00%	<div><div></div></div>	263	15	0
Overvotes	0			0	0	0
Undervotes	84			79	5	0

Pulaski Twp 2

Statistics

	TOTAL	ELECTIO N DAY	MAIL VOTE	PROVISI ONAL
Registered Voters - Total	844			
Registered Voters - DEMOCRATIC	306			
Registered Voters - REPUBLICAN	441			
Registered Voters - NONPARTISAN	97			
Ballots Cast - Total	307	233	74	0
Ballots Cast - DEMOCRATIC	126	65	61	0
Ballots Cast - REPUBLICAN	181	168	13	0
Ballots Cast - NONPARTISAN	0	0	0	0
Ballots Cast - Blank	0	0	0	0
Voter Turnout - Total	36.37%			
Voter Turnout - DEMOCRATIC	41.18%			
Voter Turnout - REPUBLICAN	41.04%			
Voter Turnout - NONPARTISAN	0.00%			

DEM UNITED STATES SENATOR

Vote For 1

	TOTAL	VOTE %	ELECTIO N DAY	MAIL VOTE	PROVISI ONAL
ALEX KHALIL	5	4.17% <div><div></div></div>	3	2	0
CONOR LAMB	52	43.33% <div><div></div></div>	19	33	0
MALCOLM KENYATTA	2	1.67% <div><div></div></div>	2	0	0
JOHN FETTERMAN	61	50.83% <div><div></div></div>	38	23	0
Write-In Totals	0	0.00% <div><div></div></div>	0	0	0
Total Votes Cast	120	100.00% <div><div></div></div>	62	58	0
Overvotes	0		0	0	0
Undervotes	6		3	3	0

DEM GOVERNOR

Vote For 1

	TOTAL	VOTE %	ELECTIO N DAY	MAIL VOTE	PROVISI ONAL
JOSH SHAPIRO	117	98.32% <div><div></div></div>	60	57	0
Write-In Totals	2	1.68% <div><div></div></div>	1	1	0
Total Votes Cast	119	100.00% <div><div></div></div>	61	58	0
Overvotes	0		0	0	0
Undervotes	7		4	3	0

DEM LIEUTENANT GOVERNOR

Vote For 1

	TOTAL	VOTE %	ELECTIO N DAY	MAIL VOTE	PROVISI ONAL
AUSTIN DAVIS	85	75.22% <div><div></div></div>	39	46	0
RAY SOSA	17	15.04% <div><div></div></div>	11	6	0
BRIAN SIMS	10	8.85% <div><div></div></div>	7	3	0
Write-In Totals	1	0.88% <div><div></div></div>	1	0	0
Total Votes Cast	113	100.00% <div><div></div></div>	58	55	0
Overvotes	0		0	0	0
Undervotes	13		7	6	0

Pulaski Twp 2

DEM REPRESENTATIVE IN CONGRESS 16TH DISTRICT

Vote For 1

	TOTAL	VOTE %		ELECTIO N DAY	MAIL VOTE	PROVISI ONAL
DAN PASTORE	21	17.95%	<div><div></div></div>	9	12	0
RICK TELESZ	95	81.20%	<div><div></div></div>	51	44	0
Write-In Totals	1	0.85%	<div><div></div></div>	1	0	0
Total Votes Cast	117	100.00%	<div><div></div></div>	61	56	0
Overvotes	0			0	0	0
Undervotes	9			4	5	0

DEM SENATOR IN THE GENERAL ASSEMBLY 50TH DISTRICT

Vote For 1

	TOTAL	VOTE %		ELECTIO N DAY	MAIL VOTE	PROVISI ONAL
RIANNA CZECH	103	99.04%	<div><div></div></div>	51	52	0
Write-In Totals	1	0.96%	<div><div></div></div>	0	1	0
Total Votes Cast	104	100.00%	<div><div></div></div>	51	53	0
Overvotes	0			0	0	0
Undervotes	22			14	8	0

DEM REPRESENTATIVE IN THE GENERAL ASSEMBLY 9TH DISTRICT

Vote For 1

	TOTAL	VOTE %		ELECTIO N DAY	MAIL VOTE	PROVISI ONAL
CHRIS SAINATO	118	99.16%	<div><div></div></div>	59	59	0
Write-In Totals	1	0.84%	<div><div></div></div>	0	1	0
Total Votes Cast	119	100.00%	<div><div></div></div>	59	60	0
Overvotes	0			0	0	0
Undervotes	7			6	1	0

DEM MEMBER OF DEMOCRATIC STATE COMMITTEE

Vote For 2

	TOTAL	VOTE %		ELECTIO N DAY	MAIL VOTE	PROVISI ONAL
MIRA LOU THOMPSON	105	96.33%	<div><div></div></div>	52	53	0
Write-In Totals	4	3.67%	<div><div></div></div>	2	2	0
Total Votes Cast	109	100.00%	<div><div></div></div>	54	55	0
Overvotes	0			0	0	0
Undervotes	143			76	67	0

DEM MEMBER OF DEMOCRATIC COUNTY COMMITTEE - MALE Pulaski Twp 2

Vote For 1

	TOTAL	VOTE %		ELECTIO N DAY	MAIL VOTE	PROVISI ONAL
Write-In Totals	8	100.00%	<div><div></div></div>	6	2	0
Total Votes Cast	8	100.00%	<div><div></div></div>	6	2	0
Overvotes	0			0	0	0
Undervotes	118			59	59	0

Pulaski Twp 2

DEM MEMBER OF DEMOCRATIC COUNTY COMMITTEE - FEMALE Pulaski Twp 2

Vote For 1

	TOTAL	VOTE %		ELECTIO N DAY	MAIL VOTE	PROVISI ONAL
Write-In Totals	13	100.00%	<div><div></div></div>	11	2	0
Total Votes Cast	13	100.00%	<div><div></div></div>	11	2	0
Overvotes	0			0	0	0
Undervotes	113			54	59	0

REP UNITED STATES SENATOR

Vote For 1

	TOTAL	VOTE %		ELECTIO N DAY	MAIL VOTE	PROVISI ONAL
KATHY BARNETTE	32	17.98%	<div><div></div></div>	31	1	0
MEHMET OZ	78	43.82%	<div><div></div></div>	71	7	0
GEORGE BOCHETTO	1	0.56%	<div><div></div></div>	1	0	0
JEFF BARTOS	9	5.06%	<div><div></div></div>	9	0	0
DAVE MCCORMICK	43	24.16%	<div><div></div></div>	40	3	0
SEAN GALE	2	1.12%	<div><div></div></div>	2	0	0
CARLA SANDS	13	7.30%	<div><div></div></div>	11	2	0
Write-In Totals	0	0.00%	<div><div></div></div>	0	0	0
Total Votes Cast	178	100.00%	<div><div></div></div>	165	13	0
Overvotes	1			1	0	0
Undervotes	2			2	0	0

REP GOVERNOR

Vote For 1

	TOTAL	VOTE %		ELECTIO N DAY	MAIL VOTE	PROVISI ONAL
LOU BARLETTA	14	7.82%	<div><div></div></div>	14	0	0
DOUGLAS V MASTRIANO	109	60.89%	<div><div></div></div>	106	3	0
NCHE ZAMA	1	0.56%	<div><div></div></div>	1	0	0
DAVE WHITE	7	3.91%	<div><div></div></div>	6	1	0
MELISSA HART	22	12.29%	<div><div></div></div>	16	6	0
BILL MCSWAIN	22	12.29%	<div><div></div></div>	19	3	0
CHARLIE GEROW	1	0.56%	<div><div></div></div>	1	0	0
JOE GALE	1	0.56%	<div><div></div></div>	1	0	0
JAKE CORMAN	2	1.12%	<div><div></div></div>	2	0	0
Write-In Totals	0	0.00%	<div><div></div></div>	0	0	0
Total Votes Cast	179	100.00%	<div><div></div></div>	166	13	0
Overvotes	0			0	0	0
Undervotes	2			2	0	0

Pulaski Twp 2

REP LIEUTENANT GOVERNOR

Vote For 1

	TOTAL	VOTE %	ELECTIO N DAY	MAIL VOTE	PROVISI ONAL
CLARICE SCHILLINGER	3	1.78% <div><div></div></div>	3	0	0
JAMES EARL JONES	3	1.78% <div><div></div></div>	3	0	0
RICK SACCONI	10	5.92% <div><div></div></div>	10	0	0
JOHN BROWN	5	2.96% <div><div></div></div>	5	0	0
CHRIS FRYE	94	55.62% <div><div></div></div>	85	9	0
JEFF COLEMAN	1	0.59% <div><div></div></div>	0	1	0
RUSS DIAMOND	3	1.78% <div><div></div></div>	2	1	0
CARRIE LEWIS DELROSSO	27	15.98% <div><div></div></div>	25	2	0
TEDDY DANIELS	23	13.61% <div><div></div></div>	23	0	0
Write-In Totals	0	0.00% <div><div></div></div>	0	0	0
Total Votes Cast	169	100.00% <div><div></div></div>	156	13	0
Overvotes	0		0	0	0
Undervotes	12		12	0	0

REP REPRESENTATIVE IN CONGRESS 16TH DISTRICT

Vote For 1

	TOTAL	VOTE %	ELECTIO N DAY	MAIL VOTE	PROVISI ONAL
MIKE KELLY	160	99.38% <div><div></div></div>	147	13	0
Write-In Totals	1	0.62% <div><div></div></div>	1	0	0
Total Votes Cast	161	100.00% <div><div></div></div>	148	13	0
Overvotes	1		1	0	0
Undervotes	19		19	0	0

REP SENATOR IN THE GENERAL ASSEMBLY 50TH DISTRICT

Vote For 1

	TOTAL	VOTE %	ELECTIO N DAY	MAIL VOTE	PROVISI ONAL
MICHELE BROOKS	156	99.36% <div><div></div></div>	143	13	0
Write-In Totals	1	0.64% <div><div></div></div>	1	0	0
Total Votes Cast	157	100.00% <div><div></div></div>	144	13	0
Overvotes	0		0	0	0
Undervotes	24		24	0	0

REP REPRESENTATIVE IN THE GENERAL ASSEMBLY 9TH DISTRICT

Vote For 1

	TOTAL	VOTE %	ELECTIO N DAY	MAIL VOTE	PROVISI ONAL
DARRYL AUDIA	27	15.61% <div><div></div></div>	22	5	0
NICK KERIN	73	42.20% <div><div></div></div>	68	5	0
MARLA GALLO BROWN	73	42.20% <div><div></div></div>	70	3	0
Write-In Totals	0	0.00% <div><div></div></div>	0	0	0
Total Votes Cast	173	100.00% <div><div></div></div>	160	13	0
Overvotes	0		0	0	0
Undervotes	8		8	0	0

Pulaski Twp 2

REP MEMBER OF REPUBLICAN STATE COMMITTEE

Vote For 2

	TOTAL	VOTE %		ELECTIO N DAY	MAIL VOTE	PROVISI ONAL
SHERRY J PATTON	101	36.59%	<div><div></div></div>	95	6	0
JEANIE STEELE	50	18.12%	<div><div></div></div>	44	6	0
DALE TURNER	125	45.29%	<div><div></div></div>	114	11	0
Write-In Totals	0	0.00%	<div><div></div></div>	0	0	0
Total Votes Cast	276	100.00%	<div><div></div></div>	253	23	0
Overvotes	0			0	0	0
Undervotes	86			83	3	0

Pulaski Twp 3

Statistics

	TOTAL	ELECTIO N DAY	MAIL VOTE	PROVISI ONAL
Registered Voters - Total	604			
Registered Voters - DEMOCRATIC	210			
Registered Voters - REPUBLICAN	310			
Registered Voters - NONPARTISAN	84			
Ballots Cast - Total	222	165	55	2
Ballots Cast - DEMOCRATIC	87	45	40	2
Ballots Cast - REPUBLICAN	135	120	15	0
Ballots Cast - NONPARTISAN	0	0	0	0
Ballots Cast - Blank	2	2	0	0
Voter Turnout - Total	36.76%			
Voter Turnout - DEMOCRATIC	41.43%			
Voter Turnout - REPUBLICAN	43.55%			
Voter Turnout - NONPARTISAN	0.00%			

DEM UNITED STATES SENATOR

Vote For 1

	TOTAL	VOTE %		ELECTIO N DAY	MAIL VOTE	PROVISI ONAL
ALEX KHALIL	1	1.19%	<div></div>	1	0	0
CONOR LAMB	37	44.05%	<div></div>	22	13	2
MALCOLM KENYATTA	0	0.00%	<div></div>	0	0	0
JOHN FETTERMAN	46	54.76%	<div></div>	20	26	0
Write-In Totals	0	0.00%	<div></div>	0	0	0
Total Votes Cast	84	100.00%	<div></div>	43	39	2
Overvotes	0			0	0	0
Undervotes	3			2	1	0

DEM GOVERNOR

Vote For 1

	TOTAL	VOTE %		ELECTIO N DAY	MAIL VOTE	PROVISI ONAL
JOSH SHAPIRO	80	98.77%	<div></div>	40	38	2
Write-In Totals	1	1.23%	<div></div>	1	0	0
Total Votes Cast	81	100.00%	<div></div>	41	38	2
Overvotes	0			0	0	0
Undervotes	6			4	2	0

DEM LIEUTENANT GOVERNOR

Vote For 1

	TOTAL	VOTE %		ELECTIO N DAY	MAIL VOTE	PROVISI ONAL
AUSTIN DAVIS	70	89.74%	<div></div>	39	29	2
RAY SOSA	3	3.85%	<div></div>	0	3	0
BRIAN SIMS	5	6.41%	<div></div>	2	3	0
Write-In Totals	0	0.00%	<div></div>	0	0	0
Total Votes Cast	78	100.00%	<div></div>	41	35	2
Overvotes	0			0	0	0
Undervotes	9			4	5	0

Pulaski Twp 3

DEM REPRESENTATIVE IN CONGRESS 16TH DISTRICT

Vote For 1

	TOTAL	VOTE %		ELECTIO N DAY	MAIL VOTE	PROVISI ONAL
DAN PASTORE	11	13.25%	<div><div></div></div>	5	6	0
RICK TELESZ	72	86.75%	<div><div></div></div>	37	33	2
Write-In Totals	0	0.00%	<div><div></div></div>	0	0	0
Total Votes Cast	83	100.00%	<div><div></div></div>	42	39	2
Overvotes	0			0	0	0
Undervotes	4			3	1	0

DEM SENATOR IN THE GENERAL ASSEMBLY 50TH DISTRICT

Vote For 1

	TOTAL	VOTE %		ELECTIO N DAY	MAIL VOTE	PROVISI ONAL
RIANNA CZECH	75	100.00%	<div><div></div></div>	37	36	2
Write-In Totals	0	0.00%	<div><div></div></div>	0	0	0
Total Votes Cast	75	100.00%	<div><div></div></div>	37	36	2
Overvotes	0			0	0	0
Undervotes	12			8	4	0

DEM REPRESENTATIVE IN THE GENERAL ASSEMBLY 9TH DISTRICT

Vote For 1

	TOTAL	VOTE %		ELECTIO N DAY	MAIL VOTE	PROVISI ONAL
CHRIS SAINATO	81	98.78%	<div><div></div></div>	40	39	2
Write-In Totals	1	1.22%	<div><div></div></div>	1	0	0
Total Votes Cast	82	100.00%	<div><div></div></div>	41	39	2
Overvotes	0			0	0	0
Undervotes	5			4	1	0

DEM MEMBER OF DEMOCRATIC STATE COMMITTEE

Vote For 2

	TOTAL	VOTE %		ELECTIO N DAY	MAIL VOTE	PROVISI ONAL
MIRA LOU THOMPSON	73	93.59%	<div><div></div></div>	35	36	2
Write-In Totals	5	6.41%	<div><div></div></div>	4	1	0
Total Votes Cast	78	100.00%	<div><div></div></div>	39	37	2
Overvotes	0			0	0	0
Undervotes	96			51	43	2

DEM MEMBER OF DEMOCRATIC COUNTY COMMITTEE - MALE Pulaski Twp 3

Vote For 1

	TOTAL	VOTE %		ELECTIO N DAY	MAIL VOTE	PROVISI ONAL
Write-In Totals	7	100.00%	<div><div></div></div>	4	3	0
Total Votes Cast	7	100.00%	<div><div></div></div>	4	3	0
Overvotes	0			0	0	0
Undervotes	80			41	37	2

Pulaski Twp 3

DEM MEMBER OF DEMOCRATIC COUNTY COMMITTEE - FEMALE Pulaski Twp 3

Vote For 1

	TOTAL	VOTE %	ELECTIO N DAY	MAIL VOTE	PROVISI ONAL
Write-In Totals	11	100.00%	7	4	0
Total Votes Cast	11	100.00%	7	4	0
Overvotes	0		0	0	0
Undervotes	76		38	36	2

REP UNITED STATES SENATOR

Vote For 1

	TOTAL	VOTE %	ELECTIO N DAY	MAIL VOTE	PROVISI ONAL
KATHY BARNETTE	38	29.23%	35	3	0
MEHMET OZ	39	30.00%	38	1	0
GEORGE BOCHETTO	0	0.00%	0	0	0
JEFF BARTOS	6	4.62%	5	1	0
DAVE MCCORMICK	37	28.46%	31	6	0
SEAN GALE	2	1.54%	0	2	0
CARLA SANDS	7	5.38%	6	1	0
Write-In Totals	1	0.77%	0	1	0
Total Votes Cast	130	100.00%	115	15	0
Overvotes	0		0	0	0
Undervotes	5		5	0	0

REP GOVERNOR

Vote For 1

	TOTAL	VOTE %	ELECTIO N DAY	MAIL VOTE	PROVISI ONAL
LOU BARLETTA	14	10.53%	14	0	0
DOUGLAS V MASTRIANO	78	58.65%	72	6	0
NCHE ZAMA	0	0.00%	0	0	0
DAVE WHITE	8	6.02%	4	4	0
MELISSA HART	12	9.02%	10	2	0
BILL MCSWAIN	19	14.29%	17	2	0
CHARLIE GEROW	0	0.00%	0	0	0
JOE GALE	1	0.75%	1	0	0
JAKE CORMAN	0	0.00%	0	0	0
Write-In Totals	1	0.75%	0	1	0
Total Votes Cast	133	100.00%	118	15	0
Overvotes	0		0	0	0
Undervotes	2		2	0	0

Pulaski Twp 3

REP LIEUTENANT GOVERNOR

Vote For 1

	TOTAL	VOTE %		ELECTIO N DAY	MAIL VOTE	PROVISI ONAL
CLARICE SCHILLINGER	1	0.80%	<div><div></div></div>	1	0	0
JAMES EARL JONES	4	3.20%	<div><div></div></div>	4	0	0
RICK SACCONI	10	8.00%	<div><div></div></div>	7	3	0
JOHN BROWN	2	1.60%	<div><div></div></div>	2	0	0
CHRIS FRYE	69	55.20%	<div><div></div></div>	60	9	0
JEFF COLEMAN	2	1.60%	<div><div></div></div>	2	0	0
RUSS DIAMOND	3	2.40%	<div><div></div></div>	3	0	0
CARRIE LEWIS DELROSSO	15	12.00%	<div><div></div></div>	13	2	0
TEDDY DANIELS	19	15.20%	<div><div></div></div>	19	0	0
Write-In Totals	0	0.00%	<div><div></div></div>	0	0	0
Total Votes Cast	125	100.00%	<div><div></div></div>	111	14	0
Overvotes	0			0	0	0
Undervotes	10			9	1	0

REP REPRESENTATIVE IN CONGRESS 16TH DISTRICT

Vote For 1

	TOTAL	VOTE %		ELECTIO N DAY	MAIL VOTE	PROVISI ONAL
MIKE KELLY	123	99.19%	<div><div></div></div>	109	14	0
Write-In Totals	1	0.81%	<div><div></div></div>	0	1	0
Total Votes Cast	124	100.00%	<div><div></div></div>	109	15	0
Overvotes	0			0	0	0
Undervotes	11			11	0	0

REP SENATOR IN THE GENERAL ASSEMBLY 50TH DISTRICT

Vote For 1

	TOTAL	VOTE %		ELECTIO N DAY	MAIL VOTE	PROVISI ONAL
MICHELE BROOKS	117	99.15%	<div><div></div></div>	103	14	0
Write-In Totals	1	0.85%	<div><div></div></div>	0	1	0
Total Votes Cast	118	100.00%	<div><div></div></div>	103	15	0
Overvotes	0			0	0	0
Undervotes	17			17	0	0

REP REPRESENTATIVE IN THE GENERAL ASSEMBLY 9TH DISTRICT

Vote For 1

	TOTAL	VOTE %		ELECTIO N DAY	MAIL VOTE	PROVISI ONAL
DARRYL AUDIA	10	7.69%	<div><div></div></div>	6	4	0
NICK KERIN	51	39.23%	<div><div></div></div>	47	4	0
MARLA GALLO BROWN	69	53.08%	<div><div></div></div>	63	6	0
Write-In Totals	0	0.00%	<div><div></div></div>	0	0	0
Total Votes Cast	130	100.00%	<div><div></div></div>	116	14	0
Overvotes	0			0	0	0
Undervotes	5			4	1	0

Pulaski Twp 3

REP MEMBER OF REPUBLICAN STATE COMMITTEE

Vote For 2

	TOTAL	VOTE %		ELECTIO N DAY	MAIL VOTE	PROVISI ONAL
SHERRY J PATTON	81	41.54%	<div><div></div></div>	73	8	0
JEANIE STEELE	37	18.97%	<div><div></div></div>	30	7	0
DALE TURNER	75	38.46%	<div><div></div></div>	64	11	0
Write-In Totals	2	1.03%	<div><div></div></div>	2	0	0
Total Votes Cast	195	100.00%	<div><div></div></div>	169	26	0
Overvotes	0			0	0	0
Undervotes	75			71	4	0

Scott Twp 1

Statistics

	TOTAL	ELECTIO N DAY	MAIL VOTE	PROVISI ONAL
Registered Voters - Total	707			
Registered Voters - DEMOCRATIC	151			
Registered Voters - REPUBLICAN	474			
Registered Voters - NONPARTISAN	82			
Ballots Cast - Total	285	246	39	0
Ballots Cast - DEMOCRATIC	62	42	20	0
Ballots Cast - REPUBLICAN	223	204	19	0
Ballots Cast - NONPARTISAN	0	0	0	0
Ballots Cast - Blank	0	0	0	0
Voter Turnout - Total	40.31%			
Voter Turnout - DEMOCRATIC	41.06%			
Voter Turnout - REPUBLICAN	47.05%			
Voter Turnout - NONPARTISAN	0.00%			

DEM UNITED STATES SENATOR

Vote For 1

	TOTAL	VOTE %		ELECTIO N DAY	MAIL VOTE	PROVISI ONAL
ALEX KHALIL	2	3.23%	<div><div></div></div>	2	0	0
CONOR LAMB	28	45.16%	<div><div></div></div>	20	8	0
MALCOLM KENYATTA	0	0.00%	<div><div></div></div>	0	0	0
JOHN FETTERMAN	32	51.61%	<div><div></div></div>	20	12	0
Write-In Totals	0	0.00%	<div><div></div></div>	0	0	0
Total Votes Cast	62	100.00%	<div><div></div></div>	42	20	0
Overvotes	0			0	0	0
Undervotes	0			0	0	0

DEM GOVERNOR

Vote For 1

	TOTAL	VOTE %		ELECTIO N DAY	MAIL VOTE	PROVISI ONAL
JOSH SHAPIRO	59	98.33%	<div><div></div></div>	39	20	0
Write-In Totals	1	1.67%	<div><div></div></div>	1	0	0
Total Votes Cast	60	100.00%	<div><div></div></div>	40	20	0
Overvotes	0			0	0	0
Undervotes	2			2	0	0

DEM LIEUTENANT GOVERNOR

Vote For 1

	TOTAL	VOTE %		ELECTIO N DAY	MAIL VOTE	PROVISI ONAL
AUSTIN DAVIS	52	83.87%	<div><div></div></div>	32	20	0
RAY SOSA	2	3.23%	<div><div></div></div>	2	0	0
BRIAN SIMS	7	11.29%	<div><div></div></div>	7	0	0
Write-In Totals	1	1.61%	<div><div></div></div>	1	0	0
Total Votes Cast	62	100.00%	<div><div></div></div>	42	20	0
Overvotes	0			0	0	0
Undervotes	0			0	0	0

Scott Twp 1

DEM REPRESENTATIVE IN CONGRESS 16TH DISTRICT

Vote For 1

	TOTAL	VOTE %	ELECTIO N DAY	MAIL VOTE	PROVISI ONAL
DAN PASTORE	6	9.68% <div><div></div></div>	4	2	0
RICK TELESZ	55	88.71% <div><div></div></div>	37	18	0
Write-In Totals	1	1.61% <div><div></div></div>	1	0	0
Total Votes Cast	62	100.00% <div><div></div></div>	42	20	0
Overvotes	0		0	0	0
Undervotes	0		0	0	0

DEM SENATOR IN THE GENERAL ASSEMBLY 50TH DISTRICT

Vote For 1

	TOTAL	VOTE %	ELECTIO N DAY	MAIL VOTE	PROVISI ONAL
RIANNA CZECH	54	98.18% <div><div></div></div>	35	19	0
Write-In Totals	1	1.82% <div><div></div></div>	1	0	0
Total Votes Cast	55	100.00% <div><div></div></div>	36	19	0
Overvotes	0		0	0	0
Undervotes	7		6	1	0

DEM REPRESENTATIVE IN THE GENERAL ASSEMBLY 8TH DISTRICT

Vote For 1

	TOTAL	VOTE %	ELECTIO N DAY	MAIL VOTE	PROVISI ONAL
Write-In Totals	5	100.00% <div><div></div></div>	4	1	0
Total Votes Cast	5	100.00% <div><div></div></div>	4	1	0
Overvotes	0		0	0	0
Undervotes	57		38	19	0

DEM MEMBER OF DEMOCRATIC STATE COMMITTEE

Vote For 2

	TOTAL	VOTE %	ELECTIO N DAY	MAIL VOTE	PROVISI ONAL
MIRA LOU THOMPSON	55	94.83% <div><div></div></div>	36	19	0
Write-In Totals	3	5.17% <div><div></div></div>	3	0	0
Total Votes Cast	58	100.00% <div><div></div></div>	39	19	0
Overvotes	0		0	0	0
Undervotes	66		45	21	0

DEM MEMBER OF DEMOCRATIC COUNTY COMMITTEE - MALE Scott Twp 1

Vote For 1

	TOTAL	VOTE %	ELECTIO N DAY	MAIL VOTE	PROVISI ONAL
RICHARD WUKICH	57	98.28% <div><div></div></div>	37	20	0
Write-In Totals	1	1.72% <div><div></div></div>	1	0	0
Total Votes Cast	58	100.00% <div><div></div></div>	38	20	0
Overvotes	0		0	0	0
Undervotes	4		4	0	0

Scott Twp 1

DEM MEMBER OF DEMOCRATIC COUNTY COMMITTEE - FEMALE Scott Twp 1

Vote For 1

	TOTAL	VOTE %		ELECTIO N DAY	MAIL VOTE	PROVISI ONAL
Write-In Totals	6	100.00%	<div><div></div></div>	6	0	0
Total Votes Cast	6	100.00%	<div><div></div></div>	6	0	0
Overvotes	0			0	0	0
Undervotes	56			36	20	0

REP UNITED STATES SENATOR

Vote For 1

	TOTAL	VOTE %		ELECTIO N DAY	MAIL VOTE	PROVISI ONAL
KATHY BARNETTE	55	25.11%	<div><div></div></div>	50	5	0
MEHMET OZ	59	26.94%	<div><div></div></div>	56	3	0
GEORGE BOCHETTO	0	0.00%	<div><div></div></div>	0	0	0
JEFF BARTOS	12	5.48%	<div><div></div></div>	8	4	0
DAVE MCCORMICK	73	33.33%	<div><div></div></div>	69	4	0
SEAN GALE	3	1.37%	<div><div></div></div>	2	1	0
CARLA SANDS	17	7.76%	<div><div></div></div>	15	2	0
Write-In Totals	0	0.00%	<div><div></div></div>	0	0	0
Total Votes Cast	219	100.00%	<div><div></div></div>	200	19	0
Overvotes	0			0	0	0
Undervotes	4			4	0	0

REP GOVERNOR

Vote For 1

	TOTAL	VOTE %		ELECTIO N DAY	MAIL VOTE	PROVISI ONAL
LOU BARLETTA	19	8.64%	<div><div></div></div>	17	2	0
DOUGLAS V MASTRIANO	110	50.00%	<div><div></div></div>	107	3	0
NCHE ZAMA	3	1.36%	<div><div></div></div>	2	1	0
DAVE WHITE	17	7.73%	<div><div></div></div>	12	5	0
MELISSA HART	15	6.82%	<div><div></div></div>	12	3	0
BILL MCSWAIN	50	22.73%	<div><div></div></div>	46	4	0
CHARLIE GEROW	0	0.00%	<div><div></div></div>	0	0	0
JOE GALE	0	0.00%	<div><div></div></div>	0	0	0
JAKE CORMAN	6	2.73%	<div><div></div></div>	5	1	0
Write-In Totals	0	0.00%	<div><div></div></div>	0	0	0
Total Votes Cast	220	100.00%	<div><div></div></div>	201	19	0
Overvotes	0			0	0	0
Undervotes	3			3	0	0

Scott Twp 1

REP LIEUTENANT GOVERNOR

Vote For 1

	TOTAL	VOTE %		ELECTIO N DAY	MAIL VOTE	PROVISI ONAL
CLARICE SCHILLINGER	5	2.35%	<div><div></div></div>	5	0	0
JAMES EARL JONES	6	2.82%	<div><div></div></div>	5	1	0
RICK SACCONI	20	9.39%	<div><div></div></div>	18	2	0
JOHN BROWN	4	1.88%	<div><div></div></div>	4	0	0
CHRIS FRYE	105	49.30%	<div><div></div></div>	95	10	0
JEFF COLEMAN	3	1.41%	<div><div></div></div>	2	1	0
RUSS DIAMOND	2	0.94%	<div><div></div></div>	1	1	0
CARRIE LEWIS DELROSSO	48	22.54%	<div><div></div></div>	46	2	0
TEDDY DANIELS	20	9.39%	<div><div></div></div>	18	2	0
Write-In Totals	0	0.00%	<div><div></div></div>	0	0	0
Total Votes Cast	213	100.00%	<div><div></div></div>	194	19	0
Overvotes	0			0	0	0
Undervotes	10			10	0	0

REP REPRESENTATIVE IN CONGRESS 16TH DISTRICT

Vote For 1

	TOTAL	VOTE %		ELECTIO N DAY	MAIL VOTE	PROVISI ONAL
MIKE KELLY	204	98.55%	<div><div></div></div>	186	18	0
Write-In Totals	3	1.45%	<div><div></div></div>	3	0	0
Total Votes Cast	207	100.00%	<div><div></div></div>	189	18	0
Overvotes	0			0	0	0
Undervotes	16			15	1	0

REP SENATOR IN THE GENERAL ASSEMBLY 50TH DISTRICT

Vote For 1

	TOTAL	VOTE %		ELECTIO N DAY	MAIL VOTE	PROVISI ONAL
MICHELE BROOKS	201	100.00%	<div><div></div></div>	184	17	0
Write-In Totals	0	0.00%	<div><div></div></div>	0	0	0
Total Votes Cast	201	100.00%	<div><div></div></div>	184	17	0
Overvotes	0			0	0	0
Undervotes	22			20	2	0

REP REPRESENTATIVE IN THE GENERAL ASSEMBLY 8TH DISTRICT

Vote For 1

	TOTAL	VOTE %		ELECTIO N DAY	MAIL VOTE	PROVISI ONAL
JOHN L KENNEDY	29	13.18%	<div><div></div></div>	28	1	0
ERIC O DITULLIO	10	4.55%	<div><div></div></div>	8	2	0
AARON BERNSTINE	181	82.27%	<div><div></div></div>	165	16	0
Write-In Totals	0	0.00%	<div><div></div></div>	0	0	0
Total Votes Cast	220	100.00%	<div><div></div></div>	201	19	0
Overvotes	0			0	0	0
Undervotes	3			3	0	0

Scott Twp 1

REP MEMBER OF REPUBLICAN STATE COMMITTEE

Vote For 2

	TOTAL	VOTE %		ELECTIO N DAY	MAIL VOTE	PROVISI ONAL
SHERRY J PATTON	47	13.82%	<div><div></div></div>	47	0	0
JEANIE STEELE	149	43.82%	<div><div></div></div>	130	19	0
DALE TURNER	144	42.35%	<div><div></div></div>	128	16	0
Write-In Totals	0	0.00%	<div><div></div></div>	0	0	0
Total Votes Cast	340	100.00%	<div><div></div></div>	305	35	0
Overvotes	0			0	0	0
Undervotes	106			103	3	0

Scott Twp 2

Statistics

	TOTAL	ELECTIO N DAY	MAIL VOTE	PROVISI ONAL
Registered Voters - Total	840			
Registered Voters - DEMOCRATIC	221			
Registered Voters - REPUBLICAN	524			
Registered Voters - NONPARTISAN	95			
Ballots Cast - Total	317	275	42	0
Ballots Cast - DEMOCRATIC	76	44	32	0
Ballots Cast - REPUBLICAN	241	231	10	0
Ballots Cast - NONPARTISAN	0	0	0	0
Ballots Cast - Blank	0	0	0	0
Voter Turnout - Total	37.74%			
Voter Turnout - DEMOCRATIC	34.39%			
Voter Turnout - REPUBLICAN	45.99%			
Voter Turnout - NONPARTISAN	0.00%			

DEM UNITED STATES SENATOR

Vote For 1

	TOTAL	VOTE %		ELECTIO N DAY	MAIL VOTE	PROVISI ONAL
ALEX KHALIL	1	1.33%	<div><div></div></div>	1	0	0
CONOR LAMB	27	36.00%	<div><div></div></div>	18	9	0
MALCOLM KENYATTA	2	2.67%	<div><div></div></div>	0	2	0
JOHN FETTERMAN	44	58.67%	<div><div></div></div>	23	21	0
Write-In Totals	1	1.33%	<div><div></div></div>	1	0	0
Total Votes Cast	75	100.00%	<div><div></div></div>	43	32	0
Overvotes	0			0	0	0
Undervotes	1			1	0	0

DEM GOVERNOR

Vote For 1

	TOTAL	VOTE %		ELECTIO N DAY	MAIL VOTE	PROVISI ONAL
JOSH SHAPIRO	67	100.00%	<div><div></div></div>	36	31	0
Write-In Totals	0	0.00%	<div><div></div></div>	0	0	0
Total Votes Cast	67	100.00%	<div><div></div></div>	36	31	0
Overvotes	0			0	0	0
Undervotes	9			8	1	0

DEM LIEUTENANT GOVERNOR

Vote For 1

	TOTAL	VOTE %		ELECTIO N DAY	MAIL VOTE	PROVISI ONAL
AUSTIN DAVIS	55	83.33%	<div><div></div></div>	29	26	0
RAY SOSA	5	7.58%	<div><div></div></div>	3	2	0
BRIAN SIMS	6	9.09%	<div><div></div></div>	5	1	0
Write-In Totals	0	0.00%	<div><div></div></div>	0	0	0
Total Votes Cast	66	100.00%	<div><div></div></div>	37	29	0
Overvotes	0			0	0	0
Undervotes	10			7	3	0

Scott Twp 2

DEM REPRESENTATIVE IN CONGRESS 16TH DISTRICT

Vote For 1

	TOTAL	VOTE %		ELECTIO N DAY	MAIL VOTE	PROVISI ONAL
DAN PASTORE	11	15.07%	<div><div></div></div>	5	6	0
RICK TELESZ	62	84.93%	<div><div></div></div>	37	25	0
Write-In Totals	0	0.00%	<div><div></div></div>	0	0	0
Total Votes Cast	73	100.00%	<div><div></div></div>	42	31	0
Overvotes	0			0	0	0
Undervotes	3			2	1	0

DEM SENATOR IN THE GENERAL ASSEMBLY 50TH DISTRICT

Vote For 1

	TOTAL	VOTE %		ELECTIO N DAY	MAIL VOTE	PROVISI ONAL
RIANNA CZECH	57	98.28%	<div><div></div></div>	30	27	0
Write-In Totals	1	1.72%	<div><div></div></div>	1	0	0
Total Votes Cast	58	100.00%	<div><div></div></div>	31	27	0
Overvotes	0			0	0	0
Undervotes	18			13	5	0

DEM REPRESENTATIVE IN THE GENERAL ASSEMBLY 8TH DISTRICT

Vote For 1

	TOTAL	VOTE %		ELECTIO N DAY	MAIL VOTE	PROVISI ONAL
Write-In Totals	2	100.00%	<div><div></div></div>	1	1	0
Total Votes Cast	2	100.00%	<div><div></div></div>	1	1	0
Overvotes	0			0	0	0
Undervotes	74			43	31	0

DEM MEMBER OF DEMOCRATIC STATE COMMITTEE

Vote For 2

	TOTAL	VOTE %		ELECTIO N DAY	MAIL VOTE	PROVISI ONAL
MIRA LOU THOMPSON	60	96.77%	<div><div></div></div>	30	30	0
Write-In Totals	2	3.23%	<div><div></div></div>	2	0	0
Total Votes Cast	62	100.00%	<div><div></div></div>	32	30	0
Overvotes	0			0	0	0
Undervotes	90			56	34	0

DEM MEMBER OF DEMOCRATIC COUNTY COMMITTEE - MALE Scott Twp 2



Vote For 1

	TOTAL	VOTE %		ELECTIO N DAY	MAIL VOTE	PROVISI ONAL
Write-In Totals	6	100.00%	<div><div></div></div>	4	2	0
Total Votes Cast	6	100.00%	<div><div></div></div>	4	2	0
Overvotes	0			0	0	0
Undervotes	70			40	30	0

Scott Twp 2










DEM MEMBER OF DEMOCRATIC COUNTY COMMITTEE - FEMALE Scott Twp 2

Vote For 1

	TOTAL	VOTE %	ELECTIO N DAY	MAIL VOTE	PROVISI ONAL
Write-In Totals	7	100.00% 	5	2	0
Total Votes Cast	7	100.00% 	5	2	0
Overvotes	0		0	0	0
Undervotes	69		39	30	0












REP UNITED STATES SENATOR

Vote For 1

	TOTAL	VOTE %	ELECTIO N DAY	MAIL VOTE	PROVISI ONAL
KATHY BARNETTE	53	22.55% 	51	2	0
MEHMET OZ	70	29.79% 	67	3	0
GEORGE BOCHETTO	1	0.43% 	1	0	0
JEFF BARTOS	24	10.21% 	24	0	0
DAVE MCCORMICK	66	28.09% 	65	1	0
SEAN GALE	3	1.28% 	1	2	0
CARLA SANDS	18	7.66% 	16	2	0
Write-In Totals	0	0.00% 	0	0	0
Total Votes Cast	235	100.00% 	225	10	0
Overvotes	0		0	0	0
Undervotes	10		10	0	0

REP GOVERNOR

Vote For 1

	TOTAL	VOTE %	ELECTIO N DAY	MAIL VOTE	PROVISI ONAL
LOU BARLETTA	25	10.55% 	22	3	0
DOUGLAS V MASTRIANO	121	51.05% 	118	3	0
NCHE ZAMA	0	0.00% 	0	0	0
DAVE WHITE	20	8.44% 	19	1	0
MELISSA HART	16	6.75% 	15	1	0
BILL MCSWAIN	49	20.68% 	47	2	0
CHARLIE GEROW	0	0.00% 	0	0	0
JOE GALE	0	0.00% 	0	0	0
JAKE CORMAN	6	2.53% 	6	0	0
Write-In Totals	0	0.00% 	0	0	0
Total Votes Cast	237	100.00% 	227	10	0
Overvotes	0		0	0	0
Undervotes	4		4	0	0

Scott Twp 2

REP LIEUTENANT GOVERNOR

Vote For 1

	TOTAL	VOTE %	ELECTIO N DAY	MAIL VOTE	PROVISI ONAL
CLARICE SCHILLINGER	5	2.20% <div><div></div></div>	3	2	0
JAMES EARL JONES	3	1.32% <div><div></div></div>	3	0	0
RICK SACCONI	16	7.05% <div><div></div></div>	16	0	0
JOHN BROWN	1	0.44% <div><div></div></div>	1	0	0
CHRIS FRYE	128	56.39% <div><div></div></div>	122	6	0
JEFF COLEMAN	1	0.44% <div><div></div></div>	1	0	0
RUSS DIAMOND	4	1.76% <div><div></div></div>	4	0	0
CARRIE LEWIS DELROSSO	43	18.94% <div><div></div></div>	41	2	0
TEDDY DANIELS	26	11.45% <div><div></div></div>	26	0	0
Write-In Totals	0	0.00% <div><div></div></div>	0	0	0
Total Votes Cast	227	100.00% <div><div></div></div>	217	10	0
Overvotes	0		0	0	0
Undervotes	14		14	0	0

REP REPRESENTATIVE IN CONGRESS 16TH DISTRICT

Vote For 1

	TOTAL	VOTE %	ELECTIO N DAY	MAIL VOTE	PROVISI ONAL
MIKE KELLY	216	99.08% <div><div></div></div>	208	8	0
Write-In Totals	2	0.92% <div><div></div></div>	2	0	0
Total Votes Cast	218	100.00% <div><div></div></div>	210	8	0
Overvotes	0		0	0	0
Undervotes	23		21	2	0

REP SENATOR IN THE GENERAL ASSEMBLY 50TH DISTRICT

Vote For 1

	TOTAL	VOTE %	ELECTIO N DAY	MAIL VOTE	PROVISI ONAL
MICHELE BROOKS	210	99.53% <div><div></div></div>	201	9	0
Write-In Totals	1	0.47% <div><div></div></div>	1	0	0
Total Votes Cast	211	100.00% <div><div></div></div>	202	9	0
Overvotes	0		0	0	0
Undervotes	30		29	1	0

REP REPRESENTATIVE IN THE GENERAL ASSEMBLY 8TH DISTRICT

Vote For 1

	TOTAL	VOTE %	ELECTIO N DAY	MAIL VOTE	PROVISI ONAL
JOHN L KENNEDY	42	17.72% <div><div></div></div>	41	1	0
ERIC O DITULLIO	8	3.38% <div><div></div></div>	7	1	0
AARON BERNSTINE	187	78.90% <div><div></div></div>	179	8	0
Write-In Totals	0	0.00% <div><div></div></div>	0	0	0
Total Votes Cast	237	100.00% <div><div></div></div>	227	10	0
Overvotes	0		0	0	0
Undervotes	4		4	0	0

Scott Twp 2

REP MEMBER OF REPUBLICAN STATE COMMITTEE

Vote For 2

	TOTAL	VOTE %		ELECTIO N DAY	MAIL VOTE	PROVISI ONAL
SHERRY J PATTON	59	16.53%	<div><div></div></div>	58	1	0
JEANIE STEELE	159	44.54%	<div><div></div></div>	151	8	0
DALE TURNER	139	38.94%	<div><div></div></div>	131	8	0
Write-In Totals	0	0.00%	<div><div></div></div>	0	0	0
Total Votes Cast	357	100.00%	<div><div></div></div>	340	17	0
Overvotes	0			0	0	0
Undervotes	125			122	3	0







Shenango Twp 1

Statistics

	TOTAL	ELECTIO N DAY	MAIL VOTE	PROVISI ONAL
Registered Voters - Total	963			
Registered Voters - DEMOCRATIC	295			
Registered Voters - REPUBLICAN	558			
Registered Voters - NONPARTISAN	110			
Ballots Cast - Total	342	280	62	0
Ballots Cast - DEMOCRATIC	94	64	30	0
Ballots Cast - REPUBLICAN	248	216	32	0
Ballots Cast - NONPARTISAN	0	0	0	0
Ballots Cast - Blank	0	0	0	0
Voter Turnout - Total	35.51%			
Voter Turnout - DEMOCRATIC	31.86%			
Voter Turnout - REPUBLICAN	44.44%			
Voter Turnout - NONPARTISAN	0.00%			




DEM UNITED STATES SENATOR

Vote For 1

	TOTAL	VOTE %	ELECTIO N DAY	MAIL VOTE	PROVISI ONAL
ALEX KHALIL	2	2.17% 	2	0	0
CONOR LAMB	37	40.22% 	25	12	0
MALCOLM KENYATTA	1	1.09% 	1	0	0
JOHN FETTERMAN	49	53.26% 	31	18	0
Write-In Totals	3	3.26% 	3	0	0
Total Votes Cast	92	100.00% 	62	30	0
Overvotes	1		1	0	0
Undervotes	1		1	0	0






DEM GOVERNOR

Vote For 1

	TOTAL	VOTE %	ELECTIO N DAY	MAIL VOTE	PROVISI ONAL
JOSH SHAPIRO	81	93.10% 	53	28	0
Write-In Totals	6	6.90% 	6	0	0
Total Votes Cast	87	100.00% 	59	28	0
Overvotes	0		0	0	0
Undervotes	7		5	2	0

DEM LIEUTENANT GOVERNOR

Vote For 1

	TOTAL	VOTE %	ELECTIO N DAY	MAIL VOTE	PROVISI ONAL
AUSTIN DAVIS	62	72.94% 	36	26	0
RAY SOSA	5	5.88% 	4	1	0
BRIAN SIMS	13	15.29% 	11	2	0
Write-In Totals	5	5.88% 	5	0	0
Total Votes Cast	85	100.00% 	56	29	0
Overvotes	0		0	0	0
Undervotes	9		8	1	0

Shenango Twp 1

DEM REPRESENTATIVE IN CONGRESS 16TH DISTRICT

Vote For 1

	TOTAL	VOTE %		ELECTIO N DAY	MAIL VOTE	PROVISI ONAL
DAN PASTORE	12	13.33%	<div><div></div></div>	12	0	0
RICK TELESZ	76	84.44%	<div><div></div></div>	47	29	0
Write-In Totals	2	2.22%	<div><div></div></div>	2	0	0
Total Votes Cast	90	100.00%	<div><div></div></div>	61	29	0
Overvotes	0			0	0	0
Undervotes	4			3	1	0

DEM SENATOR IN THE GENERAL ASSEMBLY 50TH DISTRICT

Vote For 1

	TOTAL	VOTE %		ELECTIO N DAY	MAIL VOTE	PROVISI ONAL
RIANNA CZECH	74	96.10%	<div><div></div></div>	46	28	0
Write-In Totals	3	3.90%	<div><div></div></div>	3	0	0
Total Votes Cast	77	100.00%	<div><div></div></div>	49	28	0
Overvotes	0			0	0	0
Undervotes	17			15	2	0

DEM REPRESENTATIVE IN THE GENERAL ASSEMBLY 9TH DISTRICT

Vote For 1

	TOTAL	VOTE %		ELECTIO N DAY	MAIL VOTE	PROVISI ONAL
CHRIS SAINATO	82	92.13%	<div><div></div></div>	52	30	0
Write-In Totals	7	7.87%	<div><div></div></div>	7	0	0
Total Votes Cast	89	100.00%	<div><div></div></div>	59	30	0
Overvotes	0			0	0	0
Undervotes	5			5	0	0

DEM MEMBER OF DEMOCRATIC STATE COMMITTEE

Vote For 2

	TOTAL	VOTE %		ELECTIO N DAY	MAIL VOTE	PROVISI ONAL
MIRA LOU THOMPSON	79	94.05%	<div><div></div></div>	52	27	0
Write-In Totals	5	5.95%	<div><div></div></div>	5	0	0
Total Votes Cast	84	100.00%	<div><div></div></div>	57	27	0
Overvotes	0			0	0	0
Undervotes	104			71	33	0

DEM MEMBER OF DEMOCRATIC COUNTY COMMITTEE - MALE Shenango Twp 1

Vote For 1

	TOTAL	VOTE %		ELECTIO N DAY	MAIL VOTE	PROVISI ONAL
Write-In Totals	4	100.00%	<div><div></div></div>	3	1	0
Total Votes Cast	4	100.00%	<div><div></div></div>	3	1	0
Overvotes	0			0	0	0
Undervotes	90			61	29	0

Shenango Twp 1

DEM MEMBER OF DEMOCRATIC COUNTY COMMITTEE - FEMALE Shenango Twp 1

Vote For 1

	TOTAL	VOTE %		ELECTIO N DAY	MAIL VOTE	PROVISI ONAL
KATE BRUNO	76	100.00%	<div><div></div></div>	49	27	0
Write-In Totals	0	0.00%	<div><div></div></div>	0	0	0
Total Votes Cast	76	100.00%	<div><div></div></div>	49	27	0
Overvotes	0			0	0	0
Undervotes	18			15	3	0

REP UNITED STATES SENATOR

Vote For 1

	TOTAL	VOTE %		ELECTIO N DAY	MAIL VOTE	PROVISI ONAL
KATHY BARNETTE	58	23.58%	<div><div></div></div>	55	3	0
MEHMET OZ	77	31.30%	<div><div></div></div>	63	14	0
GEORGE BOCHETTO	2	0.81%	<div><div></div></div>	2	0	0
JEFF BARTOS	1	0.41%	<div><div></div></div>	1	0	0
DAVE MCCORMICK	95	38.62%	<div><div></div></div>	83	12	0
SEAN GALE	2	0.81%	<div><div></div></div>	2	0	0
CARLA SANDS	11	4.47%	<div><div></div></div>	8	3	0
Write-In Totals	0	0.00%	<div><div></div></div>	0	0	0
Total Votes Cast	246	100.00%	<div><div></div></div>	214	32	0
Overvotes	0			0	0	0
Undervotes	2			2	0	0

REP GOVERNOR

Vote For 1

	TOTAL	VOTE %		ELECTIO N DAY	MAIL VOTE	PROVISI ONAL
LOU BARLETTA	36	14.69%	<div><div></div></div>	33	3	0
DOUGLAS V MASTRIANO	130	53.06%	<div><div></div></div>	122	8	0
NCHE ZAMA	0	0.00%	<div><div></div></div>	0	0	0
DAVE WHITE	22	8.98%	<div><div></div></div>	15	7	0
MELISSA HART	13	5.31%	<div><div></div></div>	9	4	0
BILL MCSWAIN	37	15.10%	<div><div></div></div>	30	7	0
CHARLIE GEROW	1	0.41%	<div><div></div></div>	0	1	0
JOE GALE	2	0.82%	<div><div></div></div>	1	1	0
JAKE CORMAN	4	1.63%	<div><div></div></div>	4	0	0
Write-In Totals	0	0.00%	<div><div></div></div>	0	0	0
Total Votes Cast	245	100.00%	<div><div></div></div>	214	31	0
Overvotes	0			0	0	0
Undervotes	3			2	1	0

Shenango Twp 1

REP LIEUTENANT GOVERNOR

Vote For 1

	TOTAL	VOTE %		ELECTIO N DAY	MAIL VOTE	PROVISI ONAL
CLARICE SCHILLINGER	4	1.65%	<div><div></div></div>	4	0	0
JAMES EARL JONES	7	2.88%	<div><div></div></div>	3	4	0
RICK SACCONI	33	13.58%	<div><div></div></div>	30	3	0
JOHN BROWN	8	3.29%	<div><div></div></div>	7	1	0
CHRIS FRYE	114	46.91%	<div><div></div></div>	101	13	0
JEFF COLEMAN	5	2.06%	<div><div></div></div>	5	0	0
RUSS DIAMOND	4	1.65%	<div><div></div></div>	3	1	0
CARRIE LEWIS DELROSSO	49	20.16%	<div><div></div></div>	41	8	0
TEDDY DANIELS	19	7.82%	<div><div></div></div>	17	2	0
Write-In Totals	0	0.00%	<div><div></div></div>	0	0	0
Total Votes Cast	243	100.00%	<div><div></div></div>	211	32	0
Overvotes	0			0	0	0
Undervotes	5			5	0	0

REP REPRESENTATIVE IN CONGRESS 16TH DISTRICT

Vote For 1

	TOTAL	VOTE %		ELECTIO N DAY	MAIL VOTE	PROVISI ONAL
MIKE KELLY	222	99.11%	<div><div></div></div>	192	30	0
Write-In Totals	2	0.89%	<div><div></div></div>	1	1	0
Total Votes Cast	224	100.00%	<div><div></div></div>	193	31	0
Overvotes	0			0	0	0
Undervotes	24			23	1	0

REP SENATOR IN THE GENERAL ASSEMBLY 50TH DISTRICT

Vote For 1

	TOTAL	VOTE %		ELECTIO N DAY	MAIL VOTE	PROVISI ONAL
MICHELE BROOKS	215	99.08%	<div><div></div></div>	184	31	0
Write-In Totals	2	0.92%	<div><div></div></div>	1	1	0
Total Votes Cast	217	100.00%	<div><div></div></div>	185	32	0
Overvotes	0			0	0	0
Undervotes	31			31	0	0

REP REPRESENTATIVE IN THE GENERAL ASSEMBLY 9TH DISTRICT

Vote For 1

	TOTAL	VOTE %		ELECTIO N DAY	MAIL VOTE	PROVISI ONAL
DARRYL AUDIA	62	25.94%	<div><div></div></div>	55	7	0
NICK KERIN	80	33.47%	<div><div></div></div>	67	13	0
MARLA GALLO BROWN	96	40.17%	<div><div></div></div>	85	11	0
Write-In Totals	1	0.42%	<div><div></div></div>	0	1	0
Total Votes Cast	239	100.00%	<div><div></div></div>	207	32	0
Overvotes	0			0	0	0
Undervotes	9			9	0	0

Shenango Twp 1

REP MEMBER OF REPUBLICAN STATE COMMITTEE

Vote For 2

	TOTAL	VOTE %		ELECTIO N DAY	MAIL VOTE	PROVISI ONAL
SHERRY J PATTON	89	23.92%	<div><div></div></div>	80	9	0
JEANIE STEELE	102	27.42%	<div><div></div></div>	87	15	0
DALE TURNER	179	48.12%	<div><div></div></div>	156	23	0
Write-In Totals	2	0.54%	<div><div></div></div>	0	2	0
Total Votes Cast	372	100.00%	<div><div></div></div>	323	49	0
Overvotes	0			0	0	0
Undervotes	124			109	15	0

Shenango Twp 2

Statistics

	TOTAL	ELECTIO N DAY	MAIL VOTE	PROVISI ONAL
Registered Voters - Total	929			
Registered Voters - DEMOCRATIC	368			
Registered Voters - REPUBLICAN	468			
Registered Voters - NONPARTISAN	93			
Ballots Cast - Total	355	272	83	0
Ballots Cast - DEMOCRATIC	165	107	58	0
Ballots Cast - REPUBLICAN	190	165	25	0
Ballots Cast - NONPARTISAN	0	0	0	0
Ballots Cast - Blank	0	0	0	0
Voter Turnout - Total	38.21%			
Voter Turnout - DEMOCRATIC	44.84%			
Voter Turnout - REPUBLICAN	40.60%			
Voter Turnout - NONPARTISAN	0.00%			

DEM UNITED STATES SENATOR

Vote For 1

	TOTAL	VOTE %		ELECTIO N DAY	MAIL VOTE	PROVISI ONAL
ALEX KHALIL	4	2.50%	<div><div></div></div>	4	0	0
CONOR LAMB	69	43.12%	<div><div></div></div>	37	32	0
MALCOLM KENYATTA	1	0.62%	<div><div></div></div>	1	0	0
JOHN FETTERMAN	82	51.25%	<div><div></div></div>	56	26	0
Write-In Totals	4	2.50%	<div><div></div></div>	4	0	0
Total Votes Cast	160	100.00%	<div><div></div></div>	102	58	0
Overvotes	0			0	0	0
Undervotes	5			5	0	0

DEM GOVERNOR

Vote For 1

	TOTAL	VOTE %		ELECTIO N DAY	MAIL VOTE	PROVISI ONAL
JOSH SHAPIRO	143	95.33%	<div><div></div></div>	87	56	0
Write-In Totals	7	4.67%	<div><div></div></div>	7	0	0
Total Votes Cast	150	100.00%	<div><div></div></div>	94	56	0
Overvotes	0			0	0	0
Undervotes	15			13	2	0

DEM LIEUTENANT GOVERNOR

Vote For 1

	TOTAL	VOTE %		ELECTIO N DAY	MAIL VOTE	PROVISI ONAL
AUSTIN DAVIS	128	85.91%	<div><div></div></div>	77	51	0
RAY SOSA	7	4.70%	<div><div></div></div>	7	0	0
BRIAN SIMS	11	7.38%	<div><div></div></div>	7	4	0
Write-In Totals	3	2.01%	<div><div></div></div>	3	0	0
Total Votes Cast	149	100.00%	<div><div></div></div>	94	55	0
Overvotes	0			0	0	0
Undervotes	16			13	3	0

Shenango Twp 2

DEM REPRESENTATIVE IN CONGRESS 16TH DISTRICT

Vote For 1

	TOTAL	VOTE %		ELECTIO N DAY	MAIL VOTE	PROVISI ONAL
DAN PASTORE	18	11.39%	<div><div></div></div>	11	7	0
RICK TELESZ	136	86.08%	<div><div></div></div>	87	49	0
Write-In Totals	4	2.53%	<div><div></div></div>	3	1	0
Total Votes Cast	158	100.00%	<div><div></div></div>	101	57	0
Overvotes	0			0	0	0
Undervotes	7			6	1	0

DEM SENATOR IN THE GENERAL ASSEMBLY 50TH DISTRICT

Vote For 1

	TOTAL	VOTE %		ELECTIO N DAY	MAIL VOTE	PROVISI ONAL
RIANNA CZECH	125	96.15%	<div><div></div></div>	77	48	0
Write-In Totals	5	3.85%	<div><div></div></div>	5	0	0
Total Votes Cast	130	100.00%	<div><div></div></div>	82	48	0
Overvotes	0			0	0	0
Undervotes	35			25	10	0

DEM REPRESENTATIVE IN THE GENERAL ASSEMBLY 9TH DISTRICT

Vote For 1

	TOTAL	VOTE %		ELECTIO N DAY	MAIL VOTE	PROVISI ONAL
CHRIS SAINATO	146	94.81%	<div><div></div></div>	91	55	0
Write-In Totals	8	5.19%	<div><div></div></div>	7	1	0
Total Votes Cast	154	100.00%	<div><div></div></div>	98	56	0
Overvotes	0			0	0	0
Undervotes	11			9	2	0

DEM MEMBER OF DEMOCRATIC STATE COMMITTEE

Vote For 2

	TOTAL	VOTE %		ELECTIO N DAY	MAIL VOTE	PROVISI ONAL
MIRA LOU THOMPSON	143	96.62%	<div><div></div></div>	90	53	0
Write-In Totals	5	3.38%	<div><div></div></div>	5	0	0
Total Votes Cast	148	100.00%	<div><div></div></div>	95	53	0
Overvotes	0			0	0	0
Undervotes	182			119	63	0

DEM MEMBER OF DEMOCRATIC COUNTY COMMITTEE - MALE Shenango Twp 2

Vote For 1

	TOTAL	VOTE %		ELECTIO N DAY	MAIL VOTE	PROVISI ONAL
Write-In Totals	12	100.00%	<div><div></div></div>	10	2	0
Total Votes Cast	12	100.00%	<div><div></div></div>	10	2	0
Overvotes	0			0	0	0
Undervotes	153			97	56	0

Shenango Twp 2

DEM MEMBER OF DEMOCRATIC COUNTY COMMITTEE - FEMALE Shenango Twp 2

Vote For 1

	TOTAL	VOTE %	ELECTIO N DAY	MAIL VOTE	PROVISI ONAL
Write-In Totals	9	100.00%	7	2	0
Total Votes Cast	9	100.00%	7	2	0
Overvotes	0		0	0	0
Undervotes	156		100	56	0

REP UNITED STATES SENATOR

Vote For 1

	TOTAL	VOTE %	ELECTIO N DAY	MAIL VOTE	PROVISI ONAL
KATHY BARNETTE	31	16.40%	29	2	0
MEHMET OZ	66	34.92%	59	7	0
GEORGE BOCHETTO	1	0.53%	1	0	0
JEFF BARTOS	10	5.29%	7	3	0
DAVE MCCORMICK	64	33.86%	55	9	0
SEAN GALE	2	1.06%	1	1	0
CARLA SANDS	13	6.88%	11	2	0
Write-In Totals	2	1.06%	1	1	0
Total Votes Cast	189	100.00%	164	25	0
Overvotes	0		0	0	0
Undervotes	1		1	0	0

REP GOVERNOR

Vote For 1

	TOTAL	VOTE %	ELECTIO N DAY	MAIL VOTE	PROVISI ONAL
LOU BARLETTA	22	11.76%	20	2	0
DOUGLAS V MASTRIANO	87	46.52%	86	1	0
NCHE ZAMA	1	0.53%	0	1	0
DAVE WHITE	12	6.42%	8	4	0
MELISSA HART	22	11.76%	17	5	0
BILL MCSWAIN	33	17.65%	22	11	0
CHARLIE GEROW	1	0.53%	1	0	0
JOE GALE	2	1.07%	2	0	0
JAKE CORMAN	5	2.67%	5	0	0
Write-In Totals	2	1.07%	1	1	0
Total Votes Cast	187	100.00%	162	25	0
Overvotes	0		0	0	0
Undervotes	3		3	0	0

Shenango Twp 2

REP LIEUTENANT GOVERNOR

Vote For 1

	TOTAL	VOTE %	ELECTIO N DAY	MAIL VOTE	PROVISI ONAL
CLARICE SCHILLINGER	4	2.21% <div><div></div></div>	3	1	0
JAMES EARL JONES	1	0.55% <div><div></div></div>	1	0	0
RICK SACCONI	15	8.29% <div><div></div></div>	13	2	0
JOHN BROWN	1	0.55% <div><div></div></div>	1	0	0
CHRIS FRYE	103	56.91% <div><div></div></div>	90	13	0
JEFF COLEMAN	2	1.10% <div><div></div></div>	2	0	0
RUSS DIAMOND	2	1.10% <div><div></div></div>	1	1	0
CARRIE LEWIS DELROSSO	45	24.86% <div><div></div></div>	39	6	0
TEDDY DANIELS	8	4.42% <div><div></div></div>	7	1	0
Write-In Totals	0	0.00% <div><div></div></div>	0	0	0
Total Votes Cast	181	100.00% <div><div></div></div>	157	24	0
Overvotes	0		0	0	0
Undervotes	9		8	1	0

REP REPRESENTATIVE IN CONGRESS 16TH DISTRICT

Vote For 1

	TOTAL	VOTE %	ELECTIO N DAY	MAIL VOTE	PROVISI ONAL
MIKE KELLY	170	99.42% <div><div></div></div>	151	19	0
Write-In Totals	1	0.58% <div><div></div></div>	0	1	0
Total Votes Cast	171	100.00% <div><div></div></div>	151	20	0
Overvotes	0		0	0	0
Undervotes	19		14	5	0

REP SENATOR IN THE GENERAL ASSEMBLY 50TH DISTRICT

Vote For 1

	TOTAL	VOTE %	ELECTIO N DAY	MAIL VOTE	PROVISI ONAL
MICHELE BROOKS	164	99.39% <div><div></div></div>	145	19	0
Write-In Totals	1	0.61% <div><div></div></div>	0	1	0
Total Votes Cast	165	100.00% <div><div></div></div>	145	20	0
Overvotes	0		0	0	0
Undervotes	25		20	5	0

REP REPRESENTATIVE IN THE GENERAL ASSEMBLY 9TH DISTRICT

Vote For 1

	TOTAL	VOTE %	ELECTIO N DAY	MAIL VOTE	PROVISI ONAL
DARRYL AUDIA	49	26.34% <div><div></div></div>	39	10	0
NICK KERIN	62	33.33% <div><div></div></div>	59	3	0
MARLA GALLO BROWN	73	39.25% <div><div></div></div>	63	10	0
Write-In Totals	2	1.08% <div><div></div></div>	1	1	0
Total Votes Cast	186	100.00% <div><div></div></div>	162	24	0
Overvotes	0		0	0	0
Undervotes	4		3	1	0

Shenango Twp 2

REP MEMBER OF REPUBLICAN STATE COMMITTEE

Vote For 2

	TOTAL	VOTE %		ELECTIO N DAY	MAIL VOTE	PROVISI ONAL
SHERRY J PATTON	68	23.53%	<div><div></div></div>	61	7	0
JEANIE STEELE	80	27.68%	<div><div></div></div>	67	13	0
DALE TURNER	139	48.10%	<div><div></div></div>	122	17	0
Write-In Totals	2	0.69%	<div><div></div></div>	0	2	0
Total Votes Cast	289	100.00%	<div><div></div></div>	250	39	0
Overvotes	0			0	0	0
Undervotes	91			80	11	0

Shenango Twp 3

Statistics

	TOTAL	ELECTIO N DAY	MAIL VOTE	PROVISI ONAL
Registered Voters - Total	598			
Registered Voters - DEMOCRATIC	237			
Registered Voters - REPUBLICAN	279			
Registered Voters - NONPARTISAN	82			
Ballots Cast - Total	160	135	25	0
Ballots Cast - DEMOCRATIC	62	43	19	0
Ballots Cast - REPUBLICAN	98	92	6	0
Ballots Cast - NONPARTISAN	0	0	0	0
Ballots Cast - Blank	0	0	0	0
Voter Turnout - Total	26.76%			
Voter Turnout - DEMOCRATIC	26.16%			
Voter Turnout - REPUBLICAN	35.13%			
Voter Turnout - NONPARTISAN	0.00%			

DEM UNITED STATES SENATOR

Vote For 1

	TOTAL	VOTE %		ELECTIO N DAY	MAIL VOTE	PROVISI ONAL
ALEX KHALIL	3	5.17%	<div><div></div></div>	3	0	0
CONOR LAMB	17	29.31%	<div><div></div></div>	9	8	0
MALCOLM KENYATTA	1	1.72%	<div><div></div></div>	1	0	0
JOHN FETTERMAN	35	60.34%	<div><div></div></div>	24	11	0
Write-In Totals	2	3.45%	<div><div></div></div>	2	0	0
Total Votes Cast	58	100.00%	<div><div></div></div>	39	19	0
Overvotes	0			0	0	0
Undervotes	4			4	0	0

DEM GOVERNOR

Vote For 1

	TOTAL	VOTE %		ELECTIO N DAY	MAIL VOTE	PROVISI ONAL
JOSH SHAPIRO	55	96.49%	<div><div></div></div>	37	18	0
Write-In Totals	2	3.51%	<div><div></div></div>	2	0	0
Total Votes Cast	57	100.00%	<div><div></div></div>	39	18	0
Overvotes	0			0	0	0
Undervotes	5			4	1	0

DEM LIEUTENANT GOVERNOR

Vote For 1

	TOTAL	VOTE %		ELECTIO N DAY	MAIL VOTE	PROVISI ONAL
AUSTIN DAVIS	40	72.73%	<div><div></div></div>	28	12	0
RAY SOSA	2	3.64%	<div><div></div></div>	2	0	0
BRIAN SIMS	10	18.18%	<div><div></div></div>	6	4	0
Write-In Totals	3	5.45%	<div><div></div></div>	2	1	0
Total Votes Cast	55	100.00%	<div><div></div></div>	38	17	0
Overvotes	0			0	0	0
Undervotes	7			5	2	0

Shenango Twp 3

DEM REPRESENTATIVE IN CONGRESS 16TH DISTRICT

Vote For 1

	TOTAL	VOTE %	ELECTIO N DAY	MAIL VOTE	PROVISI ONAL
DAN PASTORE	11	18.97% <div><div></div></div>	6	5	0
RICK TELESZ	45	77.59% <div><div></div></div>	32	13	0
Write-In Totals	2	3.45% <div><div></div></div>	2	0	0
Total Votes Cast	58	100.00% <div><div></div></div>	40	18	0
Overvotes	0		0	0	0
Undervotes	4		3	1	0

DEM SENATOR IN THE GENERAL ASSEMBLY 50TH DISTRICT

Vote For 1

	TOTAL	VOTE %	ELECTIO N DAY	MAIL VOTE	PROVISI ONAL
RIANNA CZECH	49	98.00% <div><div></div></div>	34	15	0
Write-In Totals	1	2.00% <div><div></div></div>	1	0	0
Total Votes Cast	50	100.00% <div><div></div></div>	35	15	0
Overvotes	0		0	0	0
Undervotes	12		8	4	0

DEM REPRESENTATIVE IN THE GENERAL ASSEMBLY 9TH DISTRICT

Vote For 1

	TOTAL	VOTE %	ELECTIO N DAY	MAIL VOTE	PROVISI ONAL
CHRIS SAINATO	54	94.74% <div><div></div></div>	38	16	0
Write-In Totals	3	5.26% <div><div></div></div>	3	0	0
Total Votes Cast	57	100.00% <div><div></div></div>	41	16	0
Overvotes	0		0	0	0
Undervotes	5		2	3	0

DEM MEMBER OF DEMOCRATIC STATE COMMITTEE

Vote For 2

	TOTAL	VOTE %	ELECTIO N DAY	MAIL VOTE	PROVISI ONAL
MIRA LOU THOMPSON	49	94.23% <div><div></div></div>	35	14	0
Write-In Totals	3	5.77% <div><div></div></div>	3	0	0
Total Votes Cast	52	100.00% <div><div></div></div>	38	14	0
Overvotes	0		0	0	0
Undervotes	72		48	24	0

DEM MEMBER OF DEMOCRATIC COUNTY COMMITTEE - MALE Shenango Twp 3

Vote For 1

	TOTAL	VOTE %	ELECTIO N DAY	MAIL VOTE	PROVISI ONAL
Write-In Totals	4	100.00% <div><div></div></div>	3	1	0
Total Votes Cast	4	100.00% <div><div></div></div>	3	1	0
Overvotes	0		0	0	0
Undervotes	58		40	18	0

Shenango Twp 3

DEM MEMBER OF DEMOCRATIC COUNTY COMMITTEE - FEMALE Shenango Twp 3

Vote For 1

	TOTAL	VOTE %		ELECTIO N DAY	MAIL VOTE	PROVISI ONAL
Write-In Totals	6	100.00%	<div><div></div></div>	6	0	0
Total Votes Cast	6	100.00%	<div><div></div></div>	6	0	0
Overvotes	0			0	0	0
Undervotes	56			37	19	0

REP UNITED STATES SENATOR

Vote For 1

	TOTAL	VOTE %		ELECTIO N DAY	MAIL VOTE	PROVISI ONAL
KATHY BARNETTE	18	18.56%	<div><div></div></div>	17	1	0
MEHMET OZ	26	26.80%	<div><div></div></div>	23	3	0
GEORGE BOCHETTO	1	1.03%	<div><div></div></div>	1	0	0
JEFF BARTOS	4	4.12%	<div><div></div></div>	3	1	0
DAVE MCCORMICK	39	40.21%	<div><div></div></div>	38	1	0
SEAN GALE	1	1.03%	<div><div></div></div>	1	0	0
CARLA SANDS	8	8.25%	<div><div></div></div>	8	0	0
Write-In Totals	0	0.00%	<div><div></div></div>	0	0	0
Total Votes Cast	97	100.00%	<div><div></div></div>	91	6	0
Overvotes	0			0	0	0
Undervotes	1			1	0	0

REP GOVERNOR

Vote For 1

	TOTAL	VOTE %		ELECTIO N DAY	MAIL VOTE	PROVISI ONAL
LOU BARLETTA	7	7.14%	<div><div></div></div>	7	0	0
DOUGLAS V MASTRIANO	46	46.94%	<div><div></div></div>	46	0	0
NCHE ZAMA	1	1.02%	<div><div></div></div>	0	1	0
DAVE WHITE	12	12.24%	<div><div></div></div>	12	0	0
MELISSA HART	10	10.20%	<div><div></div></div>	8	2	0
BILL MCSWAIN	21	21.43%	<div><div></div></div>	18	3	0
CHARLIE GEROW	0	0.00%	<div><div></div></div>	0	0	0
JOE GALE	0	0.00%	<div><div></div></div>	0	0	0
JAKE CORMAN	1	1.02%	<div><div></div></div>	1	0	0
Write-In Totals	0	0.00%	<div><div></div></div>	0	0	0
Total Votes Cast	98	100.00%	<div><div></div></div>	92	6	0
Overvotes	0			0	0	0
Undervotes	0			0	0	0

Shenango Twp 3

REP LIEUTENANT GOVERNOR

Vote For 1

	TOTAL	VOTE %		ELECTIO N DAY	MAIL VOTE	PROVISI ONAL
CLARICE SCHILLINGER	3	3.09%	<div><div></div></div>	3	0	0
JAMES EARL JONES	3	3.09%	<div><div></div></div>	3	0	0
RICK SACCONI	14	14.43%	<div><div></div></div>	14	0	0
JOHN BROWN	1	1.03%	<div><div></div></div>	1	0	0
CHRIS FRYE	49	50.52%	<div><div></div></div>	46	3	0
JEFF COLEMAN	0	0.00%	<div><div></div></div>	0	0	0
RUSS DIAMOND	4	4.12%	<div><div></div></div>	4	0	0
CARRIE LEWIS DELROSSO	18	18.56%	<div><div></div></div>	15	3	0
TEDDY DANIELS	5	5.15%	<div><div></div></div>	5	0	0
Write-In Totals	0	0.00%	<div><div></div></div>	0	0	0
Total Votes Cast	97	100.00%	<div><div></div></div>	91	6	0
Overvotes	0			0	0	0
Undervotes	1			1	0	0

REP REPRESENTATIVE IN CONGRESS 16TH DISTRICT

Vote For 1

	TOTAL	VOTE %		ELECTIO N DAY	MAIL VOTE	PROVISI ONAL
MIKE KELLY	89	100.00%	<div><div></div></div>	83	6	0
Write-In Totals	0	0.00%	<div><div></div></div>	0	0	0
Total Votes Cast	89	100.00%	<div><div></div></div>	83	6	0
Overvotes	0			0	0	0
Undervotes	9			9	0	0

REP SENATOR IN THE GENERAL ASSEMBLY 50TH DISTRICT

Vote For 1

	TOTAL	VOTE %		ELECTIO N DAY	MAIL VOTE	PROVISI ONAL
MICHELE BROOKS	85	98.84%	<div><div></div></div>	80	5	0
Write-In Totals	1	1.16%	<div><div></div></div>	0	1	0
Total Votes Cast	86	100.00%	<div><div></div></div>	80	6	0
Overvotes	0			0	0	0
Undervotes	12			12	0	0

REP REPRESENTATIVE IN THE GENERAL ASSEMBLY 9TH DISTRICT

Vote For 1

	TOTAL	VOTE %		ELECTIO N DAY	MAIL VOTE	PROVISI ONAL
DARRYL AUDIA	19	19.59%	<div><div></div></div>	17	2	0
NICK KERIN	40	41.24%	<div><div></div></div>	38	2	0
MARLA GALLO BROWN	38	39.18%	<div><div></div></div>	37	1	0
Write-In Totals	0	0.00%	<div><div></div></div>	0	0	0
Total Votes Cast	97	100.00%	<div><div></div></div>	92	5	0
Overvotes	0			0	0	0
Undervotes	1			0	1	0

Shenango Twp 3

REP MEMBER OF REPUBLICAN STATE COMMITTEE

Vote For 2

	TOTAL	VOTE %		ELECTIO N DAY	MAIL VOTE	PROVISI ONAL
SHERRY J PATTON	42	26.58%	<div><div></div></div>	39	3	0
JEANIE STEELE	37	23.42%	<div><div></div></div>	35	2	0
DALE TURNER	78	49.37%	<div><div></div></div>	73	5	0
Write-In Totals	1	0.63%	<div><div></div></div>	1	0	0
Total Votes Cast	158	100.00%	<div><div></div></div>	148	10	0
Overvotes	0			0	0	0
Undervotes	38			36	2	0

Shenango Twp 4

Statistics

	TOTAL	ELECTIO N DAY	MAIL VOTE	PROVISI ONAL
Registered Voters - Total	617			
Registered Voters - DEMOCRATIC	198			
Registered Voters - REPUBLICAN	342			
Registered Voters - NONPARTISAN	77			
Ballots Cast - Total	246	209	36	1
Ballots Cast - DEMOCRATIC	86	61	25	0
Ballots Cast - REPUBLICAN	160	148	11	1
Ballots Cast - NONPARTISAN	0	0	0	0
Ballots Cast - Blank	0	0	0	0
Voter Turnout - Total	39.87%			
Voter Turnout - DEMOCRATIC	43.43%			
Voter Turnout - REPUBLICAN	46.78%			
Voter Turnout - NONPARTISAN	0.00%			

DEM UNITED STATES SENATOR

Vote For 1

	TOTAL	VOTE %	ELECTIO N DAY	MAIL VOTE	PROVISI ONAL
ALEX KHALIL	1	1.20% <div><div></div></div>	1	0	0
CONOR LAMB	27	32.53% <div><div></div></div>	17	10	0
MALCOLM KENYATTA	2	2.41% <div><div></div></div>	1	1	0
JOHN FETTERMAN	52	62.65% <div><div></div></div>	38	14	0
Write-In Totals	1	1.20% <div><div></div></div>	1	0	0
Total Votes Cast	83	100.00% <div><div></div></div>	58	25	0
Overvotes	0		0	0	0
Undervotes	3		3	0	0

DEM GOVERNOR

Vote For 1

	TOTAL	VOTE %	ELECTIO N DAY	MAIL VOTE	PROVISI ONAL
JOSH SHAPIRO	79	96.34% <div><div></div></div>	55	24	0
Write-In Totals	3	3.66% <div><div></div></div>	2	1	0
Total Votes Cast	82	100.00% <div><div></div></div>	57	25	0
Overvotes	0		0	0	0
Undervotes	4		4	0	0

DEM LIEUTENANT GOVERNOR

Vote For 1

	TOTAL	VOTE %	ELECTIO N DAY	MAIL VOTE	PROVISI ONAL
AUSTIN DAVIS	57	69.51% <div><div></div></div>	40	17	0
RAY SOSA	6	7.32% <div><div></div></div>	5	1	0
BRIAN SIMS	17	20.73% <div><div></div></div>	10	7	0
Write-In Totals	2	2.44% <div><div></div></div>	2	0	0
Total Votes Cast	82	100.00% <div><div></div></div>	57	25	0
Overvotes	0		0	0	0
Undervotes	4		4	0	0

Shenango Twp 4

DEM REPRESENTATIVE IN CONGRESS 16TH DISTRICT

Vote For 1

	TOTAL	VOTE %		ELECTIO N DAY	MAIL VOTE	PROVISI ONAL
DAN PASTORE	19	23.17%	<div><div></div></div>	10	9	0
RICK TELESZ	62	75.61%	<div><div></div></div>	46	16	0
Write-In Totals	1	1.22%	<div><div></div></div>	1	0	0
Total Votes Cast	82	100.00%	<div><div></div></div>	57	25	0
Overvotes	0			0	0	0
Undervotes	4			4	0	0

DEM SENATOR IN THE GENERAL ASSEMBLY 50TH DISTRICT

Vote For 1

	TOTAL	VOTE %		ELECTIO N DAY	MAIL VOTE	PROVISI ONAL
RIANNA CZECH	74	97.37%	<div><div></div></div>	51	23	0
Write-In Totals	2	2.63%	<div><div></div></div>	2	0	0
Total Votes Cast	76	100.00%	<div><div></div></div>	53	23	0
Overvotes	0			0	0	0
Undervotes	10			8	2	0

DEM REPRESENTATIVE IN THE GENERAL ASSEMBLY 9TH DISTRICT

Vote For 1

	TOTAL	VOTE %		ELECTIO N DAY	MAIL VOTE	PROVISI ONAL
CHRIS SAINATO	81	97.59%	<div><div></div></div>	57	24	0
Write-In Totals	2	2.41%	<div><div></div></div>	2	0	0
Total Votes Cast	83	100.00%	<div><div></div></div>	59	24	0
Overvotes	0			0	0	0
Undervotes	3			2	1	0

DEM MEMBER OF DEMOCRATIC STATE COMMITTEE

Vote For 2

	TOTAL	VOTE %		ELECTIO N DAY	MAIL VOTE	PROVISI ONAL
MIRA LOU THOMPSON	76	93.83%	<div><div></div></div>	52	24	0
Write-In Totals	5	6.17%	<div><div></div></div>	3	2	0
Total Votes Cast	81	100.00%	<div><div></div></div>	55	26	0
Overvotes	0			0	0	0
Undervotes	91			67	24	0

DEM MEMBER OF DEMOCRATIC COUNTY COMMITTEE - MALE Shenango Twp 4

Vote For 1

	TOTAL	VOTE %		ELECTIO N DAY	MAIL VOTE	PROVISI ONAL
Write-In Totals	11	100.00%	<div><div></div></div>	7	4	0
Total Votes Cast	11	100.00%	<div><div></div></div>	7	4	0
Overvotes	0			0	0	0
Undervotes	75			54	21	0

Shenango Twp 4

DEM MEMBER OF DEMOCRATIC COUNTY COMMITTEE - FEMALE Shenango Twp 4

Vote For 1

	TOTAL	VOTE %		ELECTIO N DAY	MAIL VOTE	PROVISI ONAL
Write-In Totals	10	100.00%	<div><div></div></div>	5	5	0
Total Votes Cast	10	100.00%	<div><div></div></div>	5	5	0
Overvotes	0			0	0	0
Undervotes	76			56	20	0

REP UNITED STATES SENATOR

Vote For 1

	TOTAL	VOTE %		ELECTIO N DAY	MAIL VOTE	PROVISI ONAL
KATHY BARNETTE	35	22.01%	<div><div></div></div>	32	3	0
MEHMET OZ	53	33.33%	<div><div></div></div>	52	1	0
GEORGE BOCHETTO	1	0.63%	<div><div></div></div>	1	0	0
JEFF BARTOS	4	2.52%	<div><div></div></div>	3	1	0
DAVE MCCORMICK	56	35.22%	<div><div></div></div>	49	6	1
SEAN GALE	1	0.63%	<div><div></div></div>	1	0	0
CARLA SANDS	9	5.66%	<div><div></div></div>	9	0	0
Write-In Totals	0	0.00%	<div><div></div></div>	0	0	0
Total Votes Cast	159	100.00%	<div><div></div></div>	147	11	1
Overvotes	0			0	0	0
Undervotes	1			1	0	0

REP GOVERNOR

Vote For 1

	TOTAL	VOTE %		ELECTIO N DAY	MAIL VOTE	PROVISI ONAL
LOU BARLETTA	7	4.43%	<div><div></div></div>	7	0	0
DOUGLAS V MASTRIANO	83	52.53%	<div><div></div></div>	81	2	0
NCHE ZAMA	0	0.00%	<div><div></div></div>	0	0	0
DAVE WHITE	10	6.33%	<div><div></div></div>	8	2	0
MELISSA HART	20	12.66%	<div><div></div></div>	15	5	0
BILL MCSWAIN	31	19.62%	<div><div></div></div>	30	0	1
CHARLIE GEROW	2	1.27%	<div><div></div></div>	0	2	0
JOE GALE	0	0.00%	<div><div></div></div>	0	0	0
JAKE CORMAN	4	2.53%	<div><div></div></div>	4	0	0
Write-In Totals	1	0.63%	<div><div></div></div>	1	0	0
Total Votes Cast	158	100.00%	<div><div></div></div>	146	11	1
Overvotes	0			0	0	0
Undervotes	2			2	0	0

Shenango Twp 4

REP LIEUTENANT GOVERNOR

Vote For 1

	TOTAL	VOTE %		ELECTIO N DAY	MAIL VOTE	PROVISI ONAL
CLARICE SCHILLINGER	1	0.65%	<div><div></div></div>	1	0	0
JAMES EARL JONES	3	1.94%	<div><div></div></div>	3	0	0
RICK SACCONI	22	14.19%	<div><div></div></div>	20	1	1
JOHN BROWN	0	0.00%	<div><div></div></div>	0	0	0
CHRIS FRYE	87	56.13%	<div><div></div></div>	78	9	0
JEFF COLEMAN	3	1.94%	<div><div></div></div>	3	0	0
RUSS DIAMOND	1	0.65%	<div><div></div></div>	1	0	0
CARRIE LEWIS DELROSSO	32	20.65%	<div><div></div></div>	31	1	0
TEDDY DANIELS	6	3.87%	<div><div></div></div>	6	0	0
Write-In Totals	0	0.00%	<div><div></div></div>	0	0	0
Total Votes Cast	155	100.00%	<div><div></div></div>	143	11	1
Overvotes	0			0	0	0
Undervotes	5			5	0	0

REP REPRESENTATIVE IN CONGRESS 16TH DISTRICT

Vote For 1

	TOTAL	VOTE %		ELECTIO N DAY	MAIL VOTE	PROVISI ONAL
MIKE KELLY	149	99.33%	<div><div></div></div>	139	9	1
Write-In Totals	1	0.67%	<div><div></div></div>	1	0	0
Total Votes Cast	150	100.00%	<div><div></div></div>	140	9	1
Overvotes	0			0	0	0
Undervotes	10			8	2	0

REP SENATOR IN THE GENERAL ASSEMBLY 50TH DISTRICT

Vote For 1

	TOTAL	VOTE %		ELECTIO N DAY	MAIL VOTE	PROVISI ONAL
MICHELE BROOKS	134	100.00%	<div><div></div></div>	125	8	1
Write-In Totals	0	0.00%	<div><div></div></div>	0	0	0
Total Votes Cast	134	100.00%	<div><div></div></div>	125	8	1
Overvotes	0			0	0	0
Undervotes	26			23	3	0

REP REPRESENTATIVE IN THE GENERAL ASSEMBLY 9TH DISTRICT

Vote For 1

	TOTAL	VOTE %		ELECTIO N DAY	MAIL VOTE	PROVISI ONAL
DARRYL AUDIA	35	22.73%	<div><div></div></div>	31	4	0
NICK KERIN	54	35.06%	<div><div></div></div>	50	4	0
MARLA GALLO BROWN	63	40.91%	<div><div></div></div>	60	2	1
Write-In Totals	2	1.30%	<div><div></div></div>	1	1	0
Total Votes Cast	154	100.00%	<div><div></div></div>	142	11	1
Overvotes	0			0	0	0
Undervotes	6			6	0	0

Shenango Twp 4

REP MEMBER OF REPUBLICAN STATE COMMITTEE

Vote For 2

	TOTAL	VOTE %		ELECTIO N DAY	MAIL VOTE	PROVISI ONAL
SHERRY J PATTON	38	16.10%	<div><div></div></div>	37	1	0
JEANIE STEELE	82	34.75%	<div><div></div></div>	73	8	1
DALE TURNER	116	49.15%	<div><div></div></div>	109	6	1
Write-In Totals	0	0.00%	<div><div></div></div>	0	0	0
Total Votes Cast	236	100.00%	<div><div></div></div>	219	15	2
Overvotes	0			0	0	0
Undervotes	84			77	7	0

Shenango Twp 5

Statistics

	TOTAL	ELECTIO N DAY	MAIL VOTE	PROVISI ONAL
Registered Voters - Total	966			
Registered Voters - DEMOCRATIC	376			
Registered Voters - REPUBLICAN	502			
Registered Voters - NONPARTISAN	88			
Ballots Cast - Total	389	293	93	3
Ballots Cast - DEMOCRATIC	168	94	74	0
Ballots Cast - REPUBLICAN	221	199	19	3
Ballots Cast - NONPARTISAN	0	0	0	0
Ballots Cast - Blank	1	1	0	0
Voter Turnout - Total	40.27%			
Voter Turnout - DEMOCRATIC	44.68%			
Voter Turnout - REPUBLICAN	44.02%			
Voter Turnout - NONPARTISAN	0.00%			

DEM UNITED STATES SENATOR

Vote For 1

	TOTAL	VOTE %		ELECTIO N DAY	MAIL VOTE	PROVISI ONAL
ALEX KHALIL	3	1.81%	<div><div></div></div>	3	0	0
CONOR LAMB	68	40.96%	<div><div></div></div>	41	27	0
MALCOLM KENYATTA	3	1.81%	<div><div></div></div>	3	0	0
JOHN FETTERMAN	86	51.81%	<div><div></div></div>	40	46	0
Write-In Totals	6	3.61%	<div><div></div></div>	6	0	0
Total Votes Cast	166	100.00%	<div><div></div></div>	93	73	0
Overvotes	0			0	0	0
Undervotes	2			1	1	0

DEM GOVERNOR

Vote For 1

	TOTAL	VOTE %		ELECTIO N DAY	MAIL VOTE	PROVISI ONAL
JOSH SHAPIRO	152	95.60%	<div><div></div></div>	80	72	0
Write-In Totals	7	4.40%	<div><div></div></div>	7	0	0
Total Votes Cast	159	100.00%	<div><div></div></div>	87	72	0
Overvotes	0			0	0	0
Undervotes	9			7	2	0

DEM LIEUTENANT GOVERNOR

Vote For 1

	TOTAL	VOTE %		ELECTIO N DAY	MAIL VOTE	PROVISI ONAL
AUSTIN DAVIS	121	78.57%	<div><div></div></div>	62	59	0
RAY SOSA	10	6.49%	<div><div></div></div>	7	3	0
BRIAN SIMS	16	10.39%	<div><div></div></div>	11	5	0
Write-In Totals	7	4.55%	<div><div></div></div>	7	0	0
Total Votes Cast	154	100.00%	<div><div></div></div>	87	67	0
Overvotes	0			0	0	0
Undervotes	14			7	7	0

Shenango Twp 5

DEM REPRESENTATIVE IN CONGRESS 16TH DISTRICT

Vote For 1

	TOTAL	VOTE %	ELECTIO N DAY	MAIL VOTE	PROVISI ONAL
DAN PASTORE	13	7.98% <div><div></div></div>	8	5	0
RICK TELESZ	143	87.73% <div><div></div></div>	78	65	0
Write-In Totals	7	4.29% <div><div></div></div>	6	1	0
Total Votes Cast	163	100.00% <div><div></div></div>	92	71	0
Overvotes	0		0	0	0
Undervotes	5		2	3	0

DEM SENATOR IN THE GENERAL ASSEMBLY 50TH DISTRICT

Vote For 1

	TOTAL	VOTE %	ELECTIO N DAY	MAIL VOTE	PROVISI ONAL
RIANNA CZECH	132	96.35% <div><div></div></div>	73	59	0
Write-In Totals	5	3.65% <div><div></div></div>	4	1	0
Total Votes Cast	137	100.00% <div><div></div></div>	77	60	0
Overvotes	0		0	0	0
Undervotes	31		17	14	0

DEM REPRESENTATIVE IN THE GENERAL ASSEMBLY 9TH DISTRICT

Vote For 1

	TOTAL	VOTE %	ELECTIO N DAY	MAIL VOTE	PROVISI ONAL
CHRIS SAINATO	150	96.77% <div><div></div></div>	81	69	0
Write-In Totals	5	3.23% <div><div></div></div>	4	1	0
Total Votes Cast	155	100.00% <div><div></div></div>	85	70	0
Overvotes	0		0	0	0
Undervotes	13		9	4	0

DEM MEMBER OF DEMOCRATIC STATE COMMITTEE

Vote For 2

	TOTAL	VOTE %	ELECTIO N DAY	MAIL VOTE	PROVISI ONAL
MIRA LOU THOMPSON	138	93.24% <div><div></div></div>	76	62	0
Write-In Totals	10	6.76% <div><div></div></div>	7	3	0
Total Votes Cast	148	100.00% <div><div></div></div>	83	65	0
Overvotes	0		0	0	0
Undervotes	188		105	83	0

DEM MEMBER OF DEMOCRATIC COUNTY COMMITTEE - MALE Shenango Twp 5

Vote For 1

	TOTAL	VOTE %	ELECTIO N DAY	MAIL VOTE	PROVISI ONAL
TIMOTHY P BUCK	143	98.62% <div><div></div></div>	76	67	0
Write-In Totals	2	1.38% <div><div></div></div>	2	0	0
Total Votes Cast	145	100.00% <div><div></div></div>	78	67	0
Overvotes	0		0	0	0
Undervotes	23		16	7	0

Shenango Twp 5

DEM MEMBER OF DEMOCRATIC COUNTY COMMITTEE - FEMALE Shenango Twp 5

Vote For 1

	TOTAL	VOTE %		ELECTIO N DAY	MAIL VOTE	PROVISI ONAL
JULIANN G MANGINO	141	100.00%	<div><div></div></div>	77	64	0
Write-In Totals	0	0.00%	<div><div></div></div>	0	0	0
Total Votes Cast	141	100.00%	<div><div></div></div>	77	64	0
Overvotes	0			0	0	0
Undervotes	27			17	10	0

REP UNITED STATES SENATOR

Vote For 1

	TOTAL	VOTE %		ELECTIO N DAY	MAIL VOTE	PROVISI ONAL
KATHY BARNETTE	51	23.39%	<div><div></div></div>	48	2	1
MEHMET OZ	58	26.61%	<div><div></div></div>	52	4	2
GEORGE BOCHETTO	0	0.00%	<div><div></div></div>	0	0	0
JEFF BARTOS	7	3.21%	<div><div></div></div>	6	1	0
DAVE MCCORMICK	80	36.70%	<div><div></div></div>	72	8	0
SEAN GALE	1	0.46%	<div><div></div></div>	1	0	0
CARLA SANDS	20	9.17%	<div><div></div></div>	16	4	0
Write-In Totals	1	0.46%	<div><div></div></div>	1	0	0
Total Votes Cast	218	100.00%	<div><div></div></div>	196	19	3
Overvotes	0			0	0	0
Undervotes	3			3	0	0

REP GOVERNOR

Vote For 1

	TOTAL	VOTE %		ELECTIO N DAY	MAIL VOTE	PROVISI ONAL
LOU BARLETTA	25	11.47%	<div><div></div></div>	24	1	0
DOUGLAS V MASTRIANO	108	49.54%	<div><div></div></div>	102	3	3
NCHE ZAMA	1	0.46%	<div><div></div></div>	1	0	0
DAVE WHITE	24	11.01%	<div><div></div></div>	16	8	0
MELISSA HART	19	8.72%	<div><div></div></div>	15	4	0
BILL MCSWAIN	34	15.60%	<div><div></div></div>	32	2	0
CHARLIE GEROW	3	1.38%	<div><div></div></div>	3	0	0
JOE GALE	2	0.92%	<div><div></div></div>	1	1	0
JAKE CORMAN	1	0.46%	<div><div></div></div>	1	0	0
Write-In Totals	1	0.46%	<div><div></div></div>	1	0	0
Total Votes Cast	218	100.00%	<div><div></div></div>	196	19	3
Overvotes	0			0	0	0
Undervotes	3			3	0	0

Shenango Twp 5

REP LIEUTENANT GOVERNOR

Vote For 1

	TOTAL	VOTE %	ELECTIO N DAY	MAIL VOTE	PROVISI ONAL
CLARICE SCHILLINGER	5	2.40% <div><div></div></div>	4	1	0
JAMES EARL JONES	5	2.40% <div><div></div></div>	5	0	0
RICK SACCONI	20	9.62% <div><div></div></div>	19	1	0
JOHN BROWN	4	1.92% <div><div></div></div>	4	0	0
CHRIS FRYE	102	49.04% <div><div></div></div>	91	8	3
JEFF COLEMAN	3	1.44% <div><div></div></div>	2	1	0
RUSS DIAMOND	6	2.88% <div><div></div></div>	6	0	0
CARRIE LEWIS DELROSSO	46	22.12% <div><div></div></div>	38	8	0
TEDDY DANIELS	16	7.69% <div><div></div></div>	16	0	0
Write-In Totals	1	0.48% <div><div></div></div>	1	0	0
Total Votes Cast	208	100.00% <div><div></div></div>	186	19	3
Overvotes	1		1	0	0
Undervotes	12		12	0	0

REP REPRESENTATIVE IN CONGRESS 16TH DISTRICT

Vote For 1

	TOTAL	VOTE %	ELECTIO N DAY	MAIL VOTE	PROVISI ONAL
MIKE KELLY	197	99.49% <div><div></div></div>	178	16	3
Write-In Totals	1	0.51% <div><div></div></div>	1	0	0
Total Votes Cast	198	100.00% <div><div></div></div>	179	16	3
Overvotes	0		0	0	0
Undervotes	23		20	3	0

REP SENATOR IN THE GENERAL ASSEMBLY 50TH DISTRICT

Vote For 1

	TOTAL	VOTE %	ELECTIO N DAY	MAIL VOTE	PROVISI ONAL
MICHELE BROOKS	186	97.89% <div><div></div></div>	167	17	2
Write-In Totals	4	2.11% <div><div></div></div>	4	0	0
Total Votes Cast	190	100.00% <div><div></div></div>	171	17	2
Overvotes	0		0	0	0
Undervotes	31		28	2	1

REP REPRESENTATIVE IN THE GENERAL ASSEMBLY 9TH DISTRICT

Vote For 1

	TOTAL	VOTE %	ELECTIO N DAY	MAIL VOTE	PROVISI ONAL
DARRYL AUDIA	55	26.19% <div><div></div></div>	48	5	2
NICK KERIN	58	27.62% <div><div></div></div>	56	2	0
MARLA GALLO BROWN	96	45.71% <div><div></div></div>	85	11	0
Write-In Totals	1	0.48% <div><div></div></div>	1	0	0
Total Votes Cast	210	100.00% <div><div></div></div>	190	18	2
Overvotes	0		0	0	0
Undervotes	11		9	1	1

Shenango Twp 5

REP MEMBER OF REPUBLICAN STATE COMMITTEE

Vote For 2

	TOTAL	VOTE %		ELECTIO N DAY	MAIL VOTE	PROVISI ONAL
SHERRY J PATTON	55	16.62%	<div><div></div></div>	52	2	1
JEANIE STEELE	118	35.65%	<div><div></div></div>	104	14	0
DALE TURNER	158	47.73%	<div><div></div></div>	141	14	3
Write-In Totals	0	0.00%	<div><div></div></div>	0	0	0
Total Votes Cast	331	100.00%	<div><div></div></div>	297	30	4
Overvotes	0			0	0	0
Undervotes	111			101	8	2

Shenango Twp 6

Statistics

	TOTAL	ELECTIO N DAY	MAIL VOTE	PROVISI ONAL
Registered Voters - Total	887			
Registered Voters - DEMOCRATIC	350			
Registered Voters - REPUBLICAN	452			
Registered Voters - NONPARTISAN	85			
Ballots Cast - Total	314	228	86	0
Ballots Cast - DEMOCRATIC	132	72	60	0
Ballots Cast - REPUBLICAN	182	156	26	0
Ballots Cast - NONPARTISAN	0	0	0	0
Ballots Cast - Blank	0	0	0	0
Voter Turnout - Total	35.40%			
Voter Turnout - DEMOCRATIC	37.71%			
Voter Turnout - REPUBLICAN	40.27%			
Voter Turnout - NONPARTISAN	0.00%			

DEM UNITED STATES SENATOR

Vote For 1

	TOTAL	VOTE %		ELECTIO N DAY	MAIL VOTE	PROVISI ONAL
ALEX KHALIL	1	0.78%	<div><div></div></div>	1	0	0
CONOR LAMB	61	47.29%	<div><div></div></div>	25	36	0
MALCOLM KENYATTA	4	3.10%	<div><div></div></div>	3	1	0
JOHN FETTERMAN	60	46.51%	<div><div></div></div>	39	21	0
Write-In Totals	3	2.33%	<div><div></div></div>	3	0	0
Total Votes Cast	129	100.00%	<div><div></div></div>	71	58	0
Overvotes	0			0	0	0
Undervotes	3			1	2	0

DEM GOVERNOR

Vote For 1

	TOTAL	VOTE %		ELECTIO N DAY	MAIL VOTE	PROVISI ONAL
JOSH SHAPIRO	125	98.43%	<div><div></div></div>	66	59	0
Write-In Totals	2	1.57%	<div><div></div></div>	2	0	0
Total Votes Cast	127	100.00%	<div><div></div></div>	68	59	0
Overvotes	0			0	0	0
Undervotes	5			4	1	0

DEM LIEUTENANT GOVERNOR

Vote For 1

	TOTAL	VOTE %		ELECTIO N DAY	MAIL VOTE	PROVISI ONAL
AUSTIN DAVIS	105	84.68%	<div><div></div></div>	54	51	0
RAY SOSA	9	7.26%	<div><div></div></div>	8	1	0
BRIAN SIMS	9	7.26%	<div><div></div></div>	3	6	0
Write-In Totals	1	0.81%	<div><div></div></div>	1	0	0
Total Votes Cast	124	100.00%	<div><div></div></div>	66	58	0
Overvotes	0			0	0	0
Undervotes	8			6	2	0

Shenango Twp 6

DEM REPRESENTATIVE IN CONGRESS 16TH DISTRICT

Vote For 1

	TOTAL	VOTE %		ELECTIO N DAY	MAIL VOTE	PROVISI ONAL
DAN PASTORE	22	17.74%	<div><div></div></div>	12	10	0
RICK TELESZ	102	82.26%	<div><div></div></div>	55	47	0
Write-In Totals	0	0.00%	<div><div></div></div>	0	0	0
Total Votes Cast	124	100.00%	<div><div></div></div>	67	57	0
Overvotes	0			0	0	0
Undervotes	8			5	3	0

DEM SENATOR IN THE GENERAL ASSEMBLY 50TH DISTRICT

Vote For 1

	TOTAL	VOTE %		ELECTIO N DAY	MAIL VOTE	PROVISI ONAL
RIANNA CZECH	104	100.00%	<div><div></div></div>	56	48	0
Write-In Totals	0	0.00%	<div><div></div></div>	0	0	0
Total Votes Cast	104	100.00%	<div><div></div></div>	56	48	0
Overvotes	0			0	0	0
Undervotes	28			16	12	0

DEM REPRESENTATIVE IN THE GENERAL ASSEMBLY 9TH DISTRICT

Vote For 1

	TOTAL	VOTE %		ELECTIO N DAY	MAIL VOTE	PROVISI ONAL
CHRIS SAINATO	118	96.72%	<div><div></div></div>	61	57	0
Write-In Totals	4	3.28%	<div><div></div></div>	3	1	0
Total Votes Cast	122	100.00%	<div><div></div></div>	64	58	0
Overvotes	0			0	0	0
Undervotes	10			8	2	0

DEM MEMBER OF DEMOCRATIC STATE COMMITTEE

Vote For 2

	TOTAL	VOTE %		ELECTIO N DAY	MAIL VOTE	PROVISI ONAL
MIRA LOU THOMPSON	113	94.96%	<div><div></div></div>	59	54	0
Write-In Totals	6	5.04%	<div><div></div></div>	2	4	0
Total Votes Cast	119	100.00%	<div><div></div></div>	61	58	0
Overvotes	0			0	0	0
Undervotes	145			83	62	0

DEM MEMBER OF DEMOCRATIC COUNTY COMMITTEE - MALE Shenango Twp 6

Vote For 1

	TOTAL	VOTE %		ELECTIO N DAY	MAIL VOTE	PROVISI ONAL
Write-In Totals	11	100.00%	<div><div></div></div>	3	8	0
Total Votes Cast	11	100.00%	<div><div></div></div>	3	8	0
Overvotes	0			0	0	0
Undervotes	121			69	52	0

Shenango Twp 6

DEM MEMBER OF DEMOCRATIC COUNTY COMMITTEE - FEMALE Shenango Twp 6

Vote For 1

	TOTAL	VOTE %	ELECTIO N DAY	MAIL VOTE	PROVISI ONAL
Write-In Totals	7	100.00%	2	5	0
Total Votes Cast	7	100.00%	2	5	0
Overvotes	0		0	0	0
Undervotes	125		70	55	0

REP UNITED STATES SENATOR

Vote For 1

	TOTAL	VOTE %	ELECTIO N DAY	MAIL VOTE	PROVISI ONAL
KATHY BARNETTE	47	25.97%	41	6	0
MEHMET OZ	58	32.04%	49	9	0
GEORGE BOCHETTO	0	0.00%	0	0	0
JEFF BARTOS	7	3.87%	6	1	0
DAVE MCCORMICK	62	34.25%	56	6	0
SEAN GALE	1	0.55%	0	1	0
CARLA SANDS	5	2.76%	3	2	0
Write-In Totals	1	0.55%	0	1	0
Total Votes Cast	181	100.00%	155	26	0
Overvotes	0		0	0	0
Undervotes	2		1	1	0

REP GOVERNOR

Vote For 1

	TOTAL	VOTE %	ELECTIO N DAY	MAIL VOTE	PROVISI ONAL
LOU BARLETTA	20	11.17%	19	1	0
DOUGLAS V MASTRIANO	84	46.93%	77	7	0
NCHE ZAMA	0	0.00%	0	0	0
DAVE WHITE	7	3.91%	4	3	0
MELISSA HART	16	8.94%	13	3	0
BILL MCSWAIN	44	24.58%	35	9	0
CHARLIE GEROW	1	0.56%	1	0	0
JOE GALE	0	0.00%	0	0	0
JAKE CORMAN	4	2.23%	4	0	0
Write-In Totals	3	1.68%	1	2	0
Total Votes Cast	179	100.00%	154	25	0
Overvotes	0		0	0	0
Undervotes	3		2	1	0

Shenango Twp 6

REP LIEUTENANT GOVERNOR

Vote For 1

	TOTAL	VOTE %		ELECTIO N DAY	MAIL VOTE	PROVISI ONAL
CLARICE SCHILLINGER	6	3.41%	<div><div></div></div>	5	1	0
JAMES EARL JONES	2	1.14%	<div><div></div></div>	2	0	0
RICK SACCONI	16	9.09%	<div><div></div></div>	14	2	0
JOHN BROWN	1	0.57%	<div><div></div></div>	1	0	0
CHRIS FRYE	98	55.68%	<div><div></div></div>	81	17	0
JEFF COLEMAN	2	1.14%	<div><div></div></div>	2	0	0
RUSS DIAMOND	0	0.00%	<div><div></div></div>	0	0	0
CARRIE LEWIS DELROSSO	41	23.30%	<div><div></div></div>	37	4	0
TEDDY DANIELS	10	5.68%	<div><div></div></div>	10	0	0
Write-In Totals	0	0.00%	<div><div></div></div>	0	0	0
Total Votes Cast	176	100.00%	<div><div></div></div>	152	24	0
Overvotes	0			0	0	0
Undervotes	6			4	2	0

REP REPRESENTATIVE IN CONGRESS 16TH DISTRICT

Vote For 1

	TOTAL	VOTE %		ELECTIO N DAY	MAIL VOTE	PROVISI ONAL
MIKE KELLY	162	97.01%	<div><div></div></div>	142	20	0
Write-In Totals	5	2.99%	<div><div></div></div>	3	2	0
Total Votes Cast	167	100.00%	<div><div></div></div>	145	22	0
Overvotes	0			0	0	0
Undervotes	15			11	4	0

REP SENATOR IN THE GENERAL ASSEMBLY 50TH DISTRICT

Vote For 1

	TOTAL	VOTE %		ELECTIO N DAY	MAIL VOTE	PROVISI ONAL
MICHELE BROOKS	153	98.71%	<div><div></div></div>	133	20	0
Write-In Totals	2	1.29%	<div><div></div></div>	0	2	0
Total Votes Cast	155	100.00%	<div><div></div></div>	133	22	0
Overvotes	0			0	0	0
Undervotes	27			23	4	0

REP REPRESENTATIVE IN THE GENERAL ASSEMBLY 9TH DISTRICT

Vote For 1

	TOTAL	VOTE %		ELECTIO N DAY	MAIL VOTE	PROVISI ONAL
DARRYL AUDIA	45	25.71%	<div><div></div></div>	39	6	0
NICK KERIN	53	30.29%	<div><div></div></div>	49	4	0
MARLA GALLO BROWN	76	43.43%	<div><div></div></div>	63	13	0
Write-In Totals	1	0.57%	<div><div></div></div>	0	1	0
Total Votes Cast	175	100.00%	<div><div></div></div>	151	24	0
Overvotes	0			0	0	0
Undervotes	7			5	2	0

Shenango Twp 6

REP MEMBER OF REPUBLICAN STATE COMMITTEE

Vote For 2

	TOTAL	VOTE %		ELECTIO N DAY	MAIL VOTE	PROVISI ONAL
SHERRY J PATTON	70	24.65%	<div><div></div></div>	58	12	0
JEANIE STEELE	80	28.17%	<div><div></div></div>	70	10	0
DALE TURNER	132	46.48%	<div><div></div></div>	113	19	0
Write-In Totals	2	0.70%	<div><div></div></div>	2	0	0
Total Votes Cast	284	100.00%	<div><div></div></div>	243	41	0
Overvotes	0			0	0	0
Undervotes	80			69	11	0







Slippery Rock Twp 1

Statistics

	TOTAL	ELECTIO N DAY	MAIL VOTE	PROVISI ONAL
Registered Voters - Total	1,036			
Registered Voters - DEMOCRATIC	245			
Registered Voters - REPUBLICAN	680			
Registered Voters - NONPARTISAN	111			
Ballots Cast - Total	419	351	68	0
Ballots Cast - DEMOCRATIC	93	55	38	0
Ballots Cast - REPUBLICAN	326	296	30	0
Ballots Cast - NONPARTISAN	0	0	0	0
Ballots Cast - Blank	0	0	0	0
Voter Turnout - Total	40.44%			
Voter Turnout - DEMOCRATIC	37.96%			
Voter Turnout - REPUBLICAN	47.94%			
Voter Turnout - NONPARTISAN	0.00%			




DEM UNITED STATES SENATOR

Vote For 1

	TOTAL	VOTE %	ELECTIO N DAY	MAIL VOTE	PROVISI ONAL
ALEX KHALIL	3	3.26% 	2	1	0
CONOR LAMB	29	31.52% 	15	14	0
MALCOLM KENYATTA	1	1.09% 	1	0	0
JOHN FETTERMAN	55	59.78% 	33	22	0
Write-In Totals	4	4.35% 	4	0	0
Total Votes Cast	92	100.00% 	55	37	0
Overvotes	0		0	0	0
Undervotes	1		0	1	0






DEM GOVERNOR

Vote For 1

	TOTAL	VOTE %	ELECTIO N DAY	MAIL VOTE	PROVISI ONAL
JOSH SHAPIRO	85	95.51% 	48	37	0
Write-In Totals	4	4.49% 	4	0	0
Total Votes Cast	89	100.00% 	52	37	0
Overvotes	0		0	0	0
Undervotes	4		3	1	0

DEM LIEUTENANT GOVERNOR

Vote For 1

	TOTAL	VOTE %	ELECTIO N DAY	MAIL VOTE	PROVISI ONAL
AUSTIN DAVIS	67	77.91% 	34	33	0
RAY SOSA	6	6.98% 	5	1	0
BRIAN SIMS	9	10.47% 	8	1	0
Write-In Totals	4	4.65% 	4	0	0
Total Votes Cast	86	100.00% 	51	35	0
Overvotes	0		0	0	0
Undervotes	7		4	3	0

Slippery Rock Twp 1

DEM REPRESENTATIVE IN CONGRESS 16TH DISTRICT

Vote For 1

	TOTAL	VOTE %		ELECTIO N DAY	MAIL VOTE	PROVISI ONAL
DAN PASTORE	14	15.38%	<div><div></div></div>	9	5	0
RICK TELESZ	72	79.12%	<div><div></div></div>	39	33	0
Write-In Totals	5	5.49%	<div><div></div></div>	5	0	0
Total Votes Cast	91	100.00%	<div><div></div></div>	53	38	0
Overvotes	0			0	0	0
Undervotes	2			2	0	0

DEM SENATOR IN THE GENERAL ASSEMBLY 50TH DISTRICT

Vote For 1

	TOTAL	VOTE %		ELECTIO N DAY	MAIL VOTE	PROVISI ONAL
RIANNA CZECH	76	96.20%	<div><div></div></div>	42	34	0
Write-In Totals	3	3.80%	<div><div></div></div>	3	0	0
Total Votes Cast	79	100.00%	<div><div></div></div>	45	34	0
Overvotes	0			0	0	0
Undervotes	14			10	4	0

DEM REPRESENTATIVE IN THE GENERAL ASSEMBLY 8TH DISTRICT

Vote For 1

	TOTAL	VOTE %		ELECTIO N DAY	MAIL VOTE	PROVISI ONAL
Write-In Totals	13	100.00%	<div><div></div></div>	8	5	0
Total Votes Cast	13	100.00%	<div><div></div></div>	8	5	0
Overvotes	0			0	0	0
Undervotes	80			47	33	0

DEM MEMBER OF DEMOCRATIC STATE COMMITTEE

Vote For 2

	TOTAL	VOTE %		ELECTIO N DAY	MAIL VOTE	PROVISI ONAL
MIRA LOU THOMPSON	79	91.86%	<div><div></div></div>	43	36	0
Write-In Totals	7	8.14%	<div><div></div></div>	5	2	0
Total Votes Cast	86	100.00%	<div><div></div></div>	48	38	0
Overvotes	0			0	0	0
Undervotes	100			62	38	0

DEM MEMBER OF DEMOCRATIC COUNTY COMMITTEE - MALE Slippery Rock Twp 1

Vote For 1

	TOTAL	VOTE %		ELECTIO N DAY	MAIL VOTE	PROVISI ONAL
Write-In Totals	10	100.00%	<div><div></div></div>	6	4	0
Total Votes Cast	10	100.00%	<div><div></div></div>	6	4	0
Overvotes	0			0	0	0
Undervotes	83			49	34	0

Slippery Rock Twp 1

DEM MEMBER OF DEMOCRATIC COUNTY COMMITTEE - FEMALE Slippery Rock Twp 1

Vote For 1

	TOTAL	VOTE %	ELECTIO N DAY	MAIL VOTE	PROVISI ONAL
Write-In Totals	7	100.00%	3	4	0
Total Votes Cast	7	100.00%	3	4	0
Overvotes	0		0	0	0
Undervotes	86		52	34	0

REP UNITED STATES SENATOR

Vote For 1

	TOTAL	VOTE %	ELECTIO N DAY	MAIL VOTE	PROVISI ONAL
KATHY BARNETTE	110	34.38%	103	7	0
MEHMET OZ	84	26.25%	75	9	0
GEORGE BOCHETTO	1	0.31%	1	0	0
JEFF BARTOS	5	1.56%	4	1	0
DAVE MCCORMICK	96	30.00%	86	10	0
SEAN GALE	3	0.94%	2	1	0
CARLA SANDS	20	6.25%	19	1	0
Write-In Totals	1	0.31%	1	0	0
Total Votes Cast	320	100.00%	291	29	0
Overvotes	0		0	0	0
Undervotes	6		5	1	0

REP GOVERNOR

Vote For 1

	TOTAL	VOTE %	ELECTIO N DAY	MAIL VOTE	PROVISI ONAL
LOU BARLETTA	18	5.56%	15	3	0
DOUGLAS V MASTRIANO	220	67.90%	213	7	0
NCHE ZAMA	1	0.31%	1	0	0
DAVE WHITE	13	4.01%	11	2	0
MELISSA HART	25	7.72%	22	3	0
BILL MCSWAIN	41	12.65%	30	11	0
CHARLIE GEROW	2	0.62%	1	1	0
JOE GALE	1	0.31%	0	1	0
JAKE CORMAN	1	0.31%	0	1	0
Write-In Totals	2	0.62%	1	1	0
Total Votes Cast	324	100.00%	294	30	0
Overvotes	0		0	0	0
Undervotes	2		2	0	0

Slippery Rock Twp 1

REP LIEUTENANT GOVERNOR

Vote For 1

	TOTAL	VOTE %	ELECTIO N DAY	MAIL VOTE	PROVISI ONAL
CLARICE SCHILLINGER	1	0.32%	1	0	0
JAMES EARL JONES	9	2.85%	8	1	0
RICK SACCONI	46	14.56%	41	5	0
JOHN BROWN	7	2.22%	5	2	0
CHRIS FRYE	144	45.57%	129	15	0
JEFF COLEMAN	1	0.32%	1	0	0
RUSS DIAMOND	8	2.53%	8	0	0
CARRIE LEWIS DELROSSO	58	18.35%	55	3	0
TEDDY DANIELS	41	12.97%	38	3	0
Write-In Totals	1	0.32%	1	0	0
Total Votes Cast	316	100.00%	287	29	0
Overvotes	0		0	0	0
Undervotes	10		9	1	0

REP REPRESENTATIVE IN CONGRESS 16TH DISTRICT

Vote For 1

	TOTAL	VOTE %	ELECTIO N DAY	MAIL VOTE	PROVISI ONAL
MIKE KELLY	307	98.40%	279	28	0
Write-In Totals	5	1.60%	5	0	0
Total Votes Cast	312	100.00%	284	28	0
Overvotes	1		0	1	0
Undervotes	13		12	1	0

REP SENATOR IN THE GENERAL ASSEMBLY 50TH DISTRICT

Vote For 1

	TOTAL	VOTE %	ELECTIO N DAY	MAIL VOTE	PROVISI ONAL
MICHELE BROOKS	300	98.36%	272	28	0
Write-In Totals	5	1.64%	4	1	0
Total Votes Cast	305	100.00%	276	29	0
Overvotes	0		0	0	0
Undervotes	21		20	1	0

REP REPRESENTATIVE IN THE GENERAL ASSEMBLY 8TH DISTRICT

Vote For 1

	TOTAL	VOTE %	ELECTIO N DAY	MAIL VOTE	PROVISI ONAL
JOHN L KENNEDY	42	12.88%	39	3	0
ERIC O DITULLIO	12	3.68%	11	1	0
AARON BERNSTINE	271	83.13%	246	25	0
Write-In Totals	1	0.31%	0	1	0
Total Votes Cast	326	100.00%	296	30	0
Overvotes	0		0	0	0
Undervotes	0		0	0	0

Slippery Rock Twp 1

REP MEMBER OF REPUBLICAN STATE COMMITTEE

Vote For 2

	TOTAL	VOTE %		ELECTIO N DAY	MAIL VOTE	PROVISI ONAL
SHERRY J PATTON	84	16.50%	<div><div></div></div>	77	7	0
JEANIE STEELE	209	41.06%	<div><div></div></div>	188	21	0
DALE TURNER	212	41.65%	<div><div></div></div>	190	22	0
Write-In Totals	4	0.79%	<div><div></div></div>	2	2	0
Total Votes Cast	509	100.00%	<div><div></div></div>	457	52	0
Overvotes	0			0	0	0
Undervotes	143			135	8	0

Slippery Rock Twp 2

Statistics

	TOTAL	ELECTIO N DAY	MAIL VOTE	PROVISI ONAL
Registered Voters - Total	1,046			
Registered Voters - DEMOCRATIC	274			
Registered Voters - REPUBLICAN	670			
Registered Voters - NONPARTISAN	102			
Ballots Cast - Total	379	310	69	0
Ballots Cast - DEMOCRATIC	92	45	47	0
Ballots Cast - REPUBLICAN	287	265	22	0
Ballots Cast - NONPARTISAN	0	0	0	0
Ballots Cast - Blank	1	1	0	0
Voter Turnout - Total	36.23%			
Voter Turnout - DEMOCRATIC	33.58%			
Voter Turnout - REPUBLICAN	42.84%			
Voter Turnout - NONPARTISAN	0.00%			

DEM UNITED STATES SENATOR

Vote For 1

	TOTAL	VOTE %	ELECTIO N DAY	MAIL VOTE	PROVISI ONAL
ALEX KHALIL	4	4.55% <div><div></div></div>	2	2	0
CONOR LAMB	37	42.05% <div><div></div></div>	15	22	0
MALCOLM KENYATTA	0	0.00% <div><div></div></div>	0	0	0
JOHN FETTERMAN	46	52.27% <div><div></div></div>	25	21	0
Write-In Totals	1	1.14% <div><div></div></div>	1	0	0
Total Votes Cast	88	100.00% <div><div></div></div>	43	45	0
Overvotes	0		0	0	0
Undervotes	4		2	2	0

DEM GOVERNOR

Vote For 1

	TOTAL	VOTE %	ELECTIO N DAY	MAIL VOTE	PROVISI ONAL
JOSH SHAPIRO	83	97.65% <div><div></div></div>	38	45	0
Write-In Totals	2	2.35% <div><div></div></div>	2	0	0
Total Votes Cast	85	100.00% <div><div></div></div>	40	45	0
Overvotes	0		0	0	0
Undervotes	7		5	2	0

DEM LIEUTENANT GOVERNOR

Vote For 1

	TOTAL	VOTE %	ELECTIO N DAY	MAIL VOTE	PROVISI ONAL
AUSTIN DAVIS	71	81.61% <div><div></div></div>	28	43	0
RAY SOSA	9	10.34% <div><div></div></div>	7	2	0
BRIAN SIMS	5	5.75% <div><div></div></div>	4	1	0
Write-In Totals	2	2.30% <div><div></div></div>	2	0	0
Total Votes Cast	87	100.00% <div><div></div></div>	41	46	0
Overvotes	0		0	0	0
Undervotes	5		4	1	0

Slippery Rock Twp 2

DEM REPRESENTATIVE IN CONGRESS 16TH DISTRICT

Vote For 1

	TOTAL	VOTE %		ELECTIO N DAY	MAIL VOTE	PROVISI ONAL
DAN PASTORE	13	14.44%	<div><div></div></div>	8	5	0
RICK TELESZ	75	83.33%	<div><div></div></div>	34	41	0
Write-In Totals	2	2.22%	<div><div></div></div>	1	1	0
Total Votes Cast	90	100.00%	<div><div></div></div>	43	47	0
Overvotes	1			1	0	0
Undervotes	1			1	0	0

DEM SENATOR IN THE GENERAL ASSEMBLY 50TH DISTRICT

Vote For 1

	TOTAL	VOTE %		ELECTIO N DAY	MAIL VOTE	PROVISI ONAL
RIANNA CZECH	69	100.00%	<div><div></div></div>	31	38	0
Write-In Totals	0	0.00%	<div><div></div></div>	0	0	0
Total Votes Cast	69	100.00%	<div><div></div></div>	31	38	0
Overvotes	0			0	0	0
Undervotes	23			14	9	0

DEM REPRESENTATIVE IN THE GENERAL ASSEMBLY 8TH DISTRICT

Vote For 1

	TOTAL	VOTE %		ELECTIO N DAY	MAIL VOTE	PROVISI ONAL
Write-In Totals	4	100.00%	<div><div></div></div>	2	2	0
Total Votes Cast	4	100.00%	<div><div></div></div>	2	2	0
Overvotes	0			0	0	0
Undervotes	88			43	45	0

DEM MEMBER OF DEMOCRATIC STATE COMMITTEE

Vote For 2

	TOTAL	VOTE %		ELECTIO N DAY	MAIL VOTE	PROVISI ONAL
MIRA LOU THOMPSON	74	96.10%	<div><div></div></div>	31	43	0
Write-In Totals	3	3.90%	<div><div></div></div>	3	0	0
Total Votes Cast	77	100.00%	<div><div></div></div>	34	43	0
Overvotes	0			0	0	0
Undervotes	107			56	51	0

DEM MEMBER OF DEMOCRATIC COUNTY COMMITTEE - MALE Slippery Rock Twp 2

Vote For 1

	TOTAL	VOTE %		ELECTIO N DAY	MAIL VOTE	PROVISI ONAL
Write-In Totals	3	100.00%	<div><div></div></div>	3	0	0
Total Votes Cast	3	100.00%	<div><div></div></div>	3	0	0
Overvotes	0			0	0	0
Undervotes	89			42	47	0

Slippery Rock Twp 2

DEM MEMBER OF DEMOCRATIC COUNTY COMMITTEE - FEMALE Slippery Rock Twp 2

Vote For 1

	TOTAL	VOTE %	ELECTION DAY	MAIL VOTE	PROVISIONAL
Write-In Totals	4	100.00%	4	0	0
Total Votes Cast	4	100.00%	4	0	0
Overvotes	0		0	0	0
Undervotes	88		41	47	0

REP UNITED STATES SENATOR

Vote For 1

	TOTAL	VOTE %	ELECTION DAY	MAIL VOTE	PROVISIONAL
KATHY BARNETTE	91	32.04%	87	4	0
MEHMET OZ	73	25.70%	66	7	0
GEORGE BOCHETTO	1	0.35%	1	0	0
JEFF BARTOS	10	3.52%	10	0	0
DAVE MCCORMICK	88	30.99%	79	9	0
SEAN GALE	2	0.70%	2	0	0
CARLA SANDS	16	5.63%	14	2	0
Write-In Totals	3	1.06%	3	0	0
Total Votes Cast	284	100.00%	262	22	0
Overvotes	0		0	0	0
Undervotes	3		3	0	0

REP GOVERNOR

Vote For 1

	TOTAL	VOTE %	ELECTION DAY	MAIL VOTE	PROVISIONAL
LOU BARLETTA	19	6.64%	15	4	0
DOUGLAS V MASTRIANO	186	65.04%	183	3	0
NCHE ZAMA	3	1.05%	3	0	0
DAVE WHITE	13	4.55%	10	3	0
MELISSA HART	13	4.55%	12	1	0
BILL MCSWAIN	44	15.38%	35	9	0
CHARLIE GEROW	1	0.35%	1	0	0
JOE GALE	0	0.00%	0	0	0
JAKE CORMAN	4	1.40%	2	2	0
Write-In Totals	3	1.05%	3	0	0
Total Votes Cast	286	100.00%	264	22	0
Overvotes	0		0	0	0
Undervotes	1		1	0	0

Slippery Rock Twp 2

REP LIEUTENANT GOVERNOR

Vote For 1

	TOTAL	VOTE %		ELECTIO N DAY	MAIL VOTE	PROVISI ONAL
CLARICE SCHILLINGER	0	0.00%	<div></div>	0	0	0
JAMES EARL JONES	5	1.81%	<div></div>	5	0	0
RICK SACCONI	80	28.88%	<div></div>	76	4	0
JOHN BROWN	3	1.08%	<div></div>	2	1	0
CHRIS FRYE	109	39.35%	<div></div>	100	9	0
JEFF COLEMAN	1	0.36%	<div></div>	1	0	0
RUSS DIAMOND	7	2.53%	<div></div>	7	0	0
CARRIE LEWIS DELROSSO	41	14.80%	<div></div>	36	5	0
TEDDY DANIELS	29	10.47%	<div></div>	26	3	0
Write-In Totals	2	0.72%	<div></div>	2	0	0
Total Votes Cast	277	100.00%	<div></div>	255	22	0
Overvotes	1			1	0	0
Undervotes	9			9	0	0

REP REPRESENTATIVE IN CONGRESS 16TH DISTRICT

Vote For 1

	TOTAL	VOTE %		ELECTIO N DAY	MAIL VOTE	PROVISI ONAL
MIKE KELLY	266	98.52%	<div></div>	248	18	0
Write-In Totals	4	1.48%	<div></div>	4	0	0
Total Votes Cast	270	100.00%	<div></div>	252	18	0
Overvotes	0			0	0	0
Undervotes	17			13	4	0

REP SENATOR IN THE GENERAL ASSEMBLY 50TH DISTRICT

Vote For 1

	TOTAL	VOTE %		ELECTIO N DAY	MAIL VOTE	PROVISI ONAL
MICHELE BROOKS	249	98.42%	<div></div>	229	20	0
Write-In Totals	4	1.58%	<div></div>	4	0	0
Total Votes Cast	253	100.00%	<div></div>	233	20	0
Overvotes	0			0	0	0
Undervotes	34			32	2	0

REP REPRESENTATIVE IN THE GENERAL ASSEMBLY 8TH DISTRICT

Vote For 1

	TOTAL	VOTE %		ELECTIO N DAY	MAIL VOTE	PROVISI ONAL
JOHN L KENNEDY	46	16.03%	<div></div>	40	6	0
ERIC O DITULLIO	9	3.14%	<div></div>	8	1	0
AARON BERNSTINE	232	80.84%	<div></div>	217	15	0
Write-In Totals	0	0.00%	<div></div>	0	0	0
Total Votes Cast	287	100.00%	<div></div>	265	22	0
Overvotes	0			0	0	0
Undervotes	0			0	0	0

Slippery Rock Twp 2

REP MEMBER OF REPUBLICAN STATE COMMITTEE

Vote For 2

	TOTAL	VOTE %		ELECTIO N DAY	MAIL VOTE	PROVISI ONAL
SHERRY J PATTON	118	25.21%	<div><div></div></div>	114	4	0
JEANIE STEELE	147	31.41%	<div><div></div></div>	130	17	0
DALE TURNER	202	43.16%	<div><div></div></div>	185	17	0
Write-In Totals	1	0.21%	<div><div></div></div>	1	0	0
Total Votes Cast	468	100.00%	<div><div></div></div>	430	38	0
Overvotes	2			2	0	0
Undervotes	104			98	6	0

Taylor Twp

Statistics

	TOTAL	ELECTIO N DAY	MAIL VOTE	PROVISI ONAL
Registered Voters - Total	588			
Registered Voters - DEMOCRATIC	309			
Registered Voters - REPUBLICAN	215			
Registered Voters - NONPARTISAN	64			
Ballots Cast - Total	208	148	60	0
Ballots Cast - DEMOCRATIC	121	68	53	0
Ballots Cast - REPUBLICAN	87	80	7	0
Ballots Cast - NONPARTISAN	0	0	0	0
Ballots Cast - Blank	0	0	0	0
Voter Turnout - Total	35.37%			
Voter Turnout - DEMOCRATIC	39.16%			
Voter Turnout - REPUBLICAN	40.47%			
Voter Turnout - NONPARTISAN	0.00%			

DEM UNITED STATES SENATOR

Vote For 1

	TOTAL	VOTE %		ELECTIO N DAY	MAIL VOTE	PROVISI ONAL
ALEX KHALIL	5	4.35%	<div><div></div></div>	3	2	0
CONOR LAMB	37	32.17%	<div><div></div></div>	16	21	0
MALCOLM KENYATTA	2	1.74%	<div><div></div></div>	1	1	0
JOHN FETTERMAN	71	61.74%	<div><div></div></div>	44	27	0
Write-In Totals	0	0.00%	<div><div></div></div>	0	0	0
Total Votes Cast	115	100.00%	<div><div></div></div>	64	51	0
Overvotes	0			0	0	0
Undervotes	6			4	2	0

DEM GOVERNOR

Vote For 1

	TOTAL	VOTE %		ELECTIO N DAY	MAIL VOTE	PROVISI ONAL
JOSH SHAPIRO	109	98.20%	<div><div></div></div>	57	52	0
Write-In Totals	2	1.80%	<div><div></div></div>	2	0	0
Total Votes Cast	111	100.00%	<div><div></div></div>	59	52	0
Overvotes	0			0	0	0
Undervotes	10			9	1	0

DEM LIEUTENANT GOVERNOR

Vote For 1

	TOTAL	VOTE %		ELECTIO N DAY	MAIL VOTE	PROVISI ONAL
AUSTIN DAVIS	94	87.85%	<div><div></div></div>	49	45	0
RAY SOSA	7	6.54%	<div><div></div></div>	4	3	0
BRIAN SIMS	5	4.67%	<div><div></div></div>	4	1	0
Write-In Totals	1	0.93%	<div><div></div></div>	1	0	0
Total Votes Cast	107	100.00%	<div><div></div></div>	58	49	0
Overvotes	0			0	0	0
Undervotes	14			10	4	0

Taylor Twp

DEM REPRESENTATIVE IN CONGRESS 16TH DISTRICT

Vote For 1

	TOTAL	VOTE %		ELECTIO N DAY	MAIL VOTE	PROVISI ONAL
DAN PASTORE	20	18.02%	<div><div></div></div>	8	12	0
RICK TELESZ	90	81.08%	<div><div></div></div>	53	37	0
Write-In Totals	1	0.90%	<div><div></div></div>	1	0	0
Total Votes Cast	111	100.00%	<div><div></div></div>	62	49	0
Overvotes	0			0	0	0
Undervotes	10			6	4	0

DEM SENATOR IN THE GENERAL ASSEMBLY 50TH DISTRICT

Vote For 1

	TOTAL	VOTE %		ELECTIO N DAY	MAIL VOTE	PROVISI ONAL
RIANNA CZECH	96	100.00%	<div><div></div></div>	53	43	0
Write-In Totals	0	0.00%	<div><div></div></div>	0	0	0
Total Votes Cast	96	100.00%	<div><div></div></div>	53	43	0
Overvotes	0			0	0	0
Undervotes	25			15	10	0

DEM REPRESENTATIVE IN THE GENERAL ASSEMBLY 9TH DISTRICT

Vote For 1

	TOTAL	VOTE %		ELECTIO N DAY	MAIL VOTE	PROVISI ONAL
CHRIS SAINATO	110	96.49%	<div><div></div></div>	58	52	0
Write-In Totals	4	3.51%	<div><div></div></div>	4	0	0
Total Votes Cast	114	100.00%	<div><div></div></div>	62	52	0
Overvotes	0			0	0	0
Undervotes	7			6	1	0

DEM MEMBER OF DEMOCRATIC STATE COMMITTEE

Vote For 2

	TOTAL	VOTE %		ELECTIO N DAY	MAIL VOTE	PROVISI ONAL
MIRA LOU THOMPSON	102	97.14%	<div><div></div></div>	56	46	0
Write-In Totals	3	2.86%	<div><div></div></div>	1	2	0
Total Votes Cast	105	100.00%	<div><div></div></div>	57	48	0
Overvotes	0			0	0	0
Undervotes	137			79	58	0

DEM MEMBER OF DEMOCRATIC COUNTY COMMITTEE - MALE Taylor Twp

Vote For 1

	TOTAL	VOTE %		ELECTIO N DAY	MAIL VOTE	PROVISI ONAL
Write-In Totals	11	100.00%	<div><div></div></div>	7	4	0
Total Votes Cast	11	100.00%	<div><div></div></div>	7	4	0
Overvotes	0			0	0	0
Undervotes	110			61	49	0

Taylor Twp

DEM MEMBER OF DEMOCRATIC COUNTY COMMITTEE - FEMALE Taylor Twp

Vote For 1

	TOTAL	VOTE %		ELECTIO N DAY	MAIL VOTE	PROVISI ONAL
MARY JEAN TUMINELLA	102	100.00%	<div><div></div></div>	55	47	0
Write-In Totals	0	0.00%	<div><div></div></div>	0	0	0
Total Votes Cast	102	100.00%	<div><div></div></div>	55	47	0
Overvotes	0			0	0	0
Undervotes	19			13	6	0

REP UNITED STATES SENATOR

Vote For 1

	TOTAL	VOTE %		ELECTIO N DAY	MAIL VOTE	PROVISI ONAL
KATHY BARNETTE	9	10.71%	<div><div></div></div>	7	2	0
MEHMET OZ	48	57.14%	<div><div></div></div>	45	3	0
GEORGE BOCHETTO	0	0.00%	<div><div></div></div>	0	0	0
JEFF BARTOS	1	1.19%	<div><div></div></div>	1	0	0
DAVE MCCORMICK	19	22.62%	<div><div></div></div>	18	1	0
SEAN GALE	0	0.00%	<div><div></div></div>	0	0	0
CARLA SANDS	7	8.33%	<div><div></div></div>	7	0	0
Write-In Totals	0	0.00%	<div><div></div></div>	0	0	0
Total Votes Cast	84	100.00%	<div><div></div></div>	78	6	0
Overvotes	0			0	0	0
Undervotes	1			0	1	0

REP GOVERNOR

Vote For 1

	TOTAL	VOTE %		ELECTIO N DAY	MAIL VOTE	PROVISI ONAL
LOU BARLETTA	11	12.94%	<div><div></div></div>	11	0	0
DOUGLAS V MASTRIANO	52	61.18%	<div><div></div></div>	48	4	0
NCHE ZAMA	0	0.00%	<div><div></div></div>	0	0	0
DAVE WHITE	5	5.88%	<div><div></div></div>	5	0	0
MELISSA HART	6	7.06%	<div><div></div></div>	6	0	0
BILL MCSWAIN	7	8.24%	<div><div></div></div>	6	1	0
CHARLIE GEROW	1	1.18%	<div><div></div></div>	1	0	0
JOE GALE	2	2.35%	<div><div></div></div>	2	0	0
JAKE CORMAN	1	1.18%	<div><div></div></div>	0	1	0
Write-In Totals	0	0.00%	<div><div></div></div>	0	0	0
Total Votes Cast	85	100.00%	<div><div></div></div>	79	6	0
Overvotes	0			0	0	0
Undervotes	2			1	1	0

Taylor Twp

REP LIEUTENANT GOVERNOR

Vote For 1

	TOTAL	VOTE %		ELECTIO N DAY	MAIL VOTE	PROVISI ONAL
CLARICE SCHILLINGER	0	0.00%	<div></div>	0	0	0
JAMES EARL JONES	1	1.19%	<div></div>	1	0	0
RICK SACCONI	14	16.67%	<div></div>	14	0	0
JOHN BROWN	1	1.19%	<div></div>	0	1	0
CHRIS FRYE	40	47.62%	<div></div>	37	3	0
JEFF COLEMAN	1	1.19%	<div></div>	1	0	0
RUSS DIAMOND	1	1.19%	<div></div>	1	0	0
CARRIE LEWIS DELROSSO	20	23.81%	<div></div>	18	2	0
TEDDY DANIELS	6	7.14%	<div></div>	6	0	0
Write-In Totals	0	0.00%	<div></div>	0	0	0
Total Votes Cast	84	100.00%	<div></div>	78	6	0
Overvotes	0			0	0	0
Undervotes	3			2	1	0

REP REPRESENTATIVE IN CONGRESS 16TH DISTRICT

Vote For 1

	TOTAL	VOTE %		ELECTIO N DAY	MAIL VOTE	PROVISI ONAL
MIKE KELLY	81	100.00%	<div></div>	76	5	0
Write-In Totals	0	0.00%	<div></div>	0	0	0
Total Votes Cast	81	100.00%	<div></div>	76	5	0
Overvotes	0			0	0	0
Undervotes	6			4	2	0

REP SENATOR IN THE GENERAL ASSEMBLY 50TH DISTRICT

Vote For 1

	TOTAL	VOTE %		ELECTIO N DAY	MAIL VOTE	PROVISI ONAL
MICHELE BROOKS	71	98.61%	<div></div>	67	4	0
Write-In Totals	1	1.39%	<div></div>	1	0	0
Total Votes Cast	72	100.00%	<div></div>	68	4	0
Overvotes	0			0	0	0
Undervotes	15			12	3	0

REP REPRESENTATIVE IN THE GENERAL ASSEMBLY 9TH DISTRICT

Vote For 1

	TOTAL	VOTE %		ELECTIO N DAY	MAIL VOTE	PROVISI ONAL
DARRYL AUDIA	7	8.54%	<div></div>	7	0	0
NICK KERIN	56	68.29%	<div></div>	53	3	0
MARLA GALLO BROWN	19	23.17%	<div></div>	16	3	0
Write-In Totals	0	0.00%	<div></div>	0	0	0
Total Votes Cast	82	100.00%	<div></div>	76	6	0
Overvotes	0			0	0	0
Undervotes	5			4	1	0

Taylor Twp

REP MEMBER OF REPUBLICAN STATE COMMITTEE

Vote For 2

	TOTAL	VOTE %		ELECTIO N DAY	MAIL VOTE	PROVISI ONAL
SHERRY J PATTON	43	31.39%	<div><div></div></div>	40	3	0
JEANIE STEELE	24	17.52%	<div><div></div></div>	22	2	0
DALE TURNER	70	51.09%	<div><div></div></div>	66	4	0
Write-In Totals	0	0.00%	<div><div></div></div>	0	0	0
Total Votes Cast	137	100.00%	<div><div></div></div>	128	9	0
Overvotes	0			0	0	0
Undervotes	37			32	5	0

Union Twp 1

Statistics

	TOTAL	ELECTIO N DAY	MAIL VOTE	PROVISI ONAL
Registered Voters - Total	838			
Registered Voters - DEMOCRATIC	414			
Registered Voters - REPUBLICAN	339			
Registered Voters - NONPARTISAN	85			
Ballots Cast - Total	274	208	66	0
Ballots Cast - DEMOCRATIC	147	88	59	0
Ballots Cast - REPUBLICAN	127	120	7	0
Ballots Cast - NONPARTISAN	0	0	0	0
Ballots Cast - Blank	0	0	0	0
Voter Turnout - Total	32.70%			
Voter Turnout - DEMOCRATIC	35.51%			
Voter Turnout - REPUBLICAN	37.46%			
Voter Turnout - NONPARTISAN	0.00%			

DEM UNITED STATES SENATOR

Vote For 1

	TOTAL	VOTE %		ELECTIO N DAY	MAIL VOTE	PROVISI ONAL
ALEX KHALIL	2	1.38%	<div><div></div></div>	1	1	0
CONOR LAMB	57	39.31%	<div><div></div></div>	30	27	0
MALCOLM KENYATTA	2	1.38%	<div><div></div></div>	2	0	0
JOHN FETTERMAN	83	57.24%	<div><div></div></div>	53	30	0
Write-In Totals	1	0.69%	<div><div></div></div>	1	0	0
Total Votes Cast	145	100.00%	<div><div></div></div>	87	58	0
Overvotes	0			0	0	0
Undervotes	2			1	1	0

DEM GOVERNOR

Vote For 1

	TOTAL	VOTE %		ELECTIO N DAY	MAIL VOTE	PROVISI ONAL
JOSH SHAPIRO	140	99.29%	<div><div></div></div>	85	55	0
Write-In Totals	1	0.71%	<div><div></div></div>	1	0	0
Total Votes Cast	141	100.00%	<div><div></div></div>	86	55	0
Overvotes	0			0	0	0
Undervotes	6			2	4	0

DEM LIEUTENANT GOVERNOR

Vote For 1

	TOTAL	VOTE %		ELECTIO N DAY	MAIL VOTE	PROVISI ONAL
AUSTIN DAVIS	111	81.02%	<div><div></div></div>	61	50	0
RAY SOSA	10	7.30%	<div><div></div></div>	5	5	0
BRIAN SIMS	14	10.22%	<div><div></div></div>	13	1	0
Write-In Totals	2	1.46%	<div><div></div></div>	2	0	0
Total Votes Cast	137	100.00%	<div><div></div></div>	81	56	0
Overvotes	0			0	0	0
Undervotes	10			7	3	0

Union Twp 1

DEM REPRESENTATIVE IN CONGRESS 16TH DISTRICT

Vote For 1

	TOTAL	VOTE %		ELECTIO N DAY	MAIL VOTE	PROVISI ONAL
DAN PASTORE	11	7.69%	<div><div></div></div>	6	5	0
RICK TELESZ	131	91.61%	<div><div></div></div>	79	52	0
Write-In Totals	1	0.70%	<div><div></div></div>	1	0	0
Total Votes Cast	143	100.00%	<div><div></div></div>	86	57	0
Overvotes	0			0	0	0
Undervotes	4			2	2	0

DEM SENATOR IN THE GENERAL ASSEMBLY 50TH DISTRICT

Vote For 1

	TOTAL	VOTE %		ELECTIO N DAY	MAIL VOTE	PROVISI ONAL
RIANNA CZECH	126	98.44%	<div><div></div></div>	73	53	0
Write-In Totals	2	1.56%	<div><div></div></div>	2	0	0
Total Votes Cast	128	100.00%	<div><div></div></div>	75	53	0
Overvotes	0			0	0	0
Undervotes	19			13	6	0

DEM REPRESENTATIVE IN THE GENERAL ASSEMBLY 9TH DISTRICT

Vote For 1

	TOTAL	VOTE %		ELECTIO N DAY	MAIL VOTE	PROVISI ONAL
CHRIS SAINATO	134	95.71%	<div><div></div></div>	78	56	0
Write-In Totals	6	4.29%	<div><div></div></div>	5	1	0
Total Votes Cast	140	100.00%	<div><div></div></div>	83	57	0
Overvotes	0			0	0	0
Undervotes	7			5	2	0

DEM MEMBER OF DEMOCRATIC STATE COMMITTEE

Vote For 2

	TOTAL	VOTE %		ELECTIO N DAY	MAIL VOTE	PROVISI ONAL
MIRA LOU THOMPSON	135	95.74%	<div><div></div></div>	80	55	0
Write-In Totals	6	4.26%	<div><div></div></div>	5	1	0
Total Votes Cast	141	100.00%	<div><div></div></div>	85	56	0
Overvotes	0			0	0	0
Undervotes	153			91	62	0

DEM MEMBER OF DEMOCRATIC COUNTY COMMITTEE - MALE Union Twp 1

Vote For 1

	TOTAL	VOTE %		ELECTIO N DAY	MAIL VOTE	PROVISI ONAL
Write-In Totals	10	100.00%	<div><div></div></div>	8	2	0
Total Votes Cast	10	100.00%	<div><div></div></div>	8	2	0
Overvotes	0			0	0	0
Undervotes	137			80	57	0

Union Twp 1

DEM MEMBER OF DEMOCRATIC COUNTY COMMITTEE - FEMALE Union Twp 1

Vote For 1

	TOTAL	VOTE %	ELECTIO N DAY	MAIL VOTE	PROVISI ONAL
Write-In Totals	11	100.00% <div><div></div></div>	8	3	0
Total Votes Cast	11	100.00% <div><div></div></div>	8	3	0
Overvotes	0		0	0	0
Undervotes	136		80	56	0

REP UNITED STATES SENATOR

Vote For 1

	TOTAL	VOTE %	ELECTIO N DAY	MAIL VOTE	PROVISI ONAL
KATHY BARNETTE	30	24.00% <div><div></div></div>	30	0	0
MEHMET OZ	52	41.60% <div><div></div></div>	48	4	0
GEORGE BOCHETTO	1	0.80% <div><div></div></div>	1	0	0
JEFF BARTOS	4	3.20% <div><div></div></div>	4	0	0
DAVE MCCORMICK	29	23.20% <div><div></div></div>	29	0	0
SEAN GALE	0	0.00% <div><div></div></div>	0	0	0
CARLA SANDS	7	5.60% <div><div></div></div>	6	1	0
Write-In Totals	2	1.60% <div><div></div></div>	2	0	0
Total Votes Cast	125	100.00% <div><div></div></div>	120	5	0
Overvotes	0		0	0	0
Undervotes	2		0	2	0

REP GOVERNOR

Vote For 1

	TOTAL	VOTE %	ELECTIO N DAY	MAIL VOTE	PROVISI ONAL
LOU BARLETTA	17	13.49% <div><div></div></div>	17	0	0
DOUGLAS V MASTRIANO	63	50.00% <div><div></div></div>	62	1	0
NCHE ZAMA	0	0.00% <div><div></div></div>	0	0	0
DAVE WHITE	8	6.35% <div><div></div></div>	7	1	0
MELISSA HART	13	10.32% <div><div></div></div>	11	2	0
BILL MCSWAIN	19	15.08% <div><div></div></div>	18	1	0
CHARLIE GEROW	0	0.00% <div><div></div></div>	0	0	0
JOE GALE	0	0.00% <div><div></div></div>	0	0	0
JAKE CORMAN	5	3.97% <div><div></div></div>	4	1	0
Write-In Totals	1	0.79% <div><div></div></div>	1	0	0
Total Votes Cast	126	100.00% <div><div></div></div>	120	6	0
Overvotes	0		0	0	0
Undervotes	1		0	1	0

Union Twp 1

REP LIEUTENANT GOVERNOR

Vote For 1

	TOTAL	VOTE %	ELECTIO N DAY	MAIL VOTE	PROVISI ONAL
CLARICE SCHILLINGER	3	2.44% <div><div></div></div>	3	0	0
JAMES EARL JONES	3	2.44% <div><div></div></div>	3	0	0
RICK SACCONI	10	8.13% <div><div></div></div>	9	1	0
JOHN BROWN	4	3.25% <div><div></div></div>	4	0	0
CHRIS FRYE	73	59.35% <div><div></div></div>	68	5	0
JEFF COLEMAN	4	3.25% <div><div></div></div>	3	1	0
RUSS DIAMOND	4	3.25% <div><div></div></div>	4	0	0
CARRIE LEWIS DELROSSO	12	9.76% <div><div></div></div>	12	0	0
TEDDY DANIELS	9	7.32% <div><div></div></div>	9	0	0
Write-In Totals	1	0.81% <div><div></div></div>	1	0	0
Total Votes Cast	123	100.00% <div><div></div></div>	116	7	0
Overvotes	0		0	0	0
Undervotes	4		4	0	0

REP REPRESENTATIVE IN CONGRESS 16TH DISTRICT

Vote For 1

	TOTAL	VOTE %	ELECTIO N DAY	MAIL VOTE	PROVISI ONAL
MIKE KELLY	119	99.17% <div><div></div></div>	113	6	0
Write-In Totals	1	0.83% <div><div></div></div>	1	0	0
Total Votes Cast	120	100.00% <div><div></div></div>	114	6	0
Overvotes	0		0	0	0
Undervotes	7		6	1	0

REP SENATOR IN THE GENERAL ASSEMBLY 50TH DISTRICT

Vote For 1

	TOTAL	VOTE %	ELECTIO N DAY	MAIL VOTE	PROVISI ONAL
MICHELE BROOKS	111	99.11% <div><div></div></div>	104	7	0
Write-In Totals	1	0.89% <div><div></div></div>	1	0	0
Total Votes Cast	112	100.00% <div><div></div></div>	105	7	0
Overvotes	0		0	0	0
Undervotes	15		15	0	0

REP REPRESENTATIVE IN THE GENERAL ASSEMBLY 9TH DISTRICT

Vote For 1

	TOTAL	VOTE %	ELECTIO N DAY	MAIL VOTE	PROVISI ONAL
DARRYL AUDIA	29	23.20% <div><div></div></div>	28	1	0
NICK KERIN	43	34.40% <div><div></div></div>	40	3	0
MARLA GALLO BROWN	53	42.40% <div><div></div></div>	50	3	0
Write-In Totals	0	0.00% <div><div></div></div>	0	0	0
Total Votes Cast	125	100.00% <div><div></div></div>	118	7	0
Overvotes	0		0	0	0
Undervotes	2		2	0	0

Union Twp 1

REP MEMBER OF REPUBLICAN STATE COMMITTEE

Vote For 2

	TOTAL	VOTE %		ELECTIO N DAY	MAIL VOTE	PROVISI ONAL
SHERRY J PATTON	63	32.47%	<div><div></div></div>	56	7	0
JEANIE STEELE	40	20.62%	<div><div></div></div>	40	0	0
DALE TURNER	90	46.39%	<div><div></div></div>	83	7	0
Write-In Totals	1	0.52%	<div><div></div></div>	1	0	0
Total Votes Cast	194	100.00%	<div><div></div></div>	180	14	0
Overvotes	0			0	0	0
Undervotes	60			60	0	0

Union Twp 2

Statistics

	TOTAL	ELECTIO N DAY	MAIL VOTE	PROVISI ONAL
Registered Voters - Total	767			
Registered Voters - DEMOCRATIC	381			
Registered Voters - REPUBLICAN	288			
Registered Voters - NONPARTISAN	98			
Ballots Cast - Total	236	172	64	0
Ballots Cast - DEMOCRATIC	134	81	53	0
Ballots Cast - REPUBLICAN	102	91	11	0
Ballots Cast - NONPARTISAN	0	0	0	0
Ballots Cast - Blank	0	0	0	0
Voter Turnout - Total	30.77%			
Voter Turnout - DEMOCRATIC	35.17%			
Voter Turnout - REPUBLICAN	35.42%			
Voter Turnout - NONPARTISAN	0.00%			

DEM UNITED STATES SENATOR

Vote For 1

	TOTAL	VOTE %		ELECTIO N DAY	MAIL VOTE	PROVISI ONAL
ALEX KHALIL	2	1.53%	<div><div></div></div>	2	0	0
CONOR LAMB	34	25.95%	<div><div></div></div>	16	18	0
MALCOLM KENYATTA	4	3.05%	<div><div></div></div>	4	0	0
JOHN FETTERMAN	91	69.47%	<div><div></div></div>	56	35	0
Write-In Totals	0	0.00%	<div><div></div></div>	0	0	0
Total Votes Cast	131	100.00%	<div><div></div></div>	78	53	0
Overvotes	0			0	0	0
Undervotes	3			3	0	0

DEM GOVERNOR

Vote For 1

	TOTAL	VOTE %		ELECTIO N DAY	MAIL VOTE	PROVISI ONAL
JOSH SHAPIRO	124	98.41%	<div><div></div></div>	73	51	0
Write-In Totals	2	1.59%	<div><div></div></div>	2	0	0
Total Votes Cast	126	100.00%	<div><div></div></div>	75	51	0
Overvotes	0			0	0	0
Undervotes	8			6	2	0

DEM LIEUTENANT GOVERNOR

Vote For 1

	TOTAL	VOTE %		ELECTIO N DAY	MAIL VOTE	PROVISI ONAL
AUSTIN DAVIS	96	76.19%	<div><div></div></div>	53	43	0
RAY SOSA	7	5.56%	<div><div></div></div>	4	3	0
BRIAN SIMS	19	15.08%	<div><div></div></div>	13	6	0
Write-In Totals	4	3.17%	<div><div></div></div>	4	0	0
Total Votes Cast	126	100.00%	<div><div></div></div>	74	52	0
Overvotes	0			0	0	0
Undervotes	8			7	1	0

Union Twp 2

DEM REPRESENTATIVE IN CONGRESS 16TH DISTRICT

Vote For 1

	TOTAL	VOTE %		ELECTIO N DAY	MAIL VOTE	PROVISI ONAL
DAN PASTORE	15	11.72%	<div><div></div></div>	8	7	0
RICK TELESZ	113	88.28%	<div><div></div></div>	68	45	0
Write-In Totals	0	0.00%	<div><div></div></div>	0	0	0
Total Votes Cast	128	100.00%	<div><div></div></div>	76	52	0
Overvotes	0			0	0	0
Undervotes	6			5	1	0

DEM SENATOR IN THE GENERAL ASSEMBLY 50TH DISTRICT

Vote For 1

	TOTAL	VOTE %		ELECTIO N DAY	MAIL VOTE	PROVISI ONAL
RIANNA CZECH	113	100.00%	<div><div></div></div>	67	46	0
Write-In Totals	0	0.00%	<div><div></div></div>	0	0	0
Total Votes Cast	113	100.00%	<div><div></div></div>	67	46	0
Overvotes	0			0	0	0
Undervotes	21			14	7	0

DEM REPRESENTATIVE IN THE GENERAL ASSEMBLY 9TH DISTRICT

Vote For 1

	TOTAL	VOTE %		ELECTIO N DAY	MAIL VOTE	PROVISI ONAL
CHRIS SAINATO	132	100.00%	<div><div></div></div>	80	52	0
Write-In Totals	0	0.00%	<div><div></div></div>	0	0	0
Total Votes Cast	132	100.00%	<div><div></div></div>	80	52	0
Overvotes	0			0	0	0
Undervotes	2			1	1	0

DEM MEMBER OF DEMOCRATIC STATE COMMITTEE

Vote For 2

	TOTAL	VOTE %		ELECTIO N DAY	MAIL VOTE	PROVISI ONAL
MIRA LOU THOMPSON	122	96.06%	<div><div></div></div>	70	52	0
Write-In Totals	5	3.94%	<div><div></div></div>	4	1	0
Total Votes Cast	127	100.00%	<div><div></div></div>	74	53	0
Overvotes	0			0	0	0
Undervotes	141			88	53	0

DEM MEMBER OF DEMOCRATIC COUNTY COMMITTEE - MALE Union Twp 2

Vote For 1

	TOTAL	VOTE %		ELECTIO N DAY	MAIL VOTE	PROVISI ONAL
Write-In Totals	10	100.00%	<div><div></div></div>	5	5	0
Total Votes Cast	10	100.00%	<div><div></div></div>	5	5	0
Overvotes	0			0	0	0
Undervotes	124			76	48	0

Union Twp 2

DEM MEMBER OF DEMOCRATIC COUNTY COMMITTEE - FEMALE Union Twp 2

Vote For 1

	TOTAL	VOTE %	ELECTIO N DAY	MAIL VOTE	PROVISI ONAL
Write-In Totals	9	100.00% <div><div></div></div>	4	5	0
Total Votes Cast	9	100.00% <div><div></div></div>	4	5	0
Overvotes	0		0	0	0
Undervotes	125		77	48	0

REP UNITED STATES SENATOR

Vote For 1

	TOTAL	VOTE %	ELECTIO N DAY	MAIL VOTE	PROVISI ONAL
KATHY BARNETTE	11	11.22% <div><div></div></div>	9	2	0
MEHMET OZ	43	43.88% <div><div></div></div>	40	3	0
GEORGE BOCHETTO	2	2.04% <div><div></div></div>	2	0	0
JEFF BARTOS	6	6.12% <div><div></div></div>	5	1	0
DAVE MCCORMICK	27	27.55% <div><div></div></div>	23	4	0
SEAN GALE	1	1.02% <div><div></div></div>	1	0	0
CARLA SANDS	8	8.16% <div><div></div></div>	8	0	0
Write-In Totals	0	0.00% <div><div></div></div>	0	0	0
Total Votes Cast	98	100.00% <div><div></div></div>	88	10	0
Overvotes	0		0	0	0
Undervotes	4		3	1	0

REP GOVERNOR

Vote For 1

	TOTAL	VOTE %	ELECTIO N DAY	MAIL VOTE	PROVISI ONAL
LOU BARLETTA	14	14.29% <div><div></div></div>	14	0	0
DOUGLAS V MASTRIANO	44	44.90% <div><div></div></div>	44	0	0
NCHE ZAMA	0	0.00% <div><div></div></div>	0	0	0
DAVE WHITE	9	9.18% <div><div></div></div>	8	1	0
MELISSA HART	17	17.35% <div><div></div></div>	11	6	0
BILL MCSWAIN	13	13.27% <div><div></div></div>	11	2	0
CHARLIE GEROW	0	0.00% <div><div></div></div>	0	0	0
JOE GALE	0	0.00% <div><div></div></div>	0	0	0
JAKE CORMAN	1	1.02% <div><div></div></div>	0	1	0
Write-In Totals	0	0.00% <div><div></div></div>	0	0	0
Total Votes Cast	98	100.00% <div><div></div></div>	88	10	0
Overvotes	0		0	0	0
Undervotes	4		3	1	0

Union Twp 2

REP LIEUTENANT GOVERNOR

Vote For 1

	TOTAL	VOTE %	ELECTIO N DAY	MAIL VOTE	PROVISI ONAL
CLARICE SCHILLINGER	6	6.32% <div><div></div></div>	4	2	0
JAMES EARL JONES	5	5.26% <div><div></div></div>	5	0	0
RICK SACCONI	12	12.63% <div><div></div></div>	12	0	0
JOHN BROWN	4	4.21% <div><div></div></div>	3	1	0
CHRIS FRYE	43	45.26% <div><div></div></div>	41	2	0
JEFF COLEMAN	3	3.16% <div><div></div></div>	3	0	0
RUSS DIAMOND	5	5.26% <div><div></div></div>	5	0	0
CARRIE LEWIS DELROSSO	14	14.74% <div><div></div></div>	11	3	0
TEDDY DANIELS	3	3.16% <div><div></div></div>	2	1	0
Write-In Totals	0	0.00% <div><div></div></div>	0	0	0
Total Votes Cast	95	100.00% <div><div></div></div>	86	9	0
Overvotes	0		0	0	0
Undervotes	7		5	2	0

REP REPRESENTATIVE IN CONGRESS 16TH DISTRICT

Vote For 1

	TOTAL	VOTE %	ELECTIO N DAY	MAIL VOTE	PROVISI ONAL
MIKE KELLY	89	96.74% <div><div></div></div>	83	6	0
Write-In Totals	3	3.26% <div><div></div></div>	1	2	0
Total Votes Cast	92	100.00% <div><div></div></div>	84	8	0
Overvotes	0		0	0	0
Undervotes	10		7	3	0

REP SENATOR IN THE GENERAL ASSEMBLY 50TH DISTRICT

Vote For 1

	TOTAL	VOTE %	ELECTIO N DAY	MAIL VOTE	PROVISI ONAL
MICHELE BROOKS	80	98.77% <div><div></div></div>	73	7	0
Write-In Totals	1	1.23% <div><div></div></div>	1	0	0
Total Votes Cast	81	100.00% <div><div></div></div>	74	7	0
Overvotes	0		0	0	0
Undervotes	21		17	4	0

REP REPRESENTATIVE IN THE GENERAL ASSEMBLY 9TH DISTRICT

Vote For 1

	TOTAL	VOTE %	ELECTIO N DAY	MAIL VOTE	PROVISI ONAL
DARRYL AUDIA	18	17.82% <div><div></div></div>	16	2	0
NICK KERIN	41	40.59% <div><div></div></div>	35	6	0
MARLA GALLO BROWN	40	39.60% <div><div></div></div>	38	2	0
Write-In Totals	2	1.98% <div><div></div></div>	1	1	0
Total Votes Cast	101	100.00% <div><div></div></div>	90	11	0
Overvotes	0		0	0	0
Undervotes	1		1	0	0

Union Twp 2

REP MEMBER OF REPUBLICAN STATE COMMITTEE

Vote For 2

	TOTAL	VOTE %		ELECTIO N DAY	MAIL VOTE	PROVISI ONAL
SHERRY J PATTON	52	33.99%	<div><div></div></div>	45	7	0
JEANIE STEELE	28	18.30%	<div><div></div></div>	25	3	0
DALE TURNER	73	47.71%	<div><div></div></div>	64	9	0
Write-In Totals	0	0.00%	<div><div></div></div>	0	0	0
Total Votes Cast	153	100.00%	<div><div></div></div>	134	19	0
Overvotes	0			0	0	0
Undervotes	51			48	3	0

Union Twp 3

Statistics

	TOTAL	ELECTIO N DAY	MAIL VOTE	PROVISI ONAL
Registered Voters - Total	843			
Registered Voters - DEMOCRATIC	379			
Registered Voters - REPUBLICAN	363			
Registered Voters - NONPARTISAN	101			
Ballots Cast - Total	314	199	115	0
Ballots Cast - DEMOCRATIC	161	70	91	0
Ballots Cast - REPUBLICAN	153	129	24	0
Ballots Cast - NONPARTISAN	0	0	0	0
Ballots Cast - Blank	0	0	0	0
Voter Turnout - Total	37.25%			
Voter Turnout - DEMOCRATIC	42.48%			
Voter Turnout - REPUBLICAN	42.15%			
Voter Turnout - NONPARTISAN	0.00%			

DEM UNITED STATES SENATOR

Vote For 1

	TOTAL	VOTE %		ELECTIO N DAY	MAIL VOTE	PROVISI ONAL
ALEX KHALIL	2	1.28%	<div><div></div></div>	1	1	0
CONOR LAMB	49	31.41%	<div><div></div></div>	20	29	0
MALCOLM KENYATTA	4	2.56%	<div><div></div></div>	1	3	0
JOHN FETTERMAN	100	64.10%	<div><div></div></div>	43	57	0
Write-In Totals	1	0.64%	<div><div></div></div>	1	0	0
Total Votes Cast	156	100.00%	<div><div></div></div>	66	90	0
Overvotes	0			0	0	0
Undervotes	5			4	1	0

DEM GOVERNOR

Vote For 1

	TOTAL	VOTE %		ELECTIO N DAY	MAIL VOTE	PROVISI ONAL
JOSH SHAPIRO	152	98.06%	<div><div></div></div>	63	89	0
Write-In Totals	3	1.94%	<div><div></div></div>	2	1	0
Total Votes Cast	155	100.00%	<div><div></div></div>	65	90	0
Overvotes	0			0	0	0
Undervotes	6			5	1	0

DEM LIEUTENANT GOVERNOR

Vote For 1

	TOTAL	VOTE %		ELECTIO N DAY	MAIL VOTE	PROVISI ONAL
AUSTIN DAVIS	120	82.19%	<div><div></div></div>	48	72	0
RAY SOSA	7	4.79%	<div><div></div></div>	2	5	0
BRIAN SIMS	16	10.96%	<div><div></div></div>	9	7	0
Write-In Totals	3	2.05%	<div><div></div></div>	3	0	0
Total Votes Cast	146	100.00%	<div><div></div></div>	62	84	0
Overvotes	0			0	0	0
Undervotes	15			8	7	0

Union Twp 3

DEM REPRESENTATIVE IN CONGRESS 16TH DISTRICT

Vote For 1

	TOTAL	VOTE %		ELECTIO N DAY	MAIL VOTE	PROVISI ONAL
DAN PASTORE	22	14.19%	<div><div></div></div>	7	15	0
RICK TELESZ	132	85.16%	<div><div></div></div>	61	71	0
Write-In Totals	1	0.65%	<div><div></div></div>	1	0	0
Total Votes Cast	155	100.00%	<div><div></div></div>	69	86	0
Overvotes	0			0	0	0
Undervotes	6			1	5	0

DEM SENATOR IN THE GENERAL ASSEMBLY 50TH DISTRICT

Vote For 1

	TOTAL	VOTE %		ELECTIO N DAY	MAIL VOTE	PROVISI ONAL
RIANNA CZECH	129	100.00%	<div><div></div></div>	53	76	0
Write-In Totals	0	0.00%	<div><div></div></div>	0	0	0
Total Votes Cast	129	100.00%	<div><div></div></div>	53	76	0
Overvotes	0			0	0	0
Undervotes	32			17	15	0

DEM REPRESENTATIVE IN THE GENERAL ASSEMBLY 9TH DISTRICT

Vote For 1

	TOTAL	VOTE %		ELECTIO N DAY	MAIL VOTE	PROVISI ONAL
CHRIS SAINATO	142	93.42%	<div><div></div></div>	59	83	0
Write-In Totals	10	6.58%	<div><div></div></div>	6	4	0
Total Votes Cast	152	100.00%	<div><div></div></div>	65	87	0
Overvotes	0			0	0	0
Undervotes	9			5	4	0

DEM MEMBER OF DEMOCRATIC STATE COMMITTEE

Vote For 2

	TOTAL	VOTE %		ELECTIO N DAY	MAIL VOTE	PROVISI ONAL
MIRA LOU THOMPSON	140	95.89%	<div><div></div></div>	59	81	0
Write-In Totals	6	4.11%	<div><div></div></div>	3	3	0
Total Votes Cast	146	100.00%	<div><div></div></div>	62	84	0
Overvotes	0			0	0	0
Undervotes	176			78	98	0

DEM MEMBER OF DEMOCRATIC COUNTY COMMITTEE - MALE Union Twp 3

Vote For 1

	TOTAL	VOTE %		ELECTIO N DAY	MAIL VOTE	PROVISI ONAL
Write-In Totals	19	100.00%	<div><div></div></div>	7	12	0
Total Votes Cast	19	100.00%	<div><div></div></div>	7	12	0
Overvotes	0			0	0	0
Undervotes	142			63	79	0

Union Twp 3

DEM MEMBER OF DEMOCRATIC COUNTY COMMITTEE - FEMALE Union Twp 3

Vote For 1

	TOTAL	VOTE %	ELECTIO N DAY	MAIL VOTE	PROVISI ONAL
Write-In Totals	12	100.00% <div><div></div></div>	3	9	0
Total Votes Cast	12	100.00% <div><div></div></div>	3	9	0
Overvotes	0		0	0	0
Undervotes	149		67	82	0

REP UNITED STATES SENATOR

Vote For 1

	TOTAL	VOTE %	ELECTIO N DAY	MAIL VOTE	PROVISI ONAL
KATHY BARNETTE	25	16.67% <div><div></div></div>	22	3	0
MEHMET OZ	60	40.00% <div><div></div></div>	51	9	0
GEORGE BOCHETTO	1	0.67% <div><div></div></div>	1	0	0
JEFF BARTOS	3	2.00% <div><div></div></div>	2	1	0
DAVE MCCORMICK	52	34.67% <div><div></div></div>	42	10	0
SEAN GALE	2	1.33% <div><div></div></div>	1	1	0
CARLA SANDS	7	4.67% <div><div></div></div>	7	0	0
Write-In Totals	0	0.00% <div><div></div></div>	0	0	0
Total Votes Cast	150	100.00% <div><div></div></div>	126	24	0
Overvotes	0		0	0	0
Undervotes	3		3	0	0

REP GOVERNOR

Vote For 1

	TOTAL	VOTE %	ELECTIO N DAY	MAIL VOTE	PROVISI ONAL
LOU BARLETTA	16	10.60% <div><div></div></div>	15	1	0
DOUGLAS V MASTRIANO	63	41.72% <div><div></div></div>	63	0	0
NCHE ZAMA	0	0.00% <div><div></div></div>	0	0	0
DAVE WHITE	13	8.61% <div><div></div></div>	7	6	0
MELISSA HART	19	12.58% <div><div></div></div>	12	7	0
BILL MCSWAIN	35	23.18% <div><div></div></div>	25	10	0
CHARLIE GEROW	1	0.66% <div><div></div></div>	1	0	0
JOE GALE	2	1.32% <div><div></div></div>	2	0	0
JAKE CORMAN	2	1.32% <div><div></div></div>	2	0	0
Write-In Totals	0	0.00% <div><div></div></div>	0	0	0
Total Votes Cast	151	100.00% <div><div></div></div>	127	24	0
Overvotes	1		1	0	0
Undervotes	1		1	0	0

Union Twp 3

REP LIEUTENANT GOVERNOR

Vote For 1

	TOTAL	VOTE %	ELECTIO N DAY	MAIL VOTE	PROVISI ONAL
CLARICE SCHILLINGER	2	1.33%	2	0	0
JAMES EARL JONES	3	2.00%	3	0	0
RICK SACCONI	13	8.67%	10	3	0
JOHN BROWN	4	2.67%	4	0	0
CHRIS FRYE	78	52.00%	64	14	0
JEFF COLEMAN	3	2.00%	1	2	0
RUSS DIAMOND	4	2.67%	4	0	0
CARRIE LEWIS DELROSSO	38	25.33%	33	5	0
TEDDY DANIELS	5	3.33%	5	0	0
Write-In Totals	0	0.00%	0	0	0
Total Votes Cast	150	100.00%	126	24	0
Overvotes	0		0	0	0
Undervotes	3		3	0	0

REP REPRESENTATIVE IN CONGRESS 16TH DISTRICT

Vote For 1

	TOTAL	VOTE %	ELECTIO N DAY	MAIL VOTE	PROVISI ONAL
MIKE KELLY	140	100.00%	119	21	0
Write-In Totals	0	0.00%	0	0	0
Total Votes Cast	140	100.00%	119	21	0
Overvotes	0		0	0	0
Undervotes	13		10	3	0

REP SENATOR IN THE GENERAL ASSEMBLY 50TH DISTRICT

Vote For 1

	TOTAL	VOTE %	ELECTIO N DAY	MAIL VOTE	PROVISI ONAL
MICHELE BROOKS	137	99.28%	114	23	0
Write-In Totals	1	0.72%	1	0	0
Total Votes Cast	138	100.00%	115	23	0
Overvotes	0		0	0	0
Undervotes	15		14	1	0

REP REPRESENTATIVE IN THE GENERAL ASSEMBLY 9TH DISTRICT

Vote For 1

	TOTAL	VOTE %	ELECTIO N DAY	MAIL VOTE	PROVISI ONAL
DARRYL AUDIA	23	15.33%	18	5	0
NICK KERIN	55	36.67%	51	4	0
MARLA GALLO BROWN	72	48.00%	58	14	0
Write-In Totals	0	0.00%	0	0	0
Total Votes Cast	150	100.00%	127	23	0
Overvotes	0		0	0	0
Undervotes	3		2	1	0

Union Twp 3

REP MEMBER OF REPUBLICAN STATE COMMITTEE

Vote For 2

	TOTAL	VOTE %		ELECTIO N DAY	MAIL VOTE	PROVISI ONAL
SHERRY J PATTON	80	33.06%	<div><div></div></div>	60	20	0
JEANIE STEELE	41	16.94%	<div><div></div></div>	36	5	0
DALE TURNER	118	48.76%	<div><div></div></div>	99	19	0
Write-In Totals	3	1.24%	<div><div></div></div>	3	0	0
Total Votes Cast	242	100.00%	<div><div></div></div>	198	44	0
Overvotes	0			0	0	0
Undervotes	64			60	4	0

Union Twp 4

Statistics

	TOTAL	ELECTIO N DAY	MAIL VOTE	PROVISI ONAL
Registered Voters - Total	940			
Registered Voters - DEMOCRATIC	454			
Registered Voters - REPUBLICAN	368			
Registered Voters - NONPARTISAN	118			
Ballots Cast - Total	278	220	58	0
Ballots Cast - DEMOCRATIC	144	97	47	0
Ballots Cast - REPUBLICAN	134	123	11	0
Ballots Cast - NONPARTISAN	0	0	0	0
Ballots Cast - Blank	2	2	0	0
Voter Turnout - Total	29.57%			
Voter Turnout - DEMOCRATIC	31.72%			
Voter Turnout - REPUBLICAN	36.41%			
Voter Turnout - NONPARTISAN	0.00%			

DEM UNITED STATES SENATOR

Vote For 1

	TOTAL	VOTE %		ELECTIO N DAY	MAIL VOTE	PROVISI ONAL
ALEX KHALIL	2	1.44%	<div><div></div></div>	2	0	0
CONOR LAMB	46	33.09%	<div><div></div></div>	27	19	0
MALCOLM KENYATTA	8	5.76%	<div><div></div></div>	6	2	0
JOHN FETTERMAN	80	57.55%	<div><div></div></div>	54	26	0
Write-In Totals	3	2.16%	<div><div></div></div>	3	0	0
Total Votes Cast	139	100.00%	<div><div></div></div>	92	47	0
Overvotes	0			0	0	0
Undervotes	5			5	0	0

DEM GOVERNOR

Vote For 1

	TOTAL	VOTE %		ELECTIO N DAY	MAIL VOTE	PROVISI ONAL
JOSH SHAPIRO	123	94.62%	<div><div></div></div>	78	45	0
Write-In Totals	7	5.38%	<div><div></div></div>	7	0	0
Total Votes Cast	130	100.00%	<div><div></div></div>	85	45	0
Overvotes	0			0	0	0
Undervotes	14			12	2	0

DEM LIEUTENANT GOVERNOR

Vote For 1

	TOTAL	VOTE %		ELECTIO N DAY	MAIL VOTE	PROVISI ONAL
AUSTIN DAVIS	102	77.86%	<div><div></div></div>	61	41	0
RAY SOSA	7	5.34%	<div><div></div></div>	6	1	0
BRIAN SIMS	18	13.74%	<div><div></div></div>	13	5	0
Write-In Totals	4	3.05%	<div><div></div></div>	4	0	0
Total Votes Cast	131	100.00%	<div><div></div></div>	84	47	0
Overvotes	0			0	0	0
Undervotes	13			13	0	0

Union Twp 4

DEM REPRESENTATIVE IN CONGRESS 16TH DISTRICT

Vote For 1

	TOTAL	VOTE %		ELECTIO N DAY	MAIL VOTE	PROVISI ONAL
DAN PASTORE	15	11.11%	<div><div></div></div>	12	3	0
RICK TELESZ	117	86.67%	<div><div></div></div>	74	43	0
Write-In Totals	3	2.22%	<div><div></div></div>	3	0	0
Total Votes Cast	135	100.00%	<div><div></div></div>	89	46	0
Overvotes	0			0	0	0
Undervotes	9			8	1	0

DEM SENATOR IN THE GENERAL ASSEMBLY 50TH DISTRICT

Vote For 1

	TOTAL	VOTE %		ELECTIO N DAY	MAIL VOTE	PROVISI ONAL
RIANNA CZECH	113	97.41%	<div><div></div></div>	69	44	0
Write-In Totals	3	2.59%	<div><div></div></div>	3	0	0
Total Votes Cast	116	100.00%	<div><div></div></div>	72	44	0
Overvotes	0			0	0	0
Undervotes	28			25	3	0

DEM REPRESENTATIVE IN THE GENERAL ASSEMBLY 9TH DISTRICT

Vote For 1

	TOTAL	VOTE %		ELECTIO N DAY	MAIL VOTE	PROVISI ONAL
CHRIS SAINATO	124	95.38%	<div><div></div></div>	79	45	0
Write-In Totals	6	4.62%	<div><div></div></div>	6	0	0
Total Votes Cast	130	100.00%	<div><div></div></div>	85	45	0
Overvotes	0			0	0	0
Undervotes	14			12	2	0

DEM MEMBER OF DEMOCRATIC STATE COMMITTEE

Vote For 2

	TOTAL	VOTE %		ELECTIO N DAY	MAIL VOTE	PROVISI ONAL
MIRA LOU THOMPSON	120	93.75%	<div><div></div></div>	75	45	0
Write-In Totals	8	6.25%	<div><div></div></div>	8	0	0
Total Votes Cast	128	100.00%	<div><div></div></div>	83	45	0
Overvotes	0			0	0	0
Undervotes	160			111	49	0

DEM MEMBER OF DEMOCRATIC COUNTY COMMITTEE - MALE Union Twp 4



Vote For 1

	TOTAL	VOTE %		ELECTIO N DAY	MAIL VOTE	PROVISI ONAL
Write-In Totals	13	100.00%	<div><div></div></div>	11	2	0
Total Votes Cast	13	100.00%	<div><div></div></div>	11	2	0
Overvotes	0			0	0	0
Undervotes	131			86	45	0

Union Twp 4










DEM MEMBER OF DEMOCRATIC COUNTY COMMITTEE - FEMALE Union Twp 4

Vote For 1

	TOTAL	VOTE %	ELECTIO N DAY	MAIL VOTE	PROVISI ONAL
Write-In Totals	13	100.00% 	9	4	0
Total Votes Cast	13	100.00% 	9	4	0
Overvotes	0		0	0	0
Undervotes	131		88	43	0












REP UNITED STATES SENATOR

Vote For 1

	TOTAL	VOTE %	ELECTIO N DAY	MAIL VOTE	PROVISI ONAL
KATHY BARNETTE	23	17.69% 	23	0	0
MEHMET OZ	59	45.38% 	57	2	0
GEORGE BOCHETTO	3	2.31% 	2	1	0
JEFF BARTOS	4	3.08% 	3	1	0
DAVE MCCORMICK	31	23.85% 	26	5	0
SEAN GALE	0	0.00% 	0	0	0
CARLA SANDS	9	6.92% 	7	2	0
Write-In Totals	1	0.77% 	1	0	0
Total Votes Cast	130	100.00% 	119	11	0
Overvotes	0		0	0	0
Undervotes	3		3	0	0

REP GOVERNOR

Vote For 1

	TOTAL	VOTE %	ELECTIO N DAY	MAIL VOTE	PROVISI ONAL
LOU BARLETTA	17	12.78% 	16	1	0
DOUGLAS V MASTRIANO	66	49.62% 	64	2	0
NCHE ZAMA	1	0.75% 	0	1	0
DAVE WHITE	8	6.02% 	6	2	0
MELISSA HART	17	12.78% 	14	3	0
BILL MCSWAIN	18	13.53% 	16	2	0
CHARLIE GEROW	1	0.75% 	1	0	0
JOE GALE	0	0.00% 	0	0	0
JAKE CORMAN	4	3.01% 	4	0	0
Write-In Totals	1	0.75% 	1	0	0
Total Votes Cast	133	100.00% 	122	11	0
Overvotes	0		0	0	0
Undervotes	1		1	0	0

Union Twp 4

REP LIEUTENANT GOVERNOR

Vote For 1

	TOTAL	VOTE %	ELECTIO N DAY	MAIL VOTE	PROVISI ONAL
CLARICE SCHILLINGER	1	0.81% <div><div></div></div>	1	0	0
JAMES EARL JONES	4	3.23% <div><div></div></div>	4	0	0
RICK SACCONI	10	8.06% <div><div></div></div>	10	0	0
JOHN BROWN	3	2.42% <div><div></div></div>	3	0	0
CHRIS FRYE	59	47.58% <div><div></div></div>	54	5	0
JEFF COLEMAN	3	2.42% <div><div></div></div>	3	0	0
RUSS DIAMOND	4	3.23% <div><div></div></div>	4	0	0
CARRIE LEWIS DELROSSO	31	25.00% <div><div></div></div>	30	1	0
TEDDY DANIELS	9	7.26% <div><div></div></div>	5	4	0
Write-In Totals	0	0.00% <div><div></div></div>	0	0	0
Total Votes Cast	124	100.00% <div><div></div></div>	114	10	0
Overvotes	0		0	0	0
Undervotes	10		9	1	0

REP REPRESENTATIVE IN CONGRESS 16TH DISTRICT

Vote For 1

	TOTAL	VOTE %	ELECTIO N DAY	MAIL VOTE	PROVISI ONAL
MIKE KELLY	122	100.00% <div><div></div></div>	113	9	0
Write-In Totals	0	0.00% <div><div></div></div>	0	0	0
Total Votes Cast	122	100.00% <div><div></div></div>	113	9	0
Overvotes	0		0	0	0
Undervotes	12		10	2	0

REP SENATOR IN THE GENERAL ASSEMBLY 50TH DISTRICT

Vote For 1

	TOTAL	VOTE %	ELECTIO N DAY	MAIL VOTE	PROVISI ONAL
MICHELE BROOKS	117	100.00% <div><div></div></div>	108	9	0
Write-In Totals	0	0.00% <div><div></div></div>	0	0	0
Total Votes Cast	117	100.00% <div><div></div></div>	108	9	0
Overvotes	0		0	0	0
Undervotes	17		15	2	0

REP REPRESENTATIVE IN THE GENERAL ASSEMBLY 9TH DISTRICT

Vote For 1

	TOTAL	VOTE %	ELECTIO N DAY	MAIL VOTE	PROVISI ONAL
DARRYL AUDIA	28	22.05% <div><div></div></div>	24	4	0
NICK KERIN	37	29.13% <div><div></div></div>	33	4	0
MARLA GALLO BROWN	61	48.03% <div><div></div></div>	59	2	0
Write-In Totals	1	0.79% <div><div></div></div>	1	0	0
Total Votes Cast	127	100.00% <div><div></div></div>	117	10	0
Overvotes	0		0	0	0
Undervotes	7		6	1	0

Union Twp 4

REP MEMBER OF REPUBLICAN STATE COMMITTEE

Vote For 2

	TOTAL	VOTE %		ELECTIO N DAY	MAIL VOTE	PROVISI ONAL
SHERRY J PATTON	81	38.39%	<div><div></div></div>	73	8	0
JEANIE STEELE	26	12.32%	<div><div></div></div>	23	3	0
DALE TURNER	104	49.29%	<div><div></div></div>	94	10	0
Write-In Totals	0	0.00%	<div><div></div></div>	0	0	0
Total Votes Cast	211	100.00%	<div><div></div></div>	190	21	0
Overvotes	0			0	0	0
Undervotes	57			56	1	0

Washington Twp

Statistics

	TOTAL	ELECTIO N DAY	MAIL VOTE	PROVISI ONAL
Registered Voters - Total	540			
Registered Voters - DEMOCRATIC	136			
Registered Voters - REPUBLICAN	342			
Registered Voters - NONPARTISAN	62			
Ballots Cast - Total	229	196	33	0
Ballots Cast - DEMOCRATIC	63	39	24	0
Ballots Cast - REPUBLICAN	166	157	9	0
Ballots Cast - NONPARTISAN	0	0	0	0
Ballots Cast - Blank	0	0	0	0
Voter Turnout - Total	42.41%			
Voter Turnout - DEMOCRATIC	46.32%			
Voter Turnout - REPUBLICAN	48.54%			
Voter Turnout - NONPARTISAN	0.00%			

DEM UNITED STATES SENATOR

Vote For 1

	TOTAL	VOTE %		ELECTIO N DAY	MAIL VOTE	PROVISI ONAL
ALEX KHALIL	1	1.67%	<div><div></div></div>	1	0	0
CONOR LAMB	28	46.67%	<div><div></div></div>	16	12	0
MALCOLM KENYATTA	0	0.00%	<div><div></div></div>	0	0	0
JOHN FETTERMAN	31	51.67%	<div><div></div></div>	20	11	0
Write-In Totals	0	0.00%	<div><div></div></div>	0	0	0
Total Votes Cast	60	100.00%	<div><div></div></div>	37	23	0
Overvotes	0			0	0	0
Undervotes	3			2	1	0

DEM GOVERNOR

Vote For 1

	TOTAL	VOTE %		ELECTIO N DAY	MAIL VOTE	PROVISI ONAL
JOSH SHAPIRO	58	96.67%	<div><div></div></div>	37	21	0
Write-In Totals	2	3.33%	<div><div></div></div>	2	0	0
Total Votes Cast	60	100.00%	<div><div></div></div>	39	21	0
Overvotes	0			0	0	0
Undervotes	3			0	3	0

DEM LIEUTENANT GOVERNOR

Vote For 1

	TOTAL	VOTE %		ELECTIO N DAY	MAIL VOTE	PROVISI ONAL
AUSTIN DAVIS	38	67.86%	<div><div></div></div>	24	14	0
RAY SOSA	6	10.71%	<div><div></div></div>	4	2	0
BRIAN SIMS	11	19.64%	<div><div></div></div>	9	2	0
Write-In Totals	1	1.79%	<div><div></div></div>	0	1	0
Total Votes Cast	56	100.00%	<div><div></div></div>	37	19	0
Overvotes	0			0	0	0
Undervotes	7			2	5	0

Washington Twp

DEM REPRESENTATIVE IN CONGRESS 16TH DISTRICT

Vote For 1

	TOTAL	VOTE %	ELECTIO N DAY	MAIL VOTE	PROVISI ONAL
DAN PASTORE	7	11.67% <div><div></div></div>	3	4	0
RICK TELESZ	52	86.67% <div><div></div></div>	36	16	0
Write-In Totals	1	1.67% <div><div></div></div>	0	1	0
Total Votes Cast	60	100.00% <div><div></div></div>	39	21	0
Overvotes	0		0	0	0
Undervotes	3		0	3	0

DEM SENATOR IN THE GENERAL ASSEMBLY 50TH DISTRICT

Vote For 1

	TOTAL	VOTE %	ELECTIO N DAY	MAIL VOTE	PROVISI ONAL
RIANNA CZECH	54	98.18% <div><div></div></div>	35	19	0
Write-In Totals	1	1.82% <div><div></div></div>	0	1	0
Total Votes Cast	55	100.00% <div><div></div></div>	35	20	0
Overvotes	0		0	0	0
Undervotes	8		4	4	0

DEM REPRESENTATIVE IN THE GENERAL ASSEMBLY 8TH DISTRICT

Vote For 1

	TOTAL	VOTE %	ELECTIO N DAY	MAIL VOTE	PROVISI ONAL
Write-In Totals	5	100.00% <div><div></div></div>	3	2	0
Total Votes Cast	5	100.00% <div><div></div></div>	3	2	0
Overvotes	0		0	0	0
Undervotes	58		36	22	0

DEM MEMBER OF DEMOCRATIC STATE COMMITTEE

Vote For 2

	TOTAL	VOTE %	ELECTIO N DAY	MAIL VOTE	PROVISI ONAL
MIRA LOU THOMPSON	53	96.36% <div><div></div></div>	35	18	0
Write-In Totals	2	3.64% <div><div></div></div>	1	1	0
Total Votes Cast	55	100.00% <div><div></div></div>	36	19	0
Overvotes	0		0	0	0
Undervotes	71		42	29	0

DEM MEMBER OF DEMOCRATIC COUNTY COMMITTEE - MALE Washington Twp

Vote For 1

	TOTAL	VOTE %	ELECTIO N DAY	MAIL VOTE	PROVISI ONAL
Write-In Totals	5	100.00% <div><div></div></div>	4	1	0
Total Votes Cast	5	100.00% <div><div></div></div>	4	1	0
Overvotes	0		0	0	0
Undervotes	58		35	23	0

Washington Twp

DEM MEMBER OF DEMOCRATIC COUNTY COMMITTEE - FEMALE Washington Twp

Vote For 1

	TOTAL	VOTE %	ELECTIO N DAY	MAIL VOTE	PROVISI ONAL
Write-In Totals	3	100.00%	2	1	0
Total Votes Cast	3	100.00%	2	1	0
Overvotes	0		0	0	0
Undervotes	60		37	23	0

REP UNITED STATES SENATOR

Vote For 1

	TOTAL	VOTE %	ELECTIO N DAY	MAIL VOTE	PROVISI ONAL
KATHY BARNETTE	47	29.01%	45	2	0
MEHMET OZ	38	23.46%	34	4	0
GEORGE BOCHETTO	0	0.00%	0	0	0
JEFF BARTOS	14	8.64%	14	0	0
DAVE MCCORMICK	57	35.19%	54	3	0
SEAN GALE	1	0.62%	1	0	0
CARLA SANDS	5	3.09%	5	0	0
Write-In Totals	0	0.00%	0	0	0
Total Votes Cast	162	100.00%	153	9	0
Overvotes	1		1	0	0
Undervotes	3		3	0	0

REP GOVERNOR

Vote For 1

	TOTAL	VOTE %	ELECTIO N DAY	MAIL VOTE	PROVISI ONAL
LOU BARLETTA	12	7.32%	12	0	0
DOUGLAS V MASTRIANO	114	69.51%	111	3	0
NCHE ZAMA	0	0.00%	0	0	0
DAVE WHITE	14	8.54%	12	2	0
MELISSA HART	11	6.71%	10	1	0
BILL MCSWAIN	11	6.71%	8	3	0
CHARLIE GEROW	0	0.00%	0	0	0
JOE GALE	1	0.61%	1	0	0
JAKE CORMAN	0	0.00%	0	0	0
Write-In Totals	1	0.61%	1	0	0
Total Votes Cast	164	100.00%	155	9	0
Overvotes	0		0	0	0
Undervotes	2		2	0	0

Washington Twp

REP LIEUTENANT GOVERNOR

Vote For 1

	TOTAL	VOTE %	ELECTIO N DAY	MAIL VOTE	PROVISI ONAL
CLARICE SCHILLINGER	1	0.63% <div><div></div></div>	1	0	0
JAMES EARL JONES	7	4.40% <div><div></div></div>	7	0	0
RICK SACCONI	11	6.92% <div><div></div></div>	11	0	0
JOHN BROWN	3	1.89% <div><div></div></div>	3	0	0
CHRIS FRYE	77	48.43% <div><div></div></div>	72	5	0
JEFF COLEMAN	7	4.40% <div><div></div></div>	6	1	0
RUSS DIAMOND	4	2.52% <div><div></div></div>	4	0	0
CARRIE LEWIS DELROSSO	30	18.87% <div><div></div></div>	27	3	0
TEDDY DANIELS	19	11.95% <div><div></div></div>	19	0	0
Write-In Totals	0	0.00% <div><div></div></div>	0	0	0
Total Votes Cast	159	100.00% <div><div></div></div>	150	9	0
Overvotes	0		0	0	0
Undervotes	7		7	0	0

REP REPRESENTATIVE IN CONGRESS 16TH DISTRICT

Vote For 1

	TOTAL	VOTE %	ELECTIO N DAY	MAIL VOTE	PROVISI ONAL
MIKE KELLY	160	98.77% <div><div></div></div>	151	9	0
Write-In Totals	2	1.23% <div><div></div></div>	2	0	0
Total Votes Cast	162	100.00% <div><div></div></div>	153	9	0
Overvotes	0		0	0	0
Undervotes	4		4	0	0

REP SENATOR IN THE GENERAL ASSEMBLY 50TH DISTRICT

Vote For 1

	TOTAL	VOTE %	ELECTIO N DAY	MAIL VOTE	PROVISI ONAL
MICHELE BROOKS	161	100.00% <div><div></div></div>	152	9	0
Write-In Totals	0	0.00% <div><div></div></div>	0	0	0
Total Votes Cast	161	100.00% <div><div></div></div>	152	9	0
Overvotes	0		0	0	0
Undervotes	5		5	0	0

REP REPRESENTATIVE IN THE GENERAL ASSEMBLY 8TH DISTRICT

Vote For 1

	TOTAL	VOTE %	ELECTIO N DAY	MAIL VOTE	PROVISI ONAL
JOHN L KENNEDY	42	25.77% <div><div></div></div>	38	4	0
ERIC O DITULLIO	2	1.23% <div><div></div></div>	1	1	0
AARON BERNSTINE	118	72.39% <div><div></div></div>	114	4	0
Write-In Totals	1	0.61% <div><div></div></div>	1	0	0
Total Votes Cast	163	100.00% <div><div></div></div>	154	9	0
Overvotes	0		0	0	0
Undervotes	3		3	0	0

Washington Twp

REP MEMBER OF REPUBLICAN STATE COMMITTEE

Vote For 2

	TOTAL	VOTE %		ELECTIO N DAY	MAIL VOTE	PROVISI ONAL
SHERRY J PATTON	39	14.94%	<div><div></div></div>	37	2	0
JEANIE STEELE	98	37.55%	<div><div></div></div>	92	6	0
DALE TURNER	122	46.74%	<div><div></div></div>	113	9	0
Write-In Totals	2	0.77%	<div><div></div></div>	2	0	0
Total Votes Cast	261	100.00%	<div><div></div></div>	244	17	0
Overvotes	0			0	0	0
Undervotes	71			70	1	0







Wayne Twp 1

Statistics

	TOTAL	ELECTIO N DAY	MAIL VOTE	PROVISI ONAL
Registered Voters - Total	588			
Registered Voters - DEMOCRATIC	245			
Registered Voters - REPUBLICAN	278			
Registered Voters - NONPARTISAN	65			
Ballots Cast - Total	229	180	49	0
Ballots Cast - DEMOCRATIC	106	70	36	0
Ballots Cast - REPUBLICAN	123	110	13	0
Ballots Cast - NONPARTISAN	0	0	0	0
Ballots Cast - Blank	0	0	0	0
Voter Turnout - Total	38.95%			
Voter Turnout - DEMOCRATIC	43.27%			
Voter Turnout - REPUBLICAN	44.24%			
Voter Turnout - NONPARTISAN	0.00%			




DEM UNITED STATES SENATOR

Vote For 1

	TOTAL	VOTE %	ELECTIO N DAY	MAIL VOTE	PROVISI ONAL
ALEX KHALIL	3	2.91% 	3	0	0
CONOR LAMB	33	32.04% 	20	13	0
MALCOLM KENYATTA	3	2.91% 	3	0	0
JOHN FETTERMAN	63	61.16% 	40	23	0
Write-In Totals	1	0.97% 	1	0	0
Total Votes Cast	103	100.00% 	67	36	0
Overvotes	2		2	0	0
Undervotes	1		1	0	0






DEM GOVERNOR

Vote For 1

	TOTAL	VOTE %	ELECTIO N DAY	MAIL VOTE	PROVISI ONAL
JOSH SHAPIRO	94	97.92% 	59	35	0
Write-In Totals	2	2.08% 	2	0	0
Total Votes Cast	96	100.00% 	61	35	0
Overvotes	0		0	0	0
Undervotes	10		9	1	0

DEM LIEUTENANT GOVERNOR

Vote For 1

	TOTAL	VOTE %	ELECTIO N DAY	MAIL VOTE	PROVISI ONAL
AUSTIN DAVIS	78	78.79% 	45	33	0
RAY SOSA	5	5.05% 	5	0	0
BRIAN SIMS	15	15.15% 	13	2	0
Write-In Totals	1	1.01% 	1	0	0
Total Votes Cast	99	100.00% 	64	35	0
Overvotes	1		1	0	0
Undervotes	6		5	1	0

Wayne Twp 1

DEM REPRESENTATIVE IN CONGRESS 16TH DISTRICT

Vote For 1

	TOTAL	VOTE %		ELECTIO N DAY	MAIL VOTE	PROVISI ONAL
DAN PASTORE	19	19.19%	<div><div></div></div>	12	7	0
RICK TELESZ	80	80.81%	<div><div></div></div>	52	28	0
Write-In Totals	0	0.00%	<div><div></div></div>	0	0	0
Total Votes Cast	99	100.00%	<div><div></div></div>	64	35	0
Overvotes	1			1	0	0
Undervotes	6			5	1	0

DEM REPRESENTATIVE IN THE GENERAL ASSEMBLY 8TH DISTRICT

Vote For 1

	TOTAL	VOTE %		ELECTIO N DAY	MAIL VOTE	PROVISI ONAL
Write-In Totals	4	100.00%	<div><div></div></div>	4	0	0
Total Votes Cast	4	100.00%	<div><div></div></div>	4	0	0
Overvotes	0			0	0	0
Undervotes	102			66	36	0

DEM MEMBER OF DEMOCRATIC STATE COMMITTEE

Vote For 2

	TOTAL	VOTE %		ELECTIO N DAY	MAIL VOTE	PROVISI ONAL
MIRA LOU THOMPSON	86	98.85%	<div><div></div></div>	52	34	0
Write-In Totals	1	1.15%	<div><div></div></div>	1	0	0
Total Votes Cast	87	100.00%	<div><div></div></div>	53	34	0
Overvotes	0			0	0	0
Undervotes	125			87	38	0

DEM MEMBER OF DEMOCRATIC COUNTY COMMITTEE - MALE Wayne Twp 1

Vote For 1

	TOTAL	VOTE %		ELECTIO N DAY	MAIL VOTE	PROVISI ONAL
Write-In Totals	6	100.00%	<div><div></div></div>	6	0	0
Total Votes Cast	6	100.00%	<div><div></div></div>	6	0	0
Overvotes	0			0	0	0
Undervotes	100			64	36	0

DEM MEMBER OF DEMOCRATIC COUNTY COMMITTEE - FEMALE Wayne Twp 1

Vote For 1

	TOTAL	VOTE %		ELECTIO N DAY	MAIL VOTE	PROVISI ONAL
Write-In Totals	7	100.00%	<div><div></div></div>	6	1	0
Total Votes Cast	7	100.00%	<div><div></div></div>	6	1	0
Overvotes	0			0	0	0
Undervotes	99			64	35	0

Wayne Twp 1

REP UNITED STATES SENATOR

Vote For 1

	TOTAL	VOTE %		ELECTIO N DAY	MAIL VOTE	PROVISI ONAL
KATHY BARNETTE	19	16.10%	<div><div></div></div>	17	2	0
MEHMET OZ	44	37.29%	<div><div></div></div>	42	2	0
GEORGE BOCHETTO	1	0.85%	<div><div></div></div>	1	0	0
JEFF BARTOS	6	5.08%	<div><div></div></div>	4	2	0
DAVE MCCORMICK	39	33.05%	<div><div></div></div>	34	5	0
SEAN GALE	0	0.00%	<div><div></div></div>	0	0	0
CARLA SANDS	9	7.63%	<div><div></div></div>	8	1	0
Write-In Totals	0	0.00%	<div><div></div></div>	0	0	0
Total Votes Cast	118	100.00%	<div><div></div></div>	106	12	0
Overvotes	2			1	1	0
Undervotes	3			3	0	0

REP GOVERNOR

Vote For 1

	TOTAL	VOTE %		ELECTIO N DAY	MAIL VOTE	PROVISI ONAL
LOU BARLETTA	22	18.18%	<div><div></div></div>	22	0	0
DOUGLAS V MASTRIANO	58	47.93%	<div><div></div></div>	54	4	0
NCHE ZAMA	0	0.00%	<div><div></div></div>	0	0	0
DAVE WHITE	9	7.44%	<div><div></div></div>	6	3	0
MELISSA HART	9	7.44%	<div><div></div></div>	9	0	0
BILL MCSWAIN	21	17.36%	<div><div></div></div>	17	4	0
CHARLIE GEROW	0	0.00%	<div><div></div></div>	0	0	0
JOE GALE	0	0.00%	<div><div></div></div>	0	0	0
JAKE CORMAN	2	1.65%	<div><div></div></div>	0	2	0
Write-In Totals	0	0.00%	<div><div></div></div>	0	0	0
Total Votes Cast	121	100.00%	<div><div></div></div>	108	13	0
Overvotes	0			0	0	0
Undervotes	2			2	0	0

Wayne Twp 1

REP LIEUTENANT GOVERNOR

Vote For 1

	TOTAL	VOTE %		ELECTIO N DAY	MAIL VOTE	PROVISI ONAL
CLARICE SCHILLINGER	1	0.85%	<div><div></div></div>	1	0	0
JAMES EARL JONES	1	0.85%	<div><div></div></div>	1	0	0
RICK SACCONI	14	11.97%	<div><div></div></div>	12	2	0
JOHN BROWN	2	1.71%	<div><div></div></div>	2	0	0
CHRIS FRYE	42	35.90%	<div><div></div></div>	34	8	0
JEFF COLEMAN	2	1.71%	<div><div></div></div>	1	1	0
RUSS DIAMOND	3	2.56%	<div><div></div></div>	2	1	0
CARRIE LEWIS DELROSSO	48	41.03%	<div><div></div></div>	47	1	0
TEDDY DANIELS	4	3.42%	<div><div></div></div>	4	0	0
Write-In Totals	0	0.00%	<div><div></div></div>	0	0	0
Total Votes Cast	117	100.00%	<div><div></div></div>	104	13	0
Overvotes	0			0	0	0
Undervotes	6			6	0	0

REP REPRESENTATIVE IN CONGRESS 16TH DISTRICT

Vote For 1

	TOTAL	VOTE %		ELECTIO N DAY	MAIL VOTE	PROVISI ONAL
MIKE KELLY	107	98.17%	<div><div></div></div>	97	10	0
Write-In Totals	2	1.83%	<div><div></div></div>	2	0	0
Total Votes Cast	109	100.00%	<div><div></div></div>	99	10	0
Overvotes	0			0	0	0
Undervotes	14			11	3	0

REP REPRESENTATIVE IN THE GENERAL ASSEMBLY 8TH DISTRICT

Vote For 1

	TOTAL	VOTE %		ELECTIO N DAY	MAIL VOTE	PROVISI ONAL
JOHN L KENNEDY	15	12.60%	<div><div></div></div>	13	2	0
ERIC O DITULLIO	6	5.04%	<div><div></div></div>	6	0	0
AARON BERNSTINE	98	82.35%	<div><div></div></div>	87	11	0
Write-In Totals	0	0.00%	<div><div></div></div>	0	0	0
Total Votes Cast	119	100.00%	<div><div></div></div>	106	13	0
Overvotes	0			0	0	0
Undervotes	4			4	0	0

Wayne Twp 1

REP MEMBER OF REPUBLICAN STATE COMMITTEE

Vote For 2

	TOTAL	VOTE %		ELECTIO N DAY	MAIL VOTE	PROVISI ONAL
SHERRY J PATTON	49	24.75%	<div><div></div></div>	43	6	0
JEANIE STEELE	46	23.23%	<div><div></div></div>	40	6	0
DALE TURNER	99	50.00%	<div><div></div></div>	86	13	0
Write-In Totals	4	2.02%	<div><div></div></div>	4	0	0
Total Votes Cast	198	100.00%	<div><div></div></div>	173	25	0
Overvotes	0			0	0	0
Undervotes	48			47	1	0

Wayne Twp 2

Statistics

	TOTAL	ELECTIO N DAY	MAIL VOTE	PROVISI ONAL
Registered Voters - Total	1,108			
Registered Voters - DEMOCRATIC	357			
Registered Voters - REPUBLICAN	623			
Registered Voters - NONPARTISAN	128			
Ballots Cast - Total	404	346	58	0
Ballots Cast - DEMOCRATIC	124	89	35	0
Ballots Cast - REPUBLICAN	280	257	23	0
Ballots Cast - NONPARTISAN	0	0	0	0
Ballots Cast - Blank	0	0	0	0
Voter Turnout - Total	36.46%			
Voter Turnout - DEMOCRATIC	34.73%			
Voter Turnout - REPUBLICAN	44.94%			
Voter Turnout - NONPARTISAN	0.00%			

DEM UNITED STATES SENATOR

Vote For 1

	TOTAL	VOTE %		ELECTIO N DAY	MAIL VOTE	PROVISI ONAL
ALEX KHALIL	4	3.31%	<div><div></div></div>	4	0	0
CONOR LAMB	45	37.19%	<div><div></div></div>	30	15	0
MALCOLM KENYATTA	1	0.83%	<div><div></div></div>	0	1	0
JOHN FETTERMAN	69	57.02%	<div><div></div></div>	51	18	0
Write-In Totals	2	1.65%	<div><div></div></div>	2	0	0
Total Votes Cast	121	100.00%	<div><div></div></div>	87	34	0
Overvotes	0			0	0	0
Undervotes	3			2	1	0

DEM GOVERNOR

Vote For 1

	TOTAL	VOTE %		ELECTIO N DAY	MAIL VOTE	PROVISI ONAL
JOSH SHAPIRO	109	95.61%	<div><div></div></div>	79	30	0
Write-In Totals	5	4.39%	<div><div></div></div>	3	2	0
Total Votes Cast	114	100.00%	<div><div></div></div>	82	32	0
Overvotes	0			0	0	0
Undervotes	10			7	3	0

DEM LIEUTENANT GOVERNOR

Vote For 1

	TOTAL	VOTE %		ELECTIO N DAY	MAIL VOTE	PROVISI ONAL
AUSTIN DAVIS	88	77.19%	<div><div></div></div>	62	26	0
RAY SOSA	10	8.77%	<div><div></div></div>	8	2	0
BRIAN SIMS	11	9.65%	<div><div></div></div>	8	3	0
Write-In Totals	5	4.39%	<div><div></div></div>	3	2	0
Total Votes Cast	114	100.00%	<div><div></div></div>	81	33	0
Overvotes	0			0	0	0
Undervotes	10			8	2	0

Wayne Twp 2

DEM REPRESENTATIVE IN CONGRESS 16TH DISTRICT

Vote For 1

	TOTAL	VOTE %		ELECTIO N DAY	MAIL VOTE	PROVISI ONAL
DAN PASTORE	21	17.95%	<div><div></div></div>	16	5	0
RICK TELESZ	93	79.49%	<div><div></div></div>	64	29	0
Write-In Totals	3	2.56%	<div><div></div></div>	3	0	0
Total Votes Cast	117	100.00%	<div><div></div></div>	83	34	0
Overvotes	0			0	0	0
Undervotes	7			6	1	0

DEM REPRESENTATIVE IN THE GENERAL ASSEMBLY 8TH DISTRICT

Vote For 1

	TOTAL	VOTE %		ELECTIO N DAY	MAIL VOTE	PROVISI ONAL
Write-In Totals	19	100.00%	<div><div></div></div>	19	0	0
Total Votes Cast	19	100.00%	<div><div></div></div>	19	0	0
Overvotes	0			0	0	0
Undervotes	105			70	35	0

DEM MEMBER OF DEMOCRATIC STATE COMMITTEE

Vote For 2

	TOTAL	VOTE %		ELECTIO N DAY	MAIL VOTE	PROVISI ONAL
MIRA LOU THOMPSON	107	98.17%	<div><div></div></div>	75	32	0
Write-In Totals	2	1.83%	<div><div></div></div>	2	0	0
Total Votes Cast	109	100.00%	<div><div></div></div>	77	32	0
Overvotes	0			0	0	0
Undervotes	139			101	38	0

DEM MEMBER OF DEMOCRATIC COUNTY COMMITTEE - MALE Wayne Twp 2

Vote For 1

	TOTAL	VOTE %		ELECTIO N DAY	MAIL VOTE	PROVISI ONAL
Write-In Totals	10	100.00%	<div><div></div></div>	10	0	0
Total Votes Cast	10	100.00%	<div><div></div></div>	10	0	0
Overvotes	0			0	0	0
Undervotes	114			79	35	0

DEM MEMBER OF DEMOCRATIC COUNTY COMMITTEE - FEMALE Wayne Twp 2

Vote For 1

	TOTAL	VOTE %		ELECTIO N DAY	MAIL VOTE	PROVISI ONAL
BARB BOHIZIC	103	99.04%	<div><div></div></div>	71	32	0
Write-In Totals	1	0.96%	<div><div></div></div>	1	0	0
Total Votes Cast	104	100.00%	<div><div></div></div>	72	32	0
Overvotes	0			0	0	0
Undervotes	20			17	3	0

Wayne Twp 2

REP UNITED STATES SENATOR

Vote For 1

	TOTAL	VOTE %		ELECTIO N DAY	MAIL VOTE	PROVISI ONAL
KATHY BARNETTE	58	20.86%	<div><div></div></div>	53	5	0
MEHMET OZ	90	32.37%	<div><div></div></div>	83	7	0
GEORGE BOCHETTO	2	0.72%	<div><div></div></div>	2	0	0
JEFF BARTOS	4	1.44%	<div><div></div></div>	4	0	0
DAVE MCCORMICK	104	37.41%	<div><div></div></div>	96	8	0
SEAN GALE	1	0.36%	<div><div></div></div>	0	1	0
CARLA SANDS	16	5.76%	<div><div></div></div>	15	1	0
Write-In Totals	3	1.08%	<div><div></div></div>	3	0	0
Total Votes Cast	278	100.00%	<div><div></div></div>	256	22	0
Overvotes	0			0	0	0
Undervotes	2			1	1	0

REP GOVERNOR

Vote For 1

	TOTAL	VOTE %		ELECTIO N DAY	MAIL VOTE	PROVISI ONAL
LOU BARLETTA	21	7.66%	<div><div></div></div>	20	1	0
DOUGLAS V MASTRIANO	149	54.38%	<div><div></div></div>	144	5	0
NCHE ZAMA	0	0.00%	<div><div></div></div>	0	0	0
DAVE WHITE	17	6.20%	<div><div></div></div>	16	1	0
MELISSA HART	21	7.66%	<div><div></div></div>	16	5	0
BILL MCSWAIN	59	21.53%	<div><div></div></div>	52	7	0
CHARLIE GEROW	0	0.00%	<div><div></div></div>	0	0	0
JOE GALE	0	0.00%	<div><div></div></div>	0	0	0
JAKE CORMAN	5	1.82%	<div><div></div></div>	2	3	0
Write-In Totals	2	0.73%	<div><div></div></div>	2	0	0
Total Votes Cast	274	100.00%	<div><div></div></div>	252	22	0
Overvotes	0			0	0	0
Undervotes	6			5	1	0

Wayne Twp 2

REP LIEUTENANT GOVERNOR

Vote For 1

	TOTAL	VOTE %		ELECTIO N DAY	MAIL VOTE	PROVISI ONAL
CLARICE SCHILLINGER	1	0.38%	<div><div></div></div>	1	0	0
JAMES EARL JONES	9	3.42%	<div><div></div></div>	9	0	0
RICK SACCONI	27	10.27%	<div><div></div></div>	25	2	0
JOHN BROWN	0	0.00%	<div><div></div></div>	0	0	0
CHRIS FRYE	120	45.63%	<div><div></div></div>	106	14	0
JEFF COLEMAN	1	0.38%	<div><div></div></div>	1	0	0
RUSS DIAMOND	2	0.76%	<div><div></div></div>	2	0	0
CARRIE LEWIS DELROSSO	79	30.04%	<div><div></div></div>	73	6	0
TEDDY DANIELS	23	8.75%	<div><div></div></div>	23	0	0
Write-In Totals	1	0.38%	<div><div></div></div>	1	0	0
Total Votes Cast	263	100.00%	<div><div></div></div>	241	22	0
Overvotes	1			0	1	0
Undervotes	16			16	0	0

REP REPRESENTATIVE IN CONGRESS 16TH DISTRICT

Vote For 1

	TOTAL	VOTE %		ELECTIO N DAY	MAIL VOTE	PROVISI ONAL
MIKE KELLY	252	97.67%	<div><div></div></div>	235	17	0
Write-In Totals	6	2.33%	<div><div></div></div>	3	3	0
Total Votes Cast	258	100.00%	<div><div></div></div>	238	20	0
Overvotes	0			0	0	0
Undervotes	22			19	3	0

REP REPRESENTATIVE IN THE GENERAL ASSEMBLY 8TH DISTRICT

Vote For 1

	TOTAL	VOTE %		ELECTIO N DAY	MAIL VOTE	PROVISI ONAL
JOHN L KENNEDY	58	21.17%	<div><div></div></div>	54	4	0
ERIC O DITULLIO	6	2.19%	<div><div></div></div>	3	3	0
AARON BERNSTINE	209	76.28%	<div><div></div></div>	194	15	0
Write-In Totals	1	0.36%	<div><div></div></div>	1	0	0
Total Votes Cast	274	100.00%	<div><div></div></div>	252	22	0
Overvotes	0			0	0	0
Undervotes	6			5	1	0

Wayne Twp 2

REP MEMBER OF REPUBLICAN STATE COMMITTEE

Vote For 2

	TOTAL	VOTE %		ELECTIO N DAY	MAIL VOTE	PROVISI ONAL
SHERRY J PATTON	96	22.91%	<div><div></div></div>	86	10	0
JEANIE STEELE	112	26.73%	<div><div></div></div>	102	10	0
DALE TURNER	206	49.16%	<div><div></div></div>	185	21	0
Write-In Totals	5	1.19%	<div><div></div></div>	5	0	0
Total Votes Cast	419	100.00%	<div><div></div></div>	378	41	0
Overvotes	0			0	0	0
Undervotes	141			136	5	0







Wilmington Twp 1

Statistics

	TOTAL	ELECTIO N DAY	MAIL VOTE	PROVISI ONAL
Registered Voters - Total	905			
Registered Voters - DEMOCRATIC	160			
Registered Voters - REPUBLICAN	638			
Registered Voters - NONPARTISAN	107			
Ballots Cast - Total	353	283	70	0
Ballots Cast - DEMOCRATIC	71	29	42	0
Ballots Cast - REPUBLICAN	282	254	28	0
Ballots Cast - NONPARTISAN	0	0	0	0
Ballots Cast - Blank	1	1	0	0
Voter Turnout - Total	39.01%			
Voter Turnout - DEMOCRATIC	44.38%			
Voter Turnout - REPUBLICAN	44.20%			
Voter Turnout - NONPARTISAN	0.00%			




DEM UNITED STATES SENATOR

Vote For 1

	TOTAL	VOTE %	ELECTIO N DAY	MAIL VOTE	PROVISI ONAL
ALEX KHALIL	2	2.90% 	1	1	0
CONOR LAMB	33	47.83% 	13	20	0
MALCOLM KENYATTA	2	2.90% 	0	2	0
JOHN FETTERMAN	31	44.93% 	13	18	0
Write-In Totals	1	1.45% 	1	0	0
Total Votes Cast	69	100.00% 	28	41	0
Overvotes	1		0	1	0
Undervotes	1		1	0	0






DEM GOVERNOR

Vote For 1

	TOTAL	VOTE %	ELECTIO N DAY	MAIL VOTE	PROVISI ONAL
JOSH SHAPIRO	62	96.88% 	23	39	0
Write-In Totals	2	3.12% 	2	0	0
Total Votes Cast	64	100.00% 	25	39	0
Overvotes	0		0	0	0
Undervotes	7		4	3	0

DEM LIEUTENANT GOVERNOR

Vote For 1

	TOTAL	VOTE %	ELECTIO N DAY	MAIL VOTE	PROVISI ONAL
AUSTIN DAVIS	47	75.81% 	19	28	0
RAY SOSA	4	6.45% 	1	3	0
BRIAN SIMS	10	16.13% 	4	6	0
Write-In Totals	1	1.61% 	1	0	0
Total Votes Cast	62	100.00% 	25	37	0
Overvotes	0		0	0	0
Undervotes	9		4	5	0

Wilmington Twp 1

DEM REPRESENTATIVE IN CONGRESS 16TH DISTRICT

Vote For 1

	TOTAL	VOTE %		ELECTIO N DAY	MAIL VOTE	PROVISI ONAL
DAN PASTORE	8	12.12%	<div><div></div></div>	3	5	0
RICK TELESZ	58	87.88%	<div><div></div></div>	23	35	0
Write-In Totals	0	0.00%	<div><div></div></div>	0	0	0
Total Votes Cast	66	100.00%	<div><div></div></div>	26	40	0
Overvotes	0			0	0	0
Undervotes	5			3	2	0

DEM SENATOR IN THE GENERAL ASSEMBLY 50TH DISTRICT

Vote For 1

	TOTAL	VOTE %		ELECTIO N DAY	MAIL VOTE	PROVISI ONAL
RIANNA CZECH	58	100.00%	<div><div></div></div>	21	37	0
Write-In Totals	0	0.00%	<div><div></div></div>	0	0	0
Total Votes Cast	58	100.00%	<div><div></div></div>	21	37	0
Overvotes	0			0	0	0
Undervotes	13			8	5	0

DEM REPRESENTATIVE IN THE GENERAL ASSEMBLY 9TH DISTRICT

Vote For 1

	TOTAL	VOTE %		ELECTIO N DAY	MAIL VOTE	PROVISI ONAL
CHRIS SAINATO	65	100.00%	<div><div></div></div>	25	40	0
Write-In Totals	0	0.00%	<div><div></div></div>	0	0	0
Total Votes Cast	65	100.00%	<div><div></div></div>	25	40	0
Overvotes	0			0	0	0
Undervotes	6			4	2	0

DEM MEMBER OF DEMOCRATIC STATE COMMITTEE

Vote For 2

	TOTAL	VOTE %		ELECTIO N DAY	MAIL VOTE	PROVISI ONAL
MIRA LOU THOMPSON	60	96.77%	<div><div></div></div>	23	37	0
Write-In Totals	2	3.23%	<div><div></div></div>	0	2	0
Total Votes Cast	62	100.00%	<div><div></div></div>	23	39	0
Overvotes	0			0	0	0
Undervotes	80			35	45	0

DEM MEMBER OF DEMOCRATIC COUNTY COMMITTEE - MALE Wilmington Twp 1

Vote For 1

	TOTAL	VOTE %		ELECTIO N DAY	MAIL VOTE	PROVISI ONAL
Write-In Totals	2	100.00%	<div><div></div></div>	1	1	0
Total Votes Cast	2	100.00%	<div><div></div></div>	1	1	0
Overvotes	0			0	0	0
Undervotes	69			28	41	0

Wilmington Twp 1

DEM MEMBER OF DEMOCRATIC COUNTY COMMITTEE - FEMALE Wilmington Twp 1

Vote For 1

	TOTAL	VOTE %	ELECTIO N DAY	MAIL VOTE	PROVISI ONAL
Write-In Totals	3	100.00%	0	3	0
Total Votes Cast	3	100.00%	0	3	0
Overvotes	0		0	0	0
Undervotes	68		29	39	0

REP UNITED STATES SENATOR

Vote For 1

	TOTAL	VOTE %	ELECTIO N DAY	MAIL VOTE	PROVISI ONAL
KATHY BARNETTE	93	34.70%	91	2	0
MEHMET OZ	66	24.63%	59	7	0
GEORGE BOCHETTO	2	0.75%	2	0	0
JEFF BARTOS	11	4.10%	11	0	0
DAVE MCCORMICK	78	29.10%	69	9	0
SEAN GALE	2	0.75%	1	1	0
CARLA SANDS	14	5.22%	8	6	0
Write-In Totals	2	0.75%	1	1	0
Total Votes Cast	268	100.00%	242	26	0
Overvotes	1		0	1	0
Undervotes	13		12	1	0

REP GOVERNOR

Vote For 1

	TOTAL	VOTE %	ELECTIO N DAY	MAIL VOTE	PROVISI ONAL
LOU BARLETTA	24	8.70%	22	2	0
DOUGLAS V MASTRIANO	154	55.80%	148	6	0
NCHE ZAMA	4	1.45%	4	0	0
DAVE WHITE	12	4.35%	8	4	0
MELISSA HART	18	6.52%	14	4	0
BILL MCSWAIN	50	18.12%	46	4	0
CHARLIE GEROW	0	0.00%	0	0	0
JOE GALE	2	0.72%	2	0	0
JAKE CORMAN	8	2.90%	2	6	0
Write-In Totals	4	1.45%	3	1	0
Total Votes Cast	276	100.00%	249	27	0
Overvotes	0		0	0	0
Undervotes	6		5	1	0

Wilmington Twp 1

REP LIEUTENANT GOVERNOR

Vote For 1

	TOTAL	VOTE %	ELECTIO N DAY	MAIL VOTE	PROVISI ONAL
CLARICE SCHILLINGER	3	1.16% <div><div></div></div>	3	0	0
JAMES EARL JONES	13	5.02% <div><div></div></div>	13	0	0
RICK SACCONI	29	11.20% <div><div></div></div>	27	2	0
JOHN BROWN	1	0.39% <div><div></div></div>	0	1	0
CHRIS FRYE	128	49.42% <div><div></div></div>	116	12	0
JEFF COLEMAN	2	0.77% <div><div></div></div>	2	0	0
RUSS DIAMOND	13	5.02% <div><div></div></div>	9	4	0
CARRIE LEWIS DELROSSO	57	22.01% <div><div></div></div>	51	6	0
TEDDY DANIELS	11	4.25% <div><div></div></div>	11	0	0
Write-In Totals	2	0.77% <div><div></div></div>	1	1	0
Total Votes Cast	259	100.00% <div><div></div></div>	233	26	0
Overvotes	0		0	0	0
Undervotes	23		21	2	0

REP REPRESENTATIVE IN CONGRESS 16TH DISTRICT

Vote For 1

	TOTAL	VOTE %	ELECTIO N DAY	MAIL VOTE	PROVISI ONAL
MIKE KELLY	248	98.80% <div><div></div></div>	226	22	0
Write-In Totals	3	1.20% <div><div></div></div>	2	1	0
Total Votes Cast	251	100.00% <div><div></div></div>	228	23	0
Overvotes	0		0	0	0
Undervotes	31		26	5	0

REP SENATOR IN THE GENERAL ASSEMBLY 50TH DISTRICT

Vote For 1

	TOTAL	VOTE %	ELECTIO N DAY	MAIL VOTE	PROVISI ONAL
MICHELE BROOKS	257	99.61% <div><div></div></div>	233	24	0
Write-In Totals	1	0.39% <div><div></div></div>	0	1	0
Total Votes Cast	258	100.00% <div><div></div></div>	233	25	0
Overvotes	0		0	0	0
Undervotes	24		21	3	0

REP REPRESENTATIVE IN THE GENERAL ASSEMBLY 9TH DISTRICT

Vote For 1

	TOTAL	VOTE %	ELECTIO N DAY	MAIL VOTE	PROVISI ONAL
DARRYL AUDIA	62	22.46% <div><div></div></div>	57	5	0
NICK KERIN	124	44.93% <div><div></div></div>	113	11	0
MARLA GALLO BROWN	89	32.25% <div><div></div></div>	79	10	0
Write-In Totals	1	0.36% <div><div></div></div>	1	0	0
Total Votes Cast	276	100.00% <div><div></div></div>	250	26	0
Overvotes	0		0	0	0
Undervotes	6		4	2	0

Wilmington Twp 1

REP MEMBER OF REPUBLICAN STATE COMMITTEE

Vote For 2

	TOTAL	VOTE %		ELECTIO N DAY	MAIL VOTE	PROVISI ONAL
SHERRY J PATTON	118	30.26%	<div><div></div></div>	115	3	0
JEANIE STEELE	113	28.97%	<div><div></div></div>	96	17	0
DALE TURNER	156	40.00%	<div><div></div></div>	139	17	0
Write-In Totals	3	0.77%	<div><div></div></div>	3	0	0
Total Votes Cast	390	100.00%	<div><div></div></div>	353	37	0
Overvotes	0			0	0	0
Undervotes	174			155	19	0







Wilmington Twp 2

Statistics

	TOTAL	ELECTIO N DAY	MAIL VOTE	PROVISI ONAL
Registered Voters - Total	935			
Registered Voters - DEMOCRATIC	202			
Registered Voters - REPUBLICAN	625			
Registered Voters - NONPARTISAN	108			
Ballots Cast - Total	306	255	51	0
Ballots Cast - DEMOCRATIC	84	51	33	0
Ballots Cast - REPUBLICAN	222	204	18	0
Ballots Cast - NONPARTISAN	0	0	0	0
Ballots Cast - Blank	0	0	0	0
Voter Turnout - Total	32.73%			
Voter Turnout - DEMOCRATIC	41.58%			
Voter Turnout - REPUBLICAN	35.52%			
Voter Turnout - NONPARTISAN	0.00%			




DEM UNITED STATES SENATOR

Vote For 1

	TOTAL	VOTE %	ELECTIO N DAY	MAIL VOTE	PROVISI ONAL
ALEX KHALIL	3	3.57% 	2	1	0
CONOR LAMB	22	26.19% 	9	13	0
MALCOLM KENYATTA	4	4.76% 	4	0	0
JOHN FETTERMAN	54	64.29% 	36	18	0
Write-In Totals	1	1.19% 	0	1	0
Total Votes Cast	84	100.00% 	51	33	0
Overvotes	0		0	0	0
Undervotes	0		0	0	0






DEM GOVERNOR

Vote For 1

	TOTAL	VOTE %	ELECTIO N DAY	MAIL VOTE	PROVISI ONAL
JOSH SHAPIRO	76	96.20% 	46	30	0
Write-In Totals	3	3.80% 	2	1	0
Total Votes Cast	79	100.00% 	48	31	0
Overvotes	0		0	0	0
Undervotes	5		3	2	0

DEM LIEUTENANT GOVERNOR

Vote For 1

	TOTAL	VOTE %	ELECTIO N DAY	MAIL VOTE	PROVISI ONAL
AUSTIN DAVIS	63	80.77% 	36	27	0
RAY SOSA	3	3.85% 	2	1	0
BRIAN SIMS	11	14.10% 	9	2	0
Write-In Totals	1	1.28% 	0	1	0
Total Votes Cast	78	100.00% 	47	31	0
Overvotes	0		0	0	0
Undervotes	6		4	2	0

Wilmington Twp 2

DEM REPRESENTATIVE IN CONGRESS 16TH DISTRICT

Vote For 1

	TOTAL	VOTE %		ELECTIO N DAY	MAIL VOTE	PROVISI ONAL
DAN PASTORE	14	17.07%	<div><div></div></div>	11	3	0
RICK TELESZ	68	82.93%	<div><div></div></div>	40	28	0
Write-In Totals	0	0.00%	<div><div></div></div>	0	0	0
Total Votes Cast	82	100.00%	<div><div></div></div>	51	31	0
Overvotes	0			0	0	0
Undervotes	2			0	2	0

DEM SENATOR IN THE GENERAL ASSEMBLY 50TH DISTRICT

Vote For 1

	TOTAL	VOTE %		ELECTIO N DAY	MAIL VOTE	PROVISI ONAL
RIANNA CZECH	69	100.00%	<div><div></div></div>	44	25	0
Write-In Totals	0	0.00%	<div><div></div></div>	0	0	0
Total Votes Cast	69	100.00%	<div><div></div></div>	44	25	0
Overvotes	0			0	0	0
Undervotes	15			7	8	0

DEM REPRESENTATIVE IN THE GENERAL ASSEMBLY 9TH DISTRICT

Vote For 1

	TOTAL	VOTE %		ELECTIO N DAY	MAIL VOTE	PROVISI ONAL
CHRIS SAINATO	82	100.00%	<div><div></div></div>	49	33	0
Write-In Totals	0	0.00%	<div><div></div></div>	0	0	0
Total Votes Cast	82	100.00%	<div><div></div></div>	49	33	0
Overvotes	0			0	0	0
Undervotes	2			2	0	0

DEM MEMBER OF DEMOCRATIC STATE COMMITTEE

Vote For 2

	TOTAL	VOTE %		ELECTIO N DAY	MAIL VOTE	PROVISI ONAL
MIRA LOU THOMPSON	69	92.00%	<div><div></div></div>	45	24	0
Write-In Totals	6	8.00%	<div><div></div></div>	5	1	0
Total Votes Cast	75	100.00%	<div><div></div></div>	50	25	0
Overvotes	0			0	0	0
Undervotes	93			52	41	0

DEM MEMBER OF DEMOCRATIC COUNTY COMMITTEE - MALE Wilmington Twp 2



Vote For 1

	TOTAL	VOTE %		ELECTIO N DAY	MAIL VOTE	PROVISI ONAL
Write-In Totals	7	100.00%	<div><div></div></div>	4	3	0
Total Votes Cast	7	100.00%	<div><div></div></div>	4	3	0
Overvotes	0			0	0	0
Undervotes	77			47	30	0

Wilmington Twp 2










DEM MEMBER OF DEMOCRATIC COUNTY COMMITTEE - FEMALE Wilmington Twp 2

Vote For 1

	TOTAL	VOTE %	ELECTIO N DAY	MAIL VOTE	PROVISI ONAL
Write-In Totals	11	100.00% 	7	4	0
Total Votes Cast	11	100.00% 	7	4	0
Overvotes	0		0	0	0
Undervotes	73		44	29	0












REP UNITED STATES SENATOR

Vote For 1

	TOTAL	VOTE %	ELECTIO N DAY	MAIL VOTE	PROVISI ONAL
KATHY BARNETTE	79	36.07% 	76	3	0
MEHMET OZ	63	28.77% 	57	6	0
GEORGE BOCHETTO	1	0.46% 	1	0	0
JEFF BARTOS	4	1.83% 	4	0	0
DAVE MCCORMICK	55	25.11% 	50	5	0
SEAN GALE	2	0.91% 	1	1	0
CARLA SANDS	12	5.48% 	12	0	0
Write-In Totals	3	1.37% 	0	3	0
Total Votes Cast	219	100.00% 	201	18	0
Overvotes	0		0	0	0
Undervotes	3		3	0	0

REP GOVERNOR

Vote For 1

	TOTAL	VOTE %	ELECTIO N DAY	MAIL VOTE	PROVISI ONAL
LOU BARLETTA	13	5.99% 	12	1	0
DOUGLAS V MASTRIANO	121	55.76% 	114	7	0
NCHE ZAMA	2	0.92% 	1	1	0
DAVE WHITE	9	4.15% 	8	1	0
MELISSA HART	19	8.76% 	16	3	0
BILL MCSWAIN	47	21.66% 	45	2	0
CHARLIE GEROW	2	0.92% 	0	2	0
JOE GALE	0	0.00% 	0	0	0
JAKE CORMAN	3	1.38% 	3	0	0
Write-In Totals	1	0.46% 	0	1	0
Total Votes Cast	217	100.00% 	199	18	0
Overvotes	0		0	0	0
Undervotes	5		5	0	0

Wilmington Twp 2

REP LIEUTENANT GOVERNOR

Vote For 1

	TOTAL	VOTE %		ELECTIO N DAY	MAIL VOTE	PROVISI ONAL
CLARICE SCHILLINGER	5	2.35%	<div><div></div></div>	5	0	0
JAMES EARL JONES	5	2.35%	<div><div></div></div>	5	0	0
RICK SACCONI	37	17.37%	<div><div></div></div>	35	2	0
JOHN BROWN	3	1.41%	<div><div></div></div>	3	0	0
CHRIS FRYE	92	43.19%	<div><div></div></div>	84	8	0
JEFF COLEMAN	5	2.35%	<div><div></div></div>	5	0	0
RUSS DIAMOND	3	1.41%	<div><div></div></div>	3	0	0
CARRIE LEWIS DELROSSO	46	21.60%	<div><div></div></div>	42	4	0
TEDDY DANIELS	16	7.51%	<div><div></div></div>	13	3	0
Write-In Totals	1	0.47%	<div><div></div></div>	0	1	0
Total Votes Cast	213	100.00%	<div><div></div></div>	195	18	0
Overvotes	0			0	0	0
Undervotes	9			9	0	0

REP REPRESENTATIVE IN CONGRESS 16TH DISTRICT

Vote For 1

	TOTAL	VOTE %		ELECTIO N DAY	MAIL VOTE	PROVISI ONAL
MIKE KELLY	201	99.50%	<div><div></div></div>	189	12	0
Write-In Totals	1	0.50%	<div><div></div></div>	0	1	0
Total Votes Cast	202	100.00%	<div><div></div></div>	189	13	0
Overvotes	0			0	0	0
Undervotes	20			15	5	0

REP SENATOR IN THE GENERAL ASSEMBLY 50TH DISTRICT

Vote For 1

	TOTAL	VOTE %		ELECTIO N DAY	MAIL VOTE	PROVISI ONAL
MICHELE BROOKS	205	99.51%	<div><div></div></div>	189	16	0
Write-In Totals	1	0.49%	<div><div></div></div>	1	0	0
Total Votes Cast	206	100.00%	<div><div></div></div>	190	16	0
Overvotes	0			0	0	0
Undervotes	16			14	2	0

REP REPRESENTATIVE IN THE GENERAL ASSEMBLY 9TH DISTRICT

Vote For 1

	TOTAL	VOTE %		ELECTIO N DAY	MAIL VOTE	PROVISI ONAL
DARRYL AUDIA	35	15.91%	<div><div></div></div>	27	8	0
NICK KERIN	94	42.73%	<div><div></div></div>	89	5	0
MARLA GALLO BROWN	90	40.91%	<div><div></div></div>	85	5	0
Write-In Totals	1	0.45%	<div><div></div></div>	1	0	0
Total Votes Cast	220	100.00%	<div><div></div></div>	202	18	0
Overvotes	0			0	0	0
Undervotes	2			2	0	0

Wilmington Twp 2

REP MEMBER OF REPUBLICAN STATE COMMITTEE

Vote For 2

	TOTAL	VOTE %		ELECTIO N DAY	MAIL VOTE	PROVISI ONAL
SHERRY J PATTON	97	24.74%	<div><div></div></div>	90	7	0
JEANIE STEELE	97	24.74%	<div><div></div></div>	93	4	0
DALE TURNER	194	49.49%	<div><div></div></div>	180	14	0
Write-In Totals	4	1.02%	<div><div></div></div>	3	1	0
Total Votes Cast	392	100.00%	<div><div></div></div>	366	26	0
Overvotes	0			0	0	0
Undervotes	52			42	10	0