

Mahindra Overall Analysis [Mumbai]

12.58M

Total Price

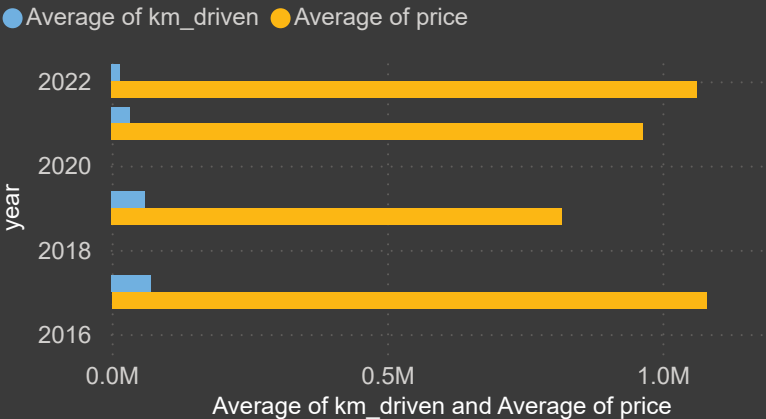
543K

Total Kms_driven

26K

Total Years

Average of km_driven and Average of price by year



Total Price by location

1.12M

967.38K

Avg. Price

41.77K

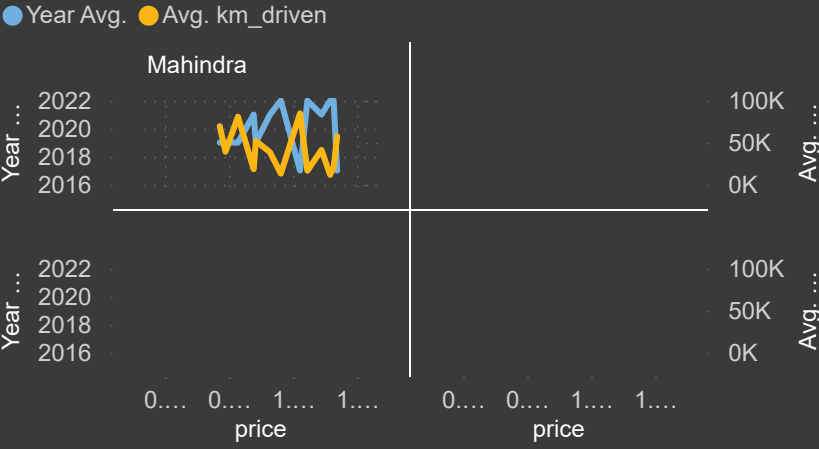
Avg. kms_driven

cars_name		Fuel_type
XUV300 W6 1.2 PETROL		Petrol
XUV300 W6 1.2 PETROL AMT		Petrol
XUV300 W6 1.5 DIESEL		Diesel
XUV300 W6 1.5 DIESEL AMT		Diesel
XUV300 W8 (O) 1.2 PETROL		Petrol
XUV300 W8 (O) 1.2 PETROL AMT		Petrol
XUV300 W8 1.5 DIESEL		Diesel

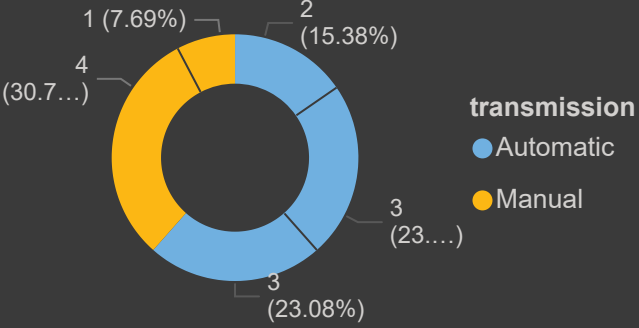
2.02K

Avg. Years

Year Avg. and Avg. km_driven by price and company



Fuel_type Count by transmission and year



Fuel_type Count and Total Years by cars_name and price

