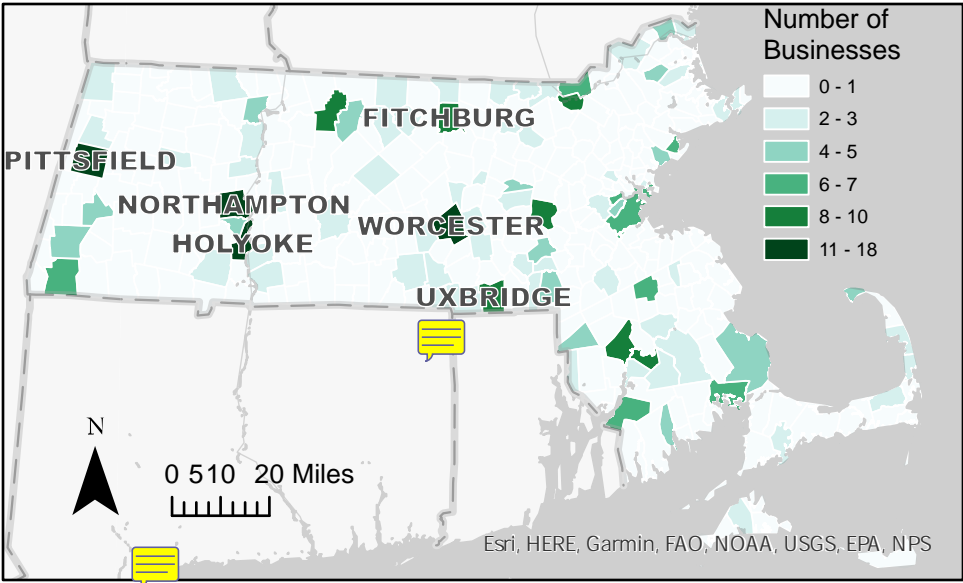
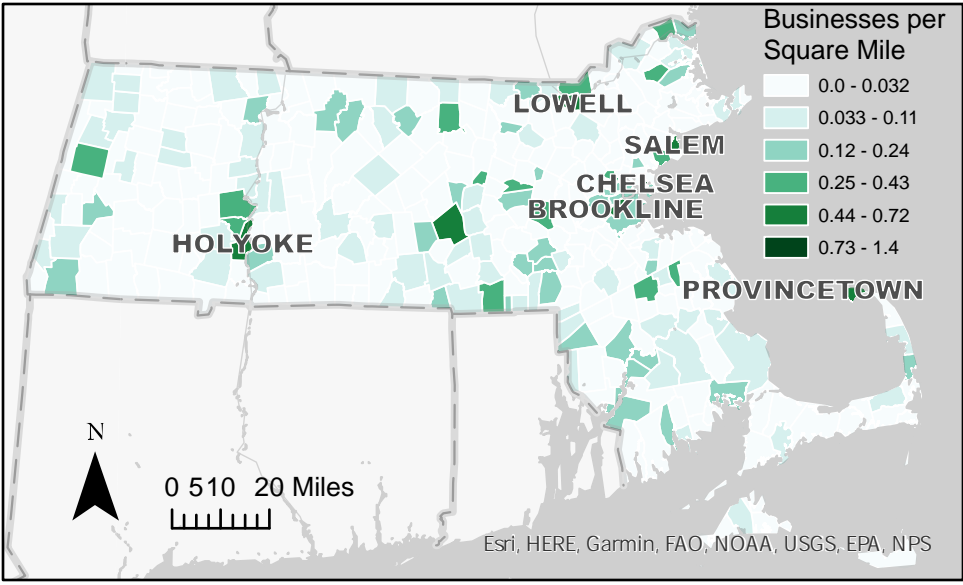


Distribution of Massachusetts Cannabis Businesses

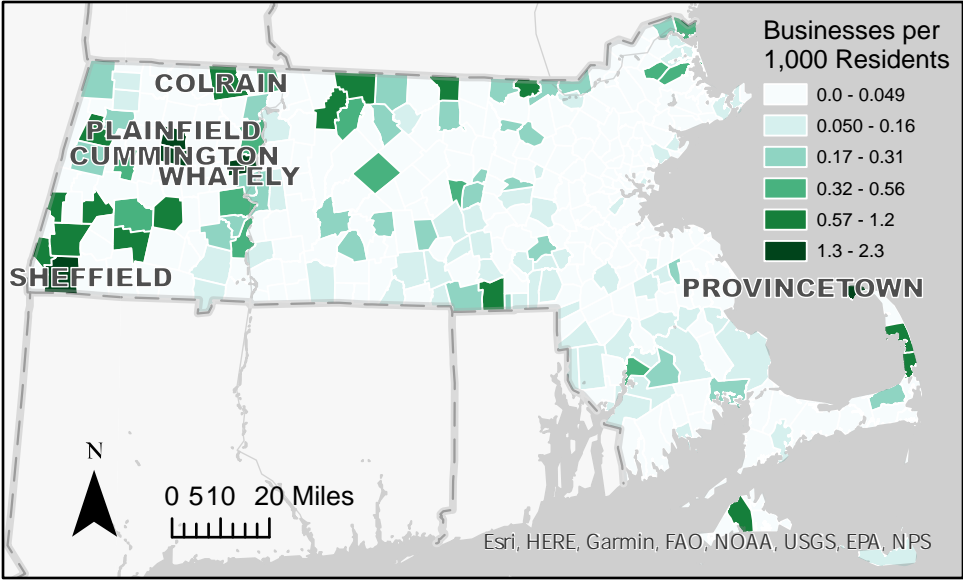
Total, per Square Mile, and per 1,000 People



Town Name	Number of Businesses
WORCESTER	18
NORTHAMPTON	15
HOLYOKE	14
PITTSFIELD	14
FITCHBURG	10
UXBRIDGE	10



Town Name	Businesses Per Square Mile
CHELSEA	1.36
SALEM	0.72
HOLYOKE	0.61
BROOKLINE	0.59
LOWELL	0.55
PROVINCETOWN	0.48



Town Name	Businesses Per 1,000 Residents
CUMMINGTON	2.29
SHEFFIELD	1.84
PROVINCETOWN	1.7
PLAINFIELD	1.54
WHATELY	1.34
COLRAIN	1.2

Source: Homework 2 Data
NAD 1983 StatePlane Massachusetts FIPS 2001
Denys Godwin
Clark University IDCE
9/13/2022