

HR ANALYTICS DASHBOARDS

Human Resources

Research & Development

Sales

Attrition by Gender

Male

Female

Count of Employee

1480

Attrition

238

Attrition Rate

16,08%

Avg Age

37

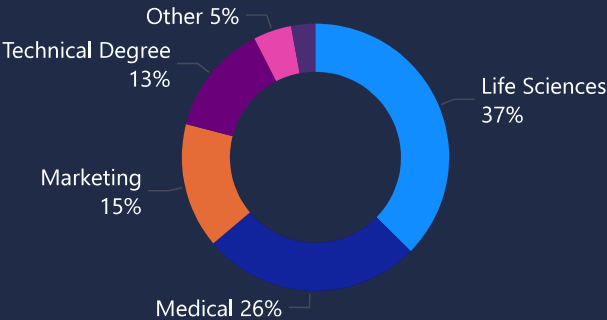
Avg Years

7,0

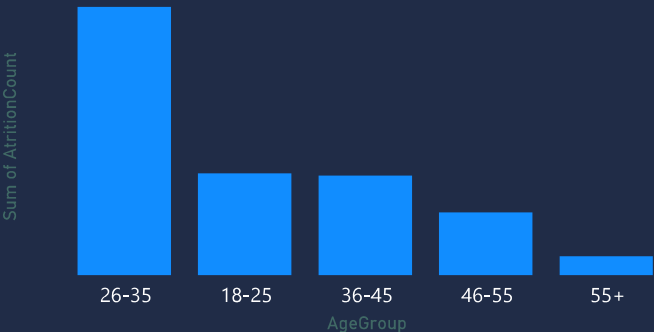
Avg Salary

6,5K

Attrition by Education

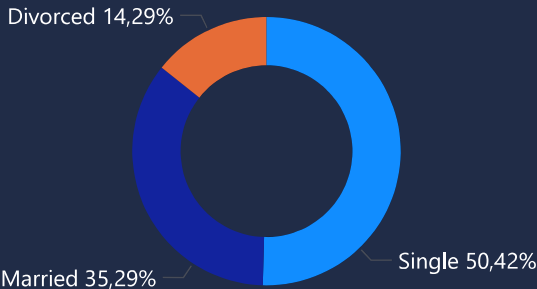


Attrition by Age

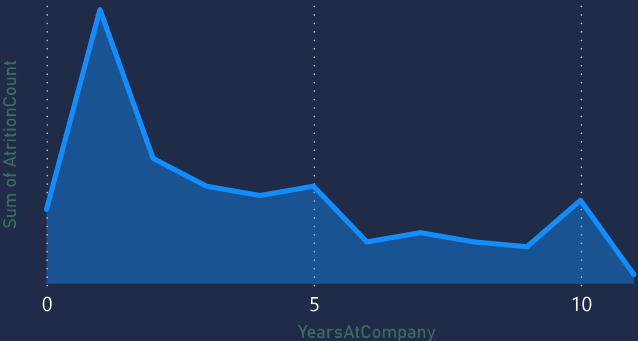


JobRole	1	2	3	4	Total
Healthcare Representative	2	2	1	4	9
Human Resources	5	2	3	2	12
Laboratory Technician	20	8	21	13	62
Manager	1	2	1	1	5
Manufacturing Director	2	2	4	2	10
Research Director	0	1	1	0	2
Research Scientist	13	10	15	9	47
Sales Executive	17	9	18	14	58
Sales Representative	7	10	9	7	33
Total	67	46	73	52	238

Attrition by Marital Status



Attrition by Years at Company



Attrition by Salary

