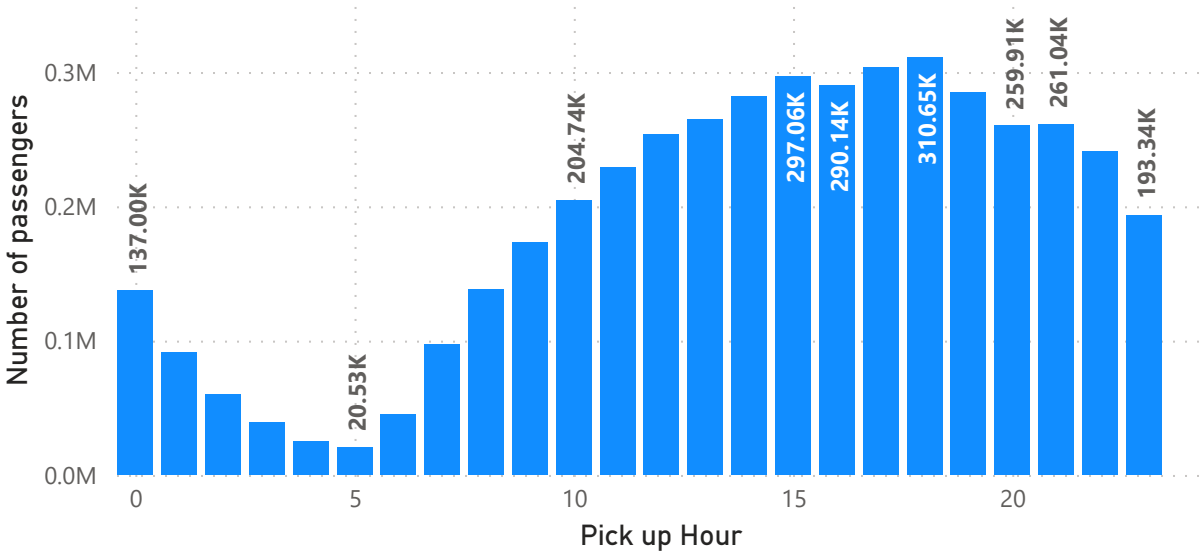


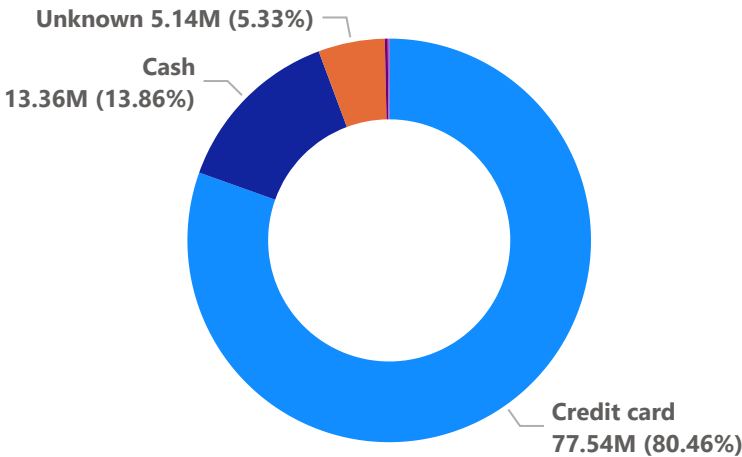
# New York City Yellow Taxi Report for December 2023

Total Amount Paid	Total Fare Amount	Total Tip Amount	Total Toll Amount	\$0.5 Total MTA Tax	Total Passengers	Total Trip Distance	Total Vendors
96.37M	66.41M	11.88M	1.95M	1.63M	4.50M	12.41M	3


What is the busiest hour for pick up?



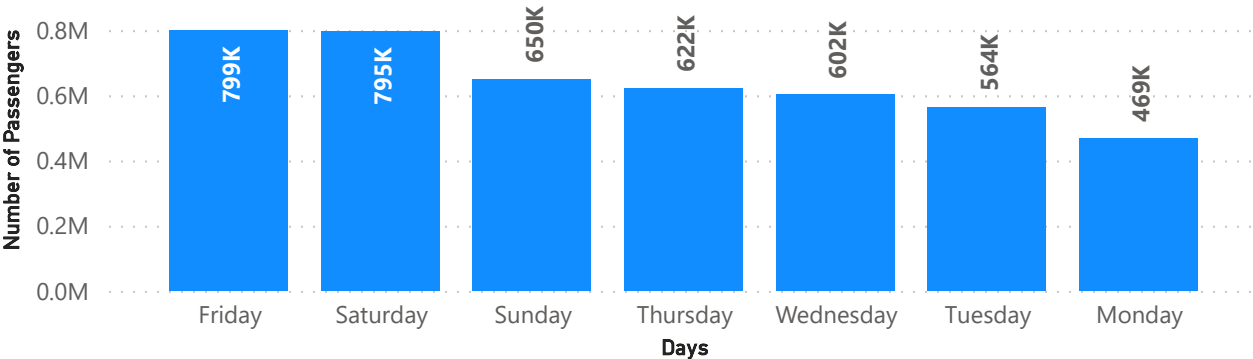
Total Amount by Payment Type



Which vendor has the highest number of passengers?



Number of Passenger by Day



Total Amounts by Days

Pick Day Name	Sum of Pick Day Number	Sum of total_amount
Sunday	0	12,970,393.32
Monday	359975	10,452,605.73
Tuesday	875898	12,659,776.81
Wednesday	1397715	13,491,116.41
Thursday	1928252	14,225,117.01
Friday	3005135	17,291,613.00
Saturday	3364518	15,281,941.57
Total	10931493	96,372,563.85