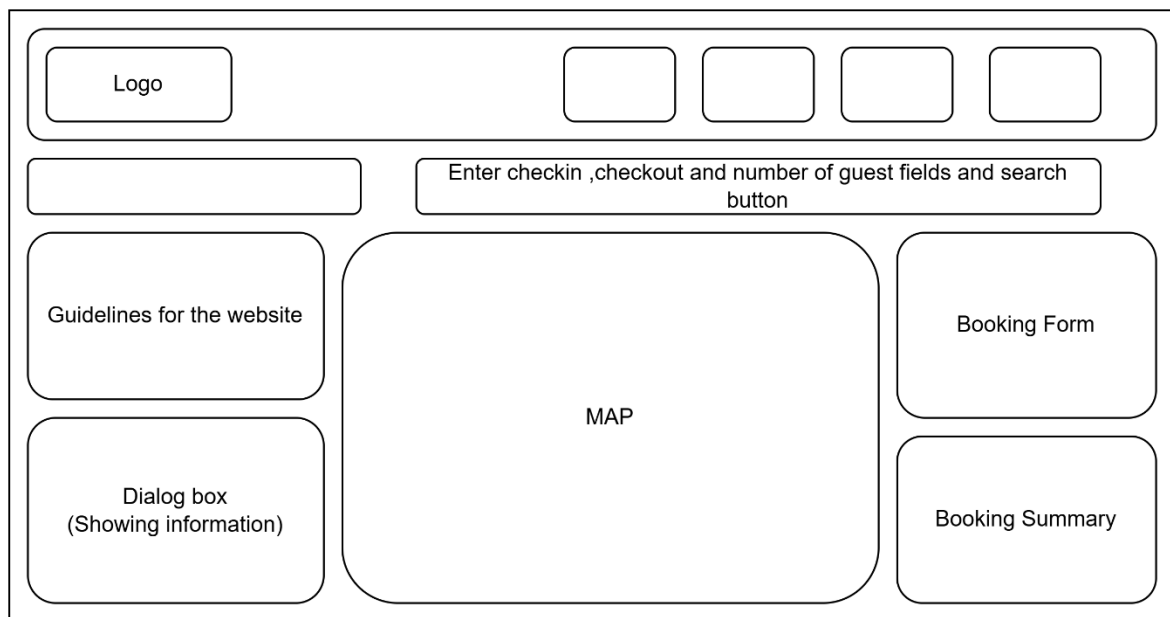


# ISCG 6420 Internet & Website Development

**Name:** Daksh Karki

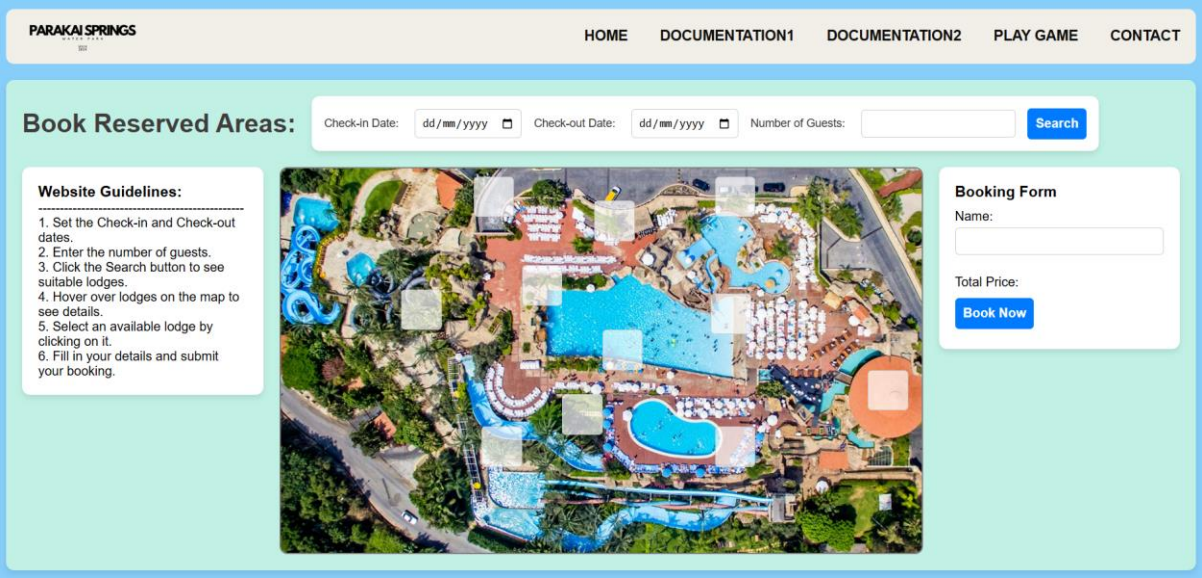
**Lecturer:** Jesse Schollit

## WIREFRAMES:

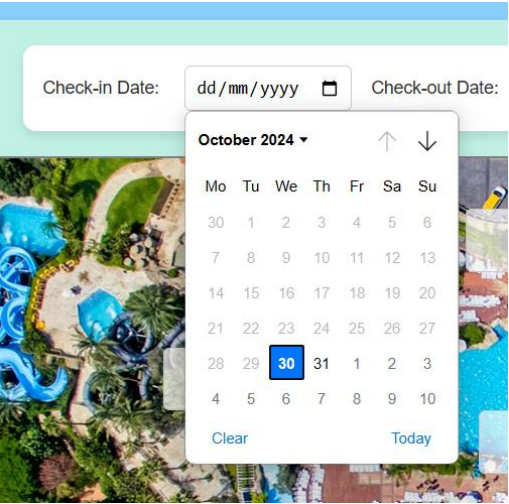


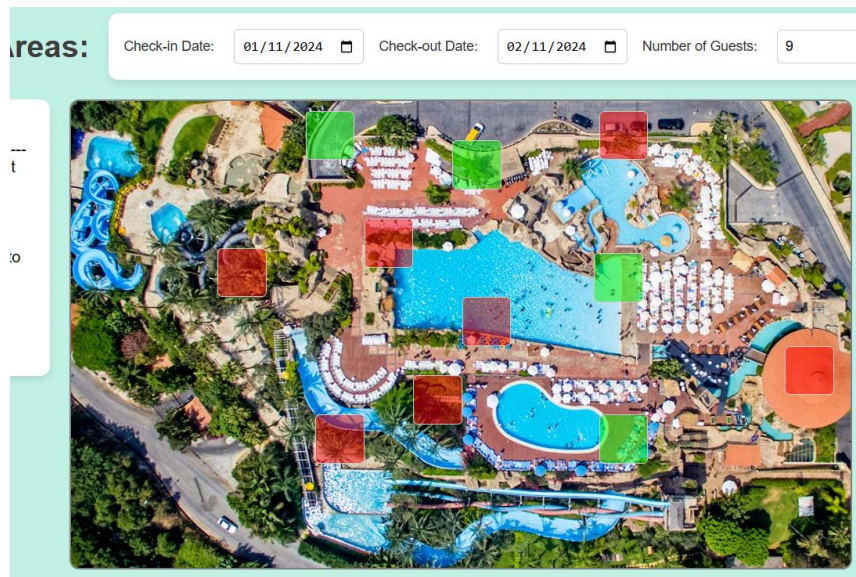
# DEMO:

This is the website's basic layout, and how it will look. It shows the basic structure, look and feel of the website. It also got the guidelines on how to operate.



Fill out the fields like check-in and out dates, and number of guests to search the availability of the areas.






The green boxes are the available and suitable lodges according to the requirements. In the left corner, you will see their details on hover.


**Book Reserved Areas:**

**Website Guidelines:**

1. Set the Check-in and Check-out dates.
2. Enter the number of guests.
3. Click the Search button to see suitable lodges.
4. Hover over lodges on the map to see details.
5. Select an available lodge by clicking on it.
6. Fill in your details and submit your booking.

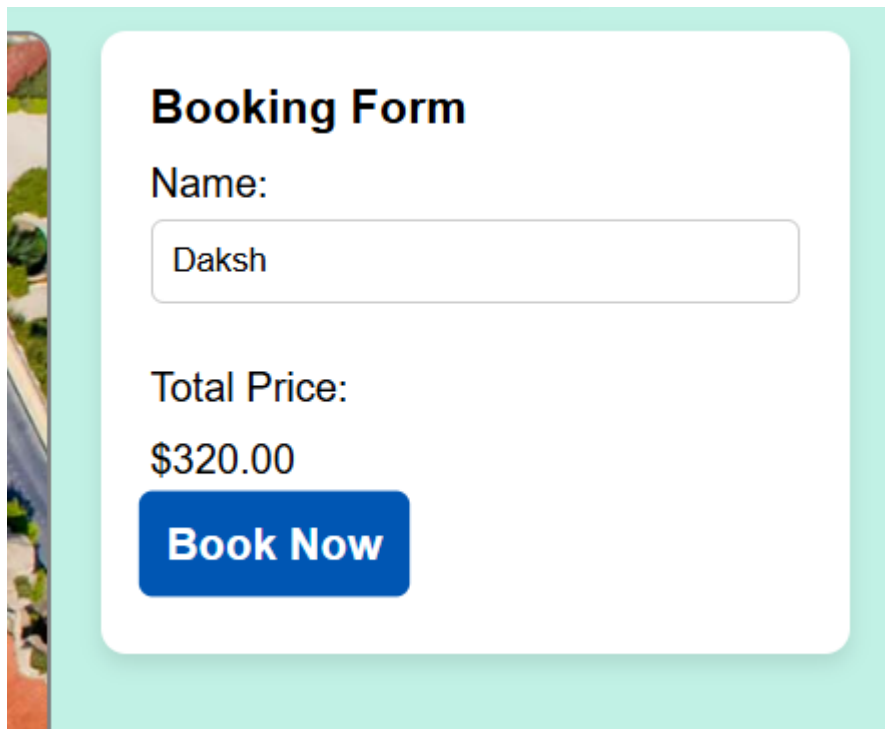


**Area 7**  
Status: Available  
Capacity: 10  
Price per day: \$320



**Area 6**  
Status: Unavailable  
Capacity: 10  
Price per day: \$300

This is the booking form where you have to enter the name and the price will be generated automatically.



## Booking Form

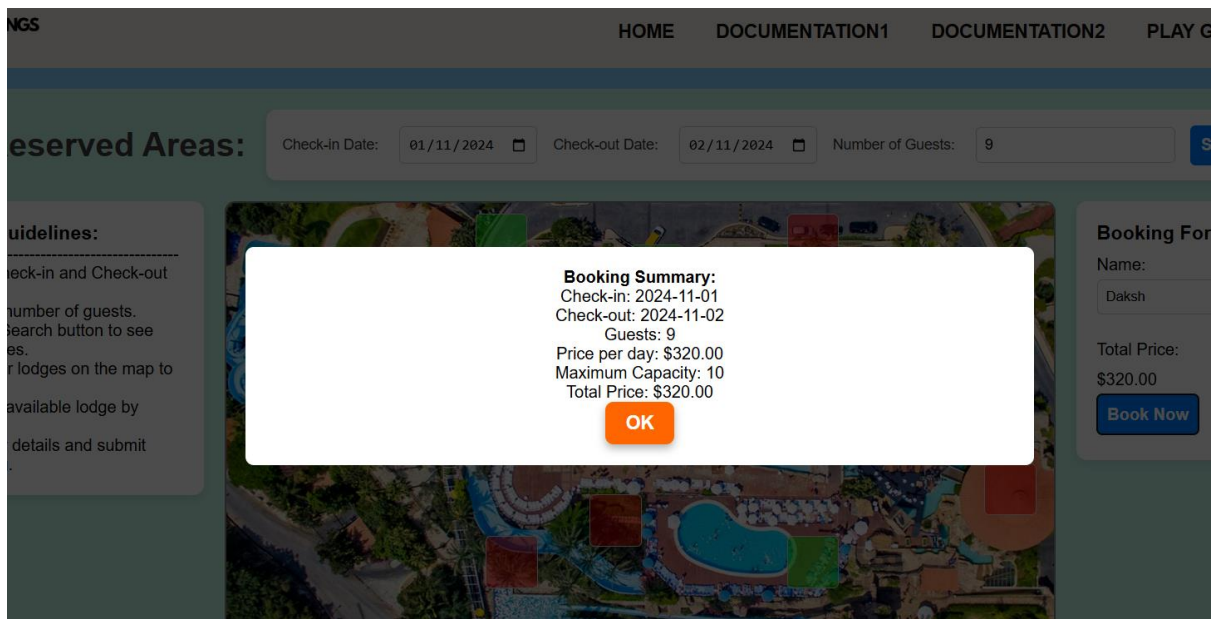
Name:

Total Price:

\$320.00

**Book Now**

Then at the end, the booking summary will be shown.



NGS

HOME DOCUMENTATION1 DOCUMENTATION2 PLAY G

Reserved Areas:

Check-in Date: 01/11/2024 Check-out Date: 02/11/2024 Number of Guests: 9

**Booking Summary:**  
Check-in: 2024-11-01  
Check-out: 2024-11-02  
Guests: 9  
Price per day: \$320.00  
Maximum Capacity: 10  
Total Price: \$320.00

**OK**

**Booking Form**  
Name: Daksh  
Total Price: \$320.00  
**Book Now**