

Sales Summary.

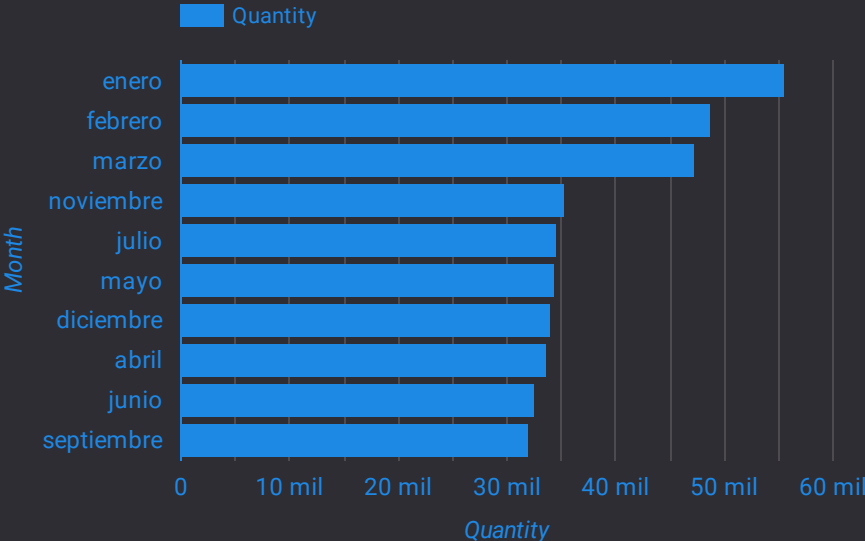
Orders delivered

450.083

Total Sales

17.969.750.500

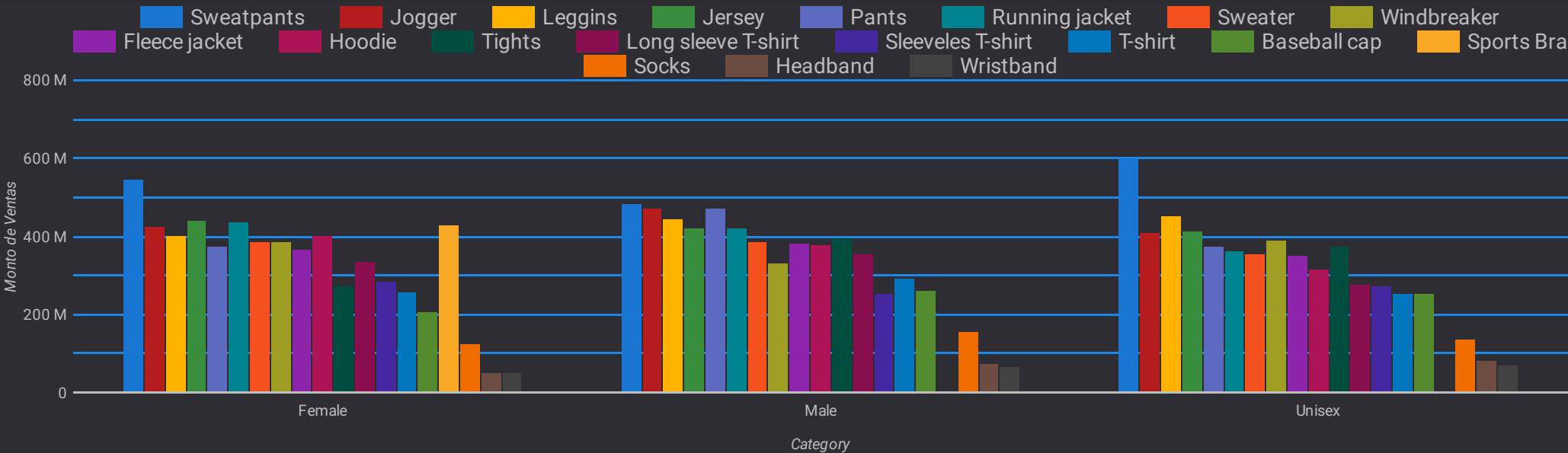
Monthly Sales (units)



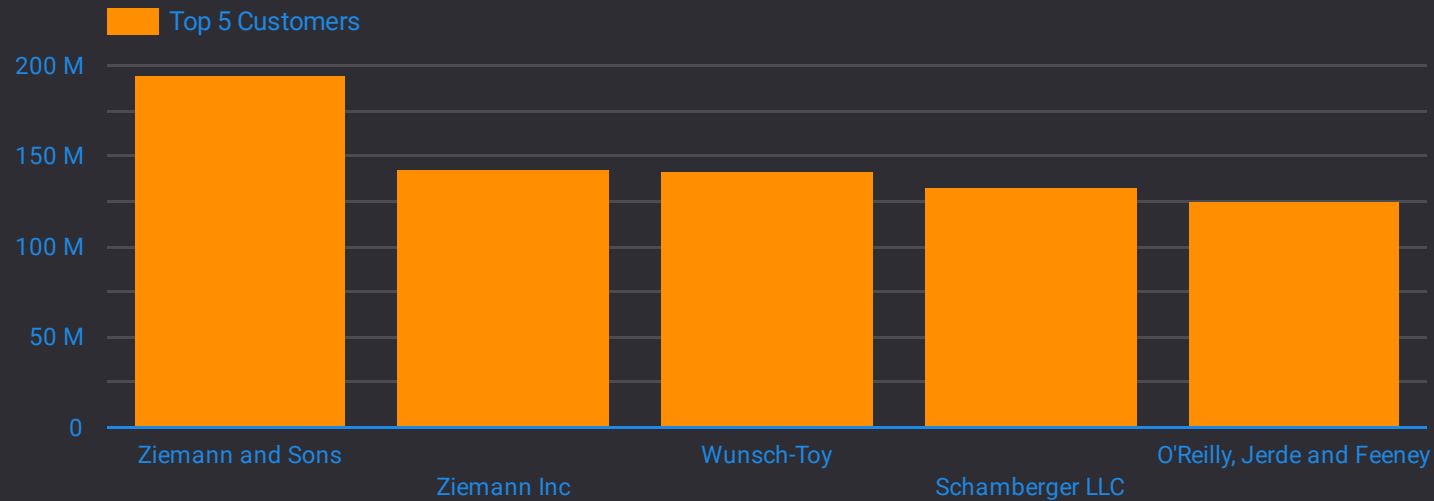
Sales by Article (units)

Article	Unidades ▾
Windbreaker	26.357
Socks	26.118
Sweatpants	25.962
Running jacket	25.633
Long sleeve T-shirt	25.426
Sleeveles T-shirt	25.320
Sports Bra	25.184
Jersey	24.531
Sweater	24.014
Pants	23.516
Wristband	23.204
T-shirt	22.888

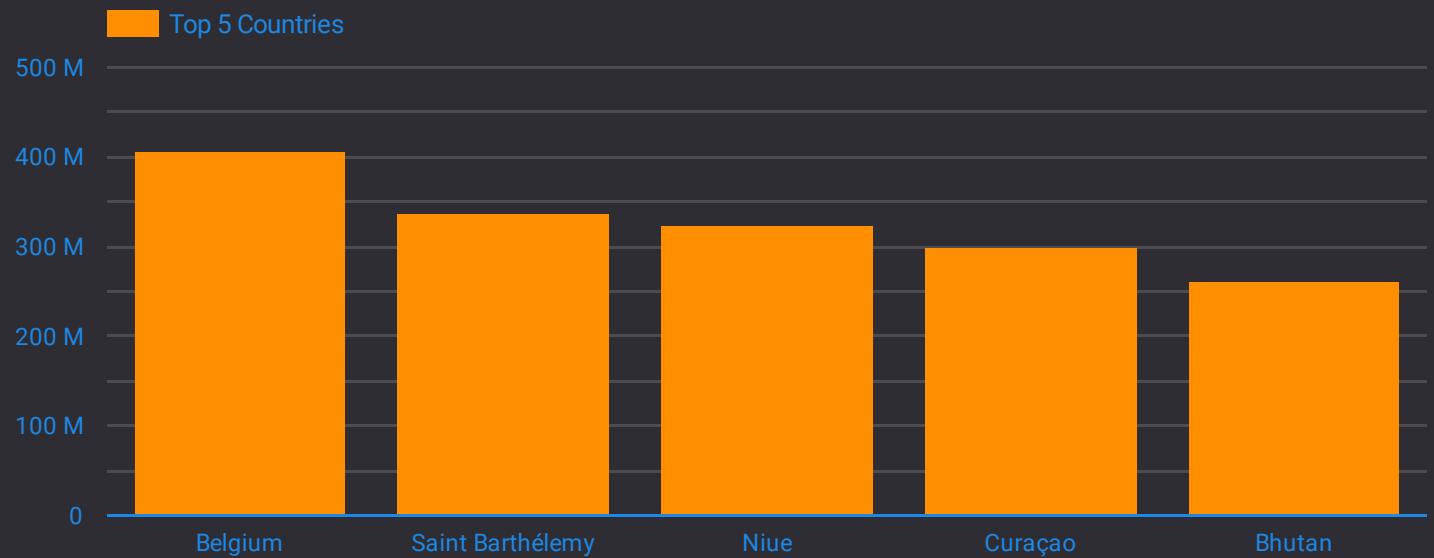
Sales by Article and Category



Customers Summary



Total Customers
247



Countries Were Sales Are Made
156

Top 5 Countries + Customers

5 principales - Pais	Cliente	Total ventas
Belgium	Blick, Pollich and King	88.759.000
	Smitham, Murray and Will	88.126.000
	Upton Inc	64.703.000
	Harris Group	63.764.000
	Block Group	53.274.000
	Cummings Inc	47.180.000
	Subtotal	405.806.000
Saint Barthélemy	Dickinson-Waelchi	99.106.500
	Lind, Schumm and Gulgowski	89.636.000
	Hoppe Inc	75.787.000
	Hills LLC	73.303.000
	Subtotal	337.832.500
Niue	O'Reilly, Jerde and Feeney	124.552.500
	Toy, Lockman and Tremblay	79.523.500
	Waters-Wisozk	73.449.500
	Bernier, Fadel and Turcotte	45.351.000
	Subtotal	322.876.500
Curaçao	Boyer, Leffler and Baumbach	79.391.000
	Buckridge, Rohan and Graham	76.891.000
	Murazik, Schroeder and Mertz	76.231.500
	Kling, Hamill and Rowe	66.249.000
	Subtotal	298.762.500
Bhutan	King, King and Ryan	82.423.000
Total (250) ⓘ		17.969.750.500

Top 5 Customers by Country

Pais	5 principales - Cliente	Total ventas
Belgium	Blick, Pollich and King	88.759.000
	Block Group	53.274.000
	Cummings Inc	47.180.000
	Harris Group	63.764.000
	Smitham, Murray and Will	88.126.000
Saint Barthélemy	Dickinson-Waelchi	99.106.500
	Hills LLC	73.303.000
	Hoppe Inc	75.787.000
	Lind, Schumm and Gulgowski	89.636.000
Niue	Bernier, Fadel and Turcotte	45.351.000
	O'Reilly, Jerde and Feeney	124.552.500
	Toy, Lockman and Tremblay	79.523.500
	Waters-Wisozk	73.449.500
Curaçao	Boyer, Leffler and Baumbach	79.391.000
	Buckridge, Rohan and Graham	76.891.000
	Kling, Hamill and Rowe	66.249.000
	Murazik, Schroeder and Mertz	76.231.500
Bhutan	Douglas Inc	56.398.500
	King, King and Ryan	82.423.000
	Larson-Osinski	64.798.000
	Lindgren Group	57.877.000
Guyana	Batz-Ankunding	58.936.000
	Dibbert Group	98.626.500
Total (250) ⓘ		17.969.750.500