

\$10.23M

Revenue

\$104.48

Average of adr

368K

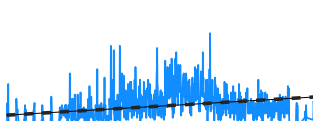
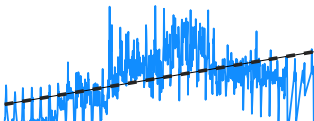
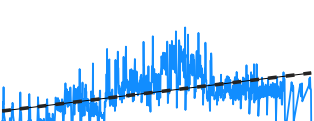
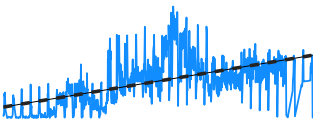
Total Nights

25.81%

Average of Discount

8692

Car Parking Spaces



Revenue by reservation_status_date and hotel

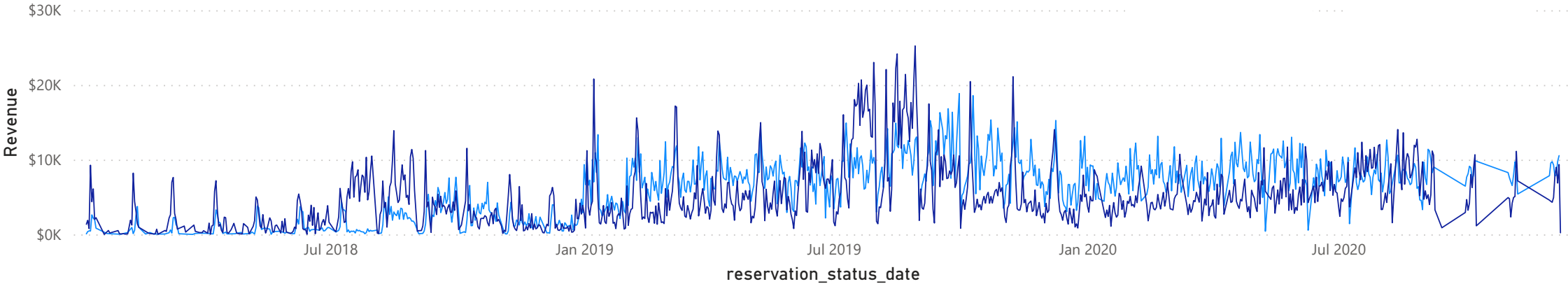
hotel City Hotel Resort Hotel

hotel

All

country

All



Year	Revenue	required_car_parking_spaces	Parking Percentage
2018	\$1,227,490.46	1283	2.49%
City Hotel	\$425,120.00	185	0.95%
Resort Hotel	\$802,370.46	1098	3.43%
2019	\$5,489,998.41	5161	2.50%
City Hotel	\$3,035,785.96	1384	1.29%
Resort Hotel	\$2,454,212.44	3777	3.80%
2020	\$3,512,222.13	2248	2.05%
City Hotel	\$2,023,758.28	532	0.88%
Resort Hotel	\$1,488,463.84	1716	3.51%
Total	\$10,229,710.99	8692	2.36%

Revenue by hotel

