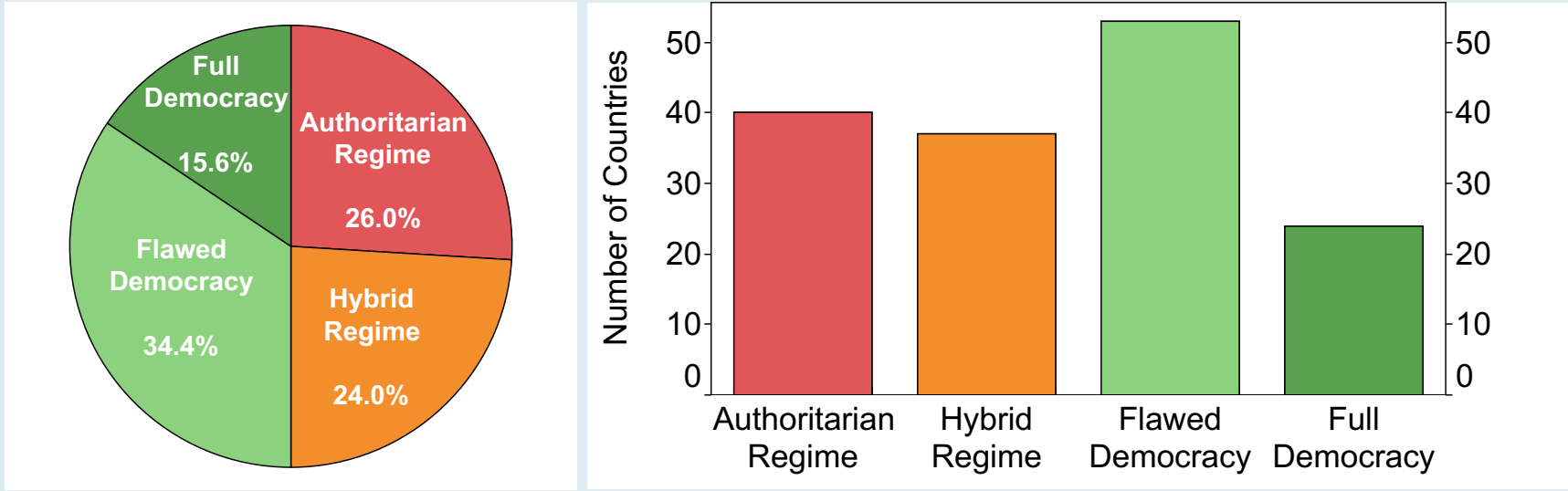


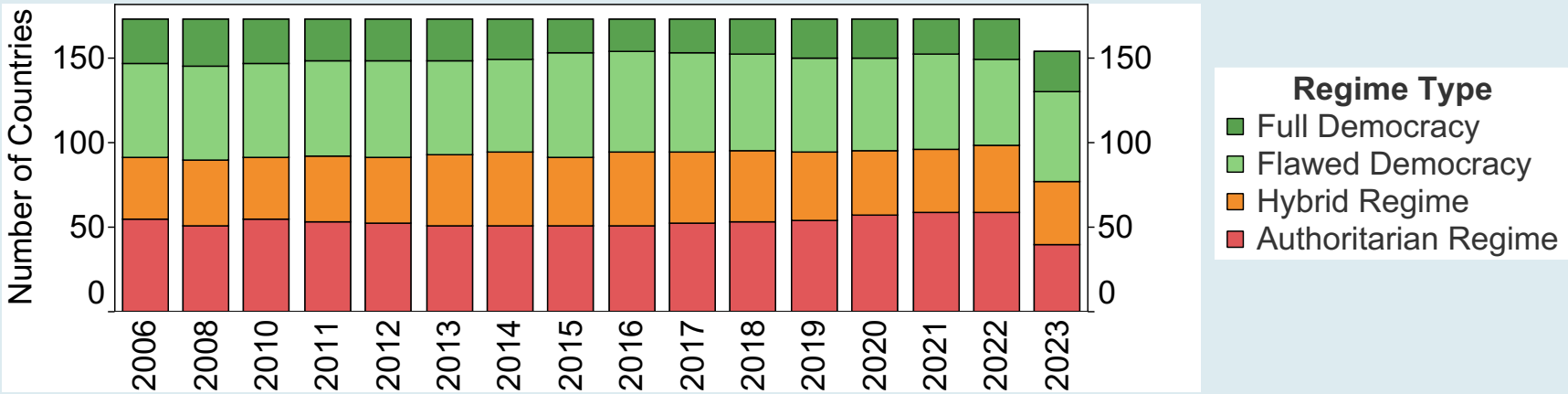
Analysis on Democracy Index by Daniel Ourinson (Dec 2024)

Countries by Regime Type	Population by Regime Type	Democracy vs. Press Freedom	Press Freedom Extremes	Democracy vs. Life Expectancy	Life Expectancy Extremes	Democracy vs. Education Spending	Education Spending Extremes
--------------------------	---------------------------	-----------------------------	------------------------	-------------------------------	--------------------------	----------------------------------	-----------------------------

Distribution of Countries by Regime Type in 2023



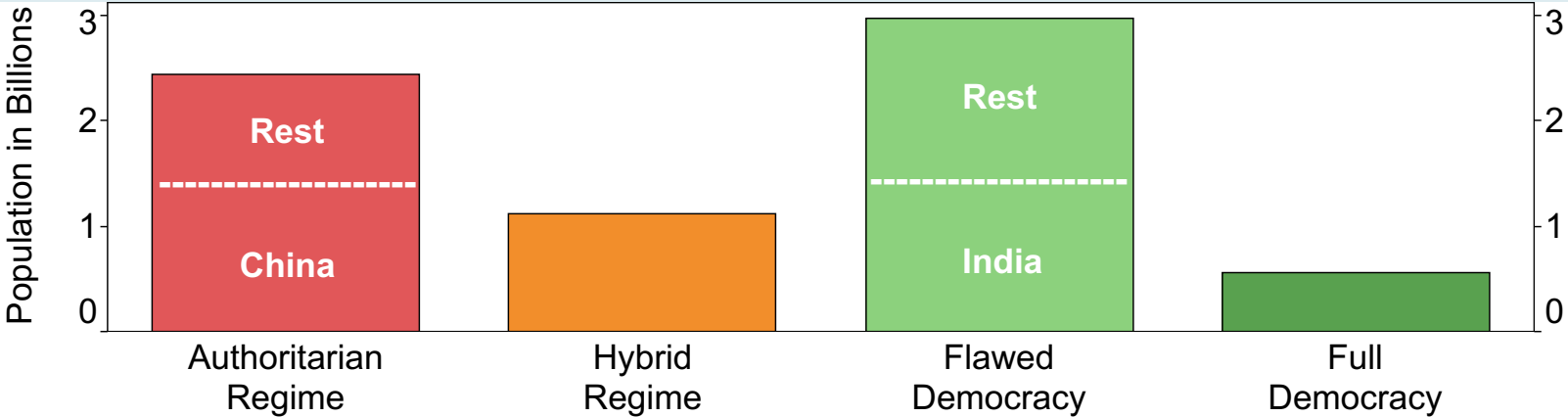
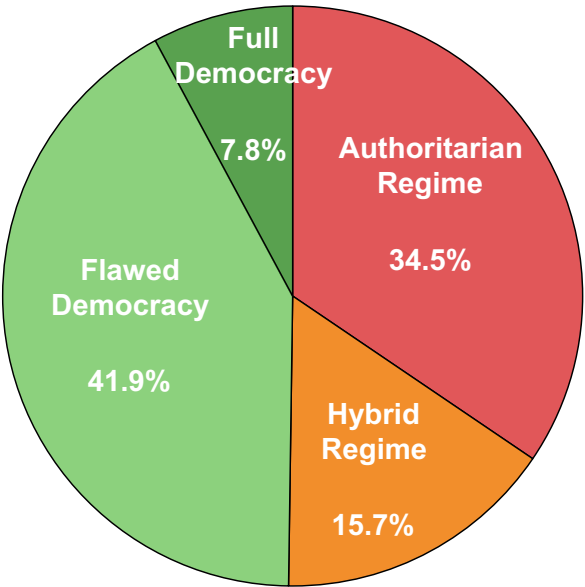
Distribution of Countries by Regime Type from 2006 to 2023



Analysis on Democracy Index by Daniel Ourinson (Dec 2024)

Countries by Regime Type	Population by Regime Type	Democracy vs. Press Freedom	Press Freedom Extremes	Democracy vs. Life Expectancy	Life Expectancy Extremes	Democracy vs. Education Spending	Education Spending Extremes
--------------------------	---------------------------	-----------------------------	------------------------	-------------------------------	--------------------------	----------------------------------	-----------------------------

Distribution of the World Population by Regime Type in 2023

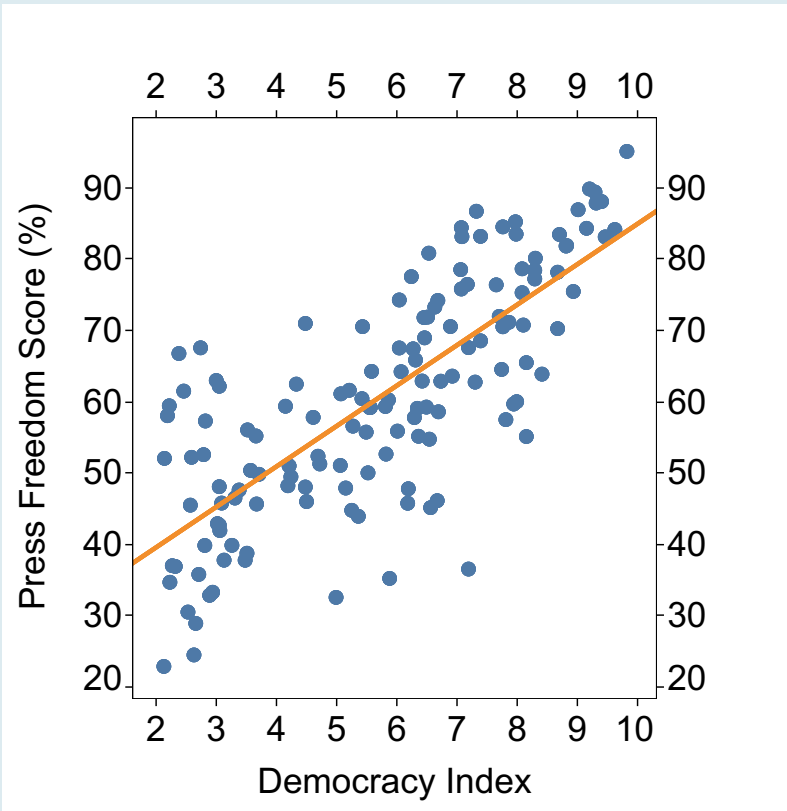


Analysis on Democracy Index by Daniel Ourinson (Dec 2024)

Countries by Regime Type	Population by Regime Type	Democracy vs. Press Freedom	Press Freedom Extremes	Democracy vs. Life Expectancy	Life Expectancy Extremes	Democracy vs. Education Spending	Education Spending Extremes
--------------------------	---------------------------	-----------------------------	------------------------	-------------------------------	--------------------------	----------------------------------	-----------------------------

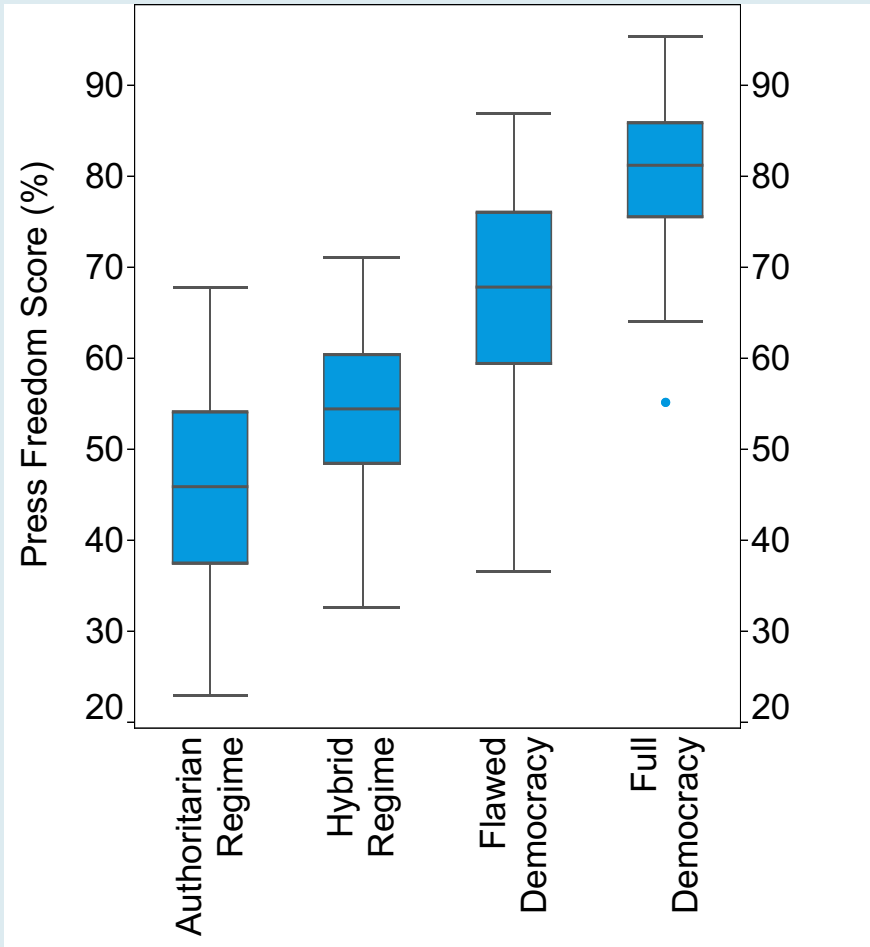
Correlation between Democracy and Press Freedom in 2023

Democracy vs. Press Freedom



Parameter	r	R ²
Value	0.77	0.59

Press Freedom by Regime Type



Analysis on Democracy Index by Daniel Ourinson (Dec 2024)

Countries by Regime Type	Population by Regime Type	Democracy vs. Press Freedom	Press Freedom Extremes	Democracy vs. Life Expectancy	Life Expectancy Extremes	Democracy vs. Education Spending	Education Spending Extremes
--------------------------	---------------------------	-----------------------------	------------------------	-------------------------------	--------------------------	----------------------------------	-----------------------------

Countries with Minimum and Maximum Press Freedom by Regime Type in 2023

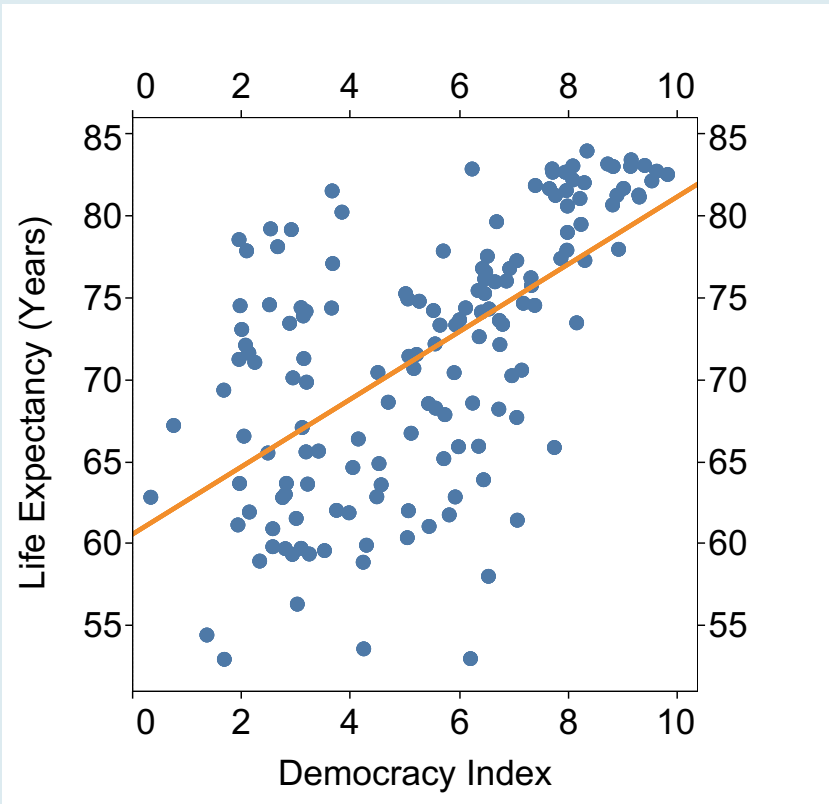
Regime Type	Min/Max	Press Freedom Score (%)	Country	Democracy Index
Authoritarian Regime	Min	23	China	2.1
	Max	67.6	Burkina Faso	2.7
Hybrid Regime	Min	32.7	Honduras	5
	Max	71.1	Gambia	4.5
Flawed Democracy	Min	36.6	India	7.2
	Max	86.8	Lithuania	7.3
Full Democracy	Min	55.2	Greece	8.1
	Max	95.2	Norway	9.8

Analysis on Democracy Index by Daniel Ourinson (Dec 2024)

Countries by Regime Type	Population by Regime Type	Democracy vs. Press Freedom	Press Freedom Extremes	Democracy vs. Life Expectancy	Life Expectancy Extremes	Democracy vs. Education Spending	Education Spending Extremes
--------------------------	---------------------------	-----------------------------	------------------------	-------------------------------	--------------------------	----------------------------------	-----------------------------

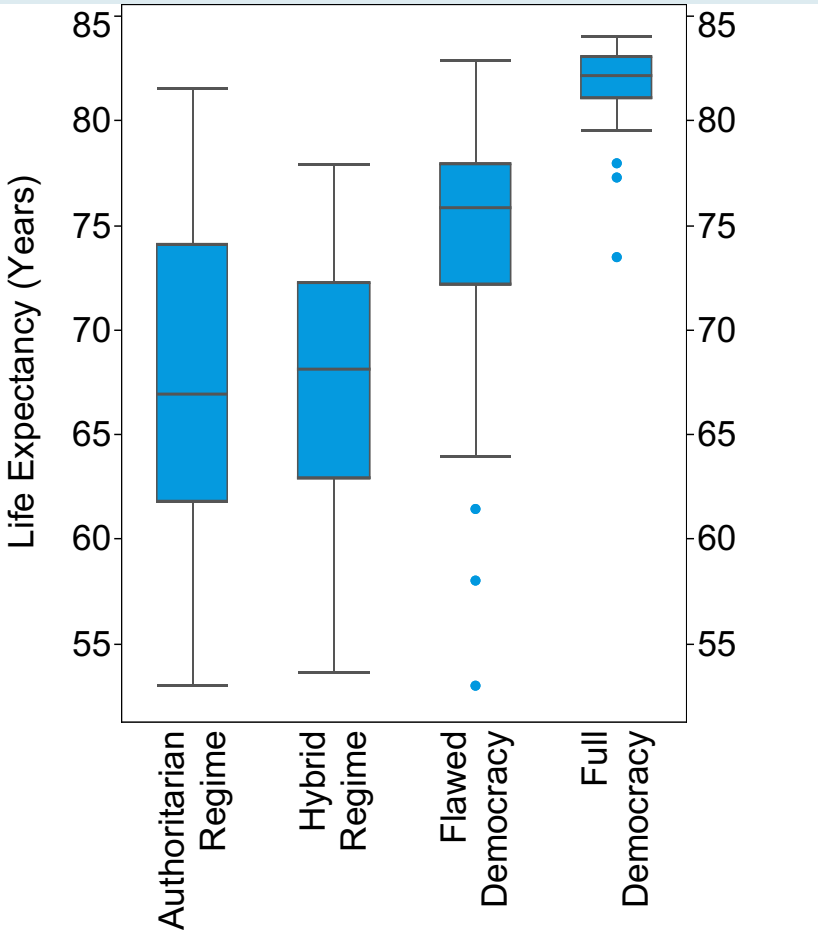
Correlation between Democracy and Life Expectancy in 2022

Life Expectancy vs. Democracy Index



Parameter	r	R ²
Value	0.6	0.36

Life Expectancy by Regime Type



Analysis on Democracy Index by Daniel Ourinson (Dec 2024)

Countries by Regime Type	Population by Regime Type	Democracy vs. Press Freedom	Press Freedom Extremes	Democracy vs. Life Expectancy	Life Expectancy Extremes	Democracy vs. Education Spending	Education Spending Extremes
--------------------------	---------------------------	-----------------------------	------------------------	-------------------------------	--------------------------	----------------------------------	-----------------------------

Countries with Minimum and Maximum Life Expectancy by Regime Type in 2022

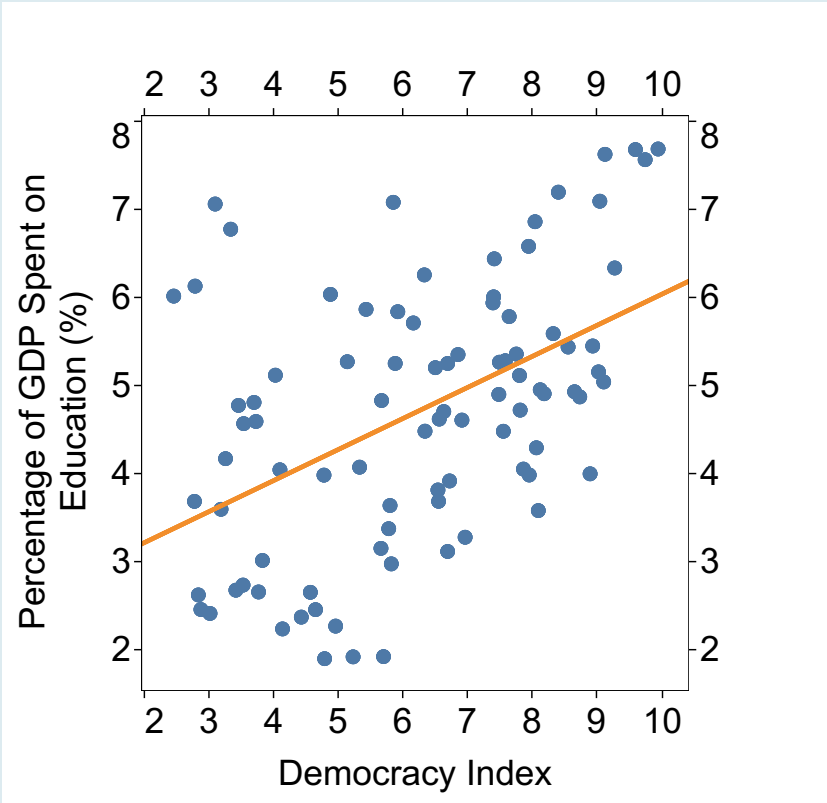
Regime Type	Min/Max	Life Expectancy (Years)	Country	Democracy Index
Authoritarian Regime	Min	53	Chad	1.7
	Max	81.6	Qatar	3.7
Hybrid Regime	Min	53.6	Nigeria	4.2
	Max	77.9	Ecuador	5.7
Flawed Democracy	Min	53	Lesotho	6.2
	Max	82.9	Italy	7.7
Full Democracy	Min	73.5	Mauritius	8.1
	Max	84	Japan	8.3

Analysis on Democracy Index by Daniel Ourinson (Dec 2024)

Countries by Regime Type	Population by Regime Type	Democracy vs. Press Freedom	Press Freedom Extremes	Democracy vs. Life Expectancy	Life Expectancy Extremes	Democracy vs. Education Spending	Education Spending Extremes
--------------------------	---------------------------	-----------------------------	------------------------	-------------------------------	--------------------------	----------------------------------	-----------------------------

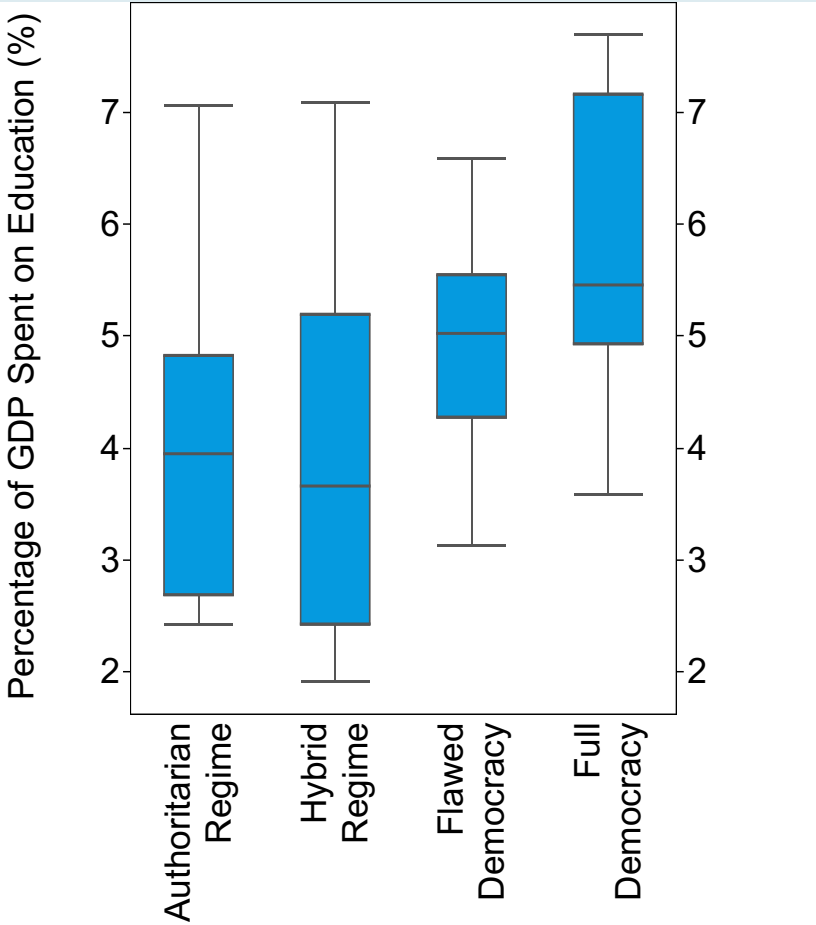
Correlation between Democracy and Spending on Education in 2014

Education Spending vs. Democracy Index



Parameter	r	R ²
Value	0.48	0.23

Education Spending by Regime Type



Analysis on Democracy Index by Daniel Ourinson (Dec 2024)

Countries by Regime Type	Population by Regime Type	Democracy vs. Press Freedom	Press Freedom Extremes	Democracy vs. Life Expectancy	Life Expectancy Extremes	Democracy vs. Education Spending	Education Spending Extremes
--------------------------	---------------------------	-----------------------------	------------------------	-------------------------------	--------------------------	----------------------------------	-----------------------------

Countries with Minimum and Maximum Percentage of GDP Spent on Education by Regime Type in 2014

Regime Type	Min/Max	Gdp Edu (%)	Country	Democracy Index
Authoritarian Regime	Min	2.4	Guinea	3
	Max	7.1	Eswatini	3.1
Hybrid Regime	Min	1.9	Cambodia	4.8
	Max	7.1	Honduras	5.8
Flawed Democracy	Min	3.1	Romania	6.7
	Max	6.6	Belgium	7.9
Full Democracy	Min	3.6	Japan	8.1
	Max	7.7	Norway	9.9