



PRODUCT SALES DASHBOARD

YEAR

2003

2004

2005

Quarter

1

2

3

4

Country

All



TOTAL SALES



4.40M

Previous Year Sales

1.60M

Current Year Sales

1.79M

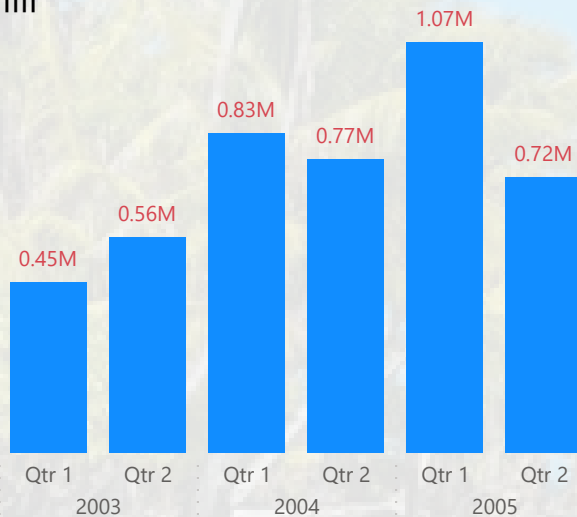
Growth Rate



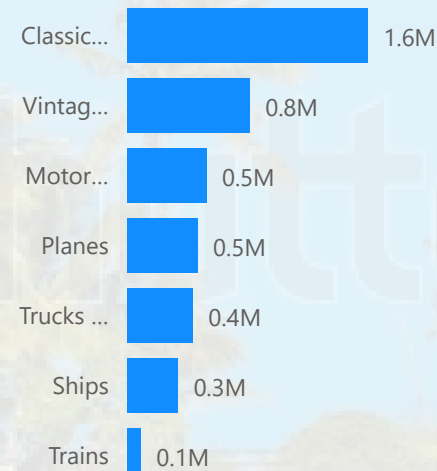
12%



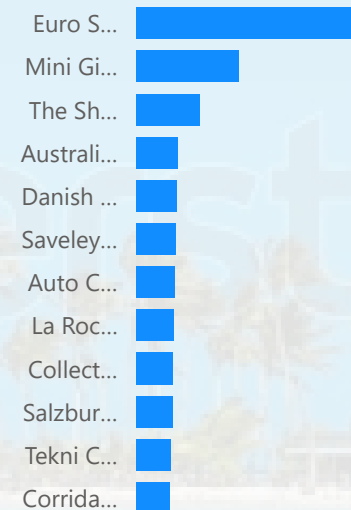
SALES TREND



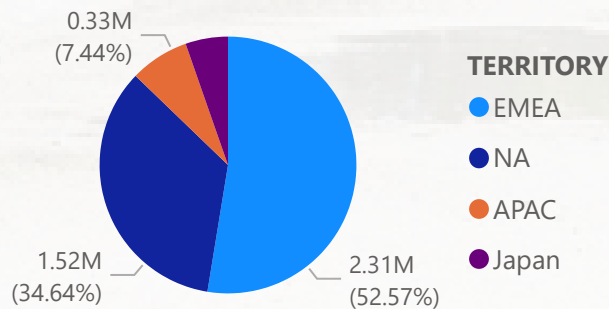
SALES BY PRODUCTLINE



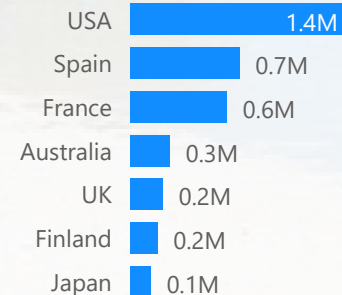
Top Customers



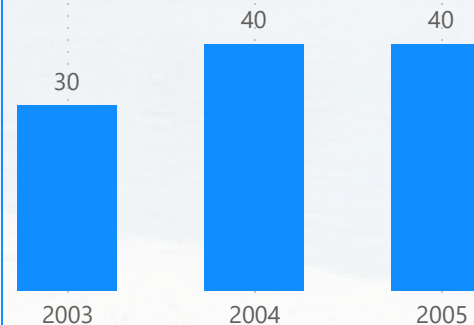
SALES BY TERRITORY



SALES by COUNTRY



NUMBER OF CUSTOMERS



TERRITORY	YearAgo	LatestYearSales	GrowthRate
<input checked="" type="checkbox"/> Australia	49,638	145,092	↑ 192%
<input checked="" type="checkbox"/> Singapore	70,008	2,588	↓ -96%
<input checked="" type="checkbox"/> EMEA	792,272	929,829	↑ 17%
<input checked="" type="checkbox"/> Austria		68,250	
<input checked="" type="checkbox"/> Belgium	18,800	25,040	↑ 33%
<input checked="" type="checkbox"/> Denmark	36,079	26,013	↓ -28%
<input checked="" type="checkbox"/> Finland	48,832	126,852	↑ 160%
<input checked="" type="checkbox"/> France	251,139	242,956	↓ -3%
<input checked="" type="checkbox"/> Germany	11,432	37,266	↑ 226%
<input checked="" type="checkbox"/> Ireland		38,784	
<input checked="" type="checkbox"/> Italy		41,510	
<input checked="" type="checkbox"/> Norway		54,702	
<input checked="" type="checkbox"/> Spain	225,147	326,798	↑ 45%
<input checked="" type="checkbox"/> Sweden		31,607	
<input checked="" type="checkbox"/> Switzerland		50,433	
<input checked="" type="checkbox"/> UK	85,792	40,803	↓ -52%
<input checked="" type="checkbox"/> Japan	93,534	42,921	↓ -54%
<input checked="" type="checkbox"/> Japan	93,534	38,745	↓ -59%
<input checked="" type="checkbox"/> Philippines		55,245	
<input checked="" type="checkbox"/> Singapore		4,176	
<input checked="" type="checkbox"/> NA	594,539	671,057	↑ 13%
<input checked="" type="checkbox"/> Canada	55,867	33,693	↓ -40%
<input checked="" type="checkbox"/> USA	538,672	637,364	↑ 18%
Total	1,599,991	1,791,487	↑ 12%