



Total Employees

1470



Attrition Count

237




Attrition Rate

16.1



Active Employees

1233



Average Age

37

Female

Male

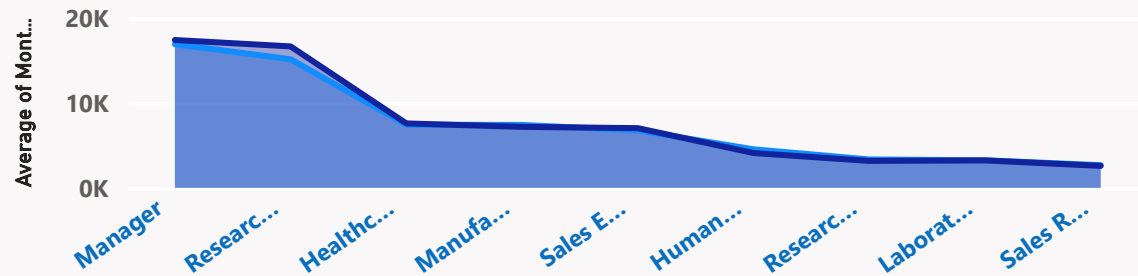
Divorced

Married

Single

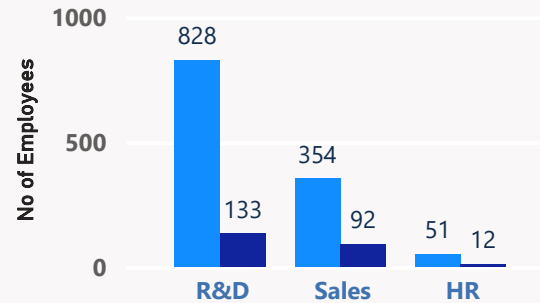
Average of Monthly Income by Job Role and Gender

Gender ● Female ● Male



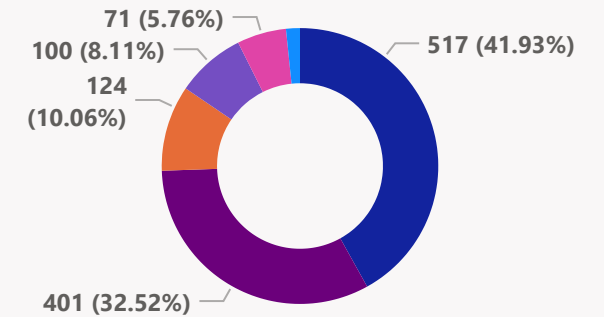
Active Employees and Attrition Count by Department

● Active Employees ● Attrition Count



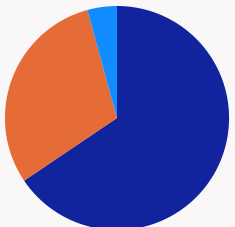
Active Employees by Education Field

Education ... ● Life Sciences ● Medical ● Marketing ▶

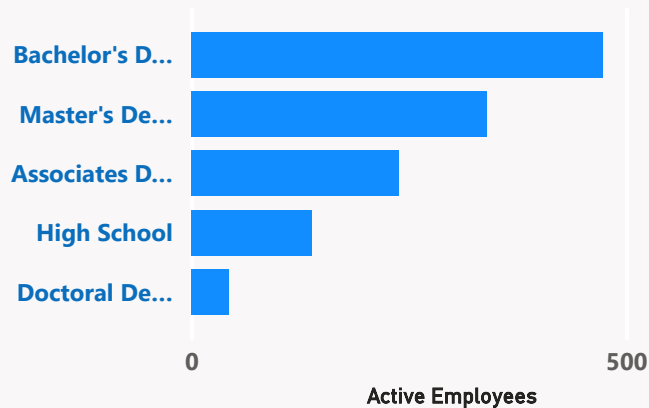


Sum of Performance Rating by Department

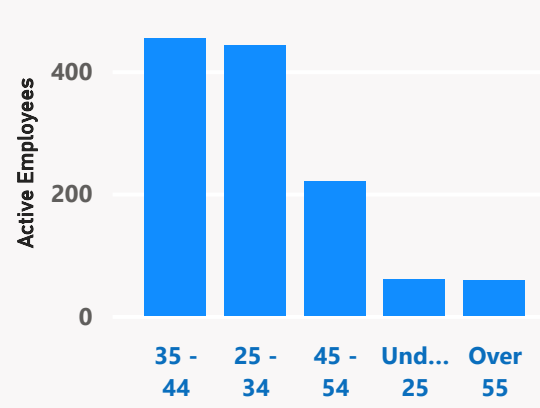
... ● R&D ● Sales ● HR



Active Employees by Education



Active Employees by Age Band



Job Role	1	2	3	4	Total
Healthcare Representative	24	17	42	39	122
Human Resources	5	14	10	11	40
Laboratory Technician	36	40	54	67	197
Manager	20	19	26	32	97
Manufacturing Director	24	30	45	36	135
Research Director	15	15	26	22	78
Research Scientist	41	43	75	86	245
Sales Executive	53	45	73	98	269
Total	223	234	369	407	1233