

Ecommerce Sales Dashboard

Segment

Consumer

Corporate

Home Office

YTD Sales

\$11.53M

▼ -0.83%



YTD Profit

\$1.34M

▲ 4.50%



YTD Quantity

#107.2K

▼ -7.29%



YTD Profit Margin

11.58%

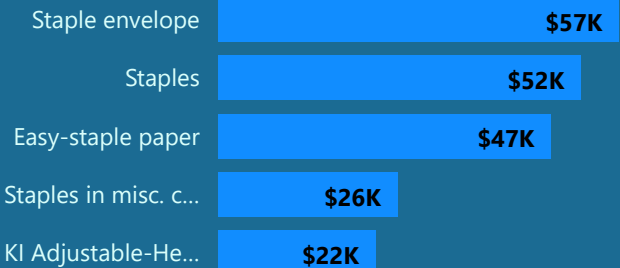
▲ 5.37%



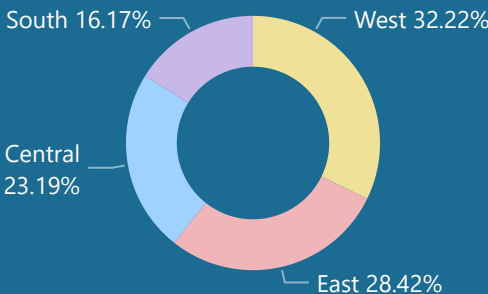
Sales by Category

Category	YTD Sales	YTD YA Sales	YoY Sales	Trend
Furniture	\$2,515,530.18	\$2,497,410.34	0.73%	▲
Office Supplies	\$6,918,155.89	\$7,003,458.69	-1.22%	▼
Technology	\$2,099,954.90	\$2,129,152.57	-1.37%	▼

YTD Sales by Product

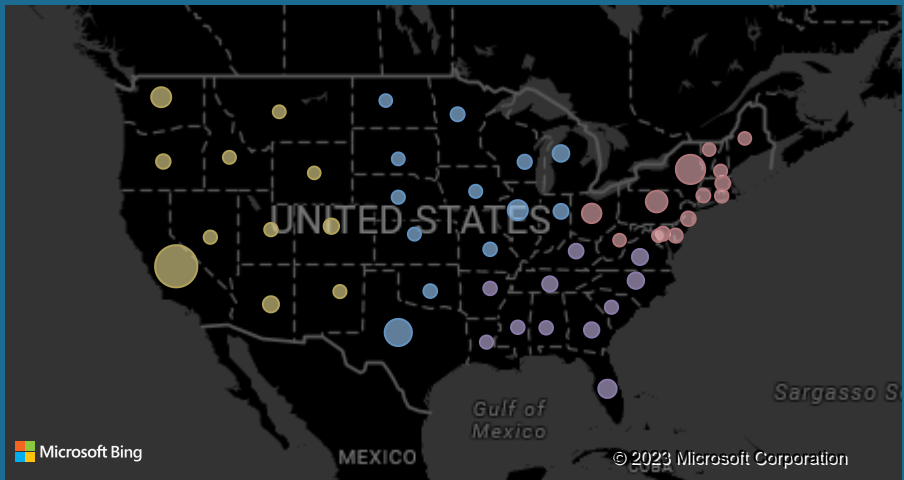


YTD Sales by Region

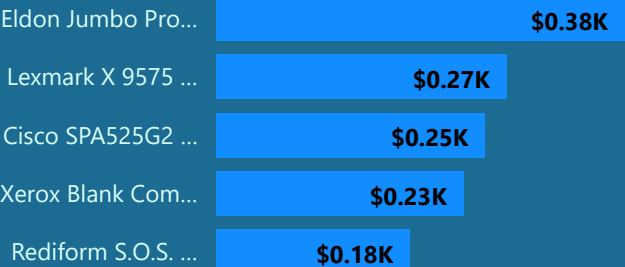


Sales by State

Region ● Central ● East ● South ● West



YTD Sales by Product



YTD Sales by Shipping Type

