



1470

Total Employees

237

Attrition

1233

Active Employees

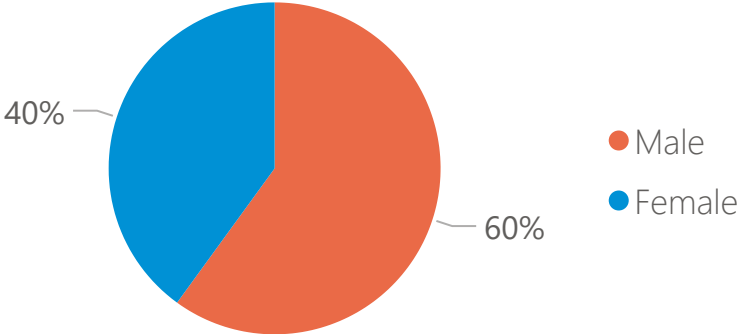
16.12%

Attrition Rate

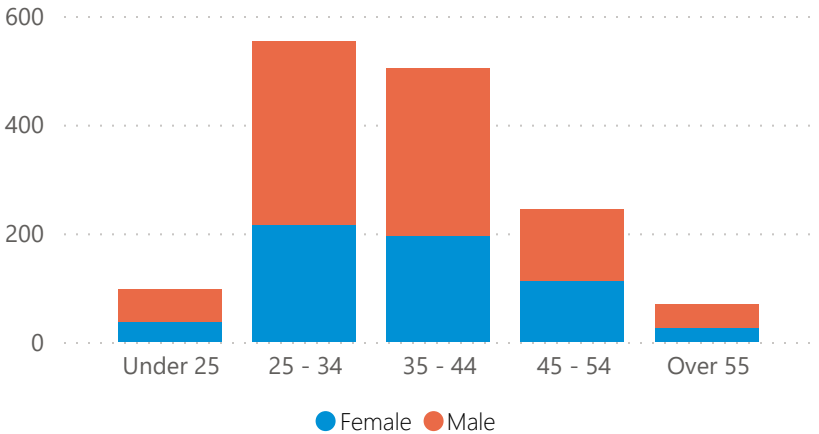
37

Average Age

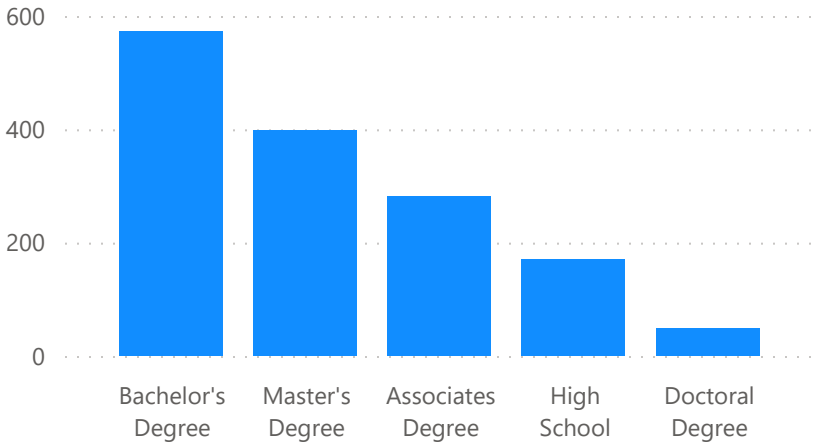
Gender



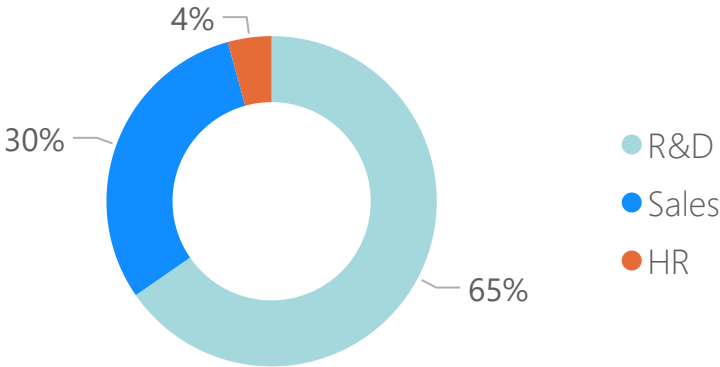
Age Group



Education Background



Department

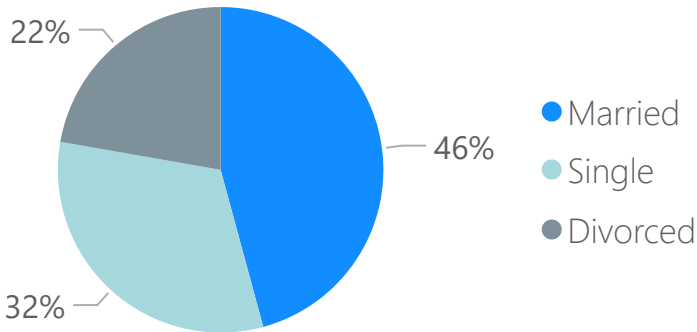


Job Role

No of workers

Job Role	No of workers
Sales Executive	326
Research Scientist	292
Laboratory Technician	259
Manufacturing Director	145
Healthcare Representative	131
Manager	102
Sales Representative	83
Research Director	80
Total	1470

Marital Status





Human Resource Analysis Dashboard

Overview

1470

Total Employees

237

Attrition

1233

Active Employees

16.12%

Attrition Rate

37

Average Age

Education

Associates Degree

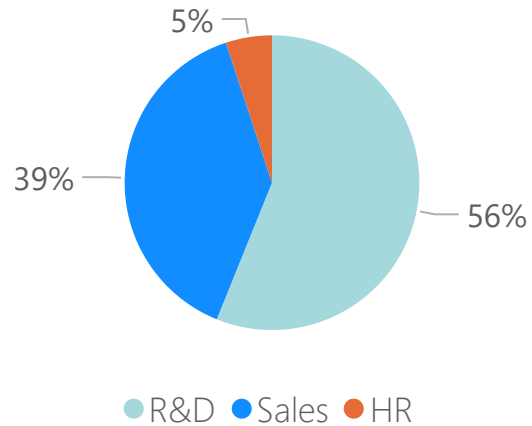
Bachelor's Degree

Doctoral Degree

High School

Master's Degree

Attrition by Department



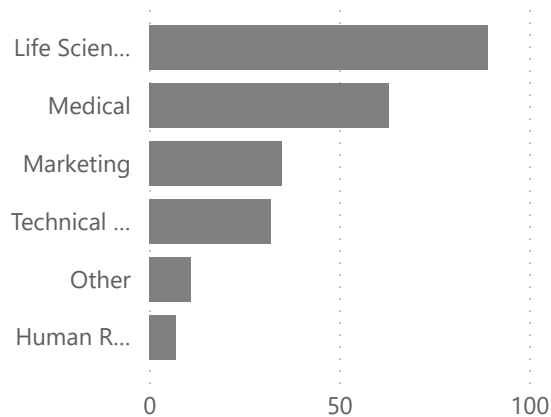
Environmental Satisfaction Rating

Job Role	1	2	3	4	Total
Healthcare Representative	22	24	47	38	131
Human Resources	10	11	21	10	52
Laboratory Technician	53	49	75	82	259
Manager	20	17	32	33	102
Manufacturing Director	21	24	46	54	145
Research Director	22	17	20	21	80
Research Scientist	59	54	87	92	292
Sales Executive	66	69	97	94	326
Sales Representative	11	22	28	22	83

Job Satisfaction Rating

Job Role	1	2	3	4	Total
Healthcare Representative	26	19	43	43	131
Human Resources	10	16	13	13	52
Laboratory Technician	56	48	75	80	259
Manager	21	21	27	33	102
Manufacturing Director	26	32	49	38	145
Research Director	15	16	27	22	80
Research Scientist	54	53	90	95	292
Sales Executive	69	54	91	112	326
Sales Representative	12	21	27	23	83

Attrition by Department



Attrition by Gender and Age Group

