


Daniel, James and John










Daniel, James, John



# TACO TRUCK EXTERIOR

Great work! You've designed the inside of the taco truck and it is amazing!  
Now you need to make the outside look just as good.

**BE CAREFUL** with coloring!


- ONLY USE crayons or colored pencils.
- Markers could bleed through and ruin the inside.
- Look at some pictures of food trucks to see what the outsides look like.

## Window Counter

- Remember where you will put the window counter as you design.
- You can cut-out the entire side or create a fold up section.

## TIRES and SIDES

- Decide on the tires and where to put them.
- On the side of the truck you can add the business name, logo, and other marketing ideas.





## WINDOWS and DOORS

- If you are up to the challenge, try cutting out where you have windows.
- Be patient and work slow.



Daniel, James, John





Daniel James John









Daniel, John, James

Skullcrusher







David, Tom, James

