

12.64M

819.02K

1.47M

11.61%

17.45%

51.54%

Sum of Sales

Return Sales

Sum of Profit

Gross Profit Mar...

CAGR

Sales YoY%

Category

All

Segment

All

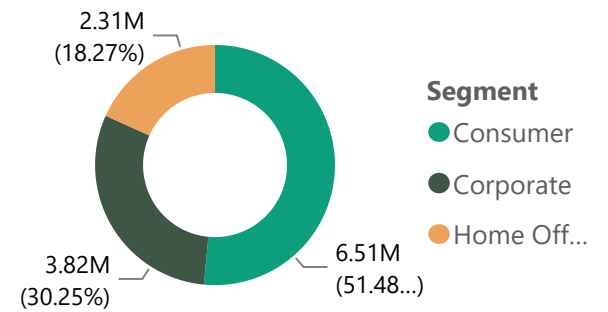
Year

All

Market

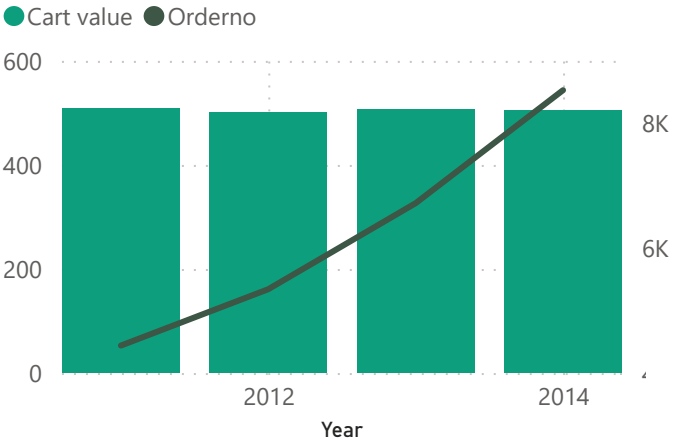
All

Sales by Segment



Market	Country	Sum of Sales
APAC	Australia	925,235.8
LATAM	Brazil	361,106.4
APAC	China	700,562.0
EU	France	858,931.0
EU	Germany	628,840.0
APAC	India	589,650.1
APAC	Indonesia	404,887.5
LATAM	Mexico	622,590.6
EU	United Kingdom	528,576.3
US	United States	2,297,200.8
Total		7,917,580.7

Cart value and Orderno by Year



504.99

Cart value

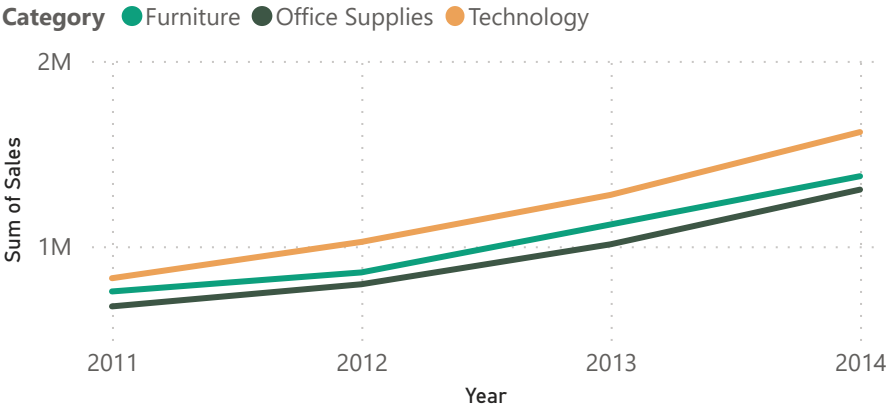
25K

Orderno

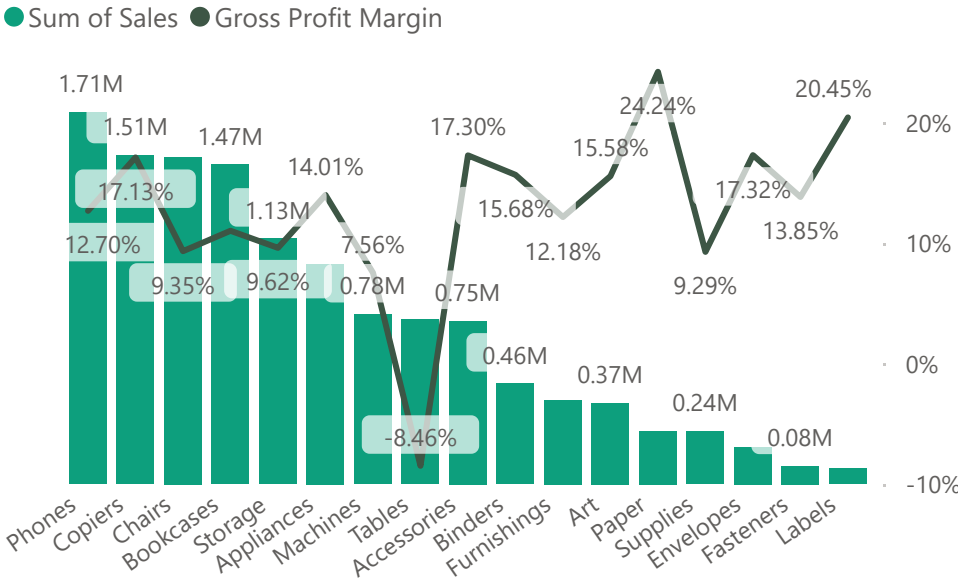
3050

Successful order

Sales by Year and Category



Sales and Gross Profit Margin by Sub-Category



% Sales by Market and Category

