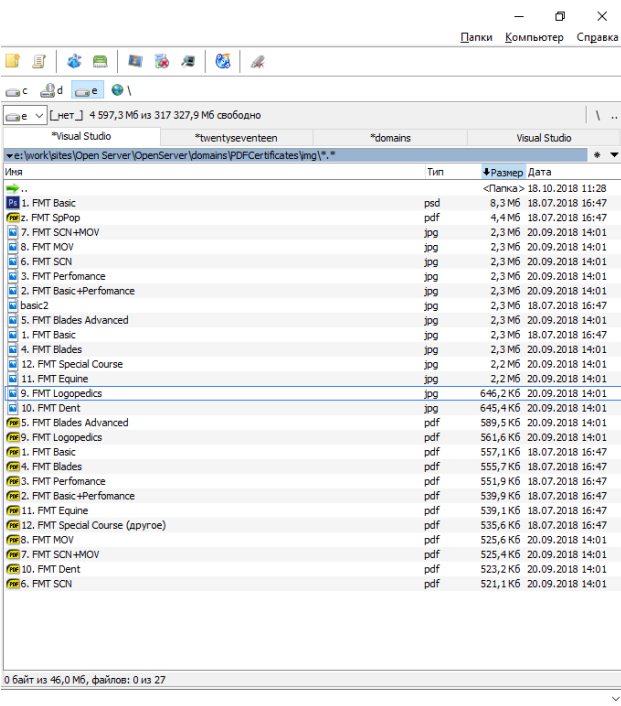
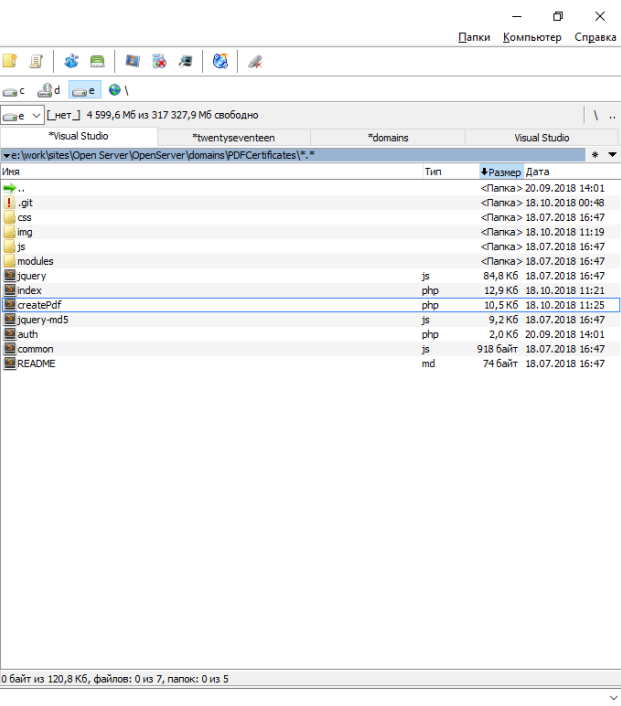
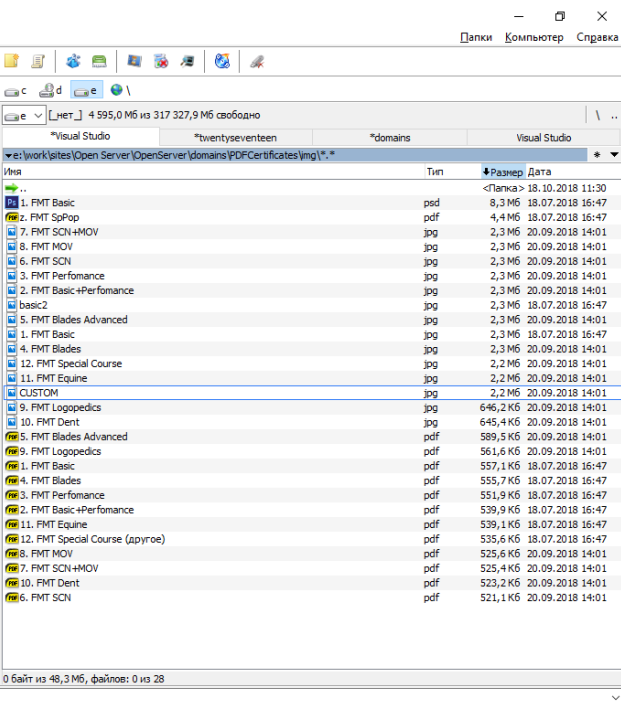


1. Добавить картинку

Добавьте макет сертификата в папку img в корне проекта

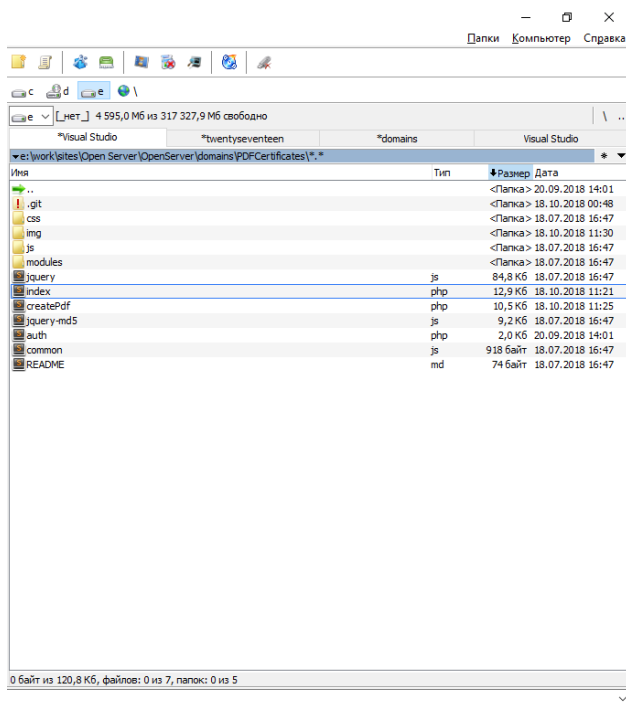


Добавление сакета CUSTOM.jpg



2 Изменить массивы

Откройте файл index.php



Измените массив Courses, добавив в конец название курса и ссылку на добавленный макет

Откройте файл createPdf.php

Измените массив Courses, добавив в конец название курса и ссылку на добавленный макет

```

4
5 $cityCode = array("ABA"=>"ABAKAN", "DYR"=>"ANADYR", "AAQ"=>"ANAPA", "WZA"=>"APATI
6
7 $MonthArray = array("January", "February", "March", "April", "May", "June", "July", "
8
9 $Courses = array(
10     "FMT Basic" => 'img/basic.jpg',
11     "FMT Basic+Performance" => "img/2. FMT Basic+Performance.jpg",
12     "FMT Performance" => "img/3. FMT Performance.jpg",
13     "Individ. FMT Basic" => 'img/basic.jpg',
14     "Individ. FMT Basic+Performance" => "img/2. FMT Basic+Performance.jpg",
15     "Individ. FMT Performance" => "img/3. FMT Performance.jpg",
16     "FMT Blades" => "img/4. FMT Blades.jpg",
17     "FMT Blades Advanced" => "img/5. FMT Blades Advanced.jpg",
18     "FMT SCN" => "img/6. FMT SCN.jpg",
19     "FMT SCN+MOV" => "img/7. FMT SCN+MOV.jpg",
20     "FMT MOV" => "img/8. FMT MOV.jpg",
21     "FMT Logopedix" => "img/9. FMT Logopedics.jpg",
22     "FMT Dent" => "img/10. FMT Dent.jpg",
23     "FMT Equine" => "img/11. FMT Equine.jpg",
24     "CUSTOM" => "img/CUSTOM.jpg",
25 );
26
27

```

Измените массив tcode добавив в конец код для добавленного сертификата (для CUSTOM в данном случае)

```

25 );
26
27
28 $tcode = array(
29     "FMT Basic" => 'T1',
30     "FMT Basic+Performance" => "TF",
31     "FMT Performance" => "T2",
32     "Individ. FMT Basic" => 'IT1',
33     "Individ. FMT Basic+Performance" => "ITF",
34     "Individ. FMT Performance" => "IT2",
35     "FMT Blades" => "BL",
36     "FMT Blades Advanced" => "BLA",
37     "FMT SCN" => "SC",
38     "FMT SCN+MOV" => "SMV",
39     "FMT MOV" => "MV",
40     "FMT Logopedix" => "LG",
41     "FMT Dent" => "DN",
42     "FMT Equine" => "EQ",
43     "CUSTOM" => "DD",
44 );
45
46 if(isset($_POST['name']) && isset($_POST['Country']) && isset($_POST['City']))
47

```

3. Готово

The screenshot shows a web browser window with the URL 'pdfcertificates/index.php'. The form contains several input fields and dropdown menus:

- Город (City):** Two input fields for 'ручной ввод' (manual input) and 'код города (City code)' (city code).
- Код города (City code):** A dropdown menu.
- День (Day):** Two dropdown menus, one with '18' selected.
- Месяц (Month):** Two dropdown menus, one with 'October' selected.
- Год (Year):** Two dropdown menus, one with '2018' selected.
- Курс (Course):** A dropdown menu that is currently open, showing a list of courses: 'FMT Basic', 'FMT Basic+Performance', 'FMT Performance', 'Individ. FMT Basic', 'Individ. FMT Basic+Performance', 'Individ. FMT Performance', 'FMT Blades', 'FMT Blades Advanced', 'FMT SCN', 'FMT SCN+MOV', 'FMT MOV', 'FMT Logopedix', 'FMT Dent', 'FMT Equine', and 'CUSTOM'. The 'CUSTOM' option is highlighted in blue.