

CAR SALES DASHBOARD

Sales Insight

Menu

Overview

Details

Filters

Body Style

All

Dealer_Na...

All

Transmissi...

All

Engine

All

YTD Total Sales

\$70.8M

23.59%

\$371.2M

MTD Total Sales : \$54.28M

YTD Avg Price

(\$0.22K)

-0.79%

\$28.0K

MTD Avg Price : \$28.26K

YTD Cars Sold

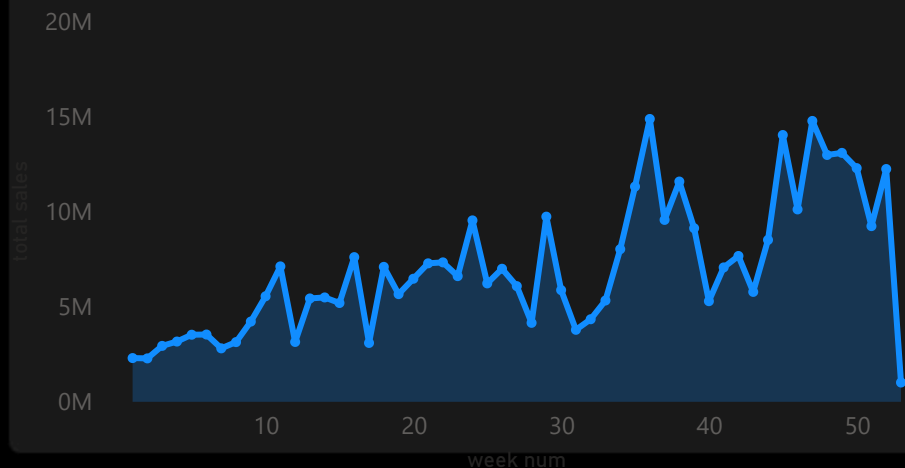
2.6K

24.57%

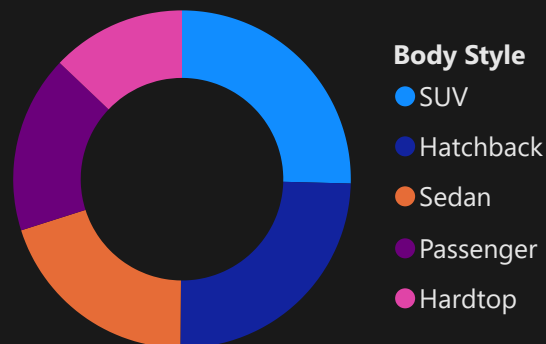
13.3K

MTD Cars Sold : \$1.92K

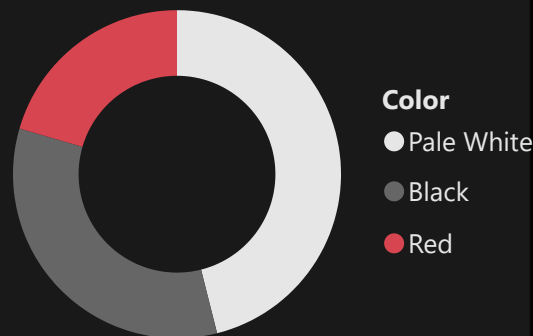
YTD sales weekly trend



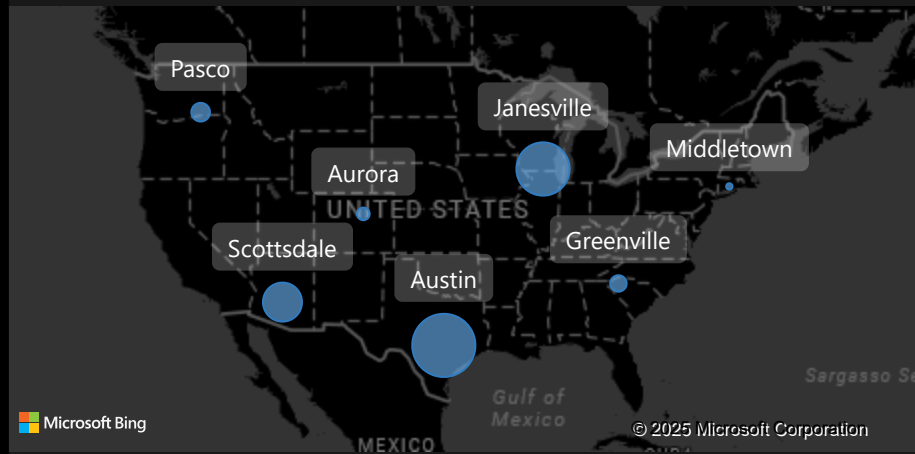
total sales by Body Style



total sales by Color



YTD cars sold by Dealer_Region



Company wise sales trend

Company	AVG YTD	YTD cars sold	YTD total sales	%GT YTD total sales
Hyundai	\$19.1K	134.0	\$2.6M	0.69%
Jeep	\$20.8K	200.0	\$4.2M	1.12%
Audi	\$22.2K	259.0	\$5.8M	1.55%
Porsche	\$22.6K	203.0	\$4.6M	1.23%
Jaguar	\$24.5K	102.0	\$2.5M	0.67%
Acura	\$24.9K	376.0	\$9.3M	2.52%
Volkswagen	\$25.4K	718.0	\$18.2M	4.91%
BMW	\$25.7K	445.0	\$11.4M	3.08%
Chrysler	\$25.9K	618.0	\$16.0M	4.31%
Chevrolet	\$26.0K	1042.0	\$27.1M	7.20%