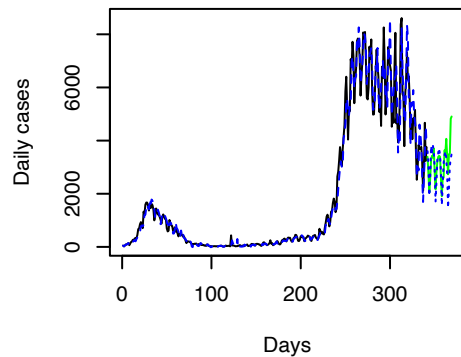
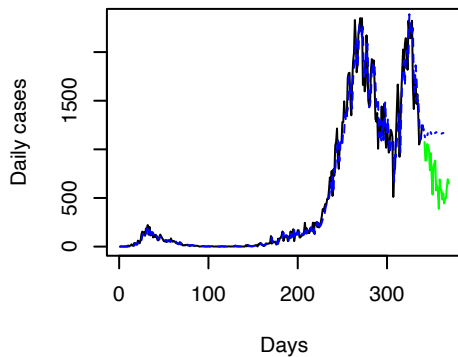
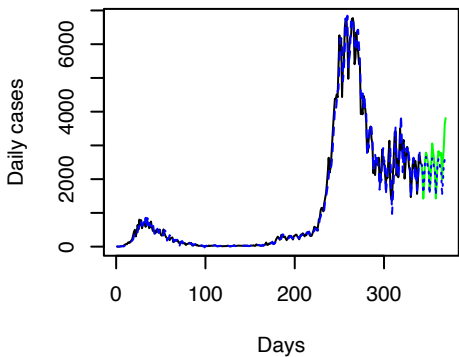


enter Time-series evaluation: $\text{ARIMA}(1,0,1)(0$ Islands Time-series evaluation: $\text{ARIMA}(2,1h$ -East Time-series evaluation: $\text{ARIMA}(1,0,1)$



n-West Time-series evaluation: $\text{ARIMA}(4,0,3)$ uth Time-series evaluation: $\text{ARIMA}(5,1,2)(1,$

