

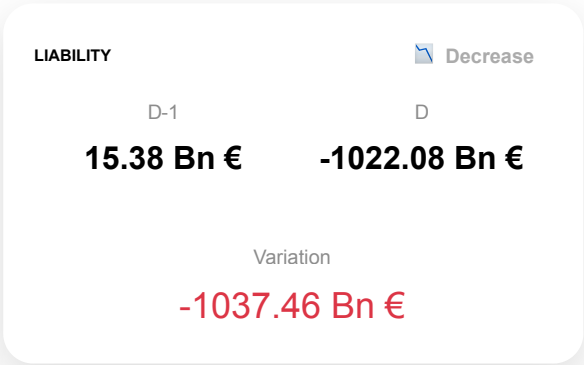
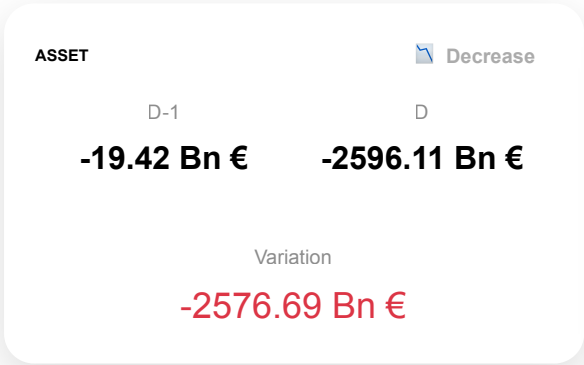
Daily LCR Analysis Report

Generated on: September 16, 2025 at 15:48

Analysis Period: D vs D-1 Comparison

1. Balance Sheet Analysis


Groupe De Produit	D-1 (Yesterday)		D (Today)		Variation (D - D-1)	
	ACTIF	PASSIF	ACTIF	PASSIF	ACTIF	PASSIF
I. TITRES	-4.61	5.04	-1335.21	210.04	-1330.60	+205.00
II. DERIVES	-4.55	7.79	-442.76	-225.54	-438.21	-233.33
III. PENSIONS LIVREES	-5.55	3.56	-174.18	-543.43	-168.63	-546.99
IV. DETTES	-4.71	-1.01	-643.96	-463.14	-639.25	-462.13
TOTAL	-19.42	15.38	-2596.11	-1022.08	-2576.69	-1037.46



On 16/09/2025 Natixis' balance sheet presents some variations: ASSET: decrease of 2576.69 Md€, LIABILITY: decrease of 1037.46 Md€.

2. LCR Consumption Analysis

LCR Groupe Métiers	D-1 (Yesterday)		D (Today)		Variation (Bn €)
	Consumption (Bn €)	Part (%)	Consumption (Bn €)	Part (%)	
A&WM & Insurance	-2.336	11.3%	-20.916	-10.8%	-18.580
CIB Financing	-0.403	1.9%	27.259	14.1%	+27.662
CIB Markets	-6.261	30.3%	120.164	62.3%	+126.425
GLOBAL TRADE Other Contribution	3.448	-16.7%	31.820	16.5%	+28.372
Other Consumption	-10.914	52.8%	-31.172	-16.2%	-20.258
Treasury	-4.203	20.3%	65.815	34.1%	+70.018
TOTAL GÉNÉRAL:	-20.669	100.0%	192.970	100.0%	+213.639



Summary view: on March 16, business groups have total consumption of 192.97 Bn, representing an increase of 213.64 Bn compared to yesterday. Main drivers of this increase: CIB Markets (+126.42 Bn), Treasury (+70.02 Bn).

Detailed Analysis

At the detailed level: In **CIB Markets**, EQUITY MARKETS increased by 80.04 Bn, GLOBAL SECURITIES FINANCING increased by 37.30 Bn, WEALTH MANAGEMENT decreased by 32.66 Bn. In **Treasury**, AMP PVF CORPORATE STRUCTURED increased by 47.98 Bn, BM FINANCE increased by 41.21 Bn, FI RATES & FX CONSOLIDATED decreased by 34.04 Bn.

3. AI Analysis & Insights

CECI EST UNE RÉPONSE DE L'IA. Votre question était: 'test'

Report ID: 20250916_154817