

Sales Report

Month

Mar 20... ▾

Mar 2023


Mon	Tue	Wed	Thu	Fri	Sat	Sun
		1	2	3	4	5
6	7	8	9	10	11	12
13	14	15	16	17	18	19
20	21	22	23	24	25	26
27	28	29	30	31		

Hover on this visual to see details

Sales by Weekday / Weekend



Sales by Store Location



Total sales

\$98,835

▲ +29.8% | +22.7K vs LM



Total Orders

21229

▲ +29.8% | +4.9K vs LM




Total Quantity Sold

30406

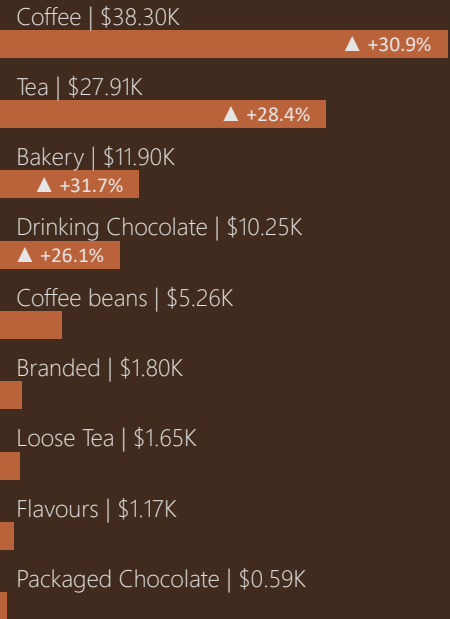
▲ +29.1% | +6.9K vs LM



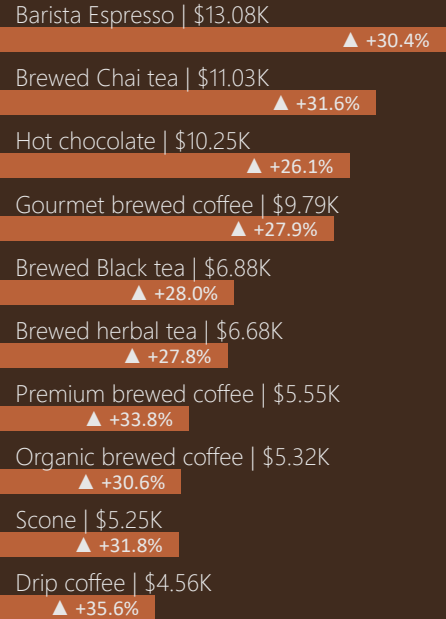
Sales Trend Over the Period



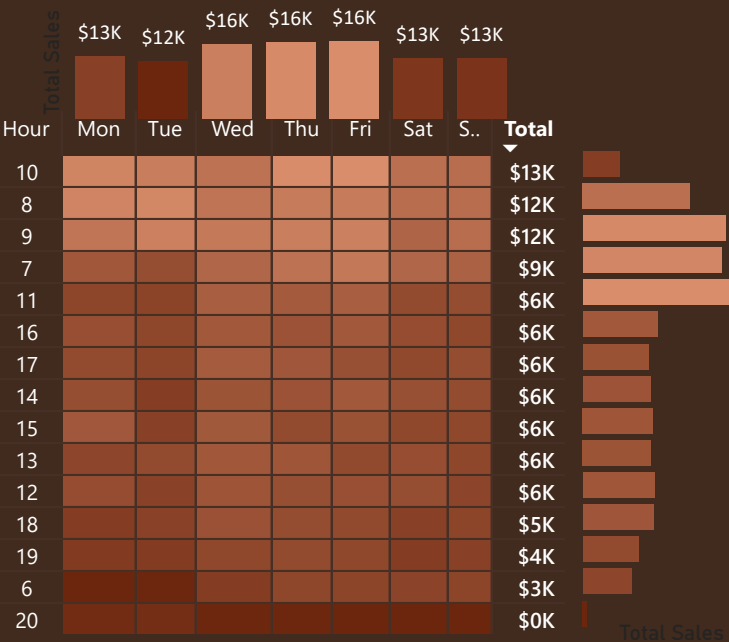
Sales by Product Category




Sales by Product Category



Sales By Days | Hours



 Auto recovery contains some recovered fil...

[View recovered files](#)



Total Sales

\$698,812

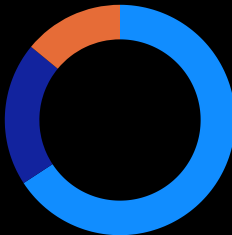
Total Orders

149116

Total Quantity Sold

214470

1 January, 2023




 Sales

 Qty

 Orders

No Previous sales

 Auto recovery contains some recovered fil...

[View recovered files](#)



Total Sales

\$698,812

Total Orders

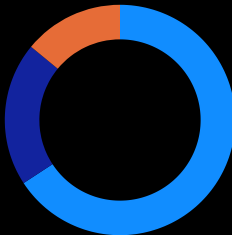
149116

Total Quantity Sold

214470

Fri

Hour No: 12



 Sales

 Qty

 Orders

No Previous sales