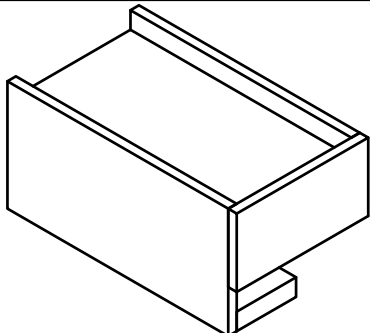
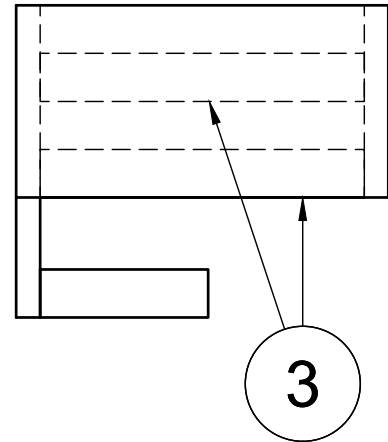
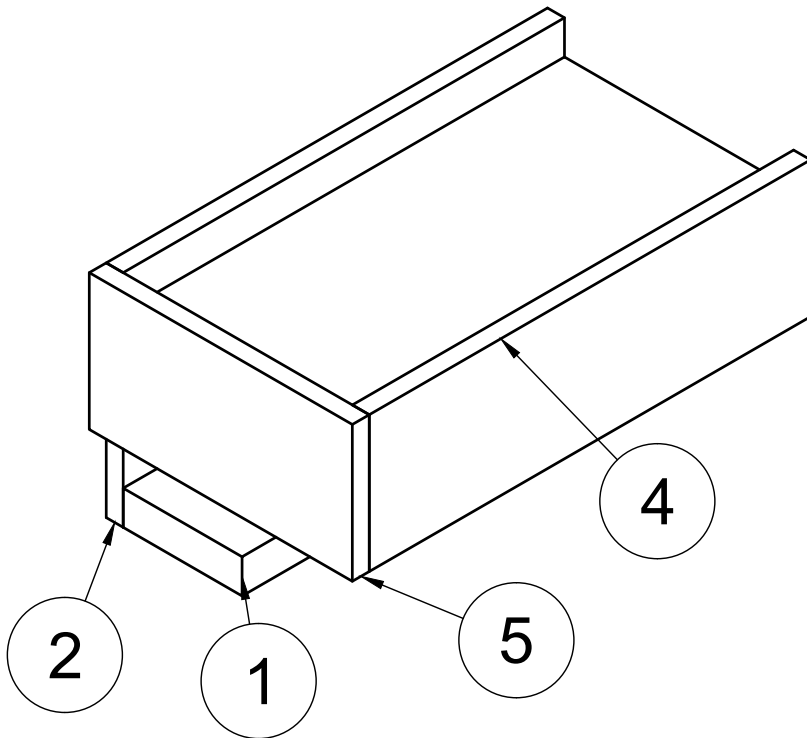


## PARTS LIST

ITEM	QTY	PART NAME	DESCRIPTION	MATERIAL
1	1	BOTTOM	1 3/4 X 6 1/2 X 1/2"	WOOD
2	1	RIGHT SIDE	6 1/2 X 3 1/4 X 1/4"	WOOD
3	2	LAYER	3 3/8 X 6 1/2 X 1/2"	WOOD
4	1	LEFT SIDE	6 1/2 X 2 X 1/4"	WOOD
5	1	BACK	3 7/8 X 2 X 1/4"	WOOD



PROJECT

Personal

TITLE

Pen Table

APPROVED

SIZE

CODE

DWG NO

REV

CHECKED

A

DRAWN

Daniel Lashyn

4/9/2025

SCALE 1:2

WEIGHT

SHEET 1/1