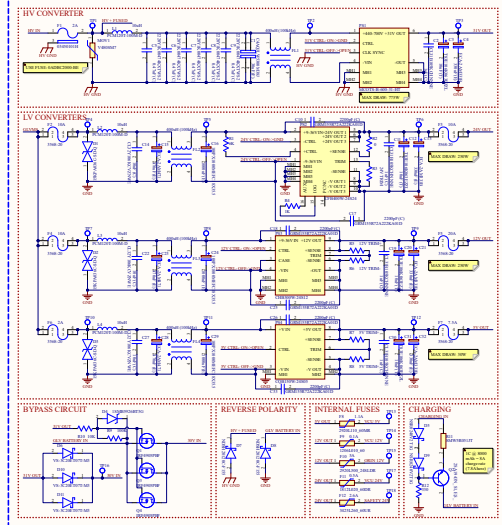
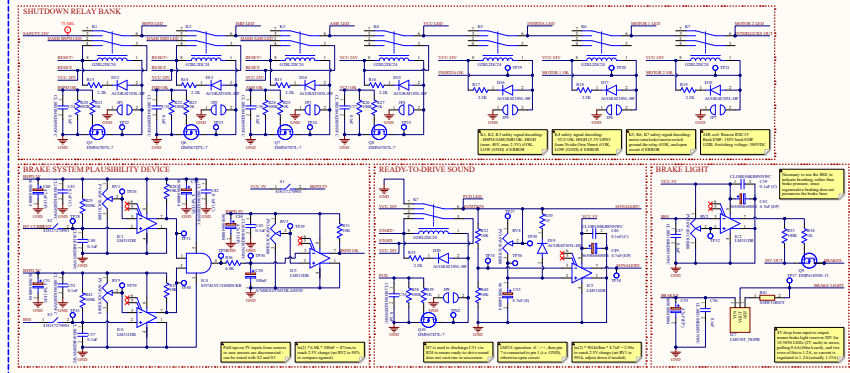


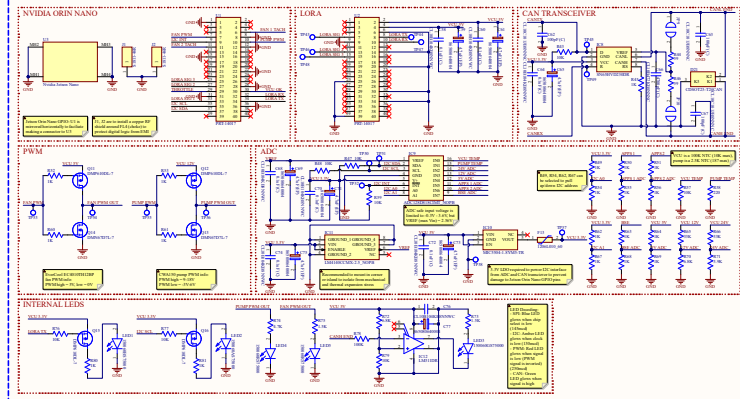
Power Distribution Network (PDN)



Shutdown Circuit (SDC)

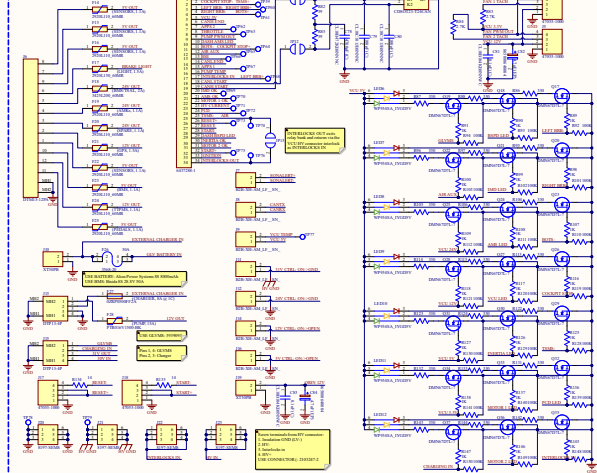


Embedded Computing (ECP)



Interface (INT)

CONNECTORS & EXTERNAL LEDS



1	2	3	4	5	6												
A						A											
B						B											
C						C											
D						D											
					<table border="1"><tr><td colspan="3">Title</td></tr><tr><td>Size B</td><td>Number</td><td>Revision</td></tr><tr><td>Date: 4/18/2024</td><td colspan="2">Sheet of</td></tr><tr><td>File: C:\Users\...Spare SchDoc</td><td colspan="2">Drawn By:</td></tr></table>	Title			Size B	Number	Revision	Date: 4/18/2024	Sheet of		File: C:\Users\...Spare SchDoc	Drawn By:	
Title																	
Size B	Number	Revision															
Date: 4/18/2024	Sheet of																
File: C:\Users\...Spare SchDoc	Drawn By:																
1	2	3	4	5	6												