



# Relatório de vendas

Selecione a

01/09/2013

01/12/2014



118,73 Mi

Total de vendas

1,13 Mi

Unidades vendidas

9,21 Mi

Soma de Discounts

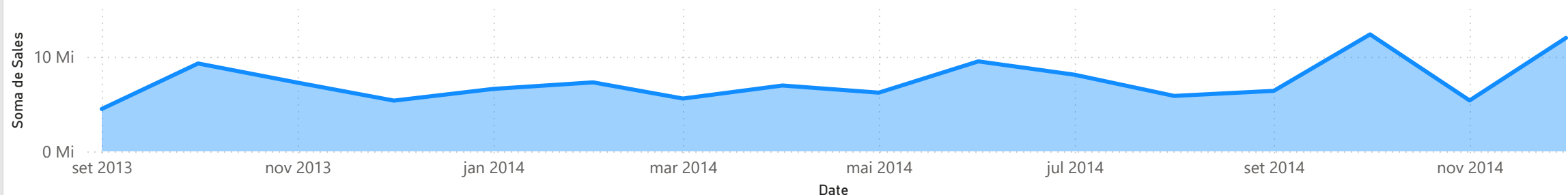
9,21 Mi

Soma de Discounts

101,83 Mi

Soma de COGS

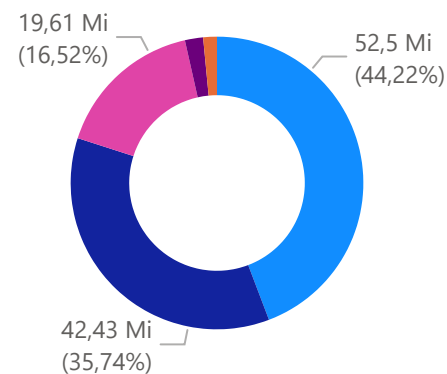
## Vendas X Data



## Vendas X Segmentos

Bar Chart

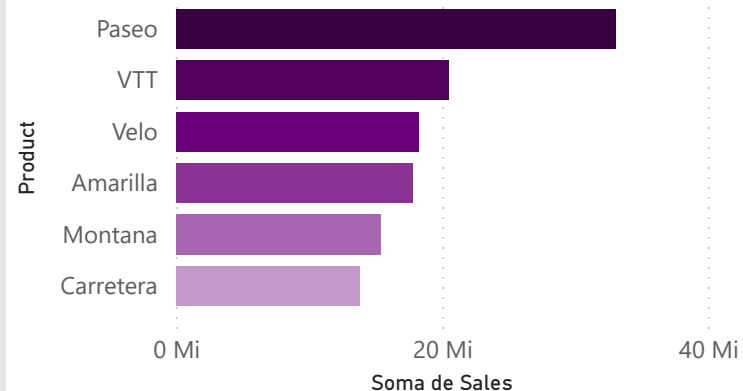
Pie Chart



### Segment

- Government
- Small Business
- Enterprise
- Midmarket
- Channel Part...

## Vendas X Produto



## Vendas X País

Tremap

Map Chart





# Relatório de lucro detalhado

2013

2014

Year

2014

Country

**Soma de Profit**  
16.893.702,26

**2014**

13.015.237,75

**2013**

3.878.464,51

France  
2.969.688,61

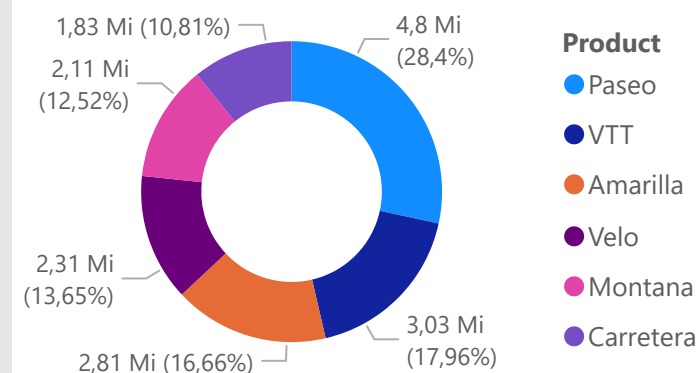
Canada  
2.725.557,11

Germany  
2.562.169,35

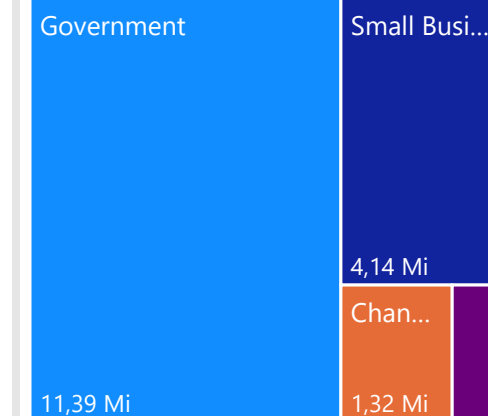
United States of Ameri...  
2.442.969,84

Mexico  
2.314.852,85

Lucro X Produto



Lucro X Segmento



Lucro X Trimestre

