





[PTDB-36] Edit a created list Created: 02/Feb/24 Updated: 14/Feb/24	
Status:	Backlog
Project:	Proiect TMTA17 Daniela Bodron
Components:	None
Affects versions:	None
Fix versions:	None


Type:	Task	Priority:	Medium
Reporter:	IT Factory	Assignee:	Unassigned
Resolution:	Unresolved	Votes:	0
Labels:	None		
Remaining Estimate:	Not Specified		
Time Spent:	Not Specified		
Original estimate:	Not Specified		

Attachments:	 4a0dd246-a609-461b-8405-722e1a66faa5#media-blob-url=true&id=ed074aa8-741f-4299-8bb8-e579fedf2954&collection=&contextId=14810&height=398&width=304&alt=account-20240202-131745.PNG  edit list-20240202-161137.PNG  image-20240202-161101.png  rdgddfgd-20240202-161228.PNG																																						
Issue links:	Relates <table> <tr> <td>relates to</td><td>PTDB-37</td><td>The customer should be able to add an...</td><td>Backlog</td></tr> <tr> <td>relates to</td><td>PTDB-38</td><td>The save button and the delete movie ...</td><td>Backlog</td></tr> <tr> <td>relates to</td><td>PTDB-39</td><td>The customer should not be able to fi...</td><td>Backlog</td></tr> <tr> <td>relates to</td><td>PTDB-40</td><td>The customer should be able to delete...</td><td>Backlog</td></tr> <tr> <td>relates to</td><td>PTDB-41</td><td>The customer should be able to sort t...</td><td>Backlog</td></tr> <tr> <td>relates to</td><td>PTDB-42</td><td>The customer should be able to copy t...</td><td>Backlog</td></tr> <tr> <td>relates to</td><td>PTDB-43</td><td>The customer should be able to fill i...</td><td>Backlog</td></tr> <tr> <td>relates to</td><td>PTDB-44</td><td>The customer should be able to fill i...</td><td>Backlog</td></tr> <tr> <td>relates to</td><td>PTDB-26</td><td>How to create a movie list</td><td>Backlog</td></tr> </table>			relates to	PTDB-37	The customer should be able to add an...	Backlog	relates to	PTDB-38	The save button and the delete movie ...	Backlog	relates to	PTDB-39	The customer should not be able to fi...	Backlog	relates to	PTDB-40	The customer should be able to delete...	Backlog	relates to	PTDB-41	The customer should be able to sort t...	Backlog	relates to	PTDB-42	The customer should be able to copy t...	Backlog	relates to	PTDB-43	The customer should be able to fill i...	Backlog	relates to	PTDB-44	The customer should be able to fill i...	Backlog	relates to	PTDB-26	How to create a movie list	Backlog
relates to	PTDB-37	The customer should be able to add an...	Backlog																																				
relates to	PTDB-38	The save button and the delete movie ...	Backlog																																				
relates to	PTDB-39	The customer should not be able to fi...	Backlog																																				
relates to	PTDB-40	The customer should be able to delete...	Backlog																																				
relates to	PTDB-41	The customer should be able to sort t...	Backlog																																				
relates to	PTDB-42	The customer should be able to copy t...	Backlog																																				
relates to	PTDB-43	The customer should be able to fill i...	Backlog																																				
relates to	PTDB-44	The customer should be able to fill i...	Backlog																																				
relates to	PTDB-26	How to create a movie list	Backlog																																				

Description
If a customer wants to edit a created list, he will need to acces the Tmdb home page https://www.themoviedb


click on lists,

Unable to render embedded object: File (4a0dd246-a609-461b-8405-722e1a66faa5#media-blob-url=true&id=e579fedf2954&collection=&contextId=14810&height=398&width=304&alt=) not found.







click on the list he wants to edit,

and then click on the edit button from the top left corner of the page, under the name list.



[PTDB-27] Create a movie list Created: 02/Feb/24 Updated: 13/Feb/24	
Status:	Backlog
Project:	Proiect TMTA17 Daniela Bodron
Components:	None
Affects versions:	None
Fix versions:	None


Type:	Task	Priority:	Medium
Reporter:	IT Factory	Assignee:	Unassigned
Resolution:	Unresolved	Votes:	0
Labels:	None		
Remaining Estimate:	Not Specified		
Time Spent:	Not Specified		
Original estimate:	Not Specified		

Attachments:	 account-20240202-131745.PNG  list list-20240202-133258.PNG  list-20240202-131837.PNG  list-20240202-132012.PNG		
Issue links:	Relates relates to PTDB-26 How to create a movie list Backlog		

Description

If the customer wants to create a list, he needs to acces the tmdb homepage, <https://www.themoviedb.org/> , c the page

, select and click on Lists



, then click on the Create List button from the right of the page.

In the next screen you will be able to write the list details.



[List module](#) (PTDB-25)

 [PTDB-26] [How to create a movie list](#) Created: 02/Feb/24 Updated: 27/Feb/24

Status:	Backlog
Project:	Proiect TMTA17 Daniela Bodron
Components:	None
Affects versions:	None
Fix versions:	TMDB
Parent:	List module

Type:	Story	Priority:	Medium
Reporter:	IT Factory	Assignee:	Unassigned
Resolution:	Unresolved	Votes:	0
Labels:	None		
Remaining Estimate:	Not Specified		
Time Spent:	Not Specified		
Original estimate:	Not Specified		

Issue links:	Relates
	relates to PTDB-27 Create a movie list Backlog
	relates to PTDB-28 The customer should be able to create... Backlog
	relates to PTDB-29 The list fields where the data needs ... Backlog
	relates to PTDB-31 The customer should not be able to fi... Backlog
	relates to PTDB-32 The customer should not be able to fi... Backlog
	relates to PTDB-33 The customer can fill in the descript... Backlog
	relates to PTDB-34 The customer can fill in the name fie... Backlog
	relates to PTDB-35 When I want to access the list with t... Backlog
	relates to PTDB-36 Edit a created list Backlog
Epic Link:	List module

Description

If the customer wants to create a movie list, he needs to acces the tmdb homepage, <https://www.themoviedb.org/> , click the account icon from the top right corner of the page, select and click on Lists, then click on the Create List button from the right of the page.

If the customer wants to edit a movie list, If a customer wants to edit a created list, he will need to acces the Tmdb home page <https://www.themoviedb.org/> , click on the account icon on the top right corner of the page, click on Lists, click on the list he wants to edit and then click on the edit button from the top left corner of the page, under the name list.



[PTDB-25] [List module](#) Created: 02/Feb/24 Updated: 13/Feb/24


Status:	Backlog
Project:	Proiect TMTA17 Daniela Bodron
Components:	None
Affects versions:	None
Fix versions:	TMDB

Type:	Epic	Priority:	Medium
Reporter:	IT Factory	Assignee:	Unassigned
Resolution:	Unresolved	Votes:	0
Labels:	None		
Remaining Estimate:	Not Specified		
Time Spent:	Not Specified		
Original estimate:	Not Specified		



Epic Name:	List module
-------------------	-------------

Description

The application must provide to the user the possibility of creating a list into the account, editing and deleting it if necessary. Also, the system should be able to return an error message in case inserted data does not meet the requirements of the list creation.


Login module (PTDB-6)	
 [PTDB-8] Log in to the website Created: 01/Feb/24 Updated: 01/Feb/24	
Status:	Backlog
Project:	Proiect TMTA17 Daniela Bodron
Components:	None
Affects versions:	None
Fix versions:	TMDB
Parent:	Login module

Type:	Task	Priority:	Medium
Reporter:	IT Factory	Assignee:	Unassigned
Resolution:	Unresolved	Votes:	0
Labels:	None		
Remaining Estimate:	Not Specified		
Time Spent:	Not Specified		
Original estimate:	Not Specified		

Attachments:	 login-20240201-115824.PNG  tmdmd-20240130-120011.PNG		
Issue links:	Relates relates to PTDB-7 How to login with a created account Backlog		
Epic Link:	Login module		

Description

To access the Login feature, go to TMDB homepage <https://www.themoviedb.org/> , then click on Login button in the top-right corner of the page:



In the next screen, you will need to fill in the spaces with the required information. The Login screen is as follows:

Please login to view this content. You will be redirected to your account profile.

Click on Login button and you will be redirected to your account profile.

Login module (PTDB-6)

 [PTDB-7] How to login with a created account Created: 01/Feb/24 Updated: 02/Feb/24

Status:	Backlog
Project:	Proiect TMTA17 Daniela Bodron
Components:	None
Affects versions:	None
Fix versions:	TMDB
Parent:	Login module

Type:	Story	Priority:	Medium
Reporter:	IT Factory	Assignee:	Unassigned
Resolution:	Unresolved	Votes:	0
Labels:	None		
Remaining Estimate:	Not Specified		
Time Spent:	Not Specified		
Original estimate:	Not Specified		

Issue links:	Relates
	relates to PTDB-8 Log in to the website Backlog
	relates to PTDB-9 Customer should be able to login to a... Backlog
	relates to PTDB-24 The Login fields where the data needs... Backlog
	relates to PTDB-6 Login module Backlog
Epic Link:	Login module

Description

If a TMDB customer wants to **login to an account**, he will need to access <https://www.themoviedb.org/> home page and click on Login button <https://www.themoviedb.org/login> .

In the next screen he will need to fill in the fields with the required information, click on Login button and the account will be redirected to the home page.

[PTDB-6] Login module Created: 01/Feb/24 Updated: 13/Feb/24	
Status:	Backlog
Project:	Proiect TMTA17 Daniela Bodron
Components:	None
Affects versions:	None
Fix versions:	TMDB

Type:	Epic	Priority:	Medium
Reporter:	IT Factory	Assignee:	Unassigned
Resolution:	Unresolved	Votes:	0
Labels:	None		
Remaining Estimate:	Not Specified		
Time Spent:	Not Specified		
Original estimate:	Not Specified		

Issue links:	Relates		
	relates to	PTDB-7 How to login with a created account	Backlog
Epic Name:	Login Module		

Description



The application must provide to the user the possibility of logging into the application, and resetting his password in case he forgets it. Also the system should be able to return an error message in case invalid data is provided in either of the login or reset password scenarios

Sign up Module (PTDB-1)

 [PTDB-4] Create account Created: 19/Dec/23 Updated: 30/Jan/24


Status:	Backlog
Project:	Proiect TMTA17 Daniela Bodron
Components:	None
Affects versions:	None
Fix versions:	TMDB
Parent:	Sign up Module

Type:	Task	Priority:	Medium
Reporter:	IT Factory	Assignee:	Unassigned
Resolution:	Unresolved	Votes:	0
Labels:	None		
Remaining Estimate:	Not Specified		
Time Spent:	Not Specified		
Original estimate:	Not Specified		

Attachments:	 tmdb-20240130-115453.PNG  tmdmd-20240130-120011.PNG
Issue links:	Relates relates to PTDB-2 Create user account in TMDB Backlog
Epic Link:	Sign up Module

Description

To access the Sign up feature, go to TMDB homepage <https://www.themoviedb.org/>, then click on Join TMDB in the top-right corner of the page:



In the next screen, you will need to fill in the spaces with the required information. The Sign up screen is as follows:

The username should have a maximum of 32 characters and can't contain percentage signs, ampersands, brackets, quotes, question marks (only “@” or “#”).

Password need to be at least 4 characters long.

Email must be a valid email adress. (Ex: johnsm@yahoo.com, JohnSM19@gmail.com)

Sign up Module (PTDB-1)

 [PTDB-2] Create user account in TMDB Created: 19/Dec/23 Updated: 13/Feb/24

Status:	Backlog
Project:	Proiect TMTA17 Daniela Bodron
Components:	None
Affects versions:	None
Fix versions:	TMDB
Parent:	Sign up Module

Type:	Story	Priority:	Medium
Reporter:	IT Factory	Assignee:	Unassigned
Resolution:	Unresolved	Votes:	0
Labels:	None		
Remaining Estimate:	Not Specified		
Time Spent:	Not Specified		
Original estimate:	Not Specified		

Issue links:	Relates
	relates to PTDB-4 Create account Backlog
	relates to PTDB-5 Customer should be able to create an ... Backlog
	relates to PTDB-10 Customer should not be able to create... Backlog
	relates to PTDB-11 The customer can create an account wi... Backlog
	relates to PTDB-12 The customer should not be able to cr... Backlog
	relates to PTDB-13 The customer should not be able to cr... Backlog
	relates to PTDB-14 The customer should not be able to cr... Backlog
	relates to PTDB-15 The customer should not be able to cr... Backlog
	relates to PTDB-16 The customer should not be able to cr... Backlog
	relates to PTDB-18 The Sign up input fields are very long Backlog
	relates to PTDB-19 Sign-up form mandatory fields are not... Backlog
	relates to PTDB-20 There is a typo in the sentence "Java... Backlog
	relates to PTDB-21 The password requires just a minimum ... Backlog
	relates to PTDB-22 Error not returned when entering emai... Backlog
	relates to PTDB-23 No link to the Terms of Use and Priva... Backlog
	relates to PTDB-1 Sign up Module Backlog
Epic Link:	Sign up Module

Description

If a TMDB customer wants to **create an account** is free and easy.

The customer needs to access <https://www.themoviedb.org/> home page and click on <https://www.themoviedb.org/signup> .

In the next screen he will need to fill in the fields with the required information, click on Sign up button and the account will be created.

[PTDB-1] Sign up Module Created: 19/Dec/23 Updated: 13/Feb/24	
Status:	Backlog
Project:	Proiect TMTA17 Daniela Bodron
Components:	None
Affects versions:	None
Fix versions:	TMDB

Type:	Epic	Priority:	Medium
Reporter:	IT Factory	Assignee:	IT Factory
Resolution:	Unresolved	Votes:	0
Labels:	None		
Remaining Estimate:	Not Specified		
Time Spent:	Not Specified		
Original estimate:	Not Specified		

Issue links:	Relates		
	relates to	PTDB-2 Create user account in TMDB	Backlog
Epic Name:	Login Module		

Description
The application must provide to the user the possibility of signing into the application and returning an error message in case inserted data does not meet the requirements of the account sign up application.

Generated at Mon Apr 29 17:18:08 UTC 2024 by IT Factory using Jira 1001.0.0-SNAPSHOT#100251-rev:e975caae67e8054278d54e9a399ab75b0eb5e142.