



Formação Power BI Analistic

Desafio do projeto da DIO

Sales report

Selecione a data

01/09/2013

05/05/2014



59,08 Mi

Soma de Sales

571,70 Mil

Soma de Units Sold

4,81 Mi

Soma de Discounts

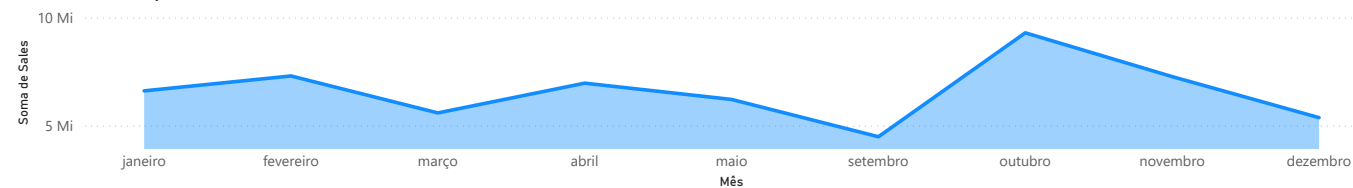
4,81 Mi

Soma de Discounts

50,81 Mi

Soma de COGS

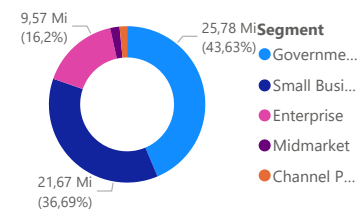
Soma de Sales por Mês



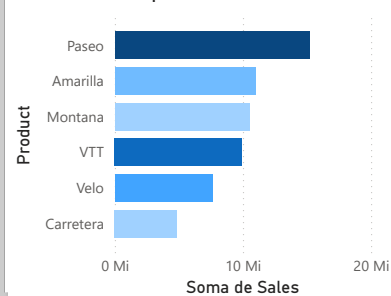
Sales por Segment

Bar Chart

Pie Chart




Soma de Sales por Product



Soma de Sales por Country

Map Chart

TreMap Chart





Formação Power BI Analistic

Desafio do projeto da DIO

Report lucro detalhado

2013

2014

Ano

2013

Country

Soma de Profit
3.878.464,51

2013
3.878.464,51

Canada
803.671,78

France
811.332,17

Germany
1.118.219,47

Mexico
592.670,26

United States of Ameri...
552.570,83

Soma de Profit por Product

Soma de Profit por Segment

Government

Small Busi...

Chan...

Soma de Profit por Trimestre

● Aumentar ● Diminuir ● Total

