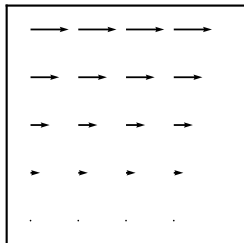
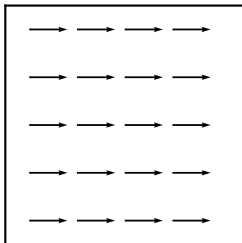


Top-heavy

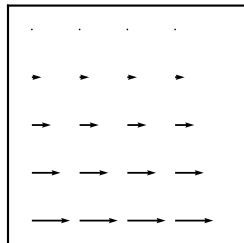
Full Field



Uniform




Bottom-heavy

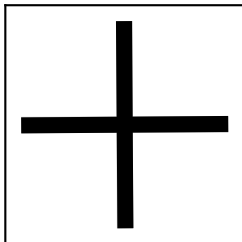


Clockwise


Windmill



No Rotation



Counterclockwise



-39.27

-0.02

39.26

Path

