

**113M**

Total Revenue

**699**

Stores

**6**

Countries

**65**

States / Provinces

**451**

Cities

**3**

Business Types

**2**

Address Types

**3**

Specialities

**7**

Banks Being Used

**5**

Internet Service Types

**40**

Avg Number of Employees Per Store

**39.98K**

Avg Sq ft Per Store

Locations

All

Store Open Year

All

Stores

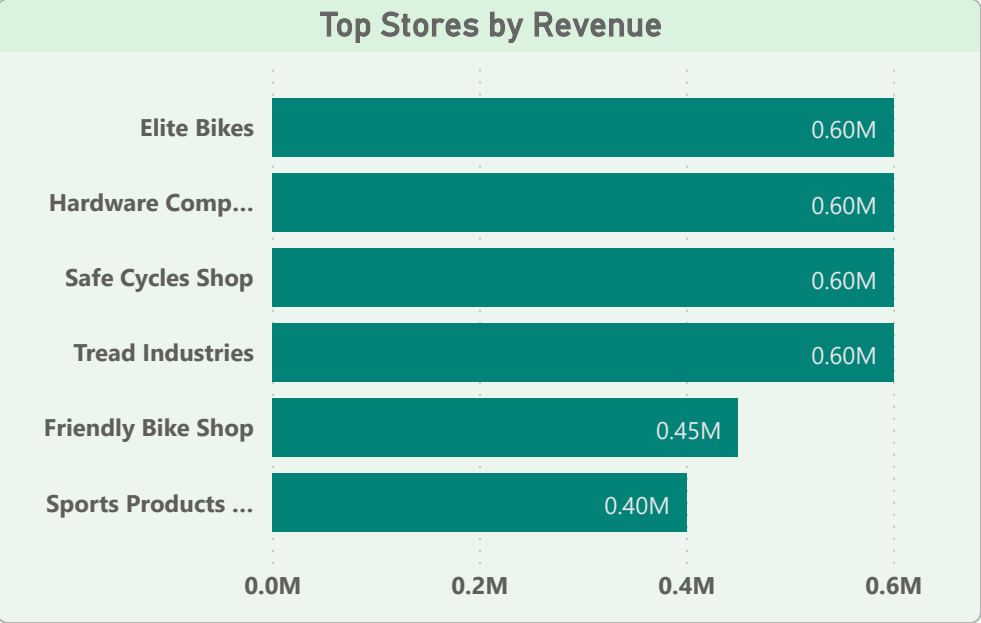
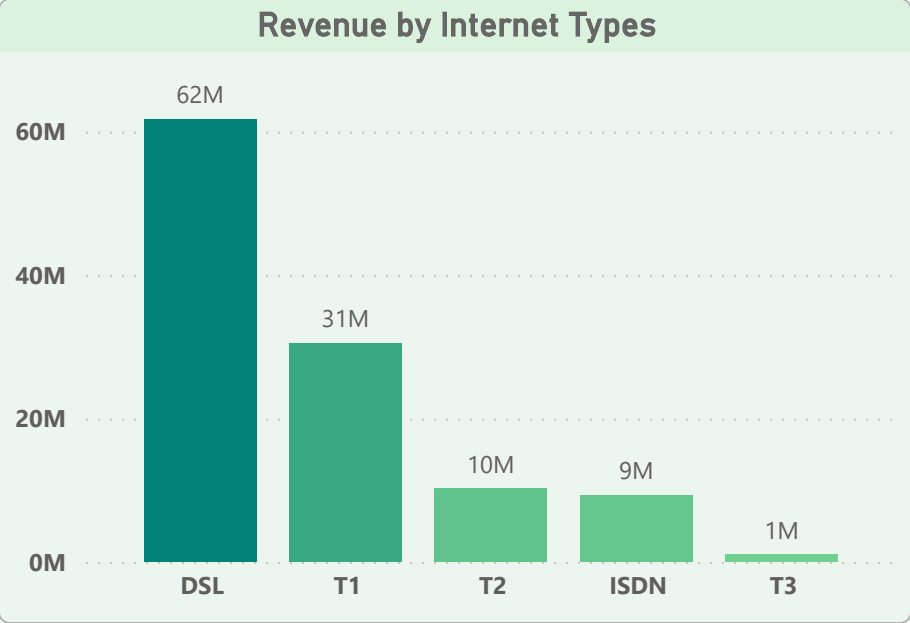
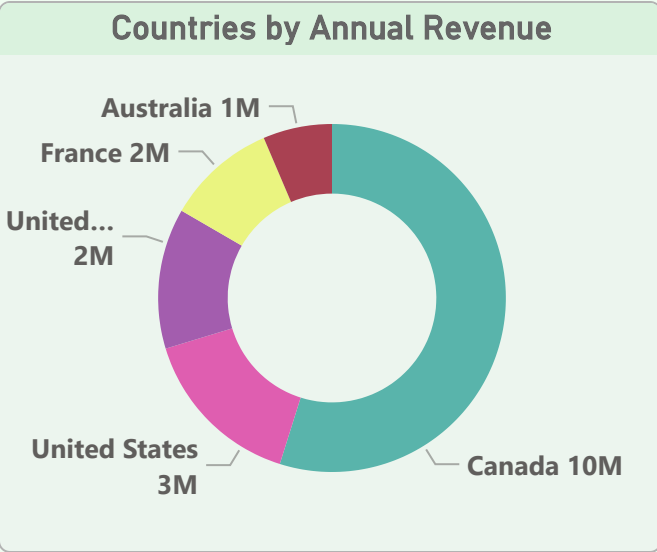
All

Brand Types

234+AW

Business Types

BMBSOS



Store Name	Annual Revenue	Number of Employees
A Bicycle Association	80,000	18
A Bike Store	30,000	2
A Cycle Shop	80,000	17
A Great Bicycle Company	100,000	28
A Typical Bike Shop	30,000	8
Acceptable Sales & Service	80,000	12
Accessories Network	80,000	16
Acclaimed Bicycle Company	300,000	61
Ace Bicycle Supply	300,000	81
Action Bicycle Specialists	150,000	49
Active Cycling	300,000	73
Active Life Toys	80,000	18
Active Systems	150,000	44
Active Transport Inc.	30,000	9
Activity Center	150,000	37
Advanced Bike Components	150,000	40
Aerobic Exercise Company	150,000	43
Affordable Sports Equipment	30,000	4
All Cycle Shop	200,000	54
All Seasons Sports Supply	30,000	9
Alpine Ski House	150,000	32
Alternative Vehicles	150,000	45
Amalgamated Parts Shop	300,000	99
Another Bicycle Company	30,000	2
Another Sporting Goods	150,000	31
Total	112,790,000	28,803

