

Credit Card Transaction Report

Q4 Q3 Q2 Q1

week_start_date

All

Revenue

57M

Total Interest

8M

Amount

46M

Count

667K

Gold Silver Blue Platinu...

F

M

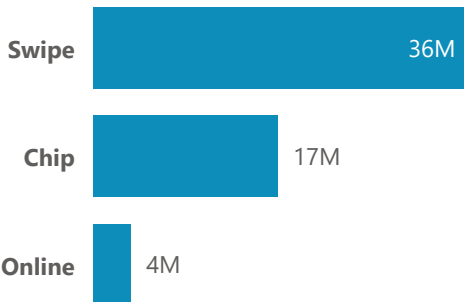
Low Med High

card_category	Sum of Revenue	Sum of total_trans_amt	Sum of interest_earned
Platinum	1135608	953314	161629
Gold	2533682	2091362	384755
Silver	5659109	4647596	821923
Blue	47188612	37840749	6614173
Total	56517011	45533021	7982480

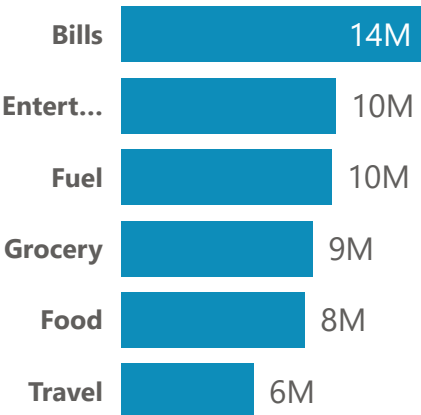
Revenue by Card Category



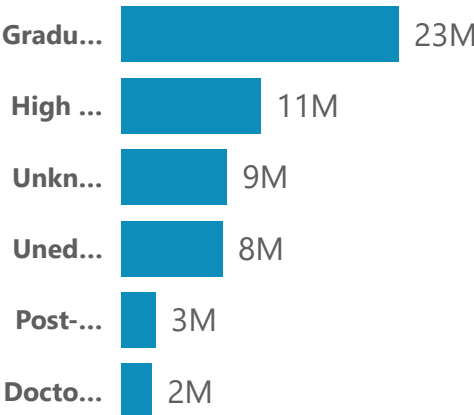
Revenue by Use Chip



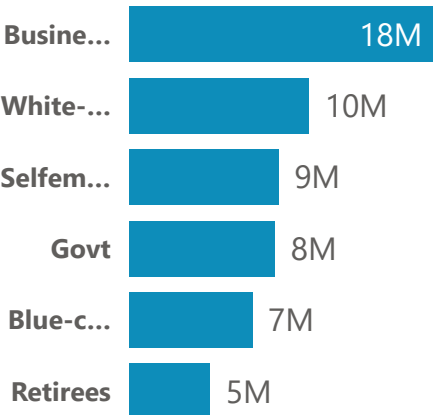
Revenue by Expenditure Type



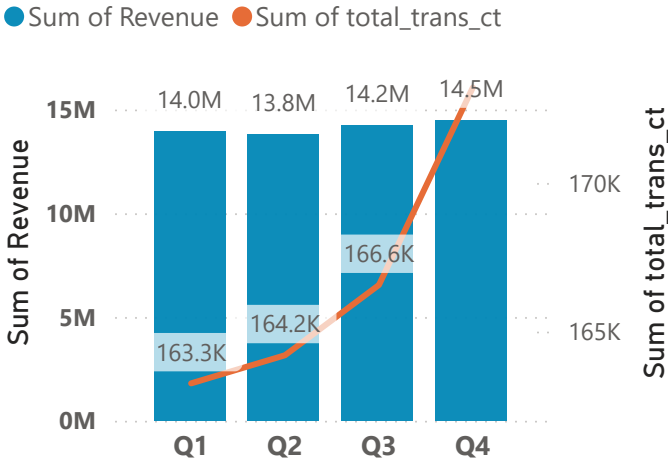
Revenue by Education



Revenue by Job Type



QTR Revenue and Total Transaction count



Credit Card Customer Report

Revenue
57M

Total Interest
8M

Income
588M

CSS
3.19

Q4

Q3

Q2

Q1

week_start_date

All

Gold

Silver

Blue

Platinu...

Swipe

Online

Chip

M

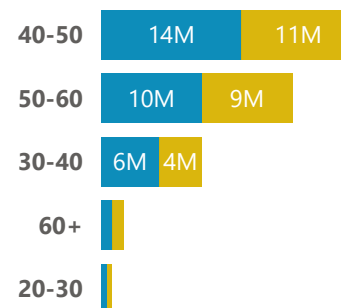
31M

F

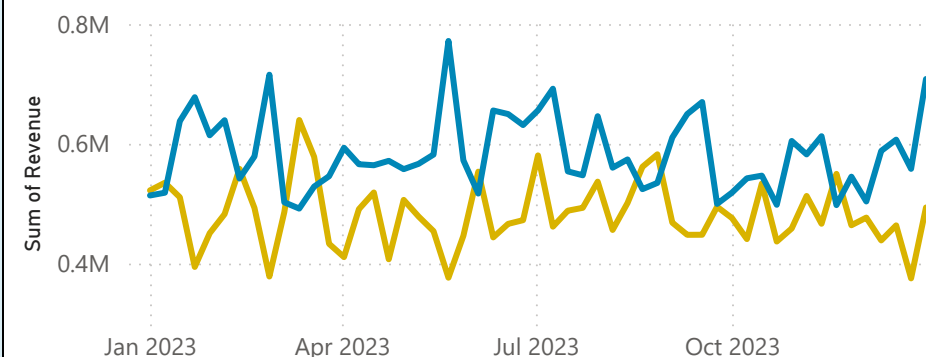
26M

customer_job	Sum of Revenue	Sum of income	Sum of interest_earned
Retirees	4617448	49619308	641692
Blue-collar	7040606	73516911	967751
Govt	8335534	90834727	1182231
Selfemployeed	8542826	77659931	1141510
White-collar	10283124	105618475	1464691
Businessman	17697472	190350431	2584604
Total	56517011	587599783	7982480

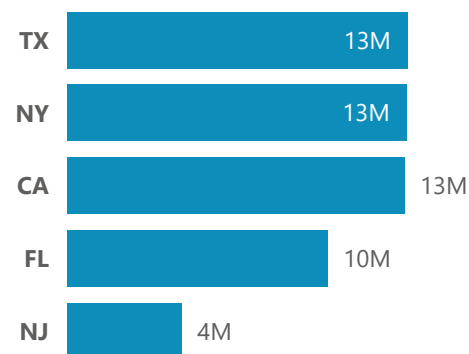
Revenue by AgeGroup



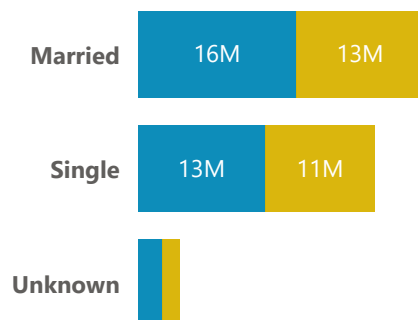
Revenue by Week



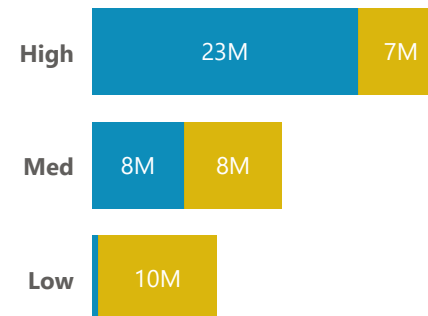
Top 5 States



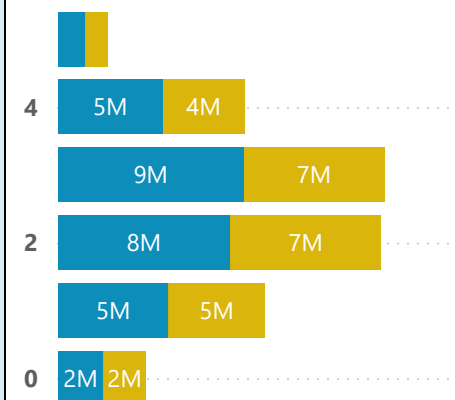
Revenue by Marital Status



Revenue by Income



Dependent Count



Revenue by Education

