


Avg Booking Amount

All

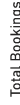
Avg Trip Distance

Avg Trip Time








Upper East Side North

Farthest Trip



Service	Count
UberX	39K
Uber Comfort	17K
Uber Black	17K
UberXL	17K
Uber Green	14K

Vehicle	Total Bookings	Total Bookings Amount	Avg Booking Amount	Total Trip Distance Measure
 Uber Black	16710	\$250,192	\$15	56,149
 Uber Comfort	17078	\$253,995	\$15	56,790
 Uber Green	14498	\$216,181	\$15	48,778
 UberX	38744	\$583,880	\$15	131,496
 UberXL	16698	\$249,424	\$15	55,721



Overview Analysis

Time Analysis

Details



Uber Trip Analysis | Time Analysis

Date

6/1/2024



6/30/2024



City

All



103.7K

Total Bookings



\$1.6M

Total Bookings Amount



\$15.0

Avg Booking Amount



349K miles

Total Trip Distance



3 miles

Avg Trip Distance



16min

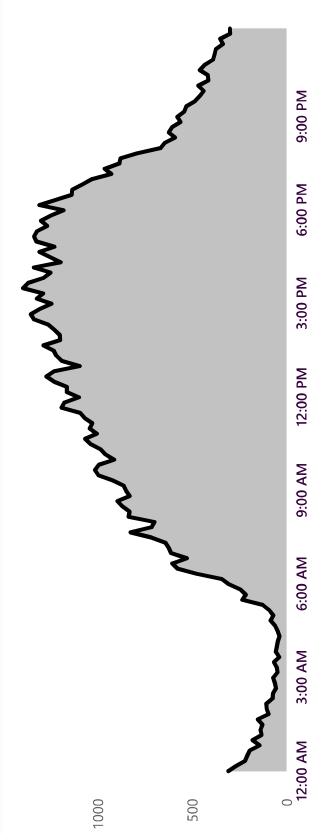
Avg Trip Time

Total Bookings

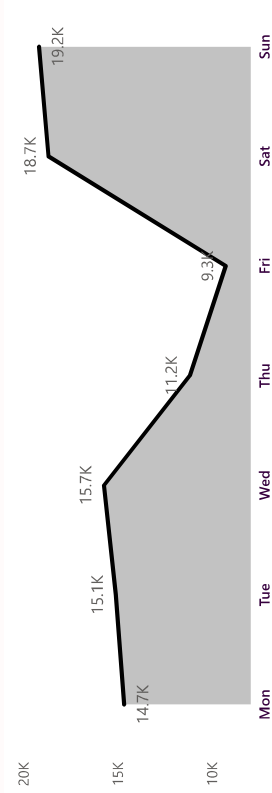
Total Bookings Amount

Total Trip Distance

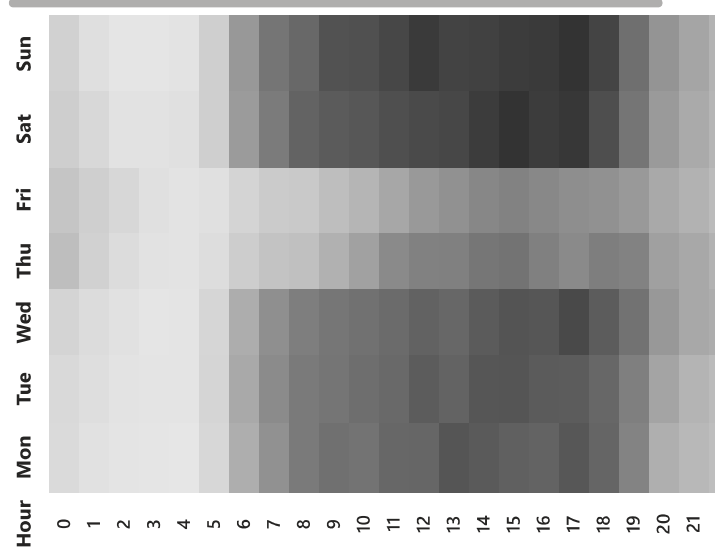
Total Booking by Pickup Time



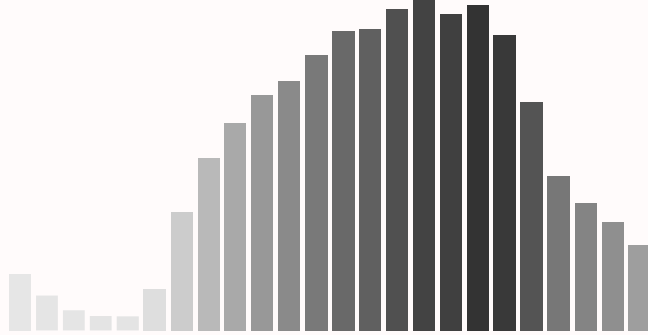
Total Booking by Day Name



Total Booking by Hour & Day



Total Bookings by Pickup Hour



Uber Trip Analysis | Details

Trip ID	Pickup Date	Pickup Hour	Vehicle	Payment_type	No. of passengers	Trip Distance	Bookings Amount	Location	Total Bookin
6	1 June, 2024	12:06:00 AM	UberX	Cash	6	3.29	\$14.0	Central Harlem	1.0
30	1 June, 2024	12:20:55 AM	UberXL	Uber Pay	6	3.68	\$19.0	Lenox Hill East	1.0
72	1 June, 2024	2:10:13 AM	Uber Green	Cash	6	5.90	\$19.0	East Harlem North	1.0
99	1 June, 2024	5:30:43 AM	UberX	Cash	6	5.02	\$16.0	Manhattan Valley	1.0
187	1 June, 2024	6:26:44 AM	UberX	Cash	6	3.06	\$12.0	Lincoln Square East	1.0
295	1 June, 2024	7:34:41 AM	UberX	Cash	6	1.24	\$6.5	Clinton East	1.0
329	1 June, 2024	7:01:43 AM	UberXL	Uber Pay	6	3.22	\$13.5	Hamilton Heights	1.0
335	1 June, 2024	7:35:53 AM	UberX	Cash	6	1.45	\$8.0	Forest Hills	1.0
351	1 June, 2024	7:47:17 AM	UberX	Uber Pay	6	2.55	\$14.3	Lenox Hill West	1.0
415	1 June, 2024	8:13:42 AM	Uber Black	Cash	6	5.86	\$18.5	Financial District North	1.0
486	1 June, 2024	8:52:12 AM	UberX	Uber Pay	6	1.59	\$9.7	Upper East Side South	1.0
514	1 June, 2024	8:35:44 AM	UberX	Cash	6	2.64	\$11.0	East Harlem North	1.0
519	1 June, 2024	8:33:06 AM	UberXL	Uber Pay	6	5.47	\$21.5	East Harlem South	1.0
533	1 June, 2024	8:21:43 AM	UberX	Cash	6	2.65	\$12.5	Brooklyn Heights	1.0
658	1 June, 2024	9:11:45 AM	UberX	Uber Pay	6	2.60	\$15.7	Upper East Side North	1.0
692	1 June, 2024	9:38:06 AM	UberX	Uber Pay	6	10.82	\$39.6	Kips Bay	1.0
824	1 June, 2024	10:37:25 AM	Uber Green	Uber Pay	6	1.88	\$11.5	Flatiron	1.0
827	1 June, 2024	10:28:16 AM	Uber Comfort	Uber Pay	6	2.40	\$13.3	Yorkville East	1.0
843	1 June, 2024	10:16:29 AM	Uber Comfort	Uber Pay	6	2.42	\$10.0	Lincoln Square East	1.0
1021	1 June, 2024	11:36:42 AM	Uber Comfort	Uber Pay	6	2.76	\$15.2	Gramercy	1.0
1037	1 June, 2024	11:03:34 AM	UberX	Cash	6	1.05	\$6.0	Yorkville West	1.0
1059	1 June, 2024	11:58:53 AM	Uber Comfort	Cash	6	3.14	\$12.5	East Harlem South	1.0
1251	1 June, 2024	12:16:01 PM	Uber Green	Uber Pay	6	1.28	\$7.2	Hudson Sq	1.0
1296	1 June, 2024	12:08:35 PM	UberXL	Uber Pay	6	1.12	\$8.8	Little Italy/NoLiTa	1.0
1390	1 June, 2024	1:04:45 PM	UberXL	Cash	6	6.27	\$19.5	LaGuardia Airport	1.0
Total					146478	348,933.81	\$1,553,672.8		103721



Overview Analysis

Time Analysis

Details

