

Credit Card Transaction Report

F

M

week_start_date

All

Gold

Silver

Blue

Platinum

Low

Medium

High

Q4

Q3

Q2

Q1

Revenue

56.5M

Total Transaction

45.5M

Transaction Count

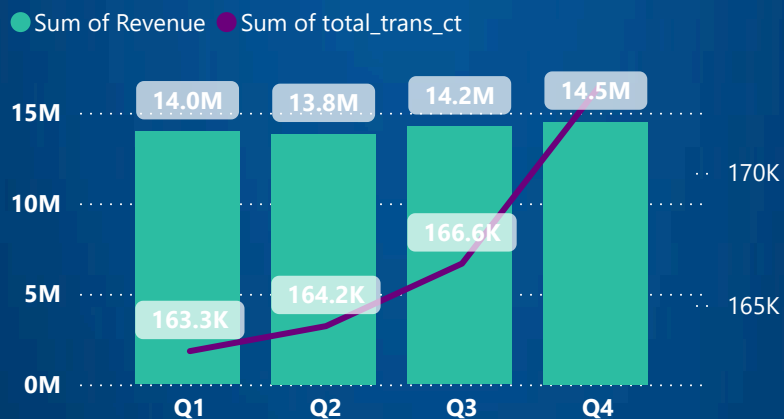
667.2K

Interest

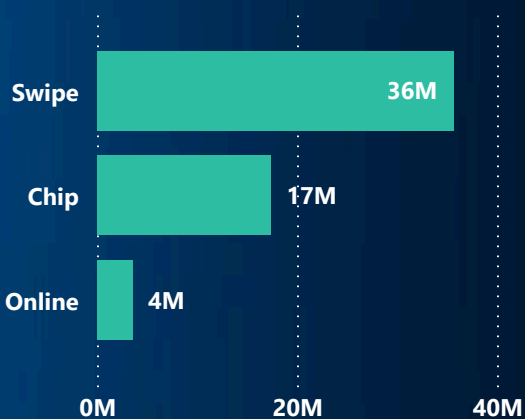
8.0M

card_category	Sum of Revenue	Sum of total_trans_amt	Sum of interest_earned
Blue	47188612	37840749	66,14,172.62
Silver	5659109	4647596	8,21,922.98
Gold	2533682	2091362	3,84,755.16
Platinum	1135608	953314	1,61,629.05
Total	56517011	45533021	79,82,479.81

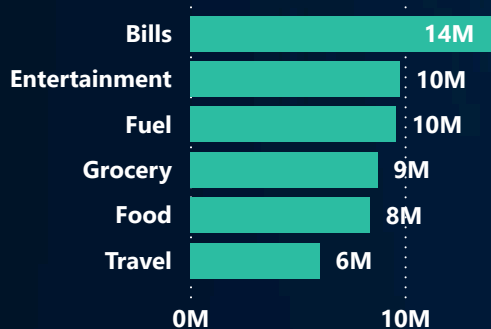
QTR Revenue and Total Trans ct



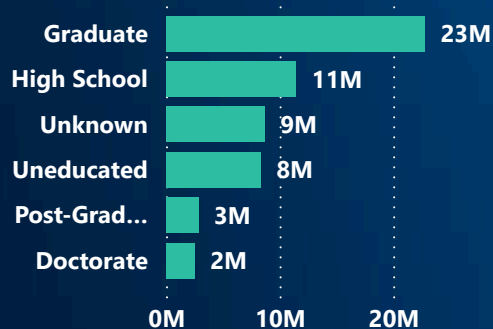
Revenue by Use Chip



Revenue by Expenditure Type



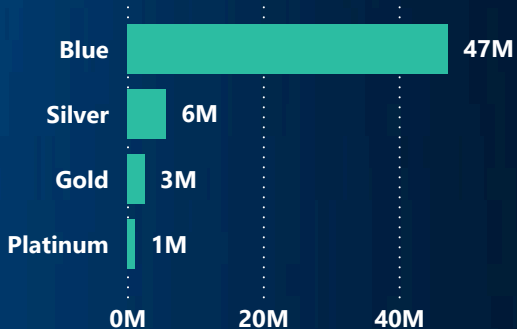
Revenue by Education



Revenue by Job



Revenue by Card Category



Credit Card Customer Report

M

F

week_start_date

All

Gold

Silver

Blue

Platinum

Swipe

Online

Chip

Q4

Q3

Q2

Q1

Revenue by Week



Revenue by AgeGroup



Revenue

56.5M

Total Transaction

45.5M

Income

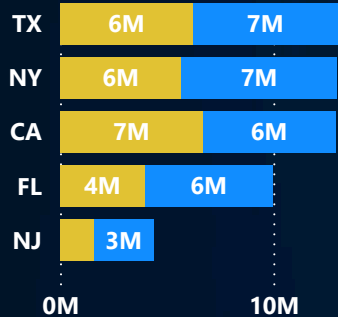
588M

Customer Satisfaction

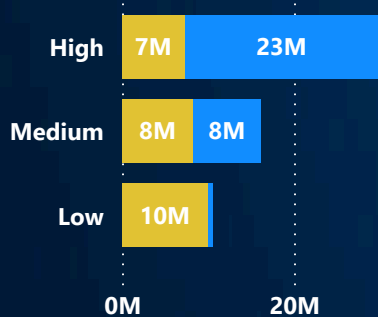
32.9K

customer_job	Sum of Revenue	Sum of income	Sum of interest_earned
Blue-collar	7040606	73516911	9,67,751.42
Businessman	17697472	190350431	25,84,604.01
Govt	8335534	90834727	11,82,230.84
Retirees	4617448	49619308	6,41,692.22
Total	56517011	587599783	79,82,479.81

Top 5 State



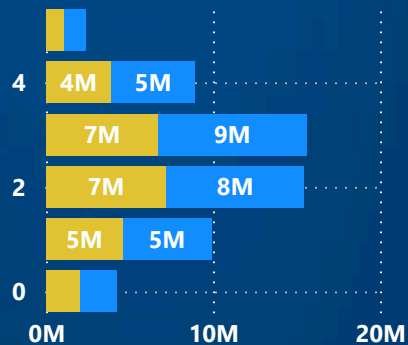
Revenue by IncomeGroup



Revenue by Marital Status



Revenue by Dependent



Revenue by Education

