

Years at Company

- ☐ 0
- ☐ 1
- ☐ 2
- ☐ 3
- ☐ 4
- ☐ 5
- ☐ 6
- ☐ 7
- ☐ 8

Daily Rate

\$1.18M

Hourly Rate

\$65.89

Minimum Age

18

Maximum Age

60

Total Employees

1.47K

Total Monthly Payout

\$9.56M


Male

882
60%

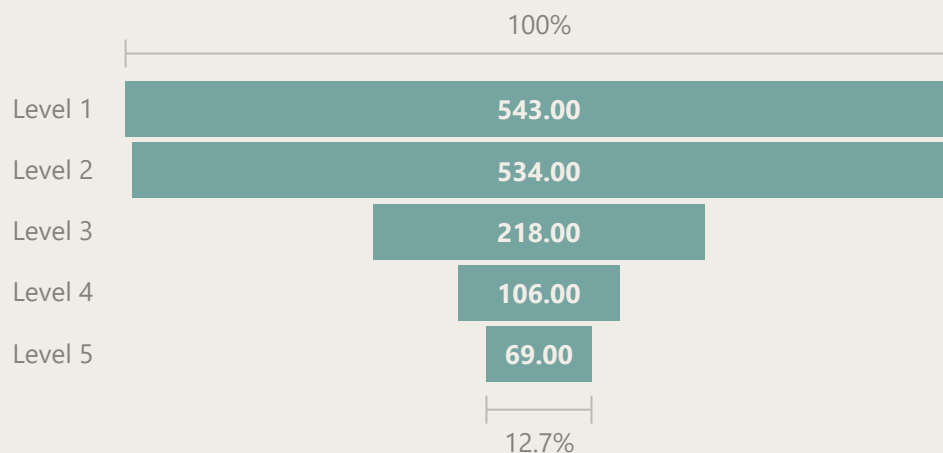
Female

588
40%

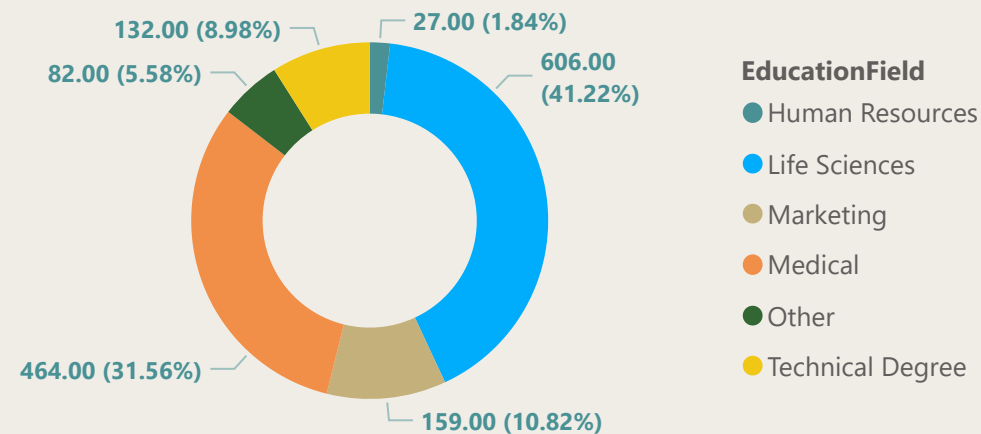
Male, Female and Total Employees by Years of Service



Total Employees and Sum of YearsAtCompany by Job Level



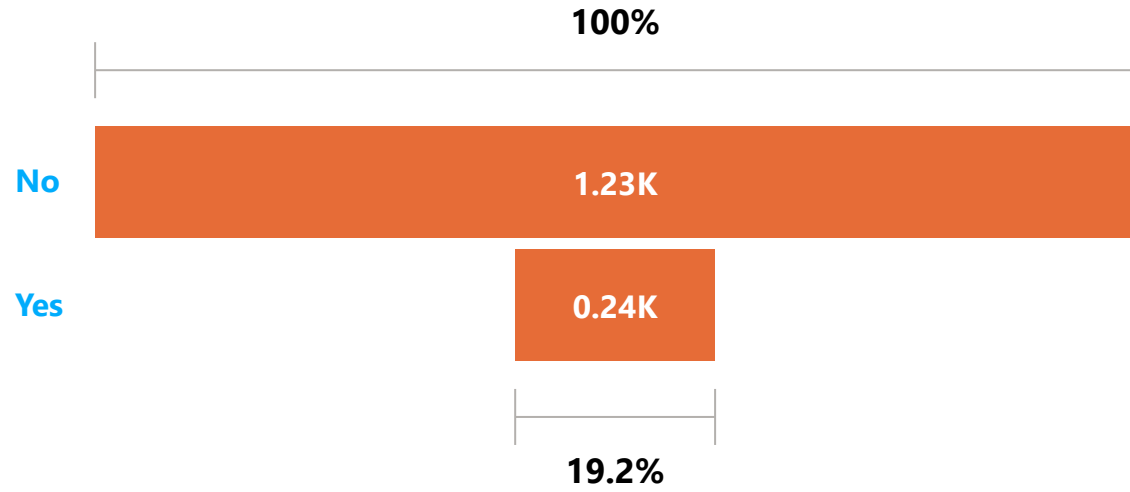
Total Employees, Male and Female by EducationField



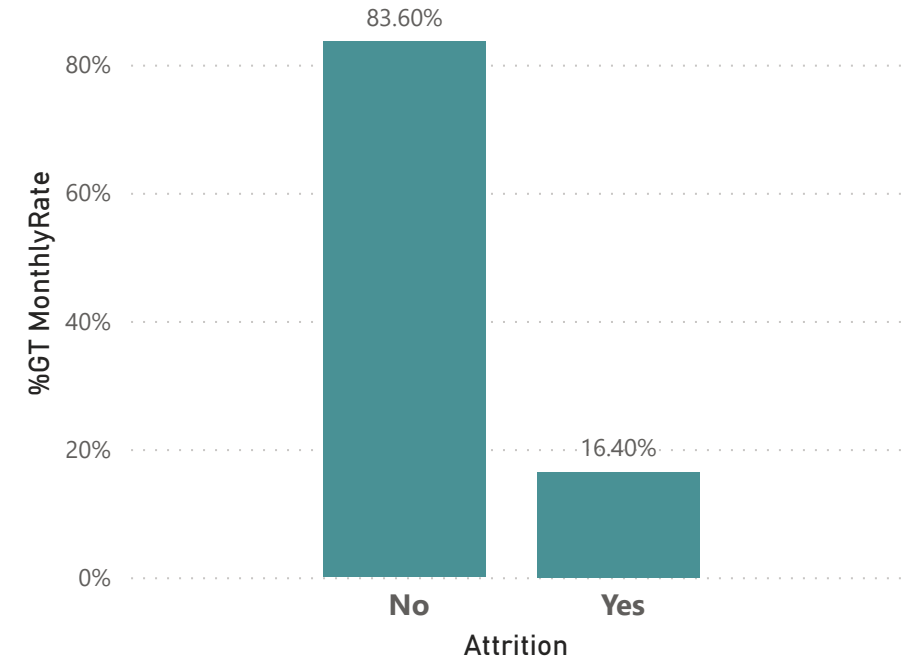
Years at Company

- ☐ 0
- ☐ 1
- ☐ 2
- ☐ 3
- ☐ 4
- ☐ 5
- ☐ 6
- ☐ 7
- ☐ 8
- ☐ 9
- ☐ 10
- ☐ 11
- ☐ 12
- ☐ 13
- ☐ 14
- ☐ 15
- ☐ 16
- ☐ 17
- ☐ 18
- ☐ 19
- ☐ 20
- ☐ 21
- ☐ 22

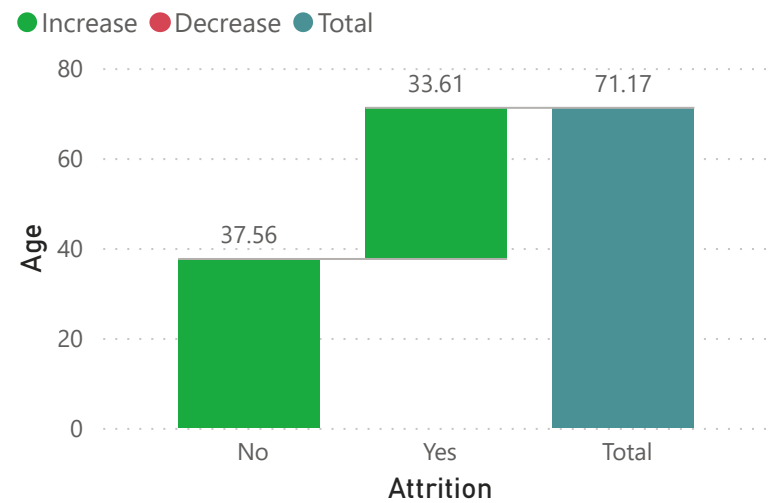
Total Employees by Attrition



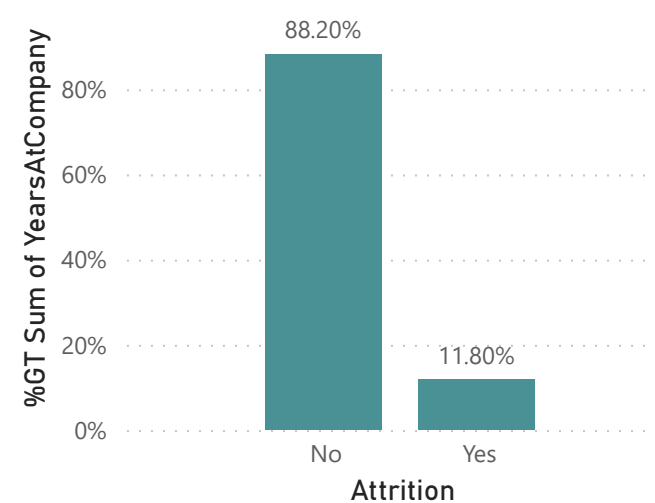
%GT MonthlyRate by Attrition



Age by Attrition



%GT Sum of YearsAtCompany by Attrition



Female and Male by Attrition

