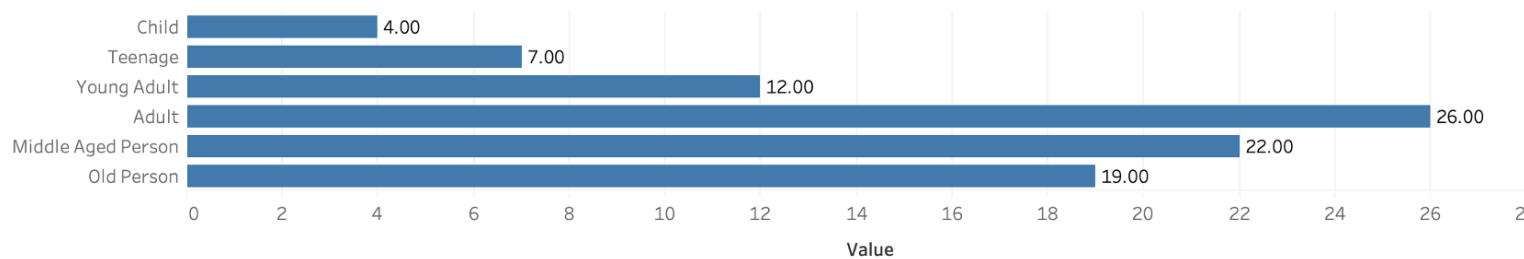


Group 1 - Data Report and Visualization

1. User Statistics Based on Age

| # userStatistic... Child | # userStatisticsBa... Teenage | # userStatisticsBasedO... Young Adult | # userStatistic... Adult | # userStatisticsBasedOnAge Middle Aged Person | # userStatisticsBased... Old Person |
|--------------------------------|-------------------------------------|---|--------------------------------|---|---|
| 4 | 7 | 12 | 26 | 22 | 19 |

User Statistics Based On Age

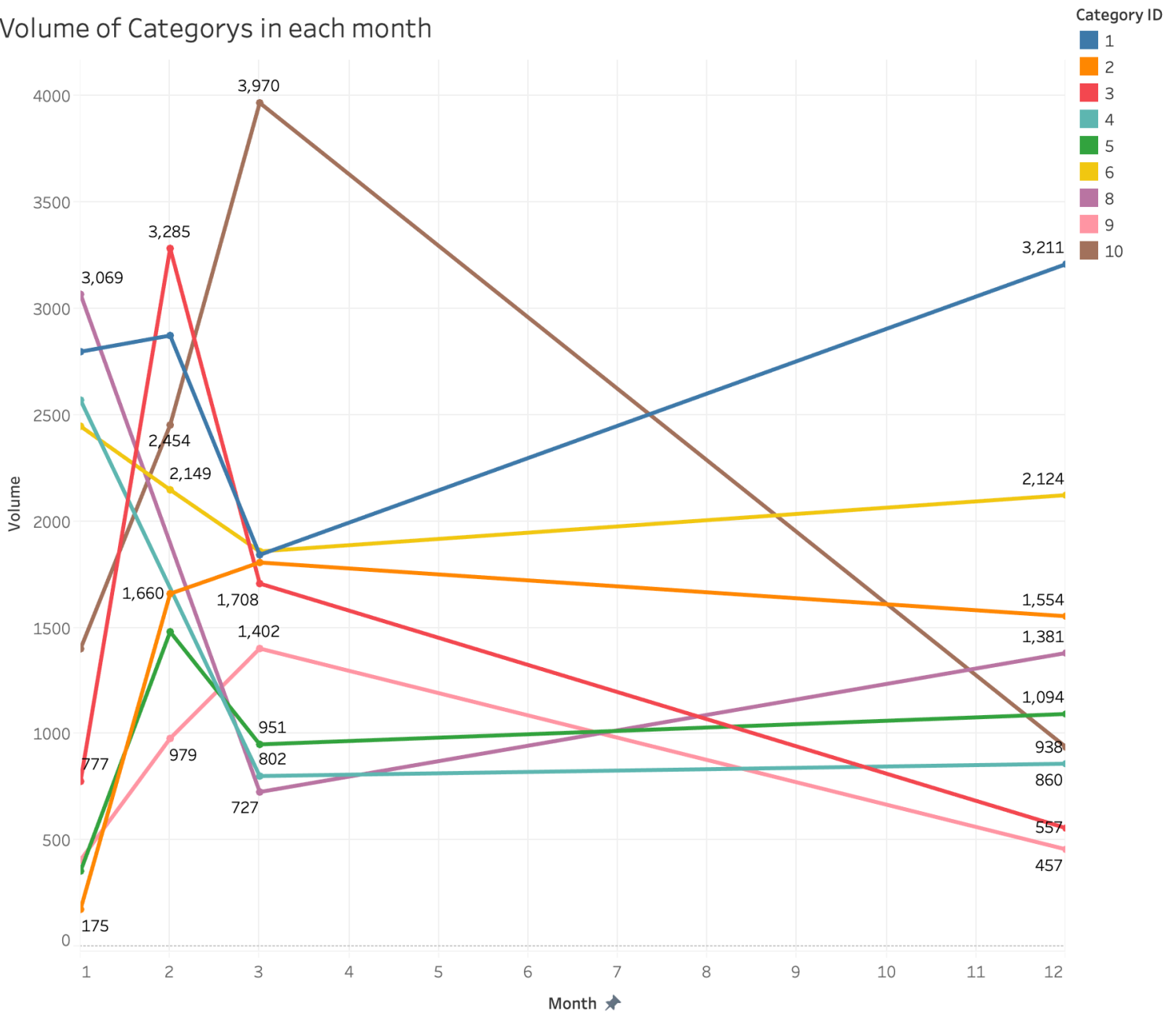


2. News Volume of Category in Each Month

| # NewsVolume_vw Category ID | # NewsVolume_vw Month | # NewsVolume_vw Year | # NewsVolume_vw Volume |
|-----------------------------------|-----------------------------|----------------------------|------------------------------|
| 1 | 1 | 2020 | 2,799 |
| 2 | 1 | 2020 | 175 |
| 3 | 1 | 2020 | 777 |
| 4 | 1 | 2020 | 2,571 |
| 5 | 1 | 2020 | 355 |
| 6 | 1 | 2020 | 2,448 |
| 8 | 1 | 2020 | 3,069 |
| 9 | 1 | 2020 | 407 |
| 10 | 1 | 2020 | 1,401 |
| 1 | 2 | 2020 | 2,875 |
| 2 | 2 | 2020 | 1,660 |
| 3 | 2 | 2020 | 3,285 |
| 5 | 2 | 2020 | 1,481 |
| 6 | 2 | 2020 | 2,149 |
| 9 | 2 | 2020 | 979 |
| 10 | 2 | 2020 | 2,454 |

2. News Volume of Category in Each Month

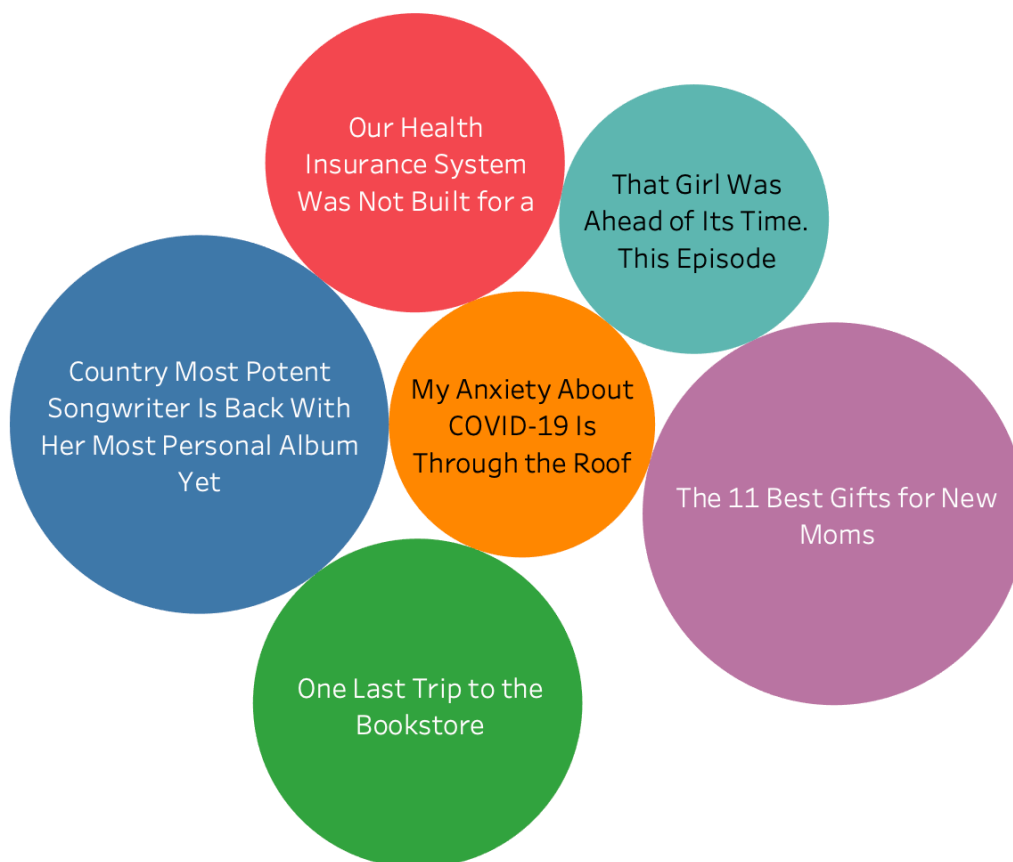
Volume of Categories in each month



3. Daily High Quality News Analysis – Rank by User Likes 👍

| # HighQualityNew... News ID | # HighQualityNews_vw Likes | Abc HighQualityNews_vw Head Line | # HighQualityNews_vw News Rank |
|-----------------------------------|----------------------------------|--|--------------------------------------|
| 12 | 234 | The 11 Best Gifts for New Moms | 1 |
| 27 | 229 | Country Most Potent Songwriter Is Back With Her Most Personal Alb... | 1 |
| 15 | 173 | One Last Trip to the Bookstore | 2 |
| 34 | 143 | Our Health Insurance System Was Not Built for a Plague | 2 |
| 29 | 116 | That Girl Was Ahead of Its Time. This Episode Shows Just How Far Ah... | 3 |
| 22 | 113 | My Anxiety About COVID-19 Is Through the Roof | 4 |

High Quality News Analysis -Based on Likes



4. Subscribe Statistics Analysis – Based on Total User Subscription

| Abc subscribeStatistics | # subscribeStatist... |
|----------------------------|--------------------------|
| Category Name | Number |
| Entertainment | 15 |
| Movies | 11 |
| World | 10 |
| Science | 10 |
| Business | 9 |
| Sports | 9 |
| Music | 8 |
| Technology | 8 |
| Health | 7 |
| Politics | 6 |

- Among user subscriptions, the top subscribe news category is health, followed by politics

