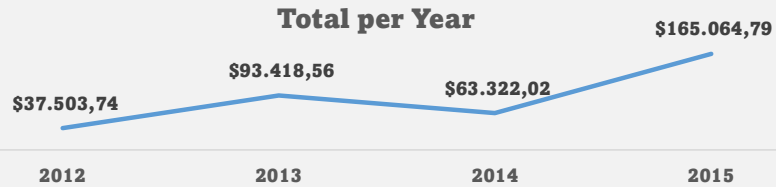


Dashboard For Commercial Area

Total per Year



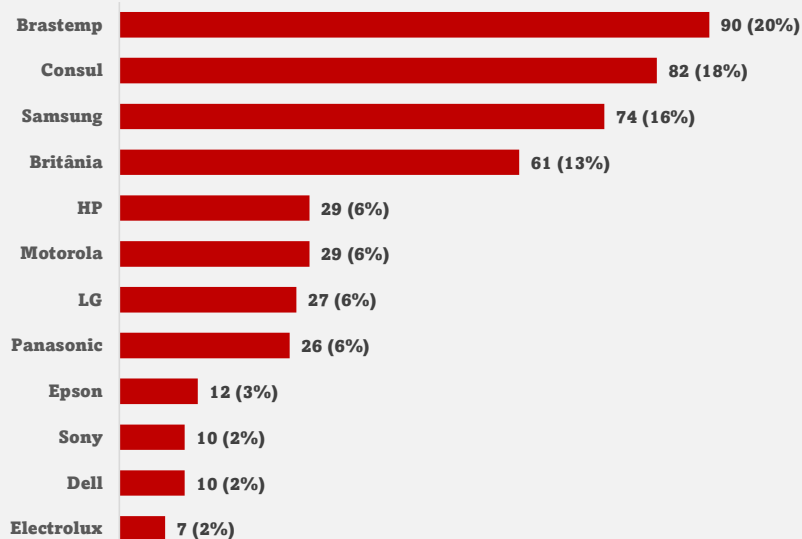
Average Satisfaction

3,9

Profitability

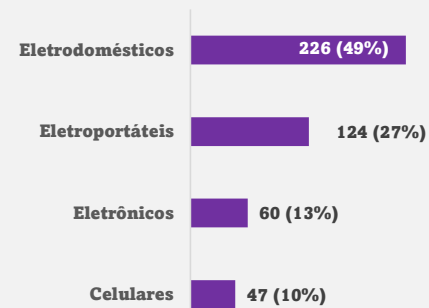
US\$ 359.309,11

Total by Manufacturer

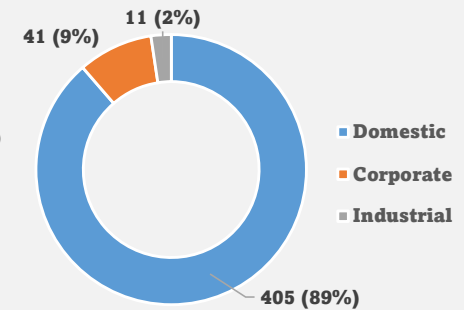


The segment with the highest percentage of sales is the Domestic category, accounting for 89% of the total. This segment is directly linked to the category with the highest sales volume, representing 49%. The top-performing salesperson was André, with a total of R\$ 86,522.89 in sales, standing out compared to the last 4 years.

Total per Categories



Segments



Total Sales by Salesperson

