



NETFLIX Movies Analysis In The United States between 1980 to 2020

Total Budget

196bn

Average Gross

88.30M

Total Gross

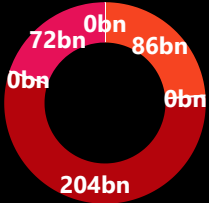
587bn

NETFLIX TOP 5 MOST PROFITABLE MOVIES IN UNITED STATES BETWEEN 1980 AND 2020

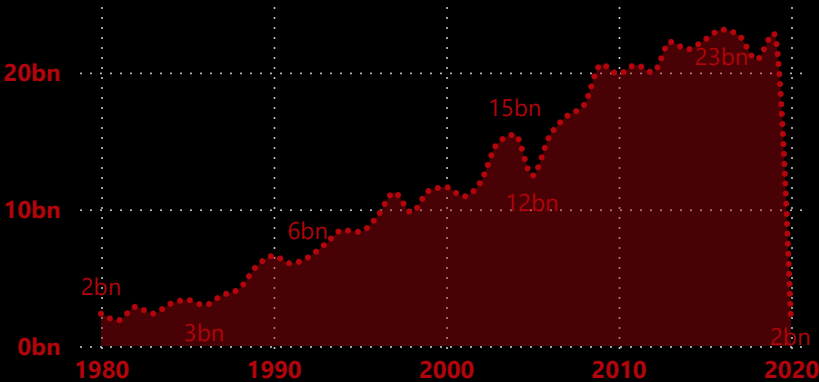


3 Most Profitable Genres BETWEEN 1980 TO 2020


- Comedy
- Action
- Animation



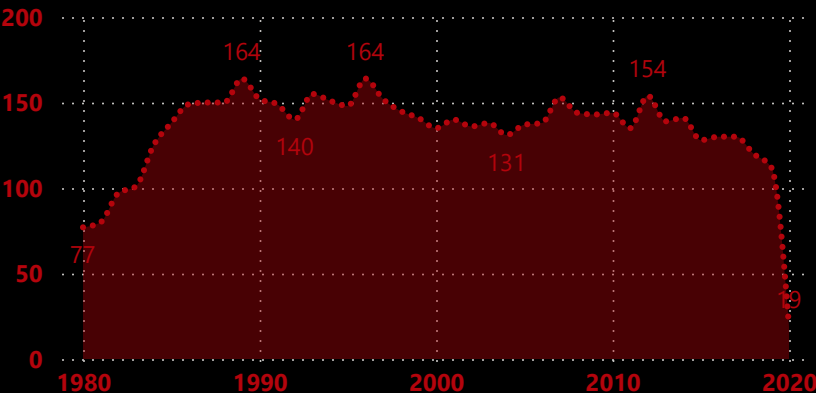
Total Gross through 4 Decades



Top 5 Most Profitable Netflix Movie Companies between 1980 and 2020



Total Sum of Production per Decade



Top 5 Netflix Movie Companies with highest production from 1980 to 2020

- Universal Pictures
- Columbia Pictures
- Warner Bros.
- Paramount Pictures
- Twentieth Century Fox

