



Hydrobottle

Project Documentatation

Avi Pradhan
Daniel Krasnov
Ross Cooper
Keiran Malott

1 Introduction

1.1 Mission Statement

Hydrobottle's mission is to provide anyone who needs a bottle, or container with a companion that will last them their whole life, at an affordable price. We do this by using high quality materials and an ingenious design.

1.2 Executive Summary

Bottles are a product that is used daily by millions of people in the world. To tap into that market that led us to designing a high quality e-commerce website, we finally arrived at Hydrobottle(<http://127.0.0.1/shop/shop.html>).

We used HTML to create a high quality website design that is both pleasing to the eye and easy to navigate. We coded using Java, allowing customers to access our website through JSPs. The website is designed in a way that lets potential customers create accounts, allowing them to order Hydrobottle products and leave reviews. Through our account system our customers can see all the orders they have made in the past together, making it convenient to plan new purchases.

Hydrobottle uses all the major card manufacturers (VISA, Master, AMEX), allowing customers a peace of mind when ordering. We also have technology in place that makes sure customers can only order items that are in stock by cross checking each item in the order with the warehouse, we then let the customer know if the item is in stock by completing the order or by telling them the item is not in stock

2 System Features

Final Overall System Features	Category	Possible Points	Points
Documentation (10 Total Points)			
Executive Summary (up to 1 page)	Core	2	2
System Features (2 Pages)	Core	2	2
Walkthrough with screenshots (up to 15 pages)	Core	6	6
Main/Home Page (up to 14 total points)			
Search for a product by name	Core	1	1
Browse products by category	Core	1	1
List products (by search/browse)	Core	1	1
List products with image	Core	1	1
Page header with menu	Basic	1	1
Page header shows current logged in user	Basic	1	1
Improved UI (user-firendly, images, etc.)	Basic	2	2
Product recommendation based on user	Advanced	4	4
Shopping cart (up to 8 total points)			
Add to shopping cart	Core	1	1
View shopping cart	Core	1	1
Checkout (up to 9 total points)			
Checkout with customer id	Core	1	1
Checkout with data validation	Basic	2	2

Product Detail Page (up to 2 total points)			
Product Detail Page (up to 2 total points)	Core	1	1
Product detail has an image from database	Core	1	1
User Accounts/Login (up to 12 total points)			
Create user account page	Basic	2	2
Create account with data validation	Basic	2	2
Edit user account info (address, password)	Basic	2	2
Login/Logout	Core	1	1
Page listing all orders for user	Core	1	1
Product Reviews (up to 5 total points)			
Ability to enter a review on a product	Basic	2	2
Display product review on product detail page	Basic	1	1
Restrict to one review per user on item purchased	Advanced	2	2
Warehouse/Inventory (up to 5 total points)			
Display item inventory by store/warehouse	Basic	2	2
Edit item inventory by store/warehouse	Advanced	3	3
Administrator Portal (up to 19 total points)			
Secured by login	Core	1	1
List report showing total sales/orders	Core	1	1
Database restore with SQL script	Basic	2	2
Total: (out of 50 with maximum of 10 bonus marks)	51		

3 Walkthrough

For the walkthrough access the website at: <http://127.0.0.1/shop/shop.html>

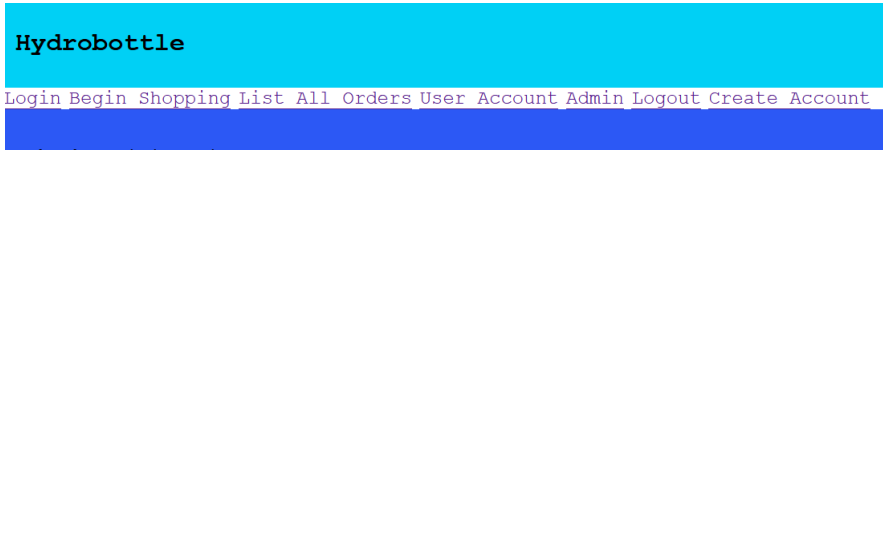
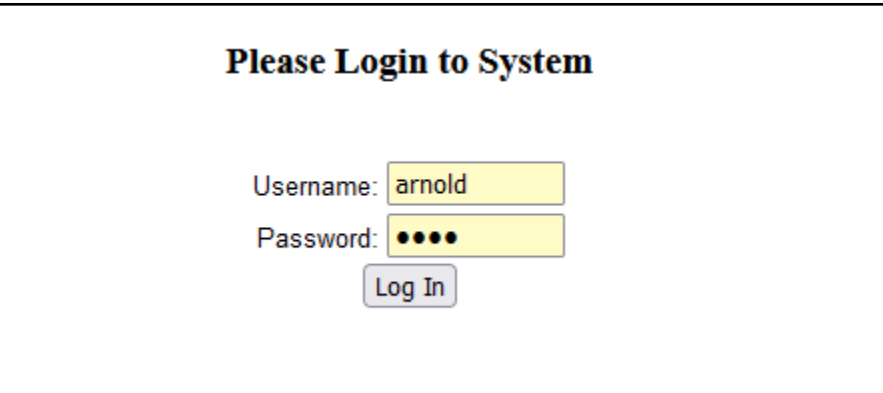
Admin Username and Password:

Avi Pradhan: Username: avi Password: pw

Non Admin Username and Password:

Arnold Anderson: Username: arnold Password: test

3.1 Non Admin Walkthrough

1	Welcome to the Hydrobottle website. On the homepage there are many tabs that lead to different functions. Here customers can start by clicking the "Create Account" tab to start shopping with us. Existing customers can click on the "Login" tab and get back to shopping.	
2	Once a user clicks on the "Login" tab they are brought to this page where they can gain access by entering the username and password they created before.	
3	If the username and password is correct they are brought back to the	

home page with 1 new additional tab telling the user who is currently logged in, and the "User Account" tab where they can view their account information and also look at any previous orders they had placed. Is also now activated. The user can also click on the "Edit Your Account" button to change any of the information they may have mistakenly entered.

Signed in as: walk

Account Information:


Id	10
First Name	walk
Last Name	through
Email	testmail@gmail.com
Phone	1111111111
Address	123 UBC Drive
City	Vancouver
State	British Columbia
Postal Code	v2v 3c8
Country	Canada
User id	walk

[Edit Your Account](#)

List all Orders:

4	<p>For a new user who does not have an existing account, they must click on the "Create Account" tab in the homepage. They are then redirected to this page where they must follow the prompts and fill out their: Desired username, desired password, first name, last name, email, phone number, address, city, state, postal code, and country. Once a user finishes filling in all the fields they will be met with a "Your account has been created!" message notifying them that the account creating process was a success. Users can now use their username and password to access the features of Hydrobottle.</p>	<h2>Create a New User Account</h2> <p>Enter a username:</p> <input type="text" value="Enter a Username"/> <p>Enter a password</p> <input type="text" value="Enter password"/> <p>Enter your First Name:</p> <input type="text" value="Enter your first name"/> <p>Enter Last Name:</p> <input type="text" value="Enter your last name"/> <p>Enter your Email</p> <input type="text" value="Enter your email"/> <p>Enter your Phone Number:</p> <input type="text" value="Phone Number"/> <p>Enter your Street Address:</p> <input type="text" value="Street Address"/> <p>Enter your City:</p> <input type="text" value="City"/> <p>Enter your State::</p> <input type="text" value="State"/> <p>Enter your Postal Code:</p> <input type="text" value="Postal Code"/> <p>Enter your Country:</p> <input type="text" value="Country"/> <p>Press Submit Once all Fields are complete:</p> <input type="button" value="Submit"/> <p>Please fill in all fields.</p>
---	---	---

		<div><div>Submit</div><div>Your account has been created!</div></div>																																																																
5	<p>If a user wants to start shopping they must click on the “Begin Shopping” tab. On this page the user is shown a list of all the available products that they can purchase. To make shopping easier for the user we have listed the category and price of the product beside the name of the product. The customer can also press the “View Cart” button on the left of the screen to view the items currently in the cart.</p> <p>The customer can also quickly add items by clicking on the “Add to Cart” button.</p>	<div><div>Hydrobottle</div><div>view cart</div><div>Browse Products By Category and Search by Product Name:</div><div><div>All</div><div></div><div>Submit</div><div>Reset</div></div><div>All Products</div><table><tr><th></th><th>Product Name</th><th>Category</th><th>Price</th></tr><tr><td>Add to Cart</td><td>Everyday Flask</td><td>Life Style</td><td>\$10.00</td></tr><tr><td>Add to Cart</td><td>Kids Flask</td><td>Life Style</td><td>\$10.00</td></tr><tr><td>Add to Cart</td><td>Insulated Flask</td><td>Life Style</td><td>\$80.00</td></tr><tr><td>Add to Cart</td><td>Sports Water Bottle</td><td>Sports</td><td>\$25.00</td></tr><tr><td>Add to Cart</td><td>Sports Water Bottle XL</td><td>Sports</td><td>\$40.00</td></tr><tr><td>Add to Cart</td><td>Coffee Mug</td><td>Coffee</td><td>\$20.00</td></tr><tr><td>Add to Cart</td><td>Coffee Mug XL</td><td>Coffee</td><td>\$30.00</td></tr><tr><td>Add to Cart</td><td>Hydro Cup</td><td>Cups</td><td>\$5.00</td></tr><tr><td>Add to Cart</td><td>Everyday Flask Mouth Replacement</td><td>Accessories</td><td>\$20.00</td></tr><tr><td>Add to Cart</td><td>Replacement Straws</td><td>Accessories</td><td>\$10.00</td></tr><tr><td>Add to Cart</td><td>Food Jar 1</td><td>Food Jars</td><td>\$25.00</td></tr><tr><td>Add to Cart</td><td>Food Jar 2</td><td>Food Jars</td><td>\$18.00</td></tr><tr><td>Add to Cart</td><td>Food Jar 3</td><td>Food Jars</td><td>\$22.25</td></tr><tr><td>Add to Cart</td><td>HydroBak Bag</td><td>Bags</td><td>\$100.00</td></tr><tr><td>Add to Cart</td><td>Alcohol Flask</td><td>Beer,Wine</td><td>\$10.00</td></tr></table></div>		Product Name	Category	Price	Add to Cart	Everyday Flask	Life Style	\$10.00	Add to Cart	Kids Flask	Life Style	\$10.00	Add to Cart	Insulated Flask	Life Style	\$80.00	Add to Cart	Sports Water Bottle	Sports	\$25.00	Add to Cart	Sports Water Bottle XL	Sports	\$40.00	Add to Cart	Coffee Mug	Coffee	\$20.00	Add to Cart	Coffee Mug XL	Coffee	\$30.00	Add to Cart	Hydro Cup	Cups	\$5.00	Add to Cart	Everyday Flask Mouth Replacement	Accessories	\$20.00	Add to Cart	Replacement Straws	Accessories	\$10.00	Add to Cart	Food Jar 1	Food Jars	\$25.00	Add to Cart	Food Jar 2	Food Jars	\$18.00	Add to Cart	Food Jar 3	Food Jars	\$22.25	Add to Cart	HydroBak Bag	Bags	\$100.00	Add to Cart	Alcohol Flask	Beer,Wine	\$10.00
	Product Name	Category	Price																																																															
Add to Cart	Everyday Flask	Life Style	\$10.00																																																															
Add to Cart	Kids Flask	Life Style	\$10.00																																																															
Add to Cart	Insulated Flask	Life Style	\$80.00																																																															
Add to Cart	Sports Water Bottle	Sports	\$25.00																																																															
Add to Cart	Sports Water Bottle XL	Sports	\$40.00																																																															
Add to Cart	Coffee Mug	Coffee	\$20.00																																																															
Add to Cart	Coffee Mug XL	Coffee	\$30.00																																																															
Add to Cart	Hydro Cup	Cups	\$5.00																																																															
Add to Cart	Everyday Flask Mouth Replacement	Accessories	\$20.00																																																															
Add to Cart	Replacement Straws	Accessories	\$10.00																																																															
Add to Cart	Food Jar 1	Food Jars	\$25.00																																																															
Add to Cart	Food Jar 2	Food Jars	\$18.00																																																															
Add to Cart	Food Jar 3	Food Jars	\$22.25																																																															
Add to Cart	HydroBak Bag	Bags	\$100.00																																																															
Add to Cart	Alcohol Flask	Beer,Wine	\$10.00																																																															
6	<p>On this page the user can also type in the product they are searching for in the search bar to narrow the list of displayed products. The user can also filter the results they get by choosing a category in the drop down menu on the</p>	<div><div>Browse Products By Category and Search by Product Name:</div><div><div>All</div><div></div><div>Submit</div><div>Reset</div></div><div>Products</div><table><tr><th></th><th>Product Name</th></tr><tr><td></td><td>Everyday Flask</td></tr><tr><td></td><td>Kids Flask</td></tr><tr><td></td><td>Insulated Flask</td></tr><tr><td></td><td>Sports Water Bottle</td></tr></table></div>		Product Name		Everyday Flask		Kids Flask		Insulated Flask		Sports Water Bottle																																																						
	Product Name																																																																	
	Everyday Flask																																																																	
	Kids Flask																																																																	
	Insulated Flask																																																																	
	Sports Water Bottle																																																																	

	<p>left of the search bar. Currently Hydrobottle provides products in the Sports, Life Style, Coffee, Cups, Accessories, Food Jars, Bags, and Beer/Wine categories.</p>				
7	<p>The customer can also click on the name of the product they want to view to bring up additional information. Here they can also leave a review. This depends on if they have bought the item before or not.</p> <p>For the purposes of the walkthrough, let's click on the "Everyday Flask" product. Here we can see a picture of the product, a description, product id, and price. We are also given the option to either add the product to the cart or continue shopping if the product does not sound appealing.</p>	<div> <h2>Everyday Flask</h2>  <p>Description: 500ml insulated flask, good for all your daily needs Id: 1 Price: 50.00 Add to Cart Continue Shopping Leave a review</p> <div> <input type="text"/> <input type="button" value="submit"/> 1 ▾ </div> <h2>Reviews</h2> <table border="1"> <thead> <tr> <th>Review Date</th> <th>Review Rating</th> <th>Review</th> </tr> </thead> </table> </div>	Review Date	Review Rating	Review
Review Date	Review Rating	Review			

8	<p>By clicking on the “Add to Cart” button the user is brought to the shopping cart page. Here you can see all the products you have added to the cart. The user is also shown the product id, product name, quantity, price and subtotal. The user is also shown the order total which adds up the price of all the products together. For the purpose of the walkthrough 3 Everyday Flasks (to demonstrate subtotal) and a Kids Flask is added to the cart.</p> <p>If the user wants to keep on shopping, they can click on the “Continue Shopping” button to return to the shopping page. If a user is happy with the products they can click on the “Check Out” button.</p>	<div><h2>Your Shopping Cart</h2><table><thead><tr><th>Product Id</th><th>Product Name</th><th>Quantity</th><th>Price</th><th>Subtotal</th></tr></thead><tbody><tr><td>1</td><td>Everyday Flask</td><td>3</td><td>\$50.00</td><td>\$150.00</td></tr><tr><td>2</td><td>Kids Flask</td><td>1</td><td>\$30.00</td><td>\$30.00</td></tr><tr><td colspan="3">Order Total</td><td></td><td>\$180.00</td></tr></tbody></table><div>Check Out Continue Shopping</div></div>	Product Id	Product Name	Quantity	Price	Subtotal	1	Everyday Flask	3	\$50.00	\$150.00	2	Kids Flask	1	\$30.00	\$30.00	Order Total				\$180.00
Product Id	Product Name	Quantity	Price	Subtotal																		
1	Everyday Flask	3	\$50.00	\$150.00																		
2	Kids Flask	1	\$30.00	\$30.00																		
Order Total				\$180.00																		
9	<p>If “Check Out” is clicked, a login screen will show up where the user must log in again to authenticate their purchase.</p> <p>Once an order is successfully made, the user is greeted with this screen where the order</p>	<div><h2>Please Login to System</h2><div><div>Username:</div><div></div></div><div><div>Password:</div><div></div></div><div>Log In</div></div>																				

summary, Shipping to which customer, and the order Id is shown.

Product Id

Product Name

Quantity

Price

Subtotal

1

Everyday Flask

3

\$50.0

\$150.0

2

Kids Flask

1

\$30.0

\$30.0

Order Total

\$180.0

Shipping To: walk through

Order Id: 6

10

Back on the home page if the customer clicks on the “User Account” tab they can then see their current order under the List all orders: heading.

Account Information:

Id

10

First Name

walk

Last Name

through

Email

testmail@gmail.com

Phone

1111111111

Address

123 UBC Drive

City

Vancouver

State

British Columbia

Postal Code

v2v 3c8

Country

Canada

User id

walk

Edit Your Account

List all Orders:

Order Id

6

Order Date

2022-12-10

Total Amount

180.00

Address

123 UBC Drive

City

Vancouver

State

British Columbia

Postal Code

v2v 3c8

Country

Canada


User id

10

11	<p>If the user goes back to the product they just purchased, they will be able to leave a rating and a review. By pressing the submit button the user is greeted with a page thanking them for the review. Once the review is made, the review shows up under the Reviews heading with the Date it was written, rating out of 5 and the review itself. Trying to submit another review is not allowed so the user will get a “You have reviewed this before message”. If the user has not bought the item before they get a message telling them they have not bought it before.</p>	<p>Id: 1 Price: 50.00 Add to Cart Continue Shopping Leave a review</p> <p>The bottle was vey good.</p> <p><input type="button" value="submit"/> <input type="text" value="5"/></p> <p>Thank you for your feedback</p> <p>Reviews</p> <table border="1"> <thead> <tr> <th>Review Date</th><th>Review Rating</th><th>Review</th></tr> </thead> <tbody> <tr> <td>2022-12-10 00:00:00.05</td><td>5</td><td>The bottle was vey good.</td></tr> </tbody> </table> <p>You have reviewed this before</p> <p>You have not bought this product before</p>	Review Date	Review Rating	Review	2022-12-10 00:00:00.05	5	The bottle was vey good.
Review Date	Review Rating	Review						
2022-12-10 00:00:00.05	5	The bottle was vey good.						

3.2 Admin Walkthrough

This walkthrough displays the features the admin has access to.

1	<p>Welcome to the Hydrobottle website. On the homepage there are many tabs that lead to different functions. To login click on the “Login” tab.</p>	
---	---	--

2	<p>After pressing the button, the user will be prompted to enter their login details.</p>	<div>Please Login to System</div> <div>Username: <input type="text" value="avi"/></div> <div>Password: <input type="password" value="••"/></div> <div>Log In</div>																																																																																																																													
3	<p>Once logged in the “Admin” and “List All Order” tabs become activated.</p> <p>First, the order list displays all the orders that have currently been placed on the website. The admin is able to see the order id, when it was placed, which customer placed it, what products were sold (with their quantity and product id), and the total amount of money the customer spent.</p>	<div>Order List</div> <table><tr><th>Order Id</th><th>Order Date</th><th>Customer Id</th><th>Customer Name</th><th>Total Amount</th></tr><tr><td>1</td><td>2019-10-15 10:25:55.0</td><td>1</td><td>Arnold Anderson</td><td>\$91.70</td></tr><tr><td colspan="2"></td><td>Product Id</td><td>Quantity</td><td>Price</td></tr><tr><td colspan="2"></td><td>1</td><td>1</td><td>\$18.00</td></tr><tr><td colspan="2"></td><td>5</td><td>2</td><td>\$21.35</td></tr><tr><td colspan="2"></td><td>10</td><td>1</td><td>\$31.00</td></tr><tr><td>2</td><td>2019-10-16 18:00:00.0</td><td>2</td><td>Bobby Brown</td><td>\$106.75</td></tr><tr><td colspan="2"></td><td>Product Id</td><td>Quantity</td><td>Price</td></tr><tr><td colspan="2"></td><td>5</td><td>5</td><td>\$21.35</td></tr><tr><td>3</td><td>2019-10-15 03:30:22.0</td><td>3</td><td>Candace Cole</td><td>\$140.00</td></tr><tr><td colspan="2"></td><td>Product Id</td><td>Quantity</td><td>Price</td></tr><tr><td colspan="2"></td><td>6</td><td>2</td><td>\$25.00</td></tr><tr><td colspan="2"></td><td>7</td><td>3</td><td>\$30.00</td></tr><tr><td>4</td><td>2019-10-17 05:45:11.0</td><td>2</td><td>Bobby Brown</td><td>\$327.85</td></tr><tr><td colspan="2"></td><td>Product Id</td><td>Quantity</td><td>Price</td></tr><tr><td colspan="2"></td><td>3</td><td>4</td><td>\$10.00</td></tr><tr><td colspan="2"></td><td>8</td><td>3</td><td>\$40.00</td></tr><tr><td colspan="2"></td><td>13</td><td>3</td><td>\$23.25</td></tr><tr><td>5</td><td>2019-10-15 10:25:55.0</td><td>5</td><td>Elizabeth Elliott</td><td>\$277.40</td></tr><tr><td colspan="2"></td><td>Product Id</td><td>Quantity</td><td>Price</td></tr><tr><td colspan="2"></td><td>5</td><td>4</td><td>\$21.35</td></tr><tr><td>6</td><td>2022-12-10 00:00:00.0</td><td>10</td><td>walk through</td><td>\$180.00</td></tr><tr><td colspan="2"></td><td>Product Id</td><td>Quantity</td><td>Price</td></tr><tr><td colspan="2"></td><td>1</td><td>3</td><td>\$50.00</td></tr><tr><td colspan="2"></td><td>2</td><td>1</td><td>\$30.00</td></tr></table>	Order Id	Order Date	Customer Id	Customer Name	Total Amount	1	2019-10-15 10:25:55.0	1	Arnold Anderson	\$91.70			Product Id	Quantity	Price			1	1	\$18.00			5	2	\$21.35			10	1	\$31.00	2	2019-10-16 18:00:00.0	2	Bobby Brown	\$106.75			Product Id	Quantity	Price			5	5	\$21.35	3	2019-10-15 03:30:22.0	3	Candace Cole	\$140.00			Product Id	Quantity	Price			6	2	\$25.00			7	3	\$30.00	4	2019-10-17 05:45:11.0	2	Bobby Brown	\$327.85			Product Id	Quantity	Price			3	4	\$10.00			8	3	\$40.00			13	3	\$23.25	5	2019-10-15 10:25:55.0	5	Elizabeth Elliott	\$277.40			Product Id	Quantity	Price			5	4	\$21.35	6	2022-12-10 00:00:00.0	10	walk through	\$180.00			Product Id	Quantity	Price			1	3	\$50.00			2	1	\$30.00
Order Id	Order Date	Customer Id	Customer Name	Total Amount																																																																																																																											
1	2019-10-15 10:25:55.0	1	Arnold Anderson	\$91.70																																																																																																																											
		Product Id	Quantity	Price																																																																																																																											
		1	1	\$18.00																																																																																																																											
		5	2	\$21.35																																																																																																																											
		10	1	\$31.00																																																																																																																											
2	2019-10-16 18:00:00.0	2	Bobby Brown	\$106.75																																																																																																																											
		Product Id	Quantity	Price																																																																																																																											
		5	5	\$21.35																																																																																																																											
3	2019-10-15 03:30:22.0	3	Candace Cole	\$140.00																																																																																																																											
		Product Id	Quantity	Price																																																																																																																											
		6	2	\$25.00																																																																																																																											
		7	3	\$30.00																																																																																																																											
4	2019-10-17 05:45:11.0	2	Bobby Brown	\$327.85																																																																																																																											
		Product Id	Quantity	Price																																																																																																																											
		3	4	\$10.00																																																																																																																											
		8	3	\$40.00																																																																																																																											
		13	3	\$23.25																																																																																																																											
5	2019-10-15 10:25:55.0	5	Elizabeth Elliott	\$277.40																																																																																																																											
		Product Id	Quantity	Price																																																																																																																											
		5	4	\$21.35																																																																																																																											
6	2022-12-10 00:00:00.0	10	walk through	\$180.00																																																																																																																											
		Product Id	Quantity	Price																																																																																																																											
		1	3	\$50.00																																																																																																																											
		2	1	\$30.00																																																																																																																											

4

The “Admin” tab leads us to a page where a table shows us the sales report of each day a sale took place. Here we can also reload the database if need be. There is a “View Warehouse” button at the bottom that leads us to a different page.

Administrator Sales Report by Day

Order Date	Total Order Amount
2019-10-15	\$509.10
2019-10-16	\$106.75
2019-10-17	\$327.85
2022-12-10	\$180.00

Reload Database

Reload

View Warehouses

5

In the warehouse page, the admin can view the current inventory of each warehouse. Every warehouse has a name, an associated warehouse id, the product id and how much of it they have. The admin can also update the amount of a particular item at any warehouse by entering the warehouse id and product id under the “Update Inventory” table.

For this walkthrough we will be changing the product with the id 1 in the Bottler.INC warehouse from 500 to 200. The attached image reflects the changes

Inventory

Warehouse Id	Warehouse Name
1	Bottler.INC

Product Id	Quantity
1	500
2	1000

Warehouse Id	Warehouse Name
2	Water.Co

Product Id	Quantity
3	200

Warehouse Id	Warehouse Name
3	Plastic Warehouse

Product Id	Quantity
4	900

Warehouse Id	Warehouse Name
4	Best Warehouse

Product Id	Quantity
5	2500

Warehouse Id	Warehouse Name
5	EZ Shipping Warehouse

Product Id	Quantity
6	1100

Warehouse Id	Warehouse Name
6	#1 Warehouse

Product Id	Quantity
7	350

Update Inventory

Warehouse Id	Product Id	New Quantity

Submit

made by the admin.

Update Inventory		
Warehouse Id	Product Id	New Quantity
1	1	200

Submit

Inventory

Warehouse Id	Warehouse Name
1	Bottler.INC
Product Id	Quantity
1	200
2	1000