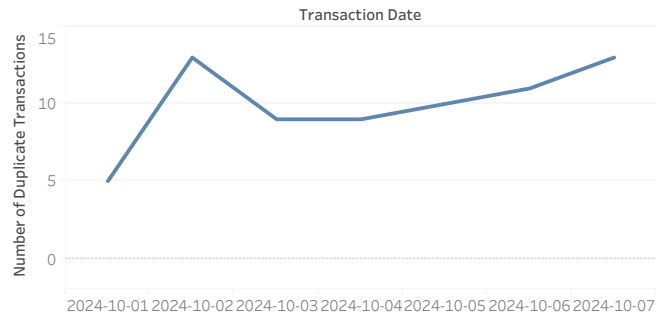
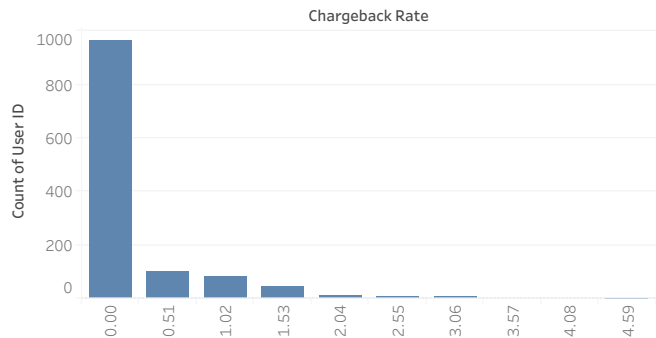


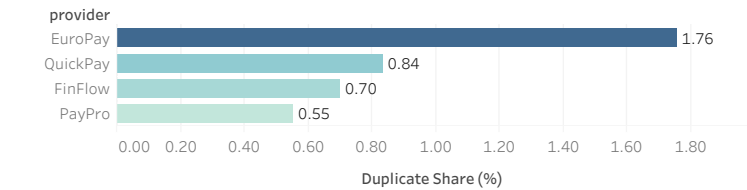
Weekly Duplicate Transactions Trend



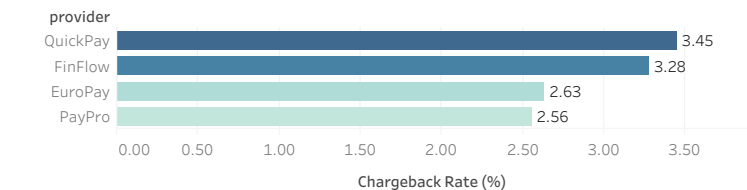
Distribution of Chargeback Rate



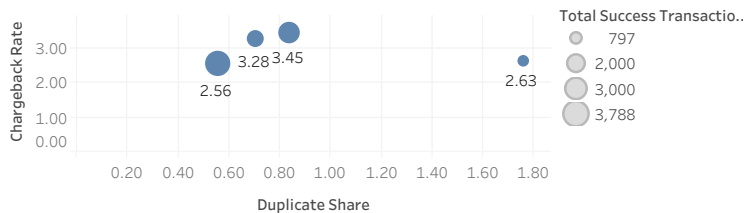
Providers by Duplicate Share



Providers by Chargeback Rate



Duplicate Share vs Chargeback Rate by Provider



Detailed Provider Metrics

provider	Total Success Transactions	Duplicate Transactions	Duplicate Share (%)	Chargebacks	Chargeback Rate (%)
EuroPay	797	14	1.76	21	2.63
FinFlow	1,709	12	0.70	56	3.28
PayPro	3,788	21	0.55	97	2.56
QuickPay	2,754	23	0.84	95	3.45