

Financial flows

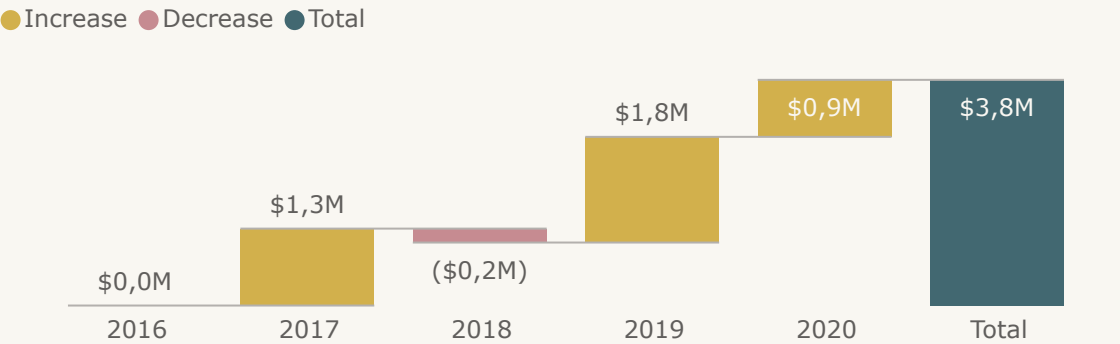
\$116,21M

Income

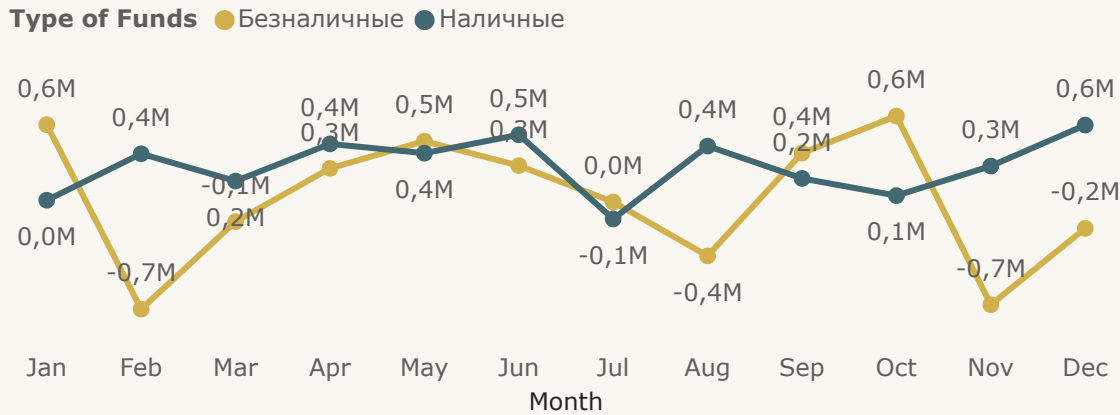
\$14,58K

Average amount of income

Dynamics of net flow



Swth_diagram by Month and Type of Money



Expenses	Income	Profit
----------	--------	--------

Select all

2016

2017

2018

2019

2020

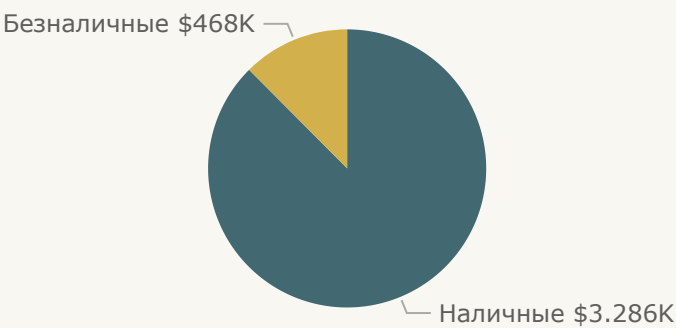
\$112,46M

Expense

\$11,36K

Average amount of consumption

Net flow



Type of Funds	Income	Expense	Net flow
Наличные	\$14.471.737	\$11.186.061	\$3.285.676
Безналичные	\$101.737.811	\$101.270.302	\$467.509
Текущий	\$87.018.693	\$86.616.486	\$402.207
Депозитный Закр	\$2.489.000	\$2.339.000	\$150.000
Иной	\$2.117.331	\$2.051.053	\$66.278
Расчетный	\$5.821.548	\$5.821.534	\$14
Депозитный	\$4.291.239	\$4.442.229	(\$150.990)
Total	\$116.209.548	\$112.456.363	\$3.753.185