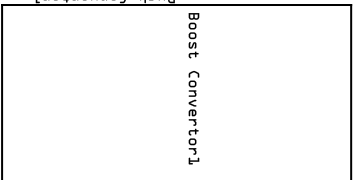


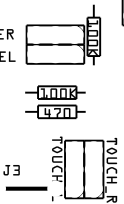

Mod1



Buck Converter1



PIN EXTENSIONS



CHARGER


BAT_LEVEL

J6



BME280

BH1750



EP

RTC



SW

100K

5V

GND

SPI TFT DISPLAY



J7

J8

J5

D1