

(初学简单版)

$$1 = G \frac{4}{4}$$

编配：果木浪子
制谱：果木浪子

1

The image shows a musical score for guitar. At the top, there are six chord diagrams labeled Em, A7, D, D, A7, and D. Each diagram shows a 6-string guitar fretboard with circles representing frets and dots representing finger positions. Below the diagrams is a musical staff with six lines. The staff contains a sequence of notes and rests, with some notes marked with 'x' indicating a specific fretting technique. The score is divided into measures by vertical bar lines. The first measure contains a whole note, the second a half note, the third a quarter note, the fourth a quarter note, the fifth a quarter note, the sixth a quarter note, the seventh a quarter note, the eighth a quarter note, the ninth a quarter note, the tenth a quarter note, the eleventh a quarter note, the twelfth a quarter note, the thirteenth a quarter note, the fourteenth a quarter note, the fifteenth a quarter note, the sixteenth a quarter note, the seventeenth a quarter note, the eighteenth a quarter note, the nineteenth a quarter note, the twentieth a quarter note, the twenty-first a quarter note, the twenty-second a quarter note, the twenty-third a quarter note, the twenty-fourth a quarter note, the twenty-fifth a quarter note, the twenty-sixth a quarter note, the twenty-seventh a quarter note, the twenty-eighth a quarter note, the twenty-ninth a quarter note, the thirtieth a quarter note, the thirty-first a quarter note, the thirty-second a quarter note, the thirty-third a quarter note, the thirty-fourth a quarter note, the thirty-fifth a quarter note, the thirty-sixth a quarter note, the thirty-seventh a quarter note, the thirty-eighth a quarter note, the thirty-ninth a quarter note, the fortieth a quarter note, the forty-first a quarter note, the forty-second a quarter note, the forty-third a quarter note, the forty-fourth a quarter note, the forty-fifth a quarter note, the forty-sixth a quarter note, the forty-seventh a quarter note, the forty-eighth a quarter note, the forty-ninth a quarter note, the fiftieth a quarter note, the fifty-first a quarter note, the fifty-second a quarter note, the fifty-third a quarter note, the fifty-fourth a quarter note, the fifty-fifth a quarter note, the fifty-sixth a quarter note, the fifty-seventh a quarter note, the fifty-eighth a quarter note, the fifty-ninth a quarter note, the sixtieth a quarter note, the sixty-first a quarter note, the sixty-second a quarter note, the sixty-third a quarter note, the sixty-fourth a quarter note, the sixty-fifth a quarter note, the sixty-sixth a quarter note, the sixty-seventh a quarter note, the sixty-eighth a quarter note, the sixty-ninth a quarter note, the seventieth a quarter note, the seventy-first a quarter note, the seventy-second a quarter note, the seventy-third a quarter note, the seventy-fourth a quarter note, the seventy-fifth a quarter note, the seventy-sixth a quarter note, the seventy-seventh a quarter note, the seventy-eighth a quarter note, the seventy-ninth a quarter note, the eightieth a quarter note, the eighty-first a quarter note, the eighty-second a quarter note, the eighty-third a quarter note, the eighty-fourth a quarter note, the eighty-fifth a quarter note, the eighty-sixth a quarter note, the eighty-seventh a quarter note, the eighty-eighth a quarter note, the eighty-ninth a quarter note, the ninetieth a quarter note, the ninety-first a quarter note, the ninety-second a quarter note, the ninety-third a quarter note, the ninety-fourth a quarter note, the ninety-fifth a quarter note, the ninety-sixth a quarter note, the ninety-seventh a quarter note, the ninety-eighth a quarter note, the ninety-ninth a quarter note, the hundredth a quarter note. The score ends with a double bar line and a repeat sign.

眼 泪 就 掉 下

The image shows a musical score for guitar on a six-string staff. The score is divided into six measures, each with a chord diagram above it. The chords are G, G, Em, Bm, C, and D. The notation includes arrows for fretting (up and down) and a bar line at the end of the piece.

Measure 1: Chord G. Fretting: T (up), A (up), B (down), T (down), A (down), B (down).

Measure 2: Chord G. Fretting: T (up), A (up), B (down), T (down), A (down), B (down).

Measure 3: Chord Em. Fretting: T (up), A (up), B (down), T (down), A (down), B (down).

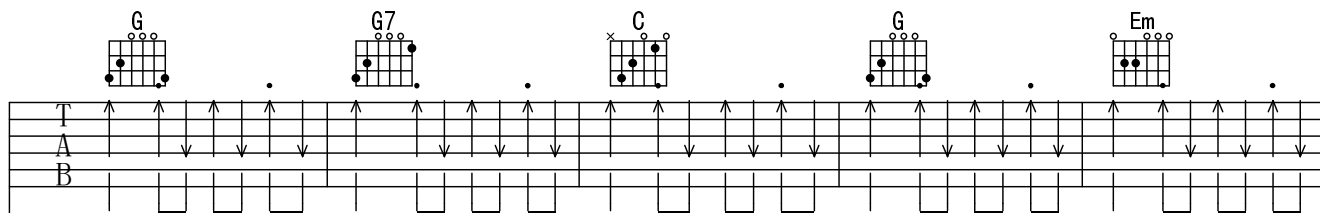
Measure 4: Chord Bm. Fretting: T (up), A (up), B (down), T (down), A (down), B (down).

Measure 5: Chord C. Fretting: T (up), A (up), B (down), T (down), A (down), B (down).

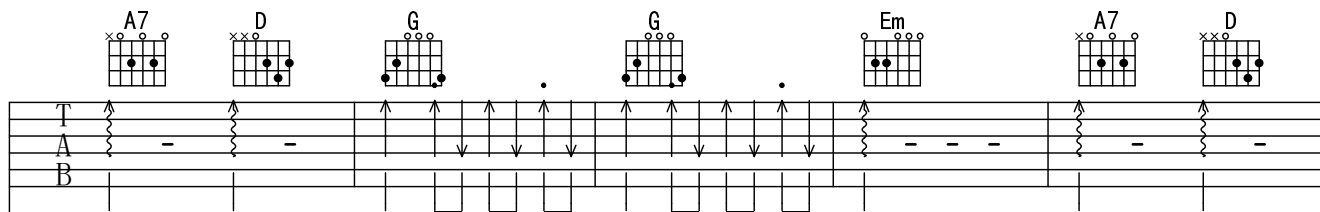
Measure 6: Chord D. Fretting: T (up), A (up), B (down), T (down), A (down), B (down).

去

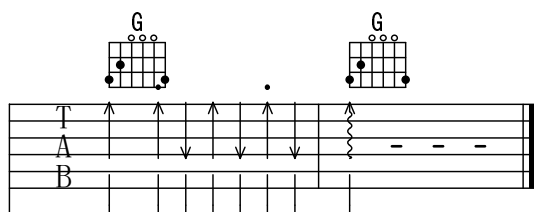
3 - 3 5 | 6 6 6 6 5 5 | 3 3 3 3 2 1 3 2 | 2 - - - | 0 0 3 5 |
念 这 些 日子在我心 中 永远都不会 抹 去 我 不



5 - 5 6 5 | 5 3 3 3 2 | 1. 1 1 6 5 | 5 - 5 6 | 1 - - 2 |
 能 答 应 你 我 是 否 会 再 回 来 不 回 头 不



3 3 3 2 1 2 1 | 1 - - - | 0 0 5 6 | 1 - - 2 | 3 3 3 2 1 2 1 |
 回 头 的 走 下 去 不 回 头 不 回 头 的 走 下



1 - - - | 0 0 0 0 ||
 去