



Home

Weekday Vs Weekend Payment Statistics



Next

year	Count of order_id
2018	52778
2017	43426
2016	272
Total	96476

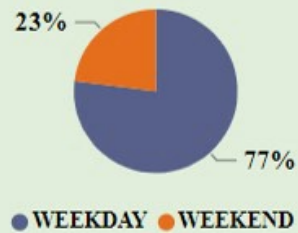
Total Revenue

16.01M

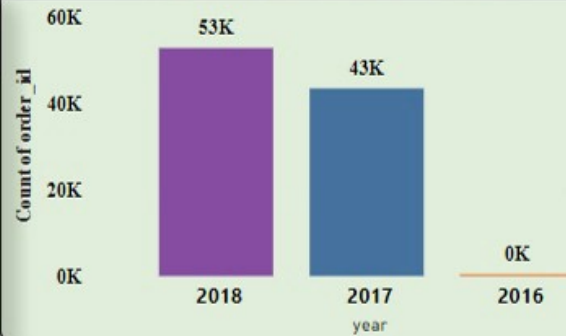
total payment value

WEEK(END/DAY)	AVG OF PAYMENT
weekday	154.69
weekend	152.03
Total	154.10

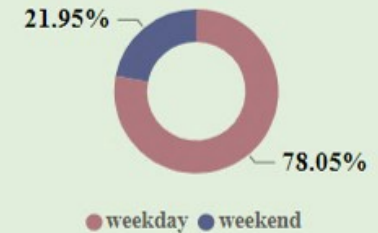
Count of orders by WEEK(END/DAY)




Count of orders by year wise



Difference of payment_value by weekend/weekday



Count of order_id by day name





Back

Number of Orders with review score 5 & payment type as credit card.



Next

405K

Sum of review_score

payment_type	Count of order_id
credit_card	74303
boleto	19191
voucher	3679
debit_card	1484
Total	96476

payment_type	total payment value
credit_card	1,25,42,084.19
boleto	28,69,361.27
voucher	3,79,436.87
debit_card	2,17,989.79
not_defined	0.00
Total	1,60,08,872.12

Review Score

1

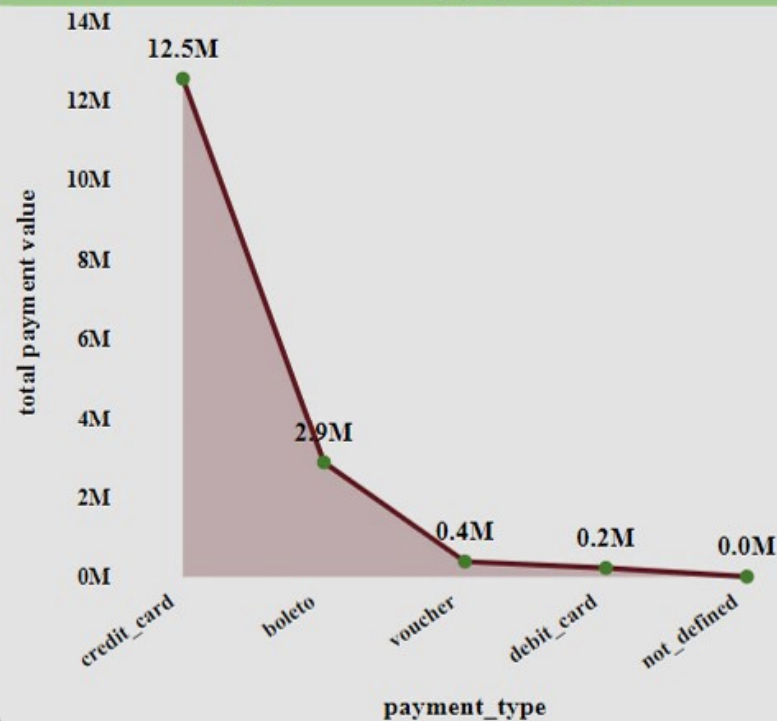
2

3

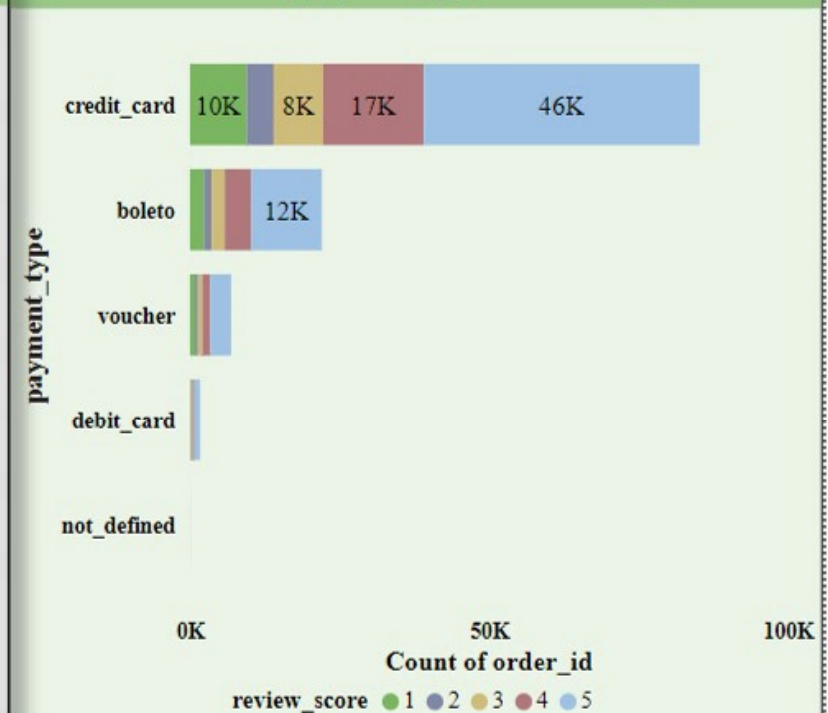
4

5

total payment value by payment_type



Total orders by payment_type and review_score





Back

Average number of days taken for order_delivered_customer_date for pet_shop



Next

...

Product Name

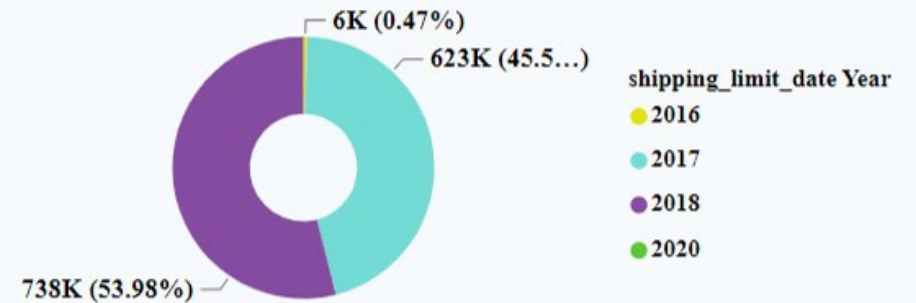
All



98.67K

Count of order_id

Sum of no of days for deilvier by Year



Average of no of days for deilvier



product_category_name	Average of no of days for deilvier
moveis_escritorio	20.79
artigos_de_natal	15.67
fashion_calcados	15.40
seguros_e_servicos	15.00
casa_conforto_2	14.53
moveis_colchao_e_estofado	14.41
eletrodomesticos_2	13.86
moveis_sala	13.78
ferramentas_jardim	13.66
fashion_underwear_e_moda_prai a	13.61
Total	12.41



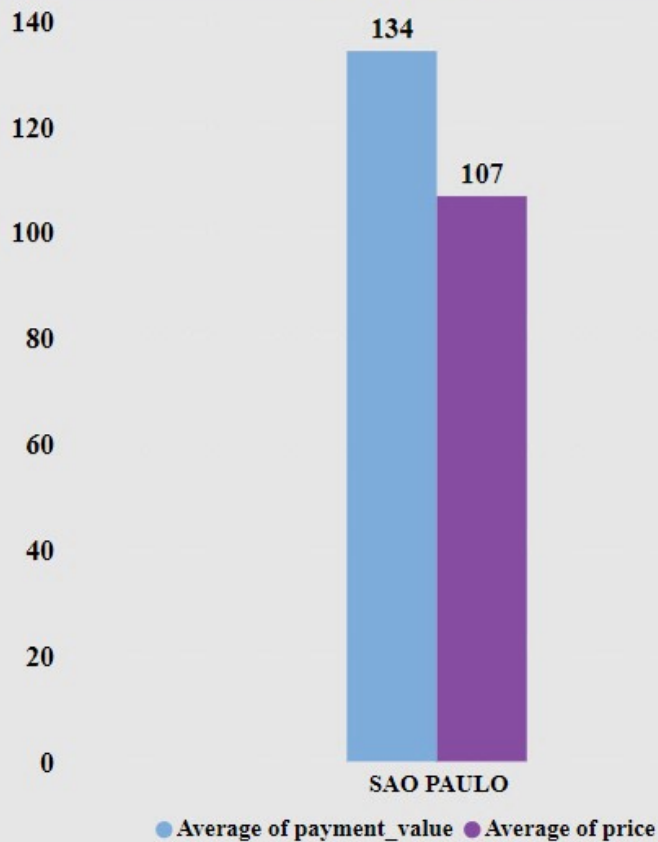
Back

Average price and payment values from customers of sao paulo city



Next

Average of payment_value and Average of price by customer_city



Average of payment_value and Average of price by customer_city

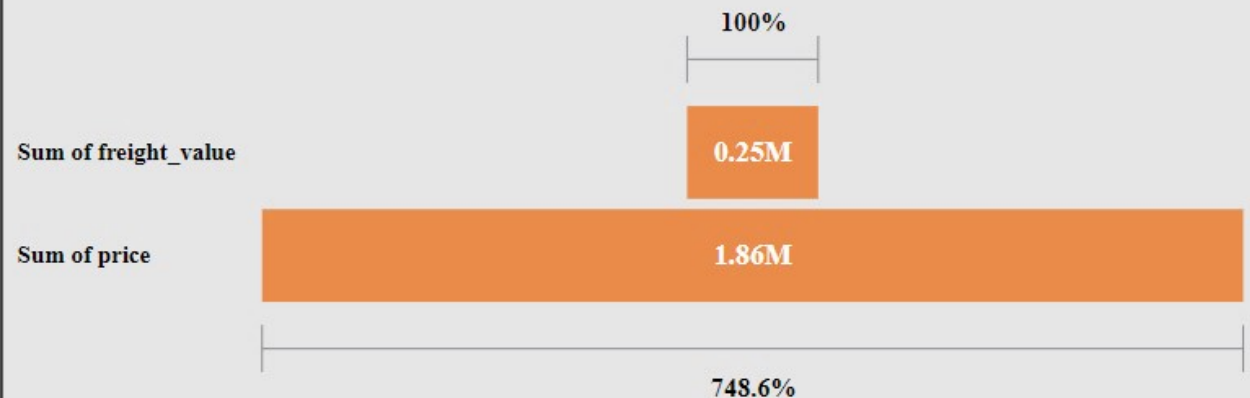
134.30✓
Goal: 106.87 (+25.68%)

Customers city

🔍 Search

- ☐ ABADIA DOS DOURADOS
- ☐ ABADIANIA
- ☐ ABAETE
- ☐ ABAETETUBA
- ☐ ABAIARA
- ☐ ABAIRA

Sum of freight_value and Sum of price





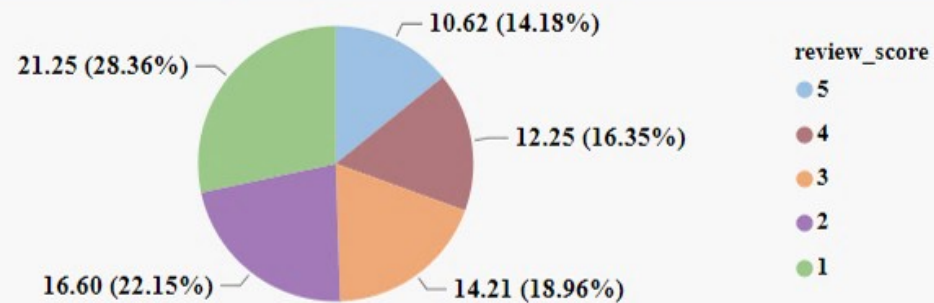
Back

Relationship between shipping days (order_delivered_customer_date - order_purchase_timestamp) Vs review scores.

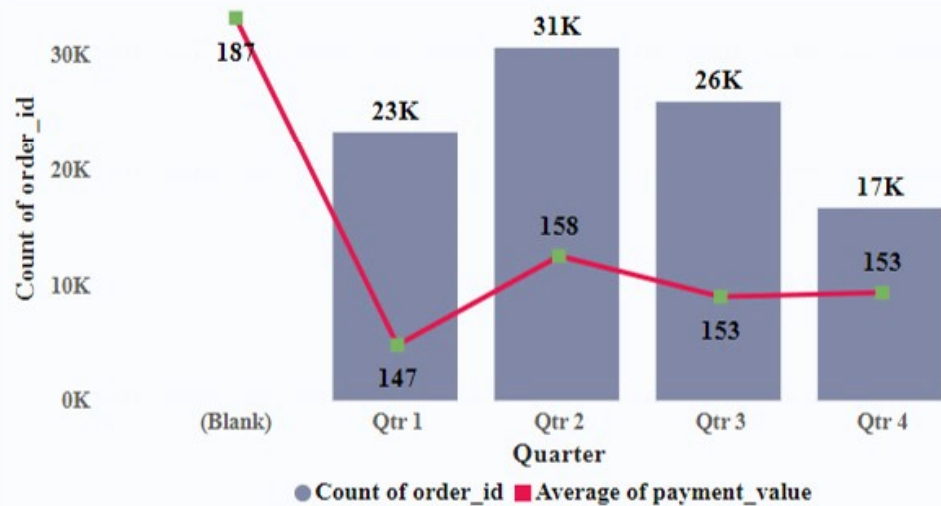


Next

Average of days to deliver by review_score



Count of order_id and Average of payment_value by Quarter



Average of days to deliver by review_score



Olist Dashboard 1

Total Revenue

16.01M

Review Score

1

2

3

4

5

Product Name

All

boleto

debit_card

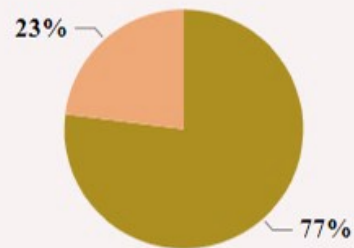
...

voucher

credit_card

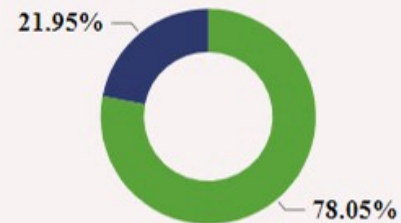
not_defined

Count of orders by WEEK(END/DAY)



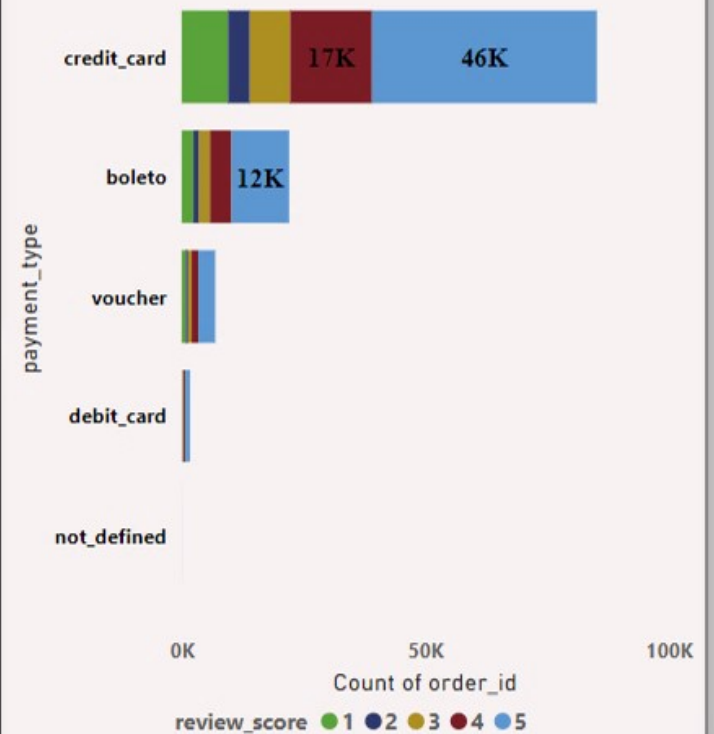
WEEK(END/DAY) ● WEEKDAY ● WEEKEND

Difference of payment_value by weekend/weekday




weekend/w... ● weekday ● weekend

Total orders by payment_type and review_score



Average of no of days for deilvier



Olist Dashboard 2

Review Score

1 2 3 4 >

Customers city

Search

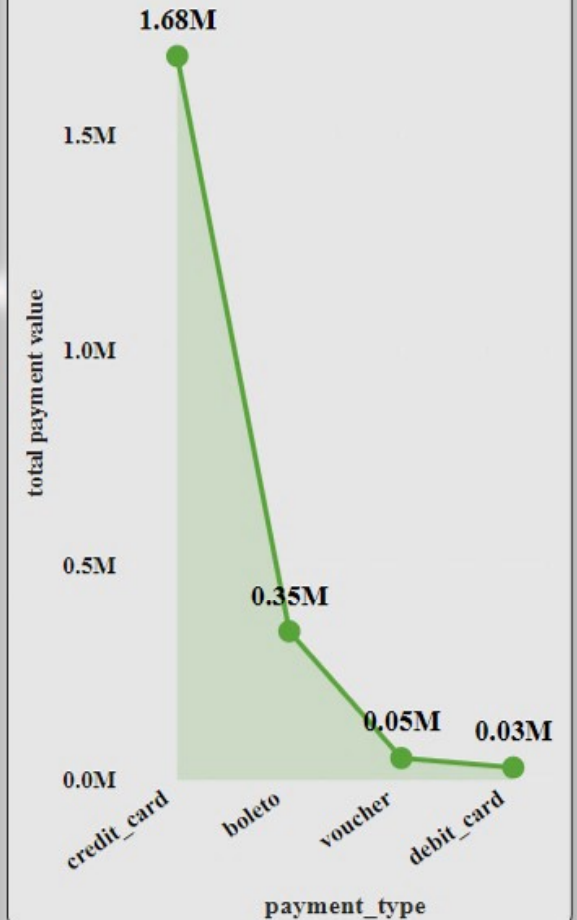
☐ ABADIA DOS DOURADOS

☐ ABADIANIA

Average of days to deliver by review_score



total payment value by payment_type



Average of payment_value and Average of price by customer_city



Count of order_id and Average of payment_value by Year and Quarter

