

ANALYTICS REPORT for Superstore ,USA



Interaction

Pick a Metric for insight

Metric

- Sales
- Profit
- #Orders



Fiter

Region

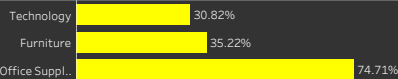
- Central
- East
- South
- West

Year of Order Date

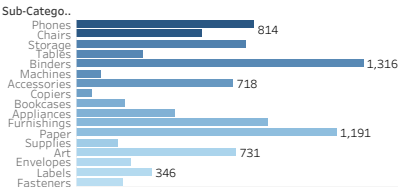
All

#Orders By Category

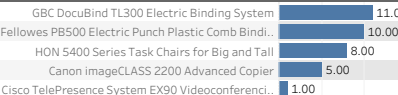
Click on the bars to filter by selected category



#Orders by Sub category



TOP 5 Product by #Orders



Sales

₹2.30M

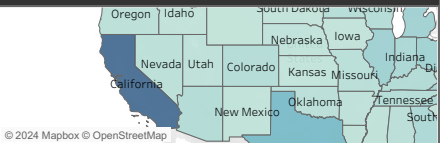
Profit Margin

12.47%

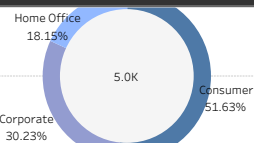
Return Rate

5.91%

#Orders by states



#Orders by segment



Sales Trend

