



High Cloud Airline Dashboard

[Download PDF](#)

Year of Date

All

Total Passengers

187M

Total Revenue

₹ 15,399,217,572M

Total Airline

207

Total City

18,367

Total Country

104

Load Factor

76.80%

Month of Date

All

Quarter of Date

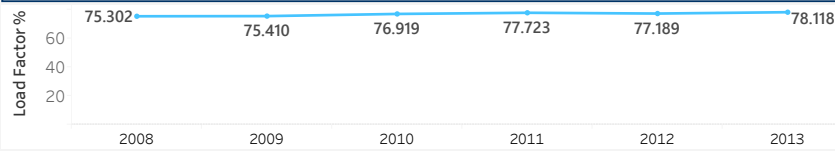
All

Alt+ Click
for
Yearly,Quarterly,Monthly
Analysis

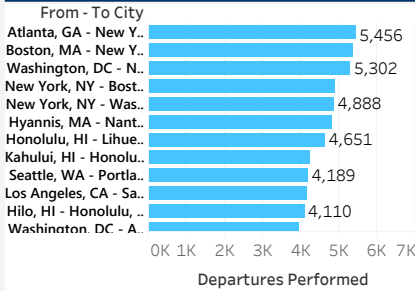
Time Period

☒ Year
☐ Quarters
☐ Month

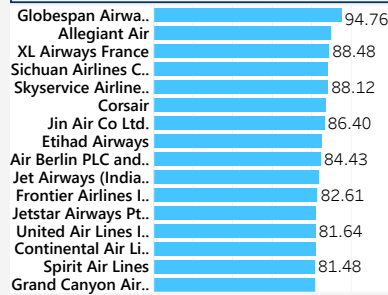
Load Factor % By Year



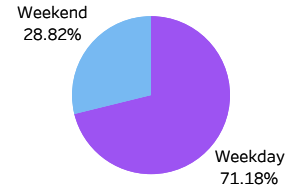
Top Routes based on NO. of Flights



Carrier Names by Load factor %



Load Factor on Weekend & Weekdays



Top 10 Carrier Names Based on passenger Preference

