

Project 1

FILTER





























region All
market All
division All

Customer

Net Sales Performance

All values in INR

Customer	2019	2020	2021	21 vs 20
Acclaimed Stores	1.4M	2.9M	10.9M	378.1%
All-Out		0.2M	0.8M	495.7%
Amazon	12.2M	37.5M	82.1M	218.9%
Argos (Sainsbury's)	0.4M	0.7M	2.3M	306.0%
Atlas Stores	0.2M	0.7M	3.2M	470.3%
Atliq e Store	7.2M	23.7M	53.0M	223.8%
AtliQ Exclusive	9.6M	17.7M	61.1M	345.8%
BestBuy	0.9M	1.8M	6.3M	356.1%
Boulangier	0.2M	0.8M	4.1M	492.9%
Chip 7	0.6M	1.3M	5.5M	416.1%
Chiptec		0.4M	3.0M	722.0%
Control	0.9M	2.2M	7.7M	349.2%
Coolblue	0.5M	1.2M	4.2M	360.0%
Costco	1.1M	2.8M	9.3M	337.4%
Croma	1.7M	2.5M	7.5M	305.1%
Currys (Dixons Carphone)	0.3M	0.8M	1.9M	246.9%
Digimarket	0.8M	1.7M	4.1M	241.1%
Ebay	2.6M	6.3M	15.2M	242.2%
Electricalsara Stores	0.1M	0.6M	1.9M	286.0%
Electricalsbea Stores		0.1M	0.7M	504.6%
Electricalslance Stores	0.1M	0.7M	2.3M	313.3%
Electricalslytical	1.8M	2.6M	11.9M	457.5%
Electricalsocity	2.3M	3.5M	12.4M	358.8%
Electricalsquipo Stores	0.2M	0.7M	3.6M	535.3%
Elite	0.4M	0.8M	4.1M	495.5%
Elkjøp	0.5M	1.3M	5.2M	391.9%
Epic Stores	0.4M	0.9M	4.2M	446.1%
Euronics	0.4M	0.9M	3.9M	444.7%
Expert	0.8M	1.8M	6.4M	364.0%
Expression	1.7M	3.0M	9.8M	328.2%
Ezone	1.5M	2.0M	7.9M	391.6%
Flawless Stores	0.1M	0.5M	1.8M	396.3%
Flipkart	2.9M	8.3M	19.3M	231.0%
Fnac-Darty	0.5M	0.8M	2.9M	349.8%
Forward Stores	0.6M	1.5M	4.1M	272.0%
Girias	1.5M	2.1M	8.7M	419.3%
Info Stores	0.1M	0.5M	1.8M	384.1%
Insight	0.4M	1.0M	2.8M	271.8%
Integration Stores		0.2M	1.4M	887.2%

Leader	4.7M	6.0M	18.8M	 314.8%
Logic Stores	0.2M	0.9M	4.8M	 515.2%
Lotus	1.5M	2.1M	8.1M	 382.6%
Neptune	1.0M	3.4M	16.1M	 471.5%
Nomad Stores	0.5M	1.6M	4.0M	 246.9%
Notebillig	0.2M	0.4M	1.1M	 287.4%
Nova		0.0M	0.4M	 2664.9%
Novus	1.9M	3.7M	9.9M	 264.2%
Otto	0.3M	0.4M	1.2M	 298.6%
Premium Stores	0.5M	1.1M	3.9M	 353.1%
Propel	1.6M	2.5M	10.8M	 440.6%
Radio Popular	0.5M	1.5M	5.3 M	 362.6%
Radio Shack	0.8M	1.7M	5.4 M	 311.5%
Reliance Digital	1.6M	2.6M	9.7M	 377.9%
Relief	0.4M	1.0M	4.1M	 403.6%
Sage	4.8M	6.4M	20.7M	 321.5%
Saturn	0.2M	0.4M	1.2M	 310.5%
Sorefoz	0.6M	1.1M	4.7M	 433.6%
Sound	0.6M	1.7M	4.4M	 260.3%
Staples	1.2M	2.9M	8.8M	 307.0%
Surface Stores	0.1M	0.5M	2.1M	 398.8%
Synthetic	1.9M	4.4M	12.2M	 276.0%
Taobao	0.2M	1.3M	3.3M	 248.7%
UniEuro	0.6M	1.6M	7.3M	 457.0%
Vijay Sales	1.7M	2.1M	8.5M	 397.8%
Viveks	1.6M	2.2M	7.8M	 348.1%
walmart	1.3M	2.6M	9.7M	 370.4%
Zone	0.3M	1.6M	5.3M	 336.2%
Grand Total	87.5M	196.7M	598.9M	304.5%