



Pizza Dashboard



Best/Worst

order_date

01-01-2015



31-12-2015



pizza_category

All



817.86K

total revenue

21K

total order

50K

total pizza sold

38.31

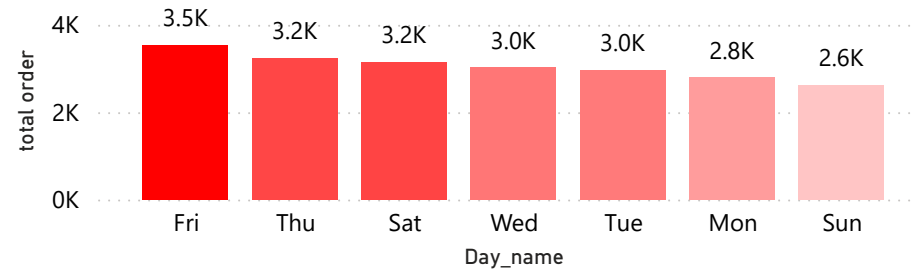
average order value

2.32

avg pizza per order

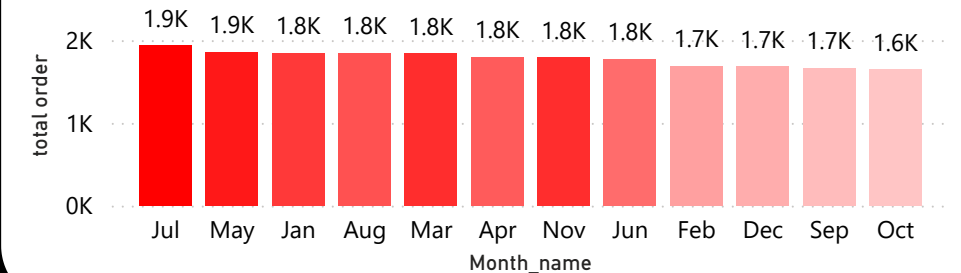
total order by Day_name

Count of Day_name 5.92K 8.11K

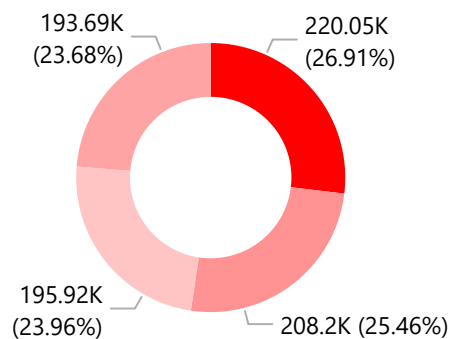


total order by Month_name

Count of Day_name 3.80K 4.30K



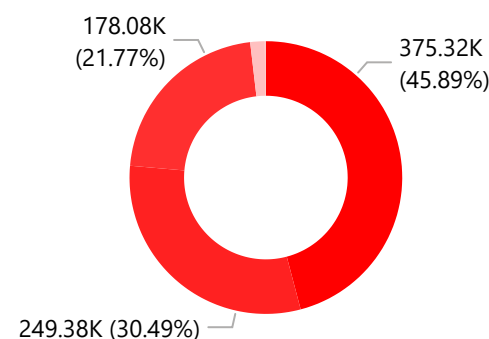
total revenue by pizza_category



pizza_category

- Classic
- Supreme
- Chicken
- Veggie


total revenue by pizza_size



pizza_size

- L
- M
- S
- XL
- XXL

total pizza sold by pizza_category



Home

Pizza Dashboard

order_date

01-01-2015

31-12-2015

pizza_category

All



817.86K

total revenue

21K

total order

50K

total pizza sold

38.31

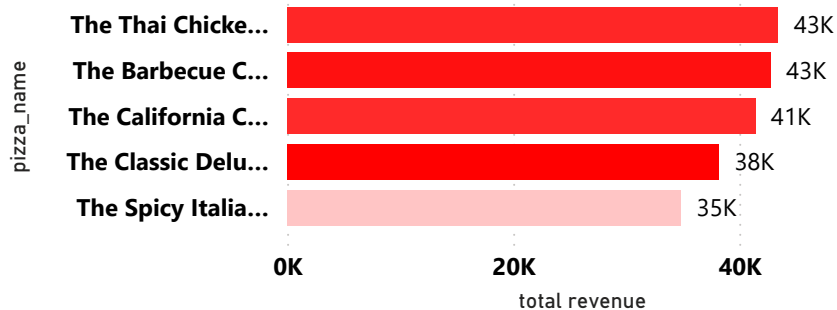
average order value

2.32

avg pizza per order

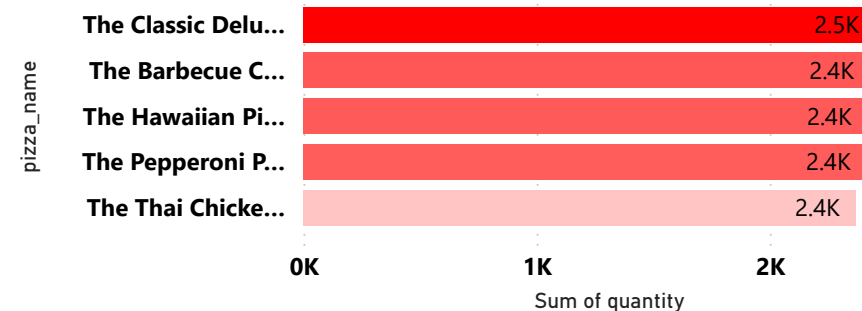
Top 5 pizza by revenue

Count of Day_name 1.89K 2.42K



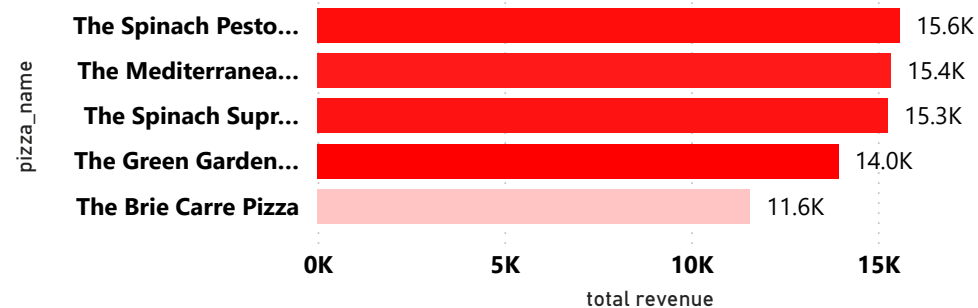
Top 5 pizza by quantity

Count of Day_name 2.32K 2.42K



Bottom 5 pizza by revenue

Count of Day_name 480 987



Bottom 5 pizza by quantity

Count of Day_name 480 957

