



HR Analytics

Department Wise Selection

Sales

R & D

HR

Total Employee

1480

Attrition

238

Attrition Rate

16%

Active Employee

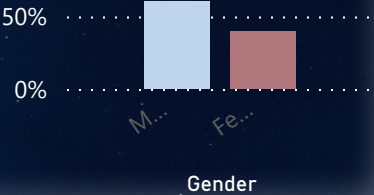
1242

Average Age

37

Gender Bifurcation

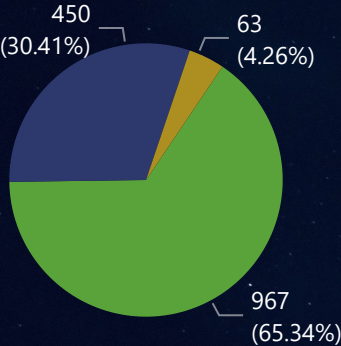
Ge... ● Male ● Female



Department Wise Attrition

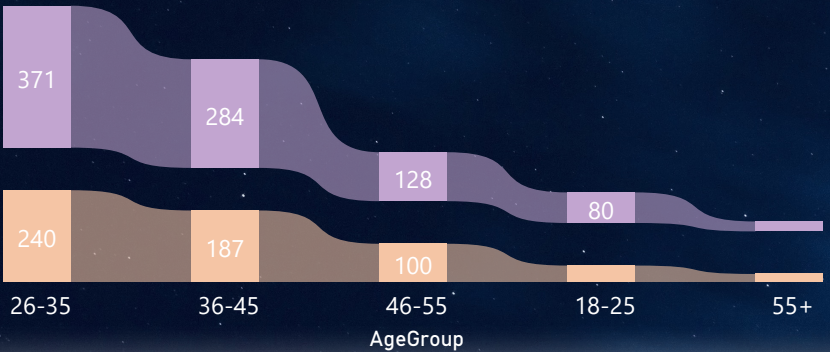
Department

- R & D
- Sales
- HR



No. Of Employee By Age Group

Gender ● Female ● Male



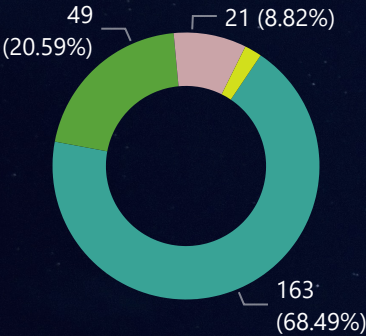
Job Satisfaction Rating

JobRole	1	2	3	4	Total
Healthcare Representative	27	19	43	43	132
Human Resources	10	16	13	13	52
Laboratory Technician	56	48	76	81	261
Manager	21	21	27	33	102
Manufacturing Director	27	33	49	38	147
Research Director	15	16	27	22	80
Research Scientist	55	53	90	95	293
Sales Executive	70	55	91	113	329
Sales Representative	12	21	28	23	84

Salary Slab Wise Attrition Count

SalarySlab

- Upto 5k
- 5k-10k
- 10k-15k
- 15k+



Attrition Ratio With Total Tenure



Attrition Count Age Group Wise

Gender ● Female ● Male

